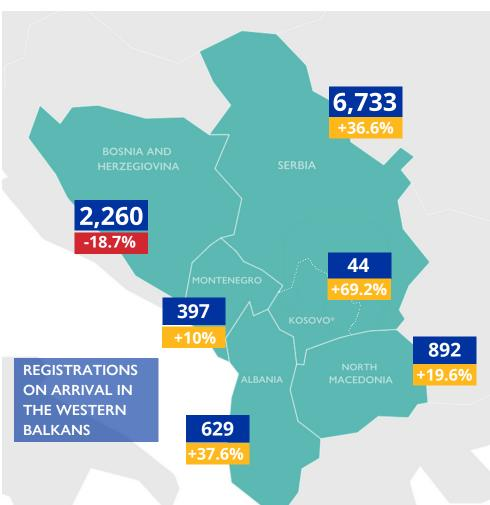


REGISTRATIONS ON ARRIVAL



This map is for illustration purposes only. The boundaries and names shown and the designations used on this map do not imply official endorsement or acceptance by the International Organization for Migration.

* References to Kosovo shall be understood to be in the context of the United Nations Security Council Resolution 1244 (1999).

10,955

REGISTRATIONS ON ARRIVAL IN MAY 2023

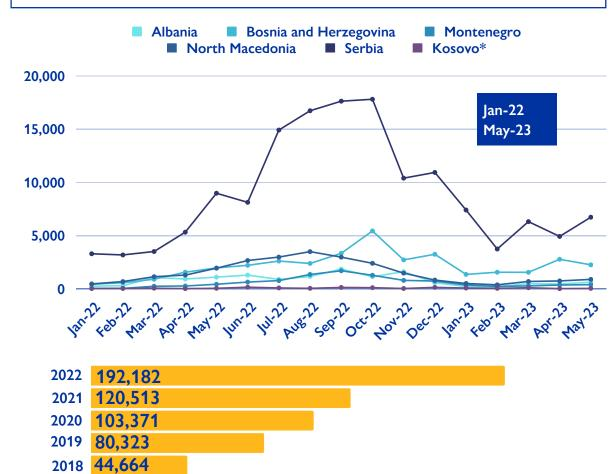
+17.8%

COMPARED TO APRIL 2023

45,827

TOTAL REGISTRATIONS ON ARRIVAL IN 2023

TOTAL REGISTRATIONS ON ARRIVAL IN THE WESTERN BALKANS



^{1 &}quot;Registrations on arrival" refer to any interception and/or registration by an official authority of an irregular entry at the border, by sea, in airports, or on the territory.

² The data displayed in this brief is non-final and subject to consolidation. Please check the website below for more information: Europe Arrivals | Displacement Tracking Matrix (iom.int)

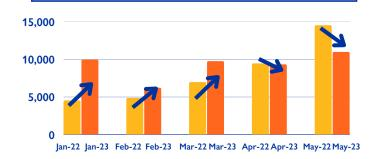


MIXED MIGRATORY FLOWS IN THE WESTERN BALKANS MAY 2023

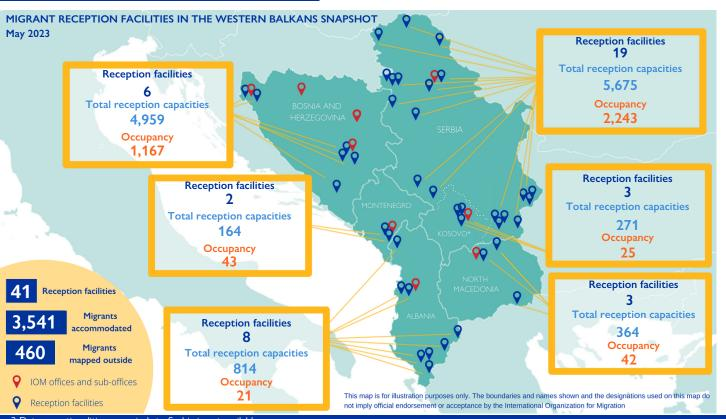
TOP 3 NATIONALITIES ON ARRIVAL IN MAY 2023 3 4

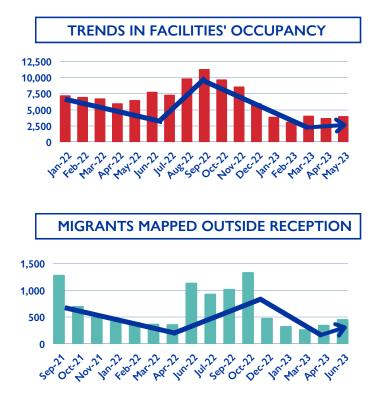
Albania	Bangladesh (33%) +17%	Pakistan (23%) -7%	Nepal (14%) 1+12%
Bosnia and Herzegovina	Afghanistan (38%) 👃 -3%	Morocco (16%) ↓ -1%	Bangladesh (12%) +8%
Montenegro	Afghanistan (44%) 👃 -5%	Bangladesh (21%) 1+13%	Iran (Islamic Republic) (16%) +3%
North Macedonia	Syrian Arab Republic (32%) 1-3%	Morocco (21%) 1 +9%	Pakistan (15%)
Kosovo*	Morocco (36%) 1+9%	Syrian Arab Republic (22%) +10%	Iran (Islamic Republic) (20%) +20%

TRENDS IN REGISTRATIONS ON ARRIVAL



MIGRANTS PRESENCE⁵⁶





³ Data on nationalities on arrivals to Serbia is not available.

⁴ Percentage increases or decreases refer to changes in the percentage share of nationalities, and not in total numbers.

⁵ The data for Albania refer to the cumulative number of migrants registered in the existing structures in April by the Border and Migration Department within the Border Police of Albania.

⁶ Based on the latest available data in May 2023.

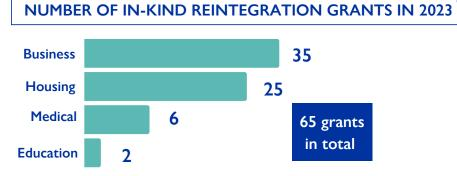


VOLUNTARY RETURNS AND REINTEGRATION

ASSISTED VOLUNTARY RETURNS FROM THE WESTERN BALKANS

	Albania	Bosnia and Herzegovina	Montenegro	North Macedonia	Serbia	Kosovo*	Total
Total returns in 2023	2	34	2	3	47	2	90
Total returns 2016 - 2022	15	1,324	111	106	1,115	41	2,712







617

IOM activities funded by:











Info sessions



⁶ The total number of reintegration grants does not reflect the total number of grants per category as one reintegration package can include different categories.