



# Displacement Tracking Matrix (DTM)

Round 3—April 2016

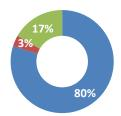
## Cameroon

### **Displacement Overview**



**238,675** Individuals

43,699 Households



**190,591** IDPs (80%)

**8,251** Unregistered Refugees (3%)

**39,833** Returnees (17%)

### **Demographics**



51% Female

49% Male

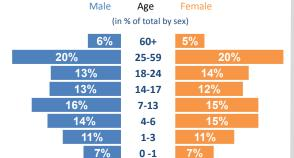


61% Minors

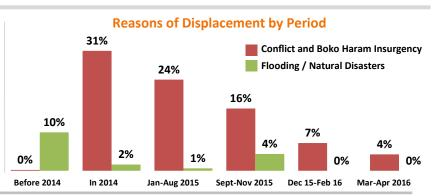


8.05 Average Household Size

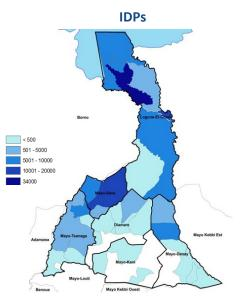
### **Age/Gender Distribution**



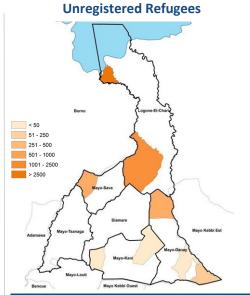
# Shelter Type Spontaneous Settlements (16%) Collective Shelters (3%) Host Families (70%) Open-air Spaces (2%) Rented Spaces (10%)



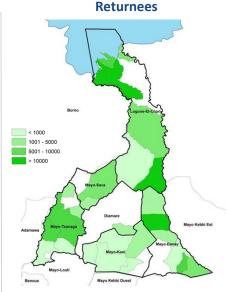
### **Population Distribution by Department**



Department	Individuals
Logone-Et-Chari	110,265
Mayo-Sava	33,813
Mayo-Tsanaga	23,211
Mayo-Danay	19,434
Diamaré	3,610
Mayo-Kani	258
<b>Grand Total</b>	190,591



Departmen	t	Individuals	
Logone-Et-Ch	ari	6,880	
Mayo-Dana	У	844	
Mayo-Sava		515	
Mayo-Kani		12	
Mayo-Tsana	ga	-	
Diamaré		-	
<b>Grand Tota</b>	I	8,251	



Department	Individuals
Logone-Et-Chari	25,986
Mayo-Danay	8,947
Mayo-Tsanaga	3,954
Mayo-Sava	586
Mayo-Kani	192
Diamaré	168
<b>Grand Total</b>	39,833