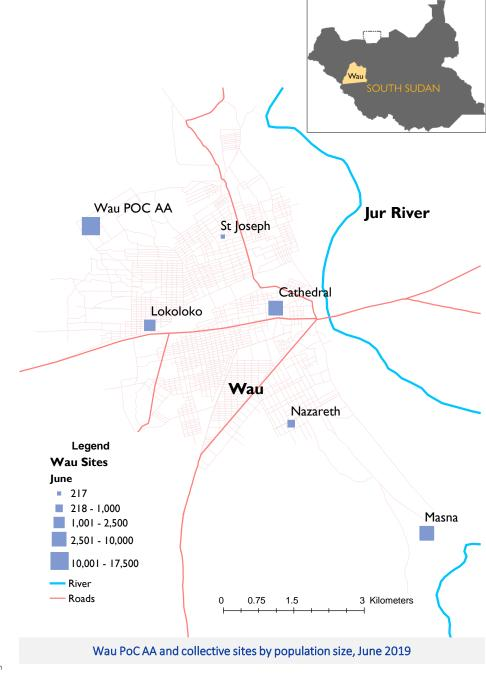


Wau Town features one PoC site and five collective centres in which IOM DTM conducts monthly headcounts to monitor changing population dynamics and displacement trends. In June 2019, the monthly count was conducted in Wau PoC AA site, as well as Cathedral, Nazareth, St. Joseph, Lokoloko and Masna collective centres where a total of 32,449 individuals were identified. Throughout 2018 until February 2019, DTM observed a steady decline of Wau PoC AA site's population. However, between March and May, the population increased due to displacement caused by clashes between pastoralists and farmers in Kuarjena and Rocrocdong, Jur River that broke out in early March 2019. Overall, the population in the assessed Wau displacement sites decreased by 12 per cent (representing 4,476 individuals) since the previous month.

Population by zone and block, Wau PoC AA (June 2019): 17,435 individuals (51% Female)

Population head count GFD Sites June 2019 400 - 650 Zone 700 - 1.000 D Johanniter Internation Stabilization Centre Zone B 1,100 - 1,500 2 Contingenc Area New arrival 1,600 - 2,000 Emorgency Water Tank 2,100 - 4,200 acer Tart 2 2 Western Zone A Zone C Pedestrian INC Clinic Gate 80 BH 3 3 Airport Gate Â UNMISS gate To Wau Town



Nazareth 981 individuals ↓ 429 decrease June'19
St. Joseph 217 individuals ↓ 228 decrease June'19

Wau collective centers' population figures in June 2019 documented a net drop of 2,779

5,362 individuals 4 955 decrease June'19

7,347 individuals 1,229 decrease June'19

1,107 individuals \downarrow **155 decrease** June'19

Monthly trend in Wau collective centres, June 2018 – June 2019

IOM

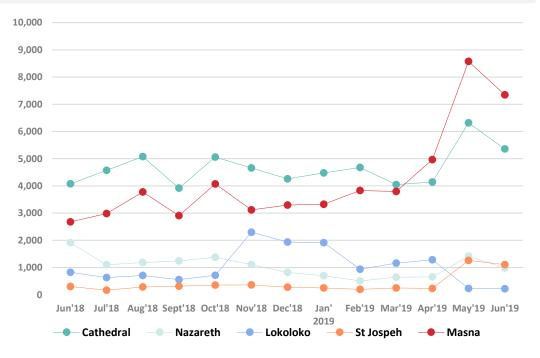
Cathedral

MasnaLokoloko

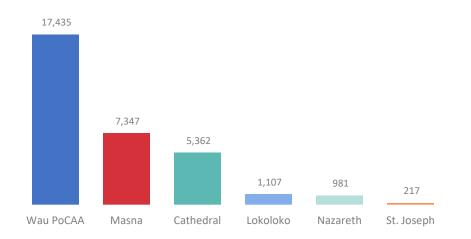
individuals comparing to May 2019.

SPLACEMENT

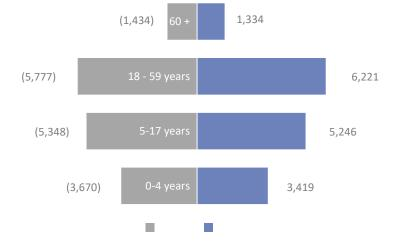
TRACKING MATRIX



Population in Collective Centres (June '19)







DTM IS SUPPORTED BY



Schweizerische Eidgenossenschaft Confédération suisse Confederazione Svizzera Confederaziun svizra

Swiss Agency for Development

and Cooperation SDC



HEADCOUNT

Wau PoC site & collective centres

Data collection June 2019