



# Bentiu IDP Camp Flow Monitoring

This brief presents an overview on movement trends in to / out of Bentiu IDP camp between January and March 2023. The camp recorded 43,878 individuals through 10,379 interviews conducted. Temporary travel was the most common movement category, with an overall 22,745 individuals engaging in such movements. Tending to livelihood activities (48%) was the main cause of these temporary movements followed by visiting friends or family (18%) and checking on or repairing damaged property (9%). Same-day movements (19,768 individuals) were the second most recorded travel category. New arrivals were also recorded in the IDP camp, 30 per cent of whom entered to be with family, destroyed homes due to natural disasters (24%), hunger due to natural disasters (17%), access to health care (9%), and access to services (9%). Of the new arrivals, 47 per cent wish to spend more than six months in the IDP camp. Bentiu IDP camp captured 892 individuals permanently leaving the camp. These exits were motivated by the need to look for education opportunities (42%), joining family (24%), looking for better livelihood or work opportunities (17%), and improved living condition in destination (6%). Forty-two per cent of those who exited moved to former homes Guit, Rubkona, Fangak, Koch, and Juba counties.

#### Methodology:

Displacement Site Flow Monitoring (DSFM) involves interviewing a cross-section of persons passing through the site's entry and exit points. DTM aims to provide partners with a better understanding of mobility dynamics into and out of the sites categorized as same-day movement, temporary (overnight) travel, new entries and (intended) permanent exits. Interviews are conducted seven days a week from 8 a.m. to 5 p.m. DSFM provides indicative traveller profiles rather than comprehensive or representative estimates.

Permanent Exits

#### March Population Count

102,436 ind. (17,440 households)

Top reasons for temporary movement

Visit friends/family (incl. wedding, funerals, etc.)



53,881 (53%) Male



48,555 (47%) Female

### 

## **Temporary Travel** n = 22,745



Attempt to return home

Other livelihood activity

Collect elephant grass

Make/ sell charcoal

Cattle camp visit

Most common reason:

7%

5% 2%

Reasons continued:



Visit friends / family





Most common reason:



n = 473

To be with family Most common reason:



opportunities

n = 892

## Top reasons for new arrivals

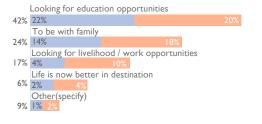
**New Arrivals** 



#### Reasons continued:

Hunger because of conflict (4%), education (5%), looking for livelihood / work opportunities (1%) and other livelihood activity (1%).

#### Top reasons for permanent exit



#### Reasons continued:

Looking for better access to services (1%) and batural disaster (flooding) (1%)

#### Daily gate count

To buy things (5%), health services (4%), collect elephant

grass (3%), employment (3%), food distribution on-site (3%),

religious service (3%), washing clothes (2%), access to cash

Reasons continued:

(2%) and other (1%).

DTM continued to record a daily average net flow as during the this quarter, which was especially high in March. The average daily net-flow indicates a general increase in flows out of Bentiu IDP Camp.

Month	Entry Average	Exit Average	Net Flow
January	6,663	7,604	-941
February	5,409	6,837	-1,428
March	7,044	9,018	-1,974

#### Intended period of stay / time spent away

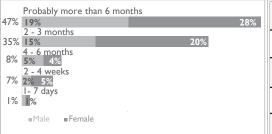
collect firewood (3%), health services (3%), religious service

Farming / fishing (5%), check on / repair property (5%),

(2%), to buy things (2%), education (1%) and other (3%).



#### Intended period of stay at the camp



#### Type & top destinations of permanent exits

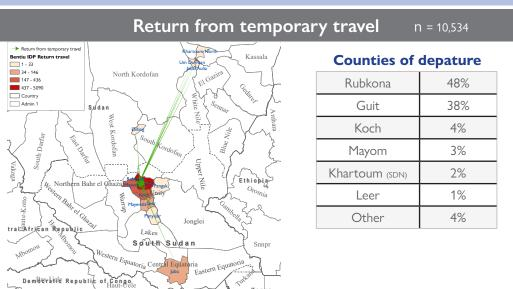
Type of Destination	% of permanent exit	Main locations by nature of destination
Former home	42%	Guit, Rubkona, Fangak, Koch, Juba
Other displacement site	34%	Westlands (KE), Kampala (UG), Juba, Arua Municipality (UG)
New home different are	24%	Juba, Rubkona, Kampala (UG). Malakal
Former area but new home	0%	-

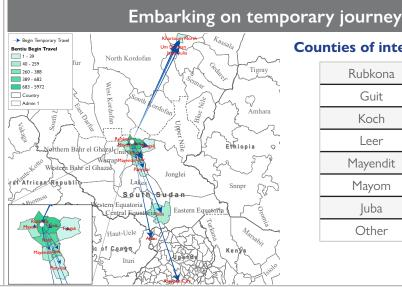
Note: [Rounding] Percentages may not add up to 100% as a result of rounding error.



# Bentiu IDP Camp Flow Monitoring

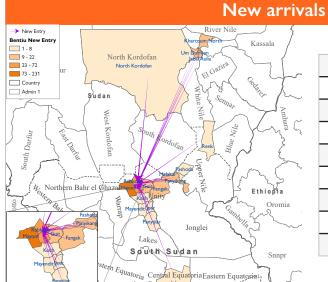
### **Movement Dynamics**





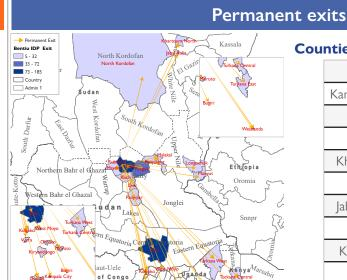
#### n = 12,211**Counties of intended destinations** Rubkona 49% 36% Guit 6% Koch 3% Leer 2% Mayendit Mayom 1% Juba Other 1%

The maps above do not include same-day travel, which tends to be limited to the immediate surroundings of the site.



### **Counties of departure**

Mayom	30%
Khartoum (SDN)	21%
Um Durman (SDN)	15%
Fangak	8%
Guit	6%
Mayendit	5%
Jabal Aulia (SDN)	4%
Leer	3%
Other	8%



#### **Counties of intended destinations**

n = 892

Juba	28%
Kampala City (UG)	15%
Rubkona	13%
Leer	7%
Khartoum (SDN)	5%
Guit	5%
Jabal Aulia (SDN)	3%
Arua (UG)	3%
Kamukunji (KE)	2%
Other	19%







