### EMERGENCY TRACKING TOOL (ETT): DISPLACEMENT FROM AL HUDAYDAH SUMMARY OF DISPLACEMENT SITUATION

IOM YEMEN - REPORT #11 (1 JUNE - 29 JULY 2018)

DATA SOURCE: IOM AND NATIONAL AUTHORITIES

**External Update** 

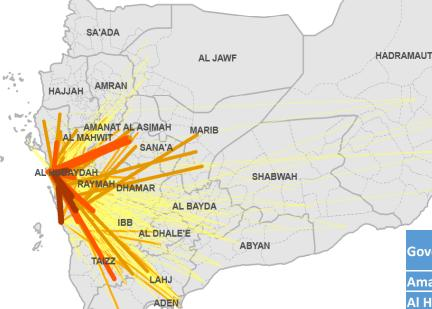


8,050

HHs reported by partners and verified by IOM







Total IDP HHs

AL MAHARAH

#### **Latest Update**

From 23 to 29 July, IOM identified an increase of 5,151 displaced households.

The largest increases being within Amanat Al Asimah, Al Hudaydah and Hajjah Governorate, with:

- \* 727 HH (estimated 4,362 individuals) in Amanat Al Asimah, displaced to Ma'ain, Old City, Shu'aub, Bani Al Harith, Az'zal, Ath'thaorah, At Tahrir and Assafiyah districts. Households reached Amant Al Asimah by bus using Manakhah road access.
- \* 610 HH (estimated 3,660 individuals) in Al Hudaydah, displaced to Zabid and Bayt Al Faqiah district.
- \* **437** HH (estimated 2,622 individuals) in Hajjah , displaced to Al Miftah, Bani Al Awam, Bani Qais, Sharas, Najrah, Wadhrah, Hajjah , Kuhlan Affar and Ash Shaghadirah district.

Table: Hudaydah household and individual level displacements, per governorate. As of 29 July, 2018. Covering a period between 1 June-29 July, 2018.

| Governorate   | Total of HHs | Total IND (est. av- |
|---|--------------|---------------------|
|   |              | erage HHs size *6)  |
| Amanat Al Asimah  | 17,407       | 104,442             |
| Al Hudaydah*  | 16,630       | 99,780              |
| Taizz   | 3,344        | 20,064              |
| Dhamar  | 4,948        | 29,688              |
| Hajjah  | 2,069        | 12,414              |
| Al Mahwit   | 1,829        | 10,974              |
| Lahj  | 1,489        | 8,934               |
| Ibb   | 1,369        | 8,214               |
| Sana'a  | 1,277        | 7,662               |
| Raymah  | 2,436        | 14,616              |
| Marib   | 1,150        | 6,900               |
| Aden  | 943          | 5,658               |
| Al Dhale'e  | 394          | 2,364               |
| Amran   | 361          | 2,166               |
| Al Bayda  | 253          | 1,518               |
| Abyan   | 122          | 732                 |
| Shabwah   | 40           | 240                 |
| Al Maharah  | 36           | 216                 |
| Hadramaut   | 24           | 144                 |
| Al Jawf   | 20           | 120                 |
| Total   | 56,141       | 336,846             |
| *29 401 HH were displaced within AlHudavdah of which 12 771 |              |                     |

\*29,401 HH were displaced within AlHudaydah, of which 12,771 HH were displaced from February to May 2018. And 16,630 HH were displaced from June to 29 July 2018.



**International Organization for Migration •** Yemen

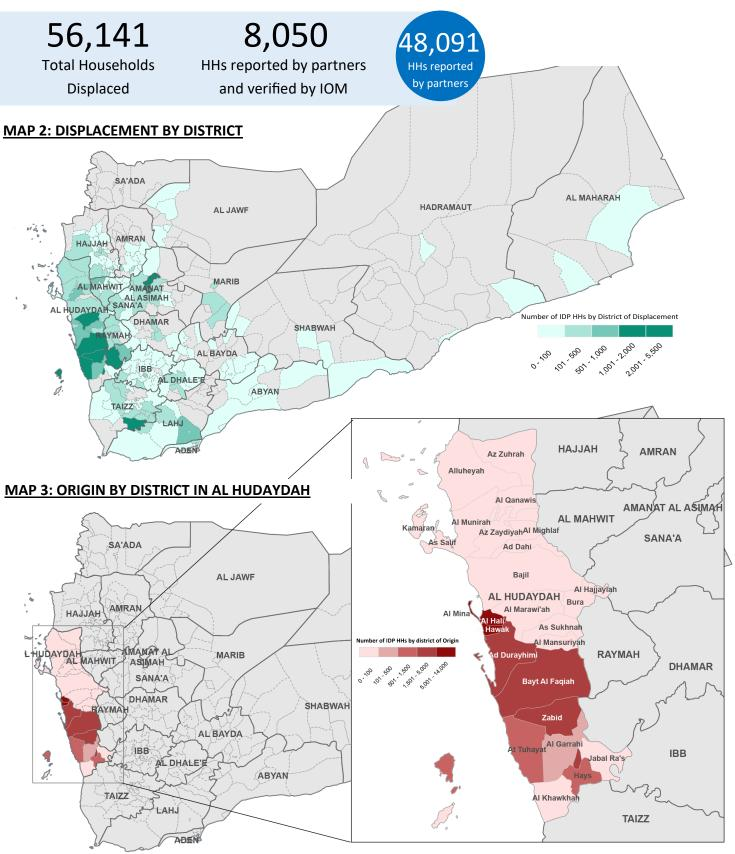
Haddah Zone, P.O. Box 16335, Sana'a, Republic of Yemen Tel: +967 1 410 568 | Fax: + 967 1 412 251

# EMERGENCY TRACKING TOOL (ETT): DISPLACEMENT FROM AL HUDAYDAH SUMMARY OF DISPLACEMENT SITUATION

IOM YEMEN - REPORT #11 (1 JUNE - 29 JULY 2018)

For External Use

DATA SOURCE: IOM AND NATIONAL AUTHORITIES





**International Organization for Migration •** Yemen

Haddah Zone, P.O. Box 16335, Sana'a, Republic of Yemen Tel: +967 1 410 568 | Fax: + 967 1 412 251

For more information, please send your email to IOMYemenDTM@iom.int  $\,$ 

## EMERGENCY TRACKING TOOL (ETT): DISPLACEMENT FROM AL HUDAYDAH SUMMARY OF DISPLACEMENT SITUATION

IOM YEMEN - REPORT #11 (1 JUNE - 29 JULY 2018)

DATA SOURCE: IOM AND NATIONAL AUTHORITIES

56,141
Total Households

Displaced

8,050
HHs reported by partners

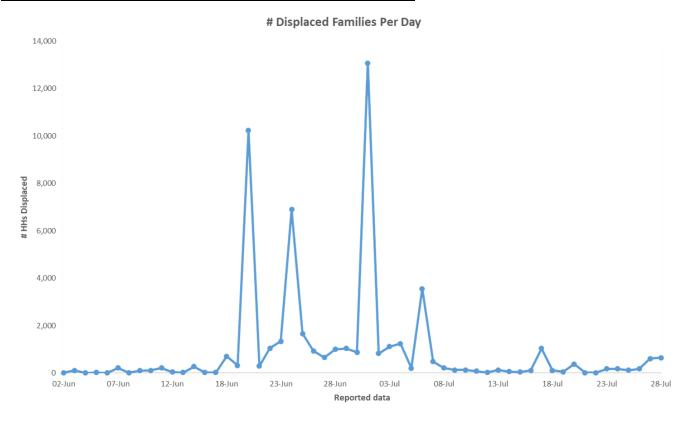
and verified by IOM

48,091

HHs reported by partners

For External Use

### **DISPLACEMENT TIMELINE BASED ON REPORTED DATE**



#### **Methods and Limitations:**

- IOM uses the Emergency Tracking Tool to compile daily information from various partners including: local and international NGOs, and local and national authorities. Compilation is done through document review, as well as personal and/or phone interviews.
- Where IOM has direct access, IOM field teams verify information provided by partners through visual observation, review of individual registries and key informant interviews. To date, IOM has verified 16% (8,050HH) of the reported figures.
- IOM currently has direct access in: Aden, Taizz, Lahj, Al Dhale'e, Abyan, Shabwah, Hadramaut, Al Mahara, Ibb, Albayda and Al Jawf.
- Thus far in Sa'ada, Hajjah, Amran, Al Mahwit, Al Hudaydah, Raymah, Dhamar, Sana'a, Amanat al Asimah, and Marib, IOM relies on checks completed by field partners to confirm, or provide alternative figures. IOM- DTM will have increased access to the above governorates in the coming weeks, and will make continued efforts to understand displacement dynamics in Yemen.

