

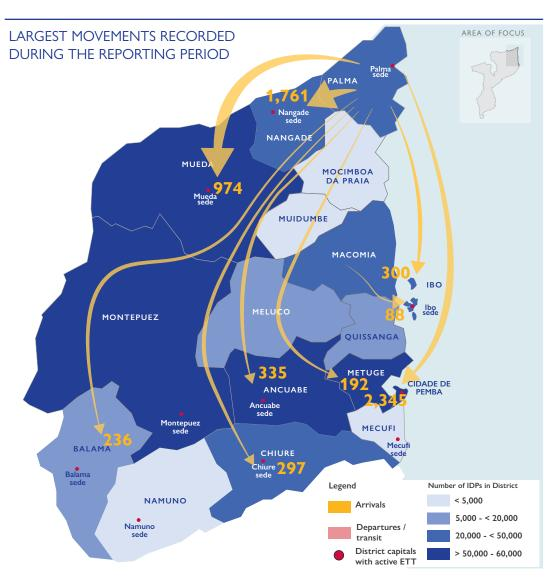
DISPLACEMENT TRACKING MATRIX - Mozambique EMERGENCY TRACKING TOOL (ETT)

WIOMUN MIGRATION

DTM Emergency Tracking Tool (ETT) is deployed to track and provide up-to-date information on sudden displacement and other population movements

ETT Report: No. 99/ 27 May - 02 June 2021

During the reporting period (27 May to 02 June 2021), a total of 150 movements were recorded - 141 arrivals (6,652 individuals), 6 departures (124 individuals), and 3 transits (81 individuals). The largest arrivals were recorded in Cidade de Pemba (2,417), Nangade (1,761), Mueda (916), Ancuabe (405) and Ibo (357). Departures were recorded in Mueda (58), Ibo (52), Chiure (9), and Namuno (5). The transitory movements were recorded in Nangade (69) and Namuno (12).



KEY FIGURES

6,776

PEOPLE ON THE MOVE DURING THE REPORTING PERIOD

47%

OF THE IDPs REPORTED ARE CHILDREN

84

UNACCOMPANIED CHILDREN IDENTIFIED

94%

OF THE REPORTED IDPs ARE LIVING WITH A HOST COMMUNITY

289

ELDERLY WERE
REPORTED,
REPRESENTING
THE LARGEST
VULNERABLE GROUP

DEMOGRAPHICS







MAIN REPORTED NEEDS



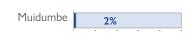




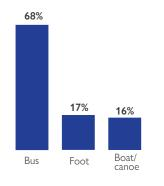
MAIN DISTRICTS OF ORIGIN



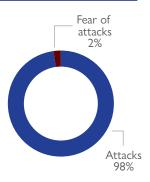




MEANS OF DISPLACEMENT

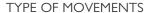


REASON OF DISPLACEMENT



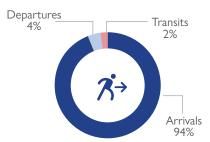






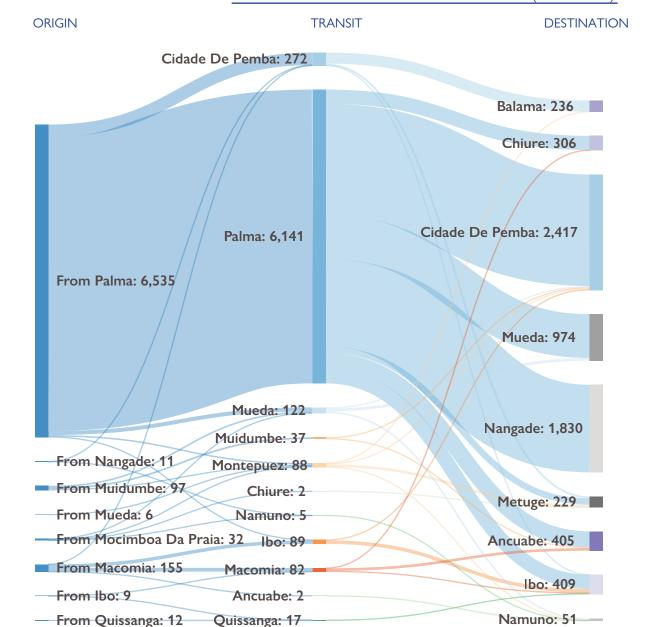
DISPLACEMENT FLOWS BY DISTRICTS (ARRIVALS)





WHERE ARE IDPs LIVING

Relocation centre/ temporary site 6%



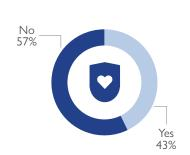
MAIN ARRIVAL DISTRICTS

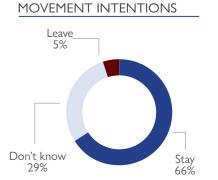






SAFETY OF ROADS





Host Community











ABOUT THE EMERGENCY TRACKING TOOL (ETT)

Due to the volume and fluidity of population movements in Cabo Delgado, IOM's Displacement Tracking Matrix (DTM) rolled out its Emergency Tracking Tool (ETT) methodology in key areas presenting rapid and important movements of populations, in order to ensure the tracking of population on the move and to identify areas of displacement and settlements, and support the identification of critical needs. This aims to inform trends of displacements on a weekly basis and complement and feeds into the DTM larger exercise.

The objective of the Emergency Tracking Tool (ETT) - Movement Alert is to collect information on large and sudden population movements, and to provide support to the Government and the humanitarian community by disseminating data on IDPs for ensuring effective humanitarian response to the affected population.

Emergency tracking teams and enumerators are deployed to Ancuabe, Namuno, Balama, Chiure, Ibo, Mueda, Nangade, Montepuez, Palma, Mecufi, and Cidade de Pemba districts to collect data on displacement movements on a daily basis. Due to recent attacks, the DTM team has temporarily stopped assessments in Macomia, Muidumbe, and Mocimboa da Praia districts.

Locality	Total Individuals	Unaccompanied/Separated Children	Pregnant Women	Elderly	Person w/ disability
Ancuabe	405	-	8	13	-
Metoro	291	-	7`	11	-
Minheuene	114	-	1	2	-
Balama	236	20	9	13	2
Ingonane	81	3	4	3	2
Marimba A	48	3	2	4	-
Marimba B	83	14	3	6	-
Ntanta	24	-	-	-	-
Chiure	306	2	4	11	-
Kuphe	15	1	-	1	-
Meriha	71	-	-	3	-
Micone	21	-	-	-	-
Muajaja	31	-	-	3	-
Nahavara	39	-	-	1	-
Namiciri	9	-	-	-	-
Namiuta	120	1	4	3	-
Cidade De Pemba	2,417	2	29	82	-
Alto Gingone	26	-	-	-	-
Cariacó	689	-	-	3	-
Chuíba	586	-	18	38	-
Eduardo Mondlane	383	1	6	34	-
Ingonane	94	1	1	-	-
Mahate	103	-	-	-	-
Maringanha	60	-	1	1	-
Metula	46	-	-	-	-
Muxara	48	-	-	-	-
Natite	132	-	-	-	-
Paquitequete	250	-	3	6	-
lbo	409	21	7	66	3
Cimento	69	6	-	9	-
Palussansa	300	10	7	56	2

Locality	Total Individuals	Unaccompanied/Separated Children	Pregnant Women	Ederly	Person w/ disability
Rituto	40	5	-	1	1
Metuge	229	3	2	11	2
1 de Maio	25	-	1	2	-
10 Congresso	42	1	-	4	1
7 de Abril	25	-	-	-	-
Bairro de 25 de Junho	10	-	-	2	-
Bairro de 3 de Fevereiro	5	-	-	-	-
Bairro de Bandar	30	-	1	-	-
Bairro de Manono	41	-	-	-	-
Bairro de Namuapala	10	2	-	1	-
Murtua	8	-	-	-	1
Napai	7	-	-	-	-
Ngura	25	-	-	2	-
Nlucune	1	-	-	-	-
Mueda	974	-	15	45	3
Bairro Maimio	221	-	3	8	-
Bairro Maputo	158	-	5	9	-
Bairro Rovuma	92	-	1	2	-
Clube Desportivo	56	-	2	-	-
Negomano	315	-	1	17	-
Vila de Mueda	132	-	3	9	3
Namuno	51	-	-	2	-
Bairro de Cumone B	6	-	-	-	-
Bairro de Namihuro	5	-	-	2	-
Bem Vindo	28	-	-	-	-
Milipone	12	-	-	-	-
Nangade	1,830	36	19	46	9
Bairro Chitunda	379	1	4	3	5
Bairro Holota	264	15	5	14	-
Bairro Ntanga	1,187	20	10	29	4
Grand Total	6,857	84	93	289	19







