

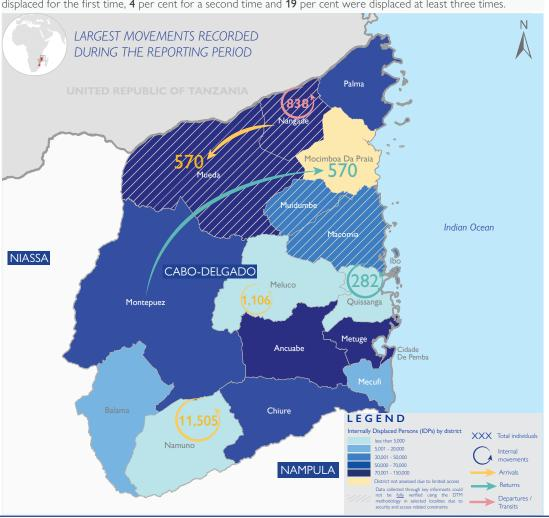
DISPLACEMENT TRACKING MATRIX - Mozambique EMERGENCY TRACKING TOOL (ETT) - Cabo Delgado



DTM Emergency Tracking Tool (ETT) is deployed to track and provide up-to-date information on sudden displacement and other population movements

ETT Report: No. 182 / 02 - 08 November 2022

During the reporting period (02 to 08 November 2022), a total of 91 movements were recorded - 64 arrivals (14,327 individuals), 17 departures (934 individuals), 1 transit (64 individuals) and 9 returns (532 individuals). The largest arrival movements were recorded in Namuno (11,505 individuals), Meluco (1,106 individuals), Metuge (577 individuals which includes individuals arriving in Namuapala Site) and Mueda (570 individuals). The largest departure movements were recorded in Nangade (838 individuals). The largest return movement was observed within Quissanga (282 individuals) and from Montepuez to Mocimboa da Praia (148 individuals). The only transit movement was observed from Balama to Montepuez (64 individuals). Of the total population, 77 per cent of mobile groups were displaced for the first time, 4 per cent for a second time and 19 per cent were displaced at least three times.



KEY FIGURES

15,857

PEOPLE ON THE MOVE DURING THE REPORTING PERIOD

532

OF THE TOTAL IDPs RETURNED TO THEIR PLACE OF ORIGIN

54%

OF PEOPLE ON THE MOVE REPORTED

ARE CHILDREN

71%

OF THE REPORTED

PEOPLE ON THE MOVE

ARE LIVING WITH THE

375 .DERLY WE

HOST COMMUNITY

ELDERLY WERE REPORTED, REPRESENTING THE LARGEST VULNERABLE GROUP DEMOGRAPHICS





İ

Men 3,286 **21**%



Children 8,595 **54**%

MAIN REPORTED NEEDS







MAIN DISTRICTS OF ORIGIN







DEFINITION OF TERMINOLOGIES

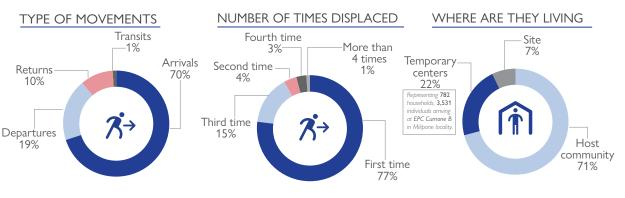
PEOPLE ON THE MOVE: Indicative individual movements triggered by conflict/attacks, fear of attacks, search of food/livelihoods, access to humanitarian assistance, natural disaster, intended returns, relocation or family reunification.

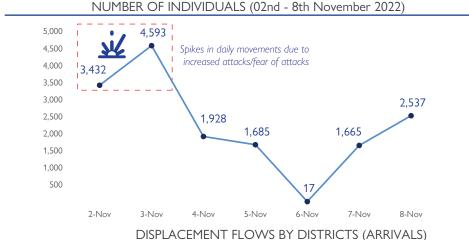
TYPES OF MOVEMENT FLOWS: To capture the dynamic characteristics of migration, the ETT categorizes 4 types of movement flows: arrivals, departures and transits and returns. Each category is dependent on the recorded triggers of movement, duration of movement as well as movement intentions.

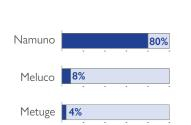
- · ARRIVALS: Individuals arriving at the point of assessment having spent at least 1 month at their previous location.
- TRANSITS: Individuals arriving at the point of assessment, with an intention to spend less than one month at current location.
- · DEPARTURES: Individuals leaving the point of assessment to another location.
- RETURNS: Individuals returning to their locality of origin from previous place of displacement. Please note, the returnee category, for the purpose of DTM data collection, is restricted to individuals who returned to the Location/Bairro of their habitual residence, or an adjacent area based on a free decision. Mozambique displaced persons having returned to districts of origin without having reached their locality of origin are still displaced and as such not counted in the returnee category.



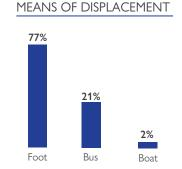


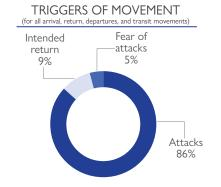


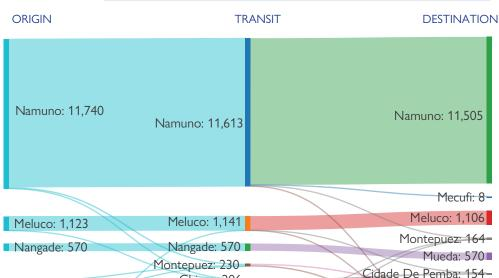




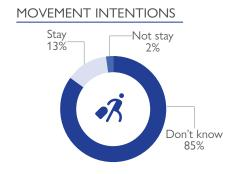
MAIN ARRIVAL DISTRICTS

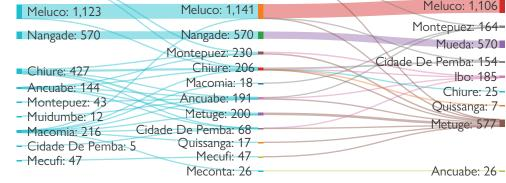




























VULNERABILITIES BY LOCALITY (ARRIVALS)

District/Locality	Number of households	Number of individuals	Number of unaccompanied / separated children	Number of pregnant women	Number of ederly (60 years +)	Number of people with disabilities	Number of people with chronic disease
Namuno	2,255	11,505	5	109	235	35	41
EPC Cumone B	782	3,531	-	16	100	14	41
Milipone	1,473	7,974	5	93	135	21	-
Meluco	490	1,106	6	7	36	3	6
Meluco sede	490	1,106	6	7	36	3	6
Metuge	152	577	2	16	21	5	-
Mieze	81	344	2	7	11	0	-
Namuapala	71	233	-	9	10	5	-
Mueda	58	570	-	6	17	0	-
Centro de Lyanda	58	570	-	6	17	0	-
Ibo	53	185	-	3	4	3	-
Matemo	25	96	-	2	-	0	-
Quirimba	13	54	-	-	-	0	-
Vila do Ibo	15	35	-	1	4	3	-
Montepuez	62	164	-	5	4	0	-
Cidade de Montepuez	39	98	-	5	4	0	-
Mapupulo	6	18	-	-	-	0	-
Unidade	17	48	-	-	-	0	-
Cidade De Pemba	32	154	-	3	3	0	-
Eduardo Mondlane	13	88	-	-	-	0	-
Josina Machel	5	14	-	-	-	0	-
Mahate	12	42	-	3	2	0	-
Paquitequete	2	10	-	-	1	0	-
Ancuabe	7	26	-	-	1	0	-
Centro de Ngeue	7	26	-	-	1	0	-
Chiure	5	25	-	1	1	1	-
Nahavara	5	25	-	1	1	1	-
Mecufi	2	8	-	-	-	1	-
Muitua	2	8	-	-	-	1	-
Quissanga	1	7	-	-	-	0	-
Tandanhangue	1	7	-	-	-	0	-
Grand Total	3,117	14,327	13	150	322	48	47

Website: https://displacement.iom.int/mozambique

Feedback: DTMMozambique@iom.int

@IOM_Mozambique









