

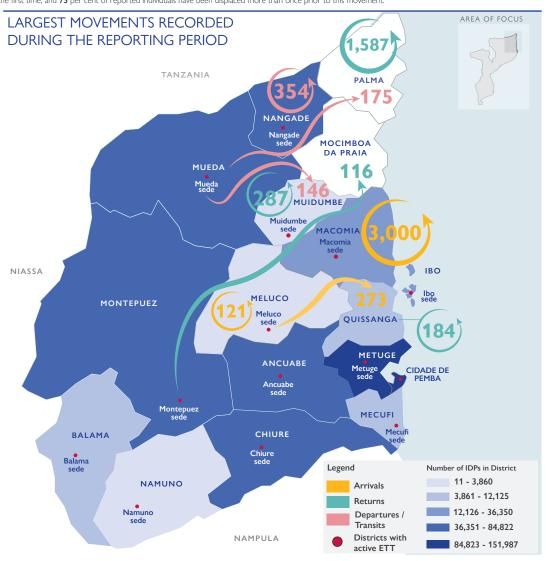
# DISPLACEMENT TRACKING MATRIX - Mozambique EMERGENCY TRACKING TOOL (ETT)

UN MIGRATION

DTM Emergency Tracking Tool (ETT) is deployed to track and provide up-to-date information on sudden displacement and other population movements

ETT Report: No. 161/25 - 31 May 2022

During the reporting period (25 to 31 May 2022), a total of 128 movements were recorded - 68 arrivals (4,017 individuals), 30 returns (2,230 individuals), 26 departures (614 individuals), and 4 transits (299 individuals). The largest arrival movements were recorded in Macomia (3,089 individuals), Quissanga (278 individuals), Muidumbe (153 individuals) and Meluco (121 individuals). The largest return movements were recorded in Palma (1,587 individuals), Muidumbe (287 individuals), Quissanga (184 individuals) and intended return movements originating from Montepuez (161 individuals). The largest departure movement were observed in Nangade (435 individuals) and Mueda (101 individuals). Of the total population, 25 per cent of mobile groups were displaced for the first time, and 75 per cent of reported individuals have been displaced more than once prior to this movement.





7,160

PEOPLE ON THE MOVE DURING THE REPORTING PERIOD

# Women 27%

**DEMOGRAPHICS** 





3,608

OF THE TOTAL IDPs INTEND TO RETURN TO THEIR PLACE OF ORIGIN (2,230 returned)

50%

OF THE IDPs and RETURNEES REPORTED ARE CHILDREN

93%

OF THE REPORTED

IDPs ARE LIVING WITH

THE HOST COMMUNITY

258

ELDERLY WERE REPORTED, REPRESENTING THE LARGEST VULNERABLE GROUP

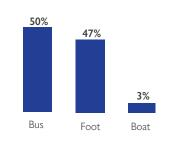
#### MAIN REPORTED NEEDS











# MAIN DISTRICTS OF ORIGIN (for arrivals)



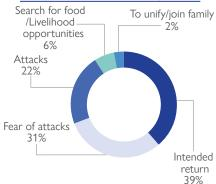




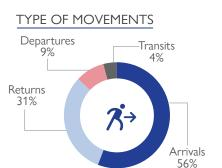


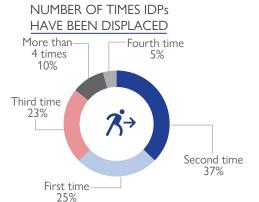
#### TRIGGERS OF MOVEMENT

(for all arrival, return, departures and transit movemnts)



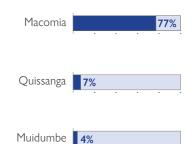




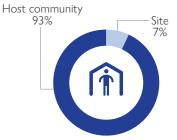




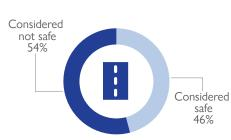




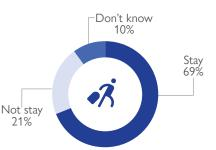




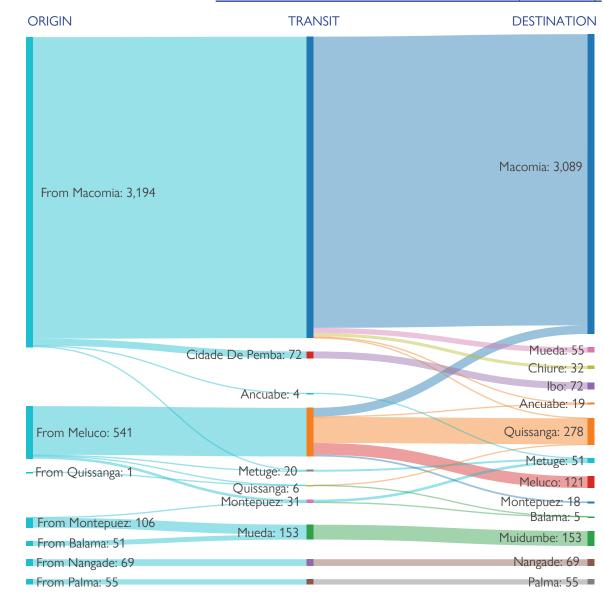
#### SAFETY OF ROADS







### DISPLACEMENT FLOWS BY DISTRICTS (ARRIVALS)















## **VULNERABILITIES BY LOCALITY (ARRIVALS)**

District/Locality	Total number of individuals	Unaccompanied / separated children	Pregnant women	Elderly	People with disabilities
Macomia	3,089	8	28	71	15
Nanga B	292	-	-	1	-
Napulubo	1,235	-	6	3	1
Sede	1,373	8	20	64	13
Xicomo	189	-	2	3	1
Quissanga	278	-	8	20	-
25 de Setembro	188	-	8	18	-
Manigane	30	-	-	1	-
Mpundo	50	-	-	-	-
Tandanhangue	10	-	-	1	-
Muidumbe	153	-	3	24	-
Muatide	102	-	2	16	-
Sede	51	-	1	8	-
Meluco	121	-	4	1	-
Sede	121	-	4	1	-
lbo	72	7	2	-	-
Quirambo	72	7	2	-	-
Nangade	69	-	-	1	-
Chitunda	23	-	-	-	-
Holota	46	-	-	1	-
Palma	55	-	-	-	-
Quitunda	55	-	-	-	-
Mueda	55	-	-	-	-
Centro de Eduardo	55	-	-	-	-
Metuge	51	-	4	1	-
1 de Maio	4	-	-	-	-
Manono	46	-	3	1	-
Nacaca	1	-	1	-	-
Chiure	32	-	-	3	-
Muajaja	32	-	-	3	-
Ancuabe	19	-	-	-	-
Gihote	14	-	-	-	-
Natove	5	-	-	-	-
Montepuez	18	-	-	-	-
Unidade	18	-	-	-	-
Balama	5	-	-	-	1
Ingonane	4	-	-	-	1
Marimba A	1	-	-	-	-
Grand Total	4,017	15	49	121	16







