

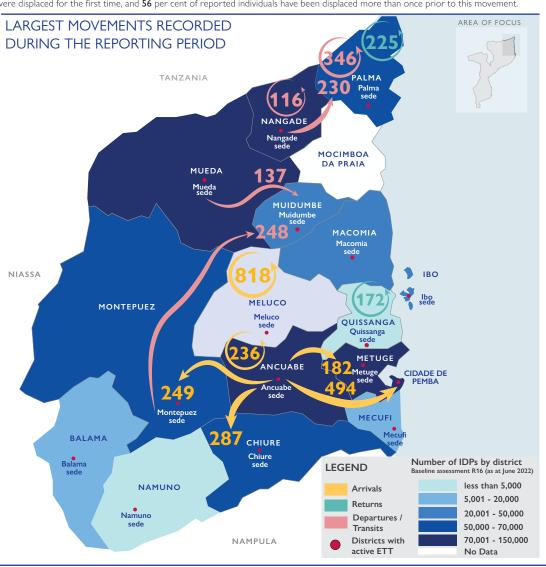
DISPLACEMENT TRACKING MATRIX - Mozambique EMERGENCY TRACKING TOOL (ETT)

UN MIGRATION

DTM Emergency Tracking Tool (ETT) is deployed to track and provide up-to-date information on sudden displacement and other population movements

ETT Report: No. 166/20 - 26 July 2022

During the reporting period (20 to 26 July 2022), a total of 101 movements were recorded - 64 arrivals (3,053 individuals), 26 departures (1,135 individuals), 9 returns (397 individuals), and 2 transits (137 individuals). The largest arrival movements were recorded in Meluco (818 individuals), Cidade de Pemba (494 individuals), Macomia (353 individuals), and Metuge (309 individuals). The largest departure movements were recorded in Nangade (346 individuals) and Palma (346 individuals). The largest return movement was observed in Palma (225 individuals). The largest transit movement was observed in Mueda (137 individuals). Of the total population, 44 per cent of mobile groups were displaced for the first time, and 56 per cent of reported individuals have been displaced more than once prior to this movement.





4,722

PEOPLE ON THE MOVE DURING THE REPORTING PERIOD

397

OF THE TOTAL IDPS RETURNED TO THEIR PLACE OF ORIGIN

51%

OF PEOPLE ON THE MOVE REPORTED ARE CHILDREN

70%

OF THE REPORTED
PEOPLE ON THE MOVE
ARE LIVING WITH THE
HOST COMMUNITY

149

ELDERLY WERE REPORTED, REPRESENTING THE LARGEST VULNERABLE GROUP

DEMOGRAPHICS



Women 1,270 27%



Men 1,021 22%



Children 2,431 51%

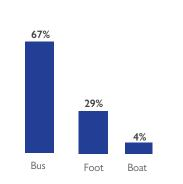
MAIN REPORTED NEEDS







MEANS OF DISPLACEMENT



MAIN DISTRICTS OF ORIGIN (for arrivals)



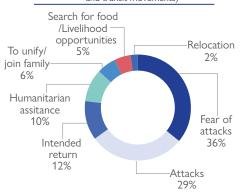






TRIGGERS OF MOVEMENT

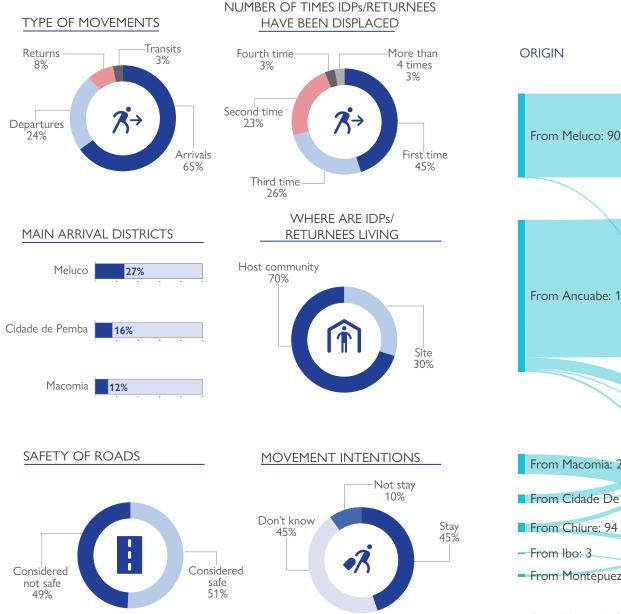
(for all arrival, return, departures and transit movements)



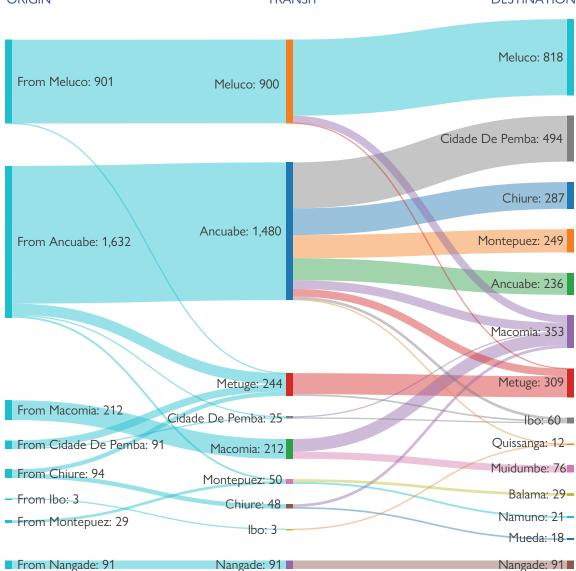
The depiction and use of boundaries, geographic names, and related data shown on maps and included in this report are not warranted to be error free nor do they imply judgment on the legal status of any territory, endorsement or acceptance of such boundaries by IOM.





























VULNERABILITIES BY LOCALITY (ARRIVALS)

District/Locality	Total number of Individuals	Unaccompanied/separated children	Pregnant women	Elderly	People with disabilities
Malua	040			4	
Meluco	818	-		1	
Meluco	818	-	·	·	
Cidade De Pemba	494	-	8	50	
Chuíba	28 150			12	
Ingonane Mahate	78			5	<u> </u>
Muxara	102	-	<u> </u>	10	
Natite	136	-	7	21	
Macomia	353	_	6	9	
Napulubo	39	_		2	
Sede	314	-	6	7	
Metuge	309	2	4	4	
Mieze	83	2		1	
Unidade	226	-	4	3	
Chiure	287	-	5	2	
Vila de Chiúre	287	-	5	2	
Montepuez	249		8	3	
Muanona	118	-	1	_	
Nacaca	105	_	6	3	
Ntele	11	-	-	-	-
Unidade	15	-	1	-	-
Ancuabe	236	-	1	8	
Giote	17	-	1	-	-
Natove	51	-	=	1	
Sede	168	-	-	7	-
Nangade	91	-	-	4	-
Nangade	91	-	-	4	-
Muidumbe	76	-	5	10	-
Muatide	76	-	5	10	-
lbo	60	-	3	-	-
Matemo	20	-	-	-	-
Vila do Ibo	40	-	3	-	-
Balama	29	-	-	3	-
Ntete	29	-	-	3	-
Namuno	21	-	-	1	-
Milipone	21	-	-	1	-
Mueda	18	-	1	-	-
Vila de Mueda	18	-	1		-
Quissanga	12	-	-	-	-
19 de Outubro	9	-	-	-	-
Tandanhangue	3	-	-	-	-
Grand Total	3,053	2	42	95	









