

# **DISPLACEMENT TRACKING MATRIX - Mozambique EMERGENCY TRACKING TOOL (ETT)**

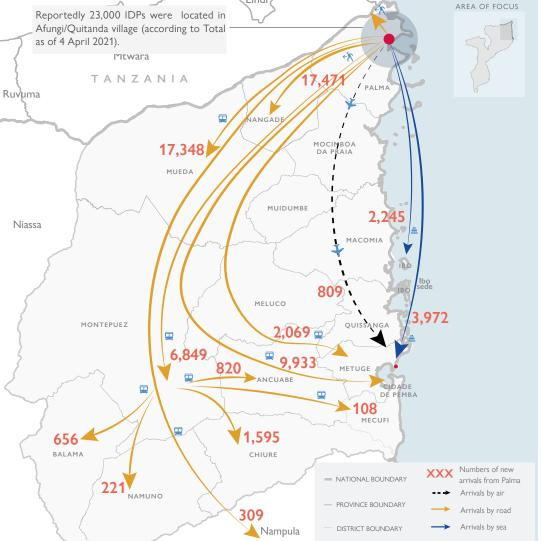


DTM Emergency Tracking Tool (ETT) is deployed to track and provide up-to-date information on sudden displacement and other population movements

ETT Report: No. 97/ 27 March - 1st June 2021 15:00h

Following the recent attacks in Palma Sede, DTM teams in Nangade, Mueda, Montepuez, Ancuabe, Metuge, Balama, Namuno, Chiure, Mecufi, Ibo and Pemba districts continue to register significant rise in IDP arrivals since 27 March. On the 1st of June 2021, an estimated number of 606 IDPs were registered in the receiving districts bringing the total number of IDPs to 64,705 people who have been displaced from Palma.

For live update, click here



#### **KEY FIGURES**

64,705

PEOPLE ON THE MOVE **DURING THE** REPORTING PERIOD

43%

OF THE IDPs **REPORTED** ARE CHILDREN

812

UNACCOMPANIED/ **SEPARATED CHILDREN** 

86%

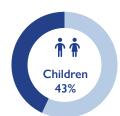
OF THE REPORTED IDPs ARE LIVING WITHIN HOST **COMMUNITIES** 

2,133 **ELDERLY WERE** REPORTED. REPRESENTING THE LARGEST **VULNERABLE GROUP** 

#### **DEMOGRAPHICS**







**PALMA CRISIS** 

## MAIN REPORTED NEEDS

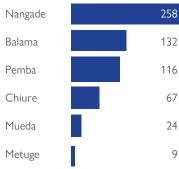




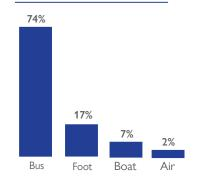


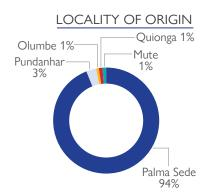
# ON THE 1ST OF JUNE, 2021

ARRIVALS BY DISTRICT



# MEANS OF DISPLACEMENT









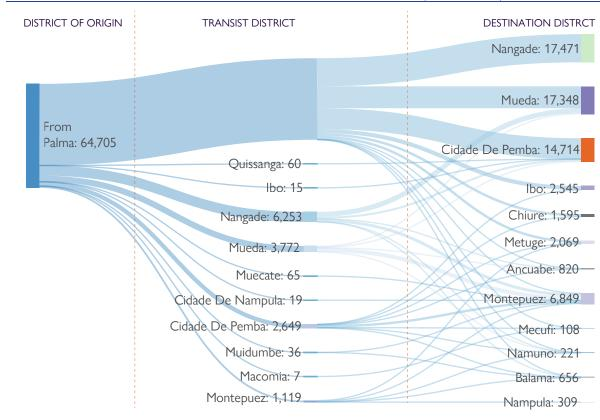
### ABOUT THE EMERGENCY TRACKING TOOL

The objective of the Emergency Tracking Tool (ETT) is to collect information on large and sudden population movements, and to provide support to the Government and the humanitarian community by disseminating data on IDPs for ensuring effective humanitarian response to the affected population. Emergency tracking teams and enumerators are deployed to Cidade de Pemba, Mueda, Nangade, Montepuez, Ancuabe, Namuno, Balama, Chiure, Ibo, Metuge and Mecufi districts to collect data on displacement movements on a daily basis.

#### VULNERABILITY BY POSTO OF ARRIVAL

District	Posto	Unaccompanied/ Separated Children	Pregnant Women	Ederly	Person w/ disability
Ancuabe	Ancuabe	-	1	7	2
Ancuabe	Mesa	1	2	3	-
Ancuabe	Metoro	-	3	11	-
Balama	Balama	41	31	27	4
Chiure	Chiure	20	33	70	9
Cidade De Pemba	Cidade De Pemba	45	97	411	20
Ibo	Ibo	72	48	196	18
Mecufi	Murrebue	-	1	-	-
Metuge	Metuge	24	21	50	23
Montepuez	Mapupulo	42	28	141	10
Montepuez	Montepuez	62	53	296	26
Montepuez	Namanhumbir	1	-	-	-
Mueda	Mueda	40	259	324	35
Mueda	Negomano	8	18	25	1
Namuno	Namuno	-	6	-	3
Nangade	Nangade	456	304	572	123
Grand Total		812	905	2,133	274

# DISPLACEMENT FLOWS BY DISTRICTS (ARRIVALS)



# DEMOGRAPHIC EVOLUTION PER DAY

