

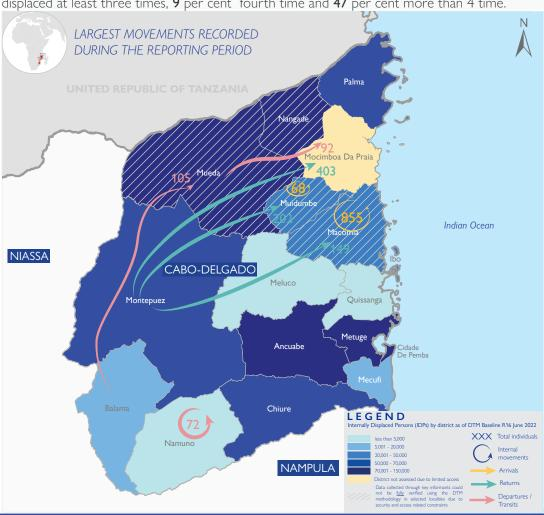
DISPLACEMENT TRACKING MATRIX - Mozambique EMERGENCY TRACKING TOOL (ETT) - Cabo Delgado

DTM Emergency Tracking Tool (ETT) is deployed to track and provide up-to-date information on sudden displacement and other population movements

ETT Report: No. 190 / 21 - 27 December 2022

Macomia

During the reporting period (21 to 27 December 2022), a total of 43 movements were recorded - 11 arrivals (1,061 individuals), 18 departures (528 individuals), and 14 returns (993 individuals). The largest arrival movements were recorded in Macomia (879 individuals), Muidumbe (114 individuals) and Ibo (31 individuals). The largest departure movements were recorded in Balama (178 individuals). The largest return movement was observed from Montepuez to Mocimboa da Praia (403 individuals). Of the total population, 16 per cent of mobile groups were displaced for the first time, 14 per cent for a second time, 14 per cent were displaced at least three times, 9 per cent fourth time and 47 per cent more than 4 time.



KEY FIGURES

2,582

PEOPLE ON THE MOVE **DURING THE** REPORTING PERIOD

993

OF THE TOTAL IDPs RETURNED TO THEIR PLACE OF ORIGIN

> 50% OF PEOPLE ON THE MOVE **REPORTED**

ARE CHILDREN

58% OF THE REPORTED PEOPLE ON THE MOVE ARE LIVING WITH THE HOST COMMUNITY

90 **ELDERLY WERE** REPORTED. REPRESENTING THE LARGEST **VULNERABLE GROUP** **DEMOGRAPHICS**



Women 728 28%

MAIN REPORTED NEEDS

562 22%

Children 1.292 50%

MAIN DISTRICTS OF ORIGIN (for arrivals)





Muidumbe 8%

DEFINITION OF TERMINOLOGIES

PEOPLE ON THE MOVE: Indicative individual movements triggered by conflict/attacks, fear of attacks, search of food/livelihoods, access to humanitarian assistance, natural disaster, intended returns, relocation or family reunification.

TYPES OF MOVEMENT FLOWS: To capture the dynamic characteristics of migration, the ETT categorizes 4 types of movement flows: arrivals, departures and transits and returns. Each category is dependent on the recorded triggers of movement, duration of movement as well as movement intentions.

· ARRIVALS: Individuals arriving at the point of assessment with intentions to stay more than 1 month in current

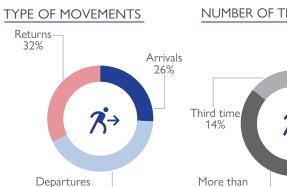
location

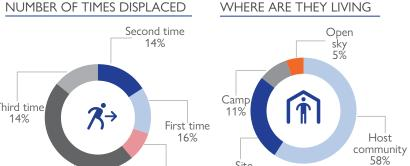
- · TRANSITS: Individuals arriving at the point of assessment, with an intention to spend less than one month at current location
- · DEPARTURES: Individuals leaving the point of assessment to another location.
- · RETURNS: Individuals returning to their locality of origin from previous place of displacement. Please note, the returnee category, for the purpose of DTM data collection, is restricted to individuals who returned to the Location/-Bairro of their habitual residence, or an adjacent area based on a free decision, Mozambiaue displaced persons having returned to districts of origin without having reached their locality of origin are still displaced and as such not counted in the returnee category.

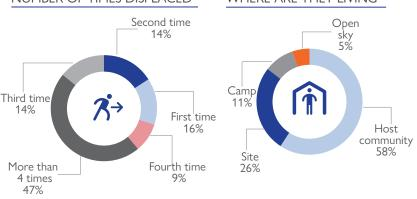


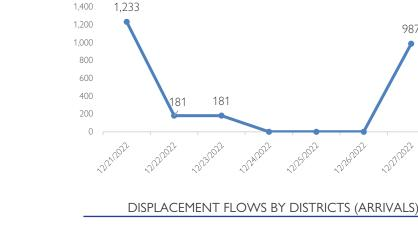


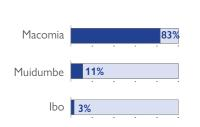
987





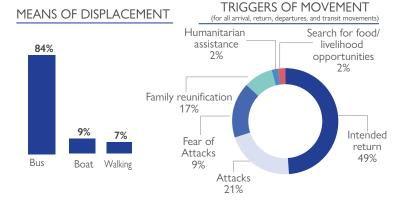


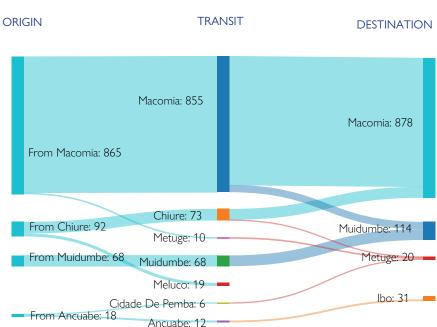




MAIN ARRIVAL DISTRICTS

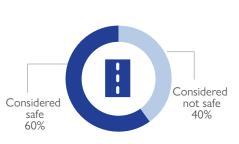
42%

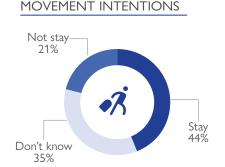




NUMBER OF INDIVIDUALS (21st - 27th December 2022)

SAFETY OF ROADS















Namuno: 12

Mueda: 6

— From Namuno: 12

— From Mueda: 6

Namuno: 12

Mueda: 6





VULNERABILITIES BY LOCALITY (ARRIVALS)

VULNERABILITIES BY LOCALITY (ARRIVALS)						
District/Locality	Total number of Individuals	Total number of Households	Number Unaccompanied / separated children	Number Pregnant women	Number of ederly (60 years +)	Person with disabled
Macomia	878	186	-	11	32	4
Macomia	878	186	-	11	32	4
Muidumbe	114	22	-	1	1	1
Miteda	114	22	-	1	1	1
Ibo	31	7	-	<u>-</u>	2	-
Vila do Iba	31	7	-	-	2	-
Metuge	20	5	-	-	2	-
Mieze	4	1	-	-	1	-
Namuapala	16	4	-	-	1	-
Namuno	12	2	-	-	-	-
Milipone	12	2	-	-	-	-
Mueda	6	2	-	-	-	-
Vila de Mueda	6	2	-	-	-	-
Grand Total	1,061	224	_	12	37	5













