

Displacement Tracking Matrix - MOZAMBIQUE COVID-19 PREPAREDNESS ASSESSMENT IN THE RESETTLEMENT SITES IN MANICA, SOFALA, TETE AND ZAMBEZIA PROVINCES - REPORT 4 (JUNE 2020)

Key DTM figures in the sites





19.660 households 17,179 by Cyclone Idai

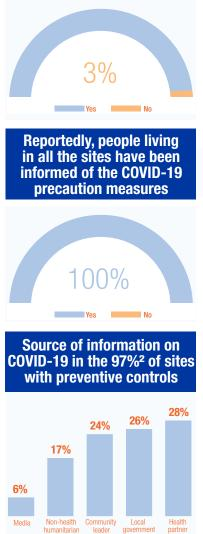


2,481 by floods

95,338 individuals 86,805 by Cyclone Idai 8,533 by floods



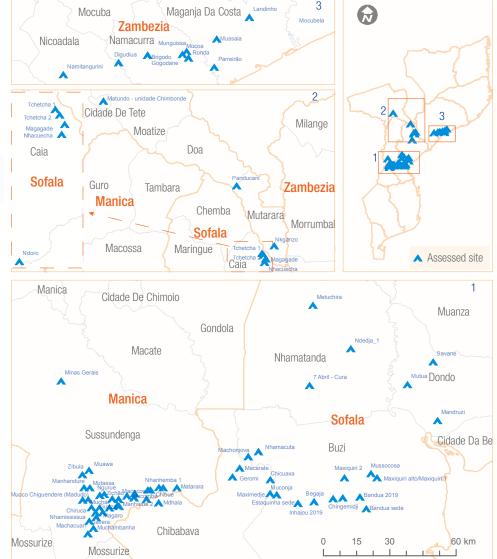
No actions taken on **COVID-19** prevention and control in 3%² of the sites



The current outbreak of COVID-19 has resulted in a global pandemic, heightening the risk to vulnerable populations, internally displaced people and people on the move. On 22 March 2020, the Government of Mozambique officially declared the first positive COVID-19 case. Concern about the potential spread of COVID-19 in Mozambigue was elevated in late March, when according to Mozambigue's National Migration Service (SENAMI) over 14,000 Mozambican migrants returned from South Africa over the Ressano Garcia border within a span of a few days, as South Africa declared lock-down due to COVID-19, further heightening the risk to vulnerable populations especially the internally displaced population.

In response to this pandemic, IOM's Displacement Tracking Matrix (DTM) in collaboration with the Government of Mozambique's National Disaster Management Agency (INGC) conducted an assessment in the resettlement sites from 02 to 05 June 2020, with the sole purpose to inform the government and humanitarian partners on the precautionary measures currently available in resettlement sites hosting displaced populations since Cyclone Idai. The information gathered will help decision-makers to plan interventions and to recommend health and site preparations measures for outbreak prevention and containment in the resettlement sites in the central region.

In the 72 resettlement sites assessed, nine sites (Bandua 2019, Begaja, Chingemidji, Inhajou 2019 and Maximedje sites in Buzi district of Sofala province and Chibue, Macocoe, Mucombe and Ngurue sites in Sussudenga district of Manica province) reported that in the past month, 39 migrant workers from South Africa and Zimbabwe settled in the sites. Ninety per cent of the sites reported a noticeable change in people's behaviours and habits to better prevent COVID-19.



Resettlement Sites in the Central Region of Mozambique

¹ Grudja (4 de Outubro/Nhabziconja) site in Buzi was split into two by INGC increasing the number of resettlement sites in the central region to 72.

² Remains the same since previous assessment.

leader

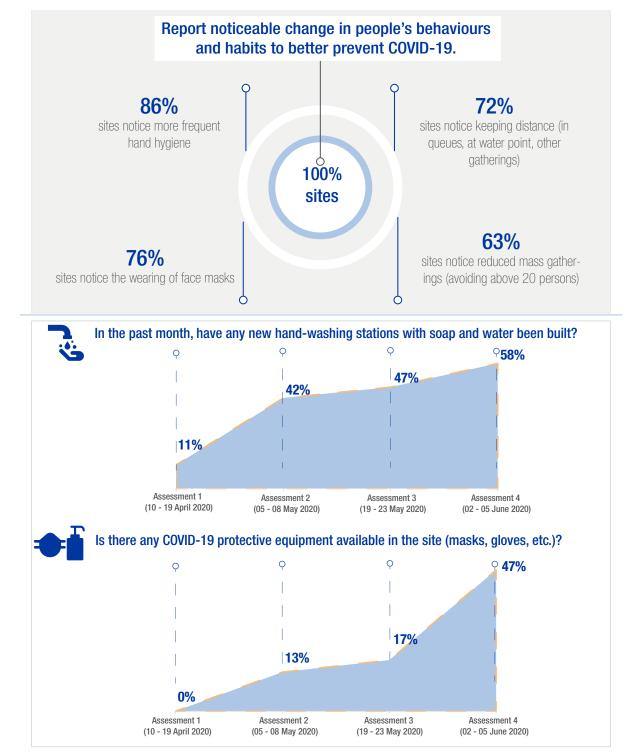
office

agency/partne

Preparedness

When asked if actions for COVID-19 prevention and control are taken in the assessed resettlement sites, 97 per cent of sites (percentage unchanged since previous assessment) report taking actions while the remaining three per cent report not taking any actions. The sites (Magueba and Manhama 2) that report not taking any actions are located in Sussudenga district of Manica province.

When asked if basic COVID-19 Personal Protective Equipment (masks, gloves, etc.) available on site, 47 per cent (up from 17%) of the assessed sites reported having personal protective supplies.



The depiction and use of boundaries, geographic names, and related data shown on maps and included in this report are not warranted to be error free nor do they imply judgment on the legal status of any territory, or any endorsement or acceptance of such boundaries by IOM.







For more information or to report an alert, please contact: DTMMozambigue@iom.int

Annex 1: Preparedness Matrix for Resettlement Sites in Manica Province

Province	District	Site name	Were there any actions for COVID -19 prevention and control taken in the site?	Were people living in the site informed of the COVID-19 precaution measures?	Were there any awareness sessions held in the site to inform people of the COVID-19 preauction measures?	In the past month, any new hand washing station with so ap and water was built?	Is any of the COVID-19 protective equipment available in the site (masks, gloves, etc.)?	ls there iso lation space available in the site?	Total households	Total individuals
		25 de Setembro	Yes	Yes	Yes	No	Yes	No	163	1,050
		Bairro da unidade	Yes	Yes	Yes	Yes	Yes	No	322	1,834
		Chibue	No	Yes	Yes	Yes	No	No	153	1,513
		Chibue M ateo	Yes	Yes	Yes	No	No	No	98	542
		Chiruca	Yes	Yes	Yes	No	Yes	No	30	147
		Gudza	Yes	Yes	Yes	No	No	No	144	864
		Javera	Yes	Yes	Yes	No	No	No	30	134
		Machacuari	Yes	Yes	Yes	No	No	No	22	107
	Sussundenga	Macocoe	Yes	Yes	Yes	Yes	Yes	No	148	678
		M adibunhana	Yes	Yes	Yes	Yes	No	No	196	774
Manica		M agaro	Yes	Yes	Yes	Yes	Yes	No	203	1,340
		M agueba	No	Yes	No	No	No	No	120	485
		Manhama 1	Yes	Yes	Yes	Yes	Yes	No	86	428
		M anhama 2	Yes	Yes	Yes	Yes	Yes	No	263	1,202
		M anhandure	Yes	Yes	Yes	No	No	No	97	359
		M atarara	Yes	Yes	Yes	Yes	Yes	No	194	830
		M etchisso	Yes	Yes	Yes	Yes	Yes	No	217	764
		M inas Gerais	Yes	Yes	No	No	No	No	142	632
		M uawa	Yes	Yes	Yes	Yes	Yes	No	262	1,310
		Muchai	Yes	Yes	Yes	No	No	No	56	243
		Muchambanha	Yes	Yes	Yes	No	No	No	56	214
		Mucombe	Yes	Yes	Yes	Yes	Yes	No	143	599
		M uo co Chiguendere (M adudo)	Yes	Yes	Yes	Yes	Yes	No	72	601
		Mutassa	Yes	Yes	Yes	No	No	No	36	170
		Ngurue	Yes	Yes	Yes	No	No	No	137	583
		Nhamississua	Yes	Yes	Yes	No	No	No	46	182
		Nhanhemba 1	Yes	Yes	Yes	No	No	No	548	1,409
		Nhanhemba 2	Yes	Yes	Yes	Yes	No	No	260	1,087
		Tossene Choma	Yes	Yes	Yes	No	No	No	339	2,004
		Zibuia	Yes	Yes	Yes	No	No	No	61	355
		Zichão	Yes	Yes	Yes	No	No	No	48	160

Annex 2: Preparedness Matrix for Resettlement Sites in Sofala Province

Province	District	Site name	Were there any actions for COVID-19 prevention and control taken in the site?	Were people living in the site informed of the COVID-19 precaution measures?	Were there any awareness sessions held in the site to inform people of the COVID-19 preauction measures?	In the past month, any new hand washing station with soap and water was built?	Is any of the COVID-19 protective equipment available in the site (masks, gloves, etc.)?	ls there isolation space available in the site?	Total households	Total individuals
		Bandua 2019	Yes	Yes	Yes	Yes	Yes	No	866	3,646
		B andua sede	Yes	Yes	Yes	Yes	Yes	No	660	3,030
		Begaja	Yes	Yes	Yes	Yes	Yes	No	210	1,633
		Chingemidji	Yes	Yes	Yes	Yes	Yes	No	446	1,592
		Estaquinha sede	Yes	Yes	Yes	Yes	No	No	299	1,492
	Buzi	Inhajo u 2019	Yes	Yes	Yes	Yes	Yes	No	446	2,231
	DUA	Machonjova	Yes	Yes	Yes	Yes	No	No	512	2,560
Sofala		M aximedje	Yes	Yes	Yes	Yes	No	No	189	935
		M axiquiri 2	Yes	Yes	Yes	Yes	No	No	266	810
		M axiquiri alto/M axiquiri 1	Yes	Yes	Yes	Yes	Yes	No	1 594	10,528
		Mussocosa	Yes	Yes	Yes	Yes	Yes	No	42	148
		Nhamacuta	Yes	Yes	Yes	No	No	No	430	2,150
	Caia	M agagade	Yes	Yes	Yes	Yes	No	No	175	966
		Ndoro	Yes	Yes	Yes	Yes	No	No	200	1,000
		Nhacuecha	Yes	Yes	Yes	Yes	No	No	215	1,141
		Tchetcha 1	Yes	Yes	Yes	Yes	No	No	218	1,115
		Tchetcha 2	Yes	Yes	Yes	Yes	No	No	184	963
	Chibabava	Chicuaxa	Yes	Yes	Yes	No	No	No	551	2,755
		Geromi	Yes	Yes	Yes	No	No	No	384	1,920
		Macarate	Yes	Yes	Yes	No	No	No	461	2,305
		M dhala	Yes	Yes	Yes	No	No	No	160	915
		M uco nja	Yes	Yes	Yes	No	No	No	250	2,750
	Dondo	M andruzi	Yes	Yes	Yes	Yes	Yes	No	375	1,856
		Mutua	Yes	Yes	Yes	Yes	Yes	No	694	2,934
		Savane	Yes	Yes	Yes	Yes	Yes	No	259	681
		7 Abril - Cura	Yes	Yes	Yes	Yes	No	No	164	809
	Nhamatanda	Metuchira	Yes	Yes	Yes	Yes	Yes	No	370	2,083
		Ndedja_1	Yes	Yes	Yes	Yes	No	No	475	2,534

Annex 3: Preparedness Matrix for Resettlement Sites in Tete and Zambezia Provinces

Province	District	Site name	Were there any actions for COVID-19 prevention and control taken in the site?	Were people living in the site informed of the COVID-19 precaution measures?	Were there any awareness sessions held in the site to inform people of the COVID-19 preauction measures?	In the past month, any new hand washing station with soap and water was built?	Is any of the COVID-19 protective equipment available in the site (masks, gloves, etc.)?	ls there isolation space available in the site?	Total households	Total individuals
Tete	Cidade De Tete	M atundo - unidade Chimbonde	Yes	Yes	Yes	No	Yes	No	565	2,846
	M utarara	Nkganzo	Yes	Yes	Yes	No	No	No	63	327
		Panducani	Yes	Yes	Yes	Yes	No	No	80	408
	M aganja Da Costa	Landinho	Yes	Yes	Yes	Yes	Yes	No	300	1,500
		M ussaia	Yes	Yes	Yes	Yes	Yes	No	668	3,300
		Parreirão	Yes	Yes	Yes	No	Yes	No	920	3,860
	Namacurra	Brigo do	Yes	Yes	Yes	Yes	Yes	No	481	1,575
Zambezia		Go go dane	Yes	Yes	Yes	No	Yes	No	42	240
		Мисоа	Yes	Yes	Yes	No	Yes	No	125	426
		M unguissa	Yes	Yes	Yes	Yes	Yes	No	211	866
		Ronda	Yes	Yes	Yes	Yes	Yes	No	260	642
	Nico adala	Digudiua	Yes	Yes	Yes	Yes	Yes	No	193	778
		Namitangurini	Yes	Yes	Yes	No	Yes	No	218	1,565

Go back