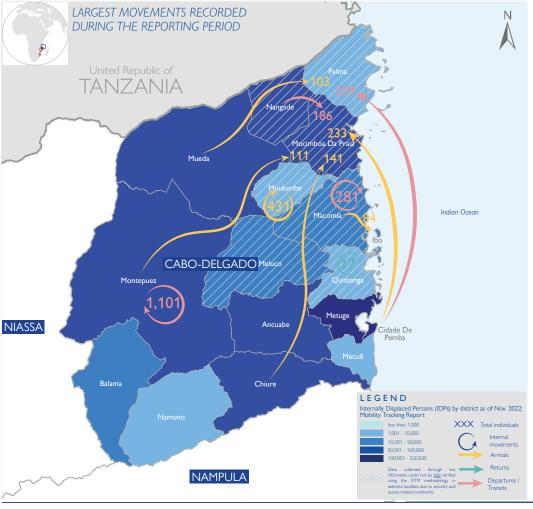


DISPLACEMENT TRACKING MATRIX - Mozambique EMERGENCY TRACKING TOOL (ETT) - Cabo Delgado

DTM Emergency Tracking Tool (ETT) is deployed to track and provide up-to-date information on sudden displacement and other population movements

ETT Report: No. 209/12 - 18 April 2023

During the reporting period (12 to 18 April 2023), a total of 57 movements were recorded -27 arrivals (1,285 individuals), 26 departures (2,106 individuals), and 4 returns (31 individuals). The largest arrival movements were recorded in Mocimboa Da Praia (608 individuals). Muidumbe (431 individuals) and Palma (101 individuals). The largest departure movements were recorded in Montepuez (1,163 individuals), Macomia (297 individuals), Nangade (253 individuals) and Cidade de Pemba (249 individuals). The largest return movement was recorded within Quissanga (17 individuals). Only 20 of the mobile groups were displaced for the first time, 61 per cent for a second time and 19 per cent were displaced at least three times.



KEY FIGURES

3,422

PEOPLE ON THE MOVE **DURING THE** REPORTING PERIOD

1,193

INDIVIDUAL ARRIVALS IN NORTHERN DISTRICTS OF RETURN

44%

OF PEOPLE ON THE MOVE **REPORTED** ARE CHILDREN

65%

OF THE REPORTED PEOPLE ON THE MOVE ARE LIVING WITH THE HOST COMMUNITY

95

ELDERLY WERE REPORTED. REPRESENTING THE LARGEST **VULNERABLE GROUP** **DEMOGRAPHICS**







Women 1.049 31%

868 25% Children 1.505 44%

34%

MAIN REPORTED NEEDS



MAIN DISTRICTS OF ORIGIN (for arrivals)





Muidumbe





DEFINITION OF TERMINOLOGIES

PEOPLE ON THE MOVE: Indicative individual movements triggered by conflict/attacks, fear of attacks, search of food/livelihoods, access to humanitarian assistance, natural disaster, intended returns, relocation or family reunification.

TYPES OF MOVEMENT FLOWS: To capture the dynamic characteristics of migration, the ETT categorizes 4 types of movement flows: arrivals, departures and transits and returns. Each category is dependent on the recorded triggers of movement, duration of movement as well as movement intentions.

· ARRIVALS: Individuals arriving at the point of assessment with intentions to stay more than 1 month in current

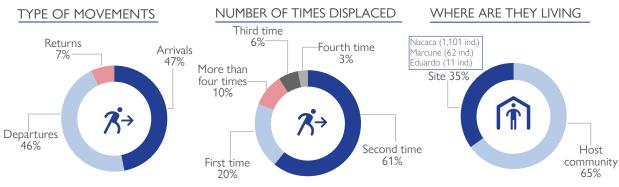
location

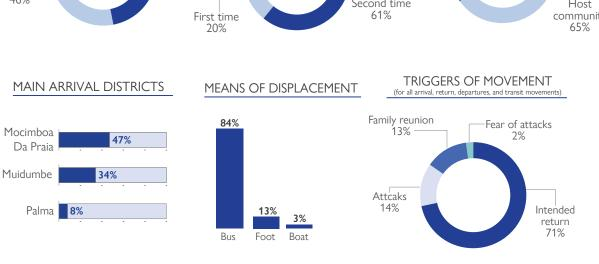
- · TRANSITS: Individuals arriving at the point of assessment, with an intention to spend less than one month at current location
- DEPARTURES: Individuals leaving the point of assessment to another location.
- · RETURNS: Individuals returning to their locality of origin from previous place of displacement. Please note, the returnee category, for the purpose of DTM data collection, is restricted to individuals who returned to the Location/-Bairro of their habitual residence, or an adjacent area based on a free decision, Mozambiaue displaced persons having returned to districts of origin without having reached their locality of origin are still displaced and as such not counted in the returnee category.

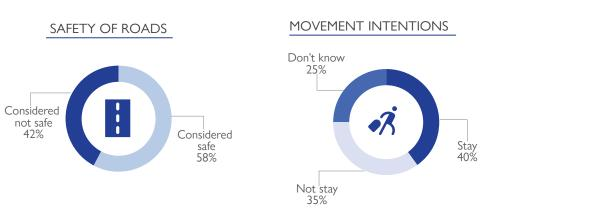
The depiction and use of boundaries, geographic names, and related data shown on maps and included in this report are not warranted to be error free nor do they imply judgment on the legal status of any territory, endorsement or acceptance of such boundaries by IOM.

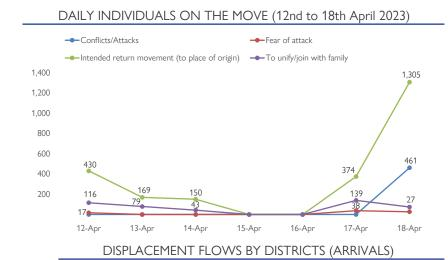


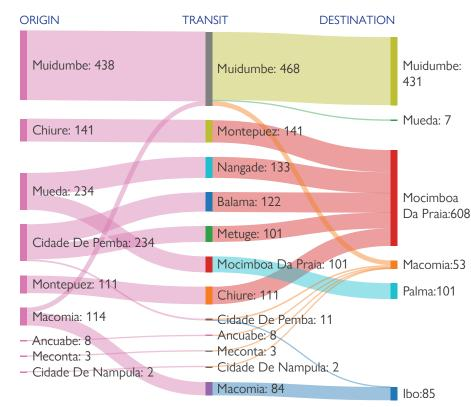














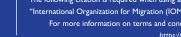












Feedback: DTMMozambique@iom.int

@IOM Mozambique





VULNERABILITIES BY LOCALITY (ARRIVALS)

District/Locality/Site	Number of Households	Number of Individuals	Pregnant women	Ederly (60 years +)	People with disabilities
Mocimboa Da Praia	137	608	18	29	21
Mocimboa Da Praia sede	137	608	18	29	21
Muidumbe	91	431	-	7	-
Muatide	56	278	-	-	-
Muidumbe sede	35	153	-	7	-
Palma	22	101	5	-	-
Incularino	13	61	4	-	-
Quelimane	3	12	1	-	-
Quilaua	6	28	-	-	-
lbo	27	85	2	2	1
Matemo	26	84	2	1	1
Vila do Ibo	1	1	-	1	-
Macomia	21	53	-	2	-
Nanga B	2	11	-	1	-
Napulubo	19	42	-	1	-
Mueda	1	7	-	-	-
Centro de Nandimba	1	7	-	-	-
Grand Total	299	1,285	25	40	22













