

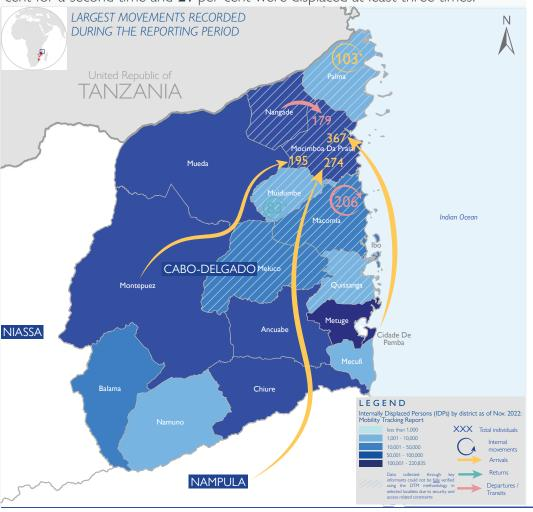
DISPLACEMENT TRACKING MATRIX - Mozambique EMERGENCY TRACKING TOOL (ETT) - Cabo Delgado

WIOMUN MIGRATION

DTM Emergency Tracking Tool (ETT) is deployed to track and provide up-to-date information on sudden displacement and other population movements

ETT Report: No. 208/05 - 11 April 2023

During the reporting period (05 to 11 April 2023), a total of 43 movements were recorded - 18 arrivals (1,024 individuals), 20 departures (608 individuals), and 5 returns (118 individuals). The largest arrival movements were recorded in Mocimboa Da Praia (836 individuals), and Palma (103 individuals). The largest departure movements were recorded in Macomia (226 individuals), and Nangade (183 individuals). The largest return movement was recorded within Muidumbe (83 individuals). Only 8 of the mobile groups were displaced for the first time, 71 per cent for a second time and 21 per cent were displaced at least three times.



KEY FIGURES

1,750

PEOPLE ON THE MOVE DURING THE REPORTING PERIOD

992

INDIVIDUAL ARRIVALS
IN NORTHERN
DISTRICTS
OF RETURN

51%

OF PEOPLE ON THE MOVE REPORTED ARE CHILDREN

96%

OF THE REPORTED
PEOPLE ON THE MOVE
ARE LIVING WITH THE
HOST COMMUNITY

51

ELDERLY WERE REPORTED, REPRESENTING THE LARGEST VULNERABLE GROUP

DEMOGRAPHICS








Children 885 **51**%

MAIN REPORTED NEEDS









MAIN DISTRICTS OF ORIGIN

(for arrivals)





DEFINITION OF TERMINOLOGIES

PEOPLE ON THE MOVE: Indicative individual movements triggered by conflict/attacks, fear of attacks, search of food/livelihoods, access to humanitarian assistance, natural disaster, intended returns, relocation or family reunification.

385

22%

TYPES OF MOVEMENT FLOWS: To capture the dynamic characteristics of migration, the ETT categorizes 4 types of movement flows: arrivals, departures and transits and returns. Each category is dependent on the recorded triggers of movement, duration of movement as well as movement intentions.

· ARRIVALS: Individuals arriving at the point of assessment with intentions to stay more than 1 month in current

location

- TRANSITS: Individuals arriving at the point of assessment, with an intention to spend less than one month at current location.
- **DEPARTURES**: Individuals leaving the point of assessment to another location.
- RETURNS: Individuals returning to their locality of origin from previous place of displacement. Please note, the returnee category, for the purpose of DTM data collection, is restricted to individuals who returned to the Location/Bairro of their habitual residence, or an adjacent area based on a free decision. Mozambique displaced persons having returned to districts of origin without having reached their locality of origin are still displaced and as such not counted in the returnee category.

The depiction and use of boundaries, geographic names, and related data shown on maps and included in this report are not warranted to be error free nor do they imply judgment on the legal status of any territory, endorsement or acceptance of such boundaries by IOM.

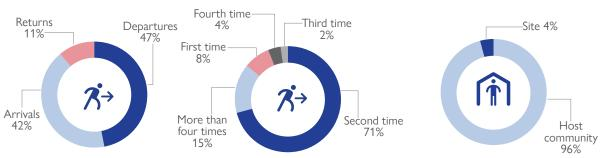








WHERE ARE THEY LIVING

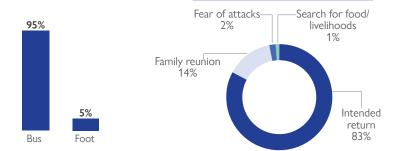


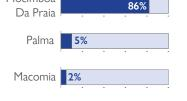
MAIN ARRIVAL DISTRICTS

Mocimboa

MEANS OF DISPLACEMENT

TRIGGERS OF MOVEMENT (for all arrival, return, departures, and transit movements)

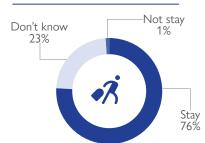




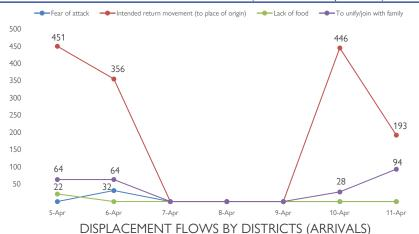
SAFETY OF ROADS

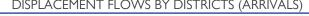


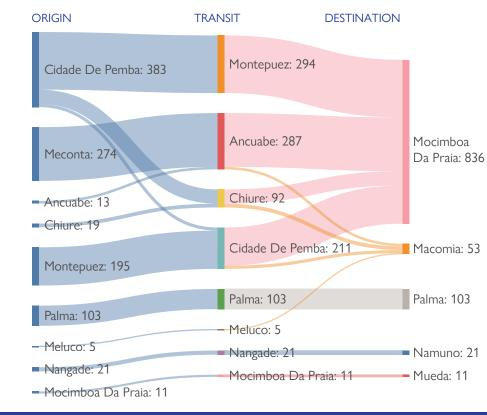
MOVEMENT INTENTIONS



DAILY INDIVIDUALS ON THE MOVE (05th to 11th April 2023)





























VULNERABILITIES BY LOCALITY (ARRIVALS)

District/Locality/Site	Total number of Households	Total number of Individuals	Pregnant women	Ederly People (60 years +)	People with disabilities
Mocimboa Da Praia	160	836	22	25	24
Mocimboa Da Praia Sede	160	836	22	25	24
Palma	23	103	8	3	-
Incularino	15	61	6	2	-
Mua	2	12	-	-	-
Quilaua	6	30	2	1	-
Macomia	12	53	3	2	-
Nanga B	11	45	3	2	-
Napulubo	1	8	-	-	-
Namuno	3	21	1	-	-
Milipone	3	21	1	-	-
Mueda	2	11	-	-	-
Centro de Eduardo	2	11	-	-	-
Grand Total	200	1,024	34	30	24













