

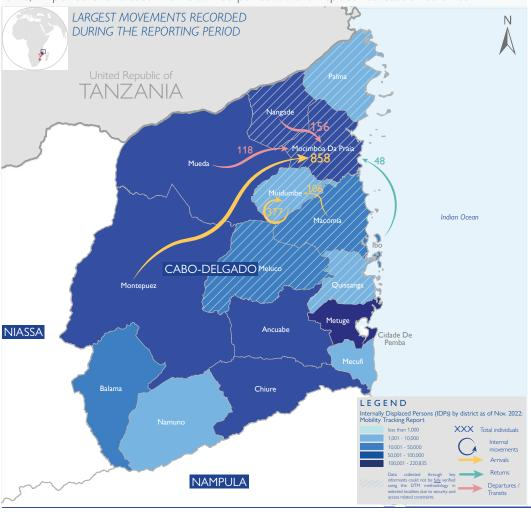
DISPLACEMENT TRACKING MATRIX - Mozambique EMERGENCY TRACKING TOOL (ETT) - Cabo Delgado

WIDMUN MIGRATION

DTM Emergency Tracking Tool (ETT) is deployed to track and provide up-to-date information on sudden displacement and other population movements

ETT Report: No. 195/18 - 24 January 2023

During the reporting period (18 to 24 January 2023), a total of 45 movements were recorded -14 arrivals (1,475 individuals), 21 departures (587 individuals), 10 returns (189 individuals). The largest arrival movements were recorded in Mocimboa da Praia (858 individuals) and Muidumbe (483 individuals). The largest departure movements were recorded in Nangade (587 individuals), Mueda (118 individuals) and Cidaded de Pemba (92 individuals). The largest return movements were observed in Ibo to Mocimboa Da Praia (48 individuals), Montepuez to Mocimboa Da Praia (43 individuals). Of the total population, 18 per cent of mobile groups were displaced for the first time, 27 per cent for a second time and 55 per cent were displaced at least three times.



KEY FIGURES

2,251

PEOPLE ON THE MOVE DURING THE REPORTING PERIOD

189

OF THE TOTAL IDPS RETURNED TO THEIR PLACE OF ORIGIN

52%

OF PEOPLE ON THE MOVE REPORTED ARE CHILDREN

86%

OF THE REPORTED
PEOPLE ON THE MOVE
ARE LIVING WITH THE
HOST COMMUNITY

116

ELDERLY WERE REPORTED, REPRESENTING THE LARGEST VULNERABLE GROUP DEMOGRAPHICS







Women 609 **27**%

Men 475 **21**%

1,167 **52**%

MAIN DISTRICTS OF ORIGIN

(for arrivals)

MAIN REPORTED NEEDS













DEFINITION OF TERMINOLOGIES

PEOPLE ON THE MOVE: Indicative individual movements triggered by conflict/attacks, fear of attacks, search of food/livelihoods, access to humanitarian assistance, natural disaster, intended returns, relocation or family reunification.

TYPES OF MOVEMENT FLOWS: To capture the dynamic characteristics of migration, the ETT categorizes 4 types of movement flows: arrivals, departures and transits and returns. Each category is dependent on the recorded triggers of movement, duration of movement as well as movement intentions.

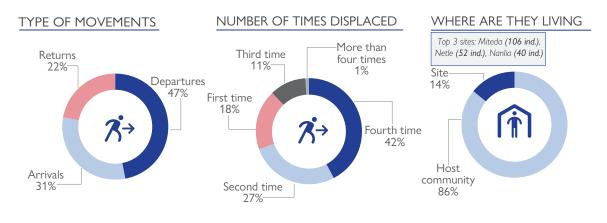
· ARRIVALS: Individuals arriving at the point of assessment with intentions to stay more than 1 month in current

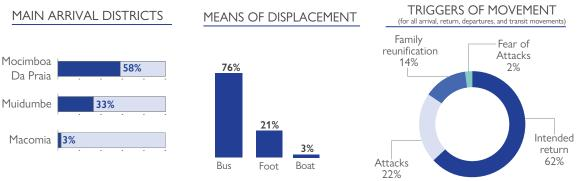
location

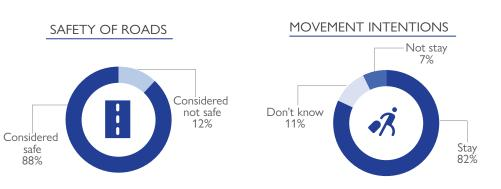
- TRANSITS: Individuals arriving at the point of assessment, with an intention to spend less than one month at current location.
- **DEPARTURES**: Individuals leaving the point of assessment to another location.
- RETURNS: Individuals returning to their locality of origin from previous place of displacement. Please note, the returnee category, for the purpose of DTM data collection, is restricted to individuals who returned to the Location/Bairro of their habitual residence, or an adjacent area based on a free decision. Mozambique displaced persons having returned to districts of origin without having reached their locality of origin are still displaced and as such not counted in the returnee category.

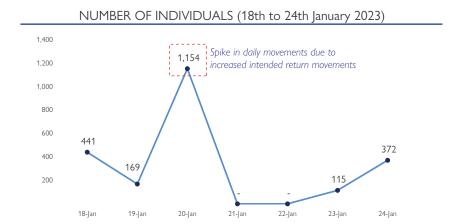


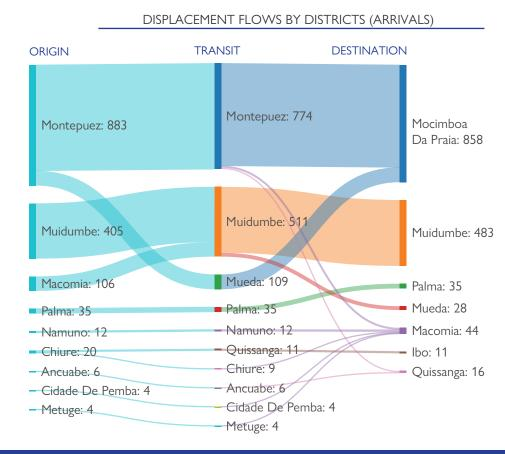




























VULNERABILITIES BY LOCALITY (ARRIVALS)

VOLIVEIVED PECCHETT (XIXIVILES)						
District/Locality	Total number of households	Total number of Individuals	Number of pregnant women	Number of ederly (60 years +)	Number of people with disabilities	Sum of Number of people with chronic disease
Mocimboa Da Praia	145	858	24	59	20	-
Mocimboa Da Praia Sede	145	858	24	59	20	-
Muidumbe	105	483	9	17	16	2
Miteda	105	483	9	17	16	2
Macomia	11	44	-	2	-	-
Macomia	11	44	-	2	-	-
Palma	7	35	-	-	-	-
Palma	7	35	-	-	-	-
Mueda	9	28	1	-	-	-
Centro de Eduardo	9	28	1	-	-	-
Quissanga	4	16	-	-	-	-
Milamba	1	6	-	-	-	-
Nivico	3	10	-	-	-	-
Ibo	3	11	-	-	-	-
Vila do Ibo	3	11	-	-	-	-
Grand Total	284	1,475	34	78	36	2











