

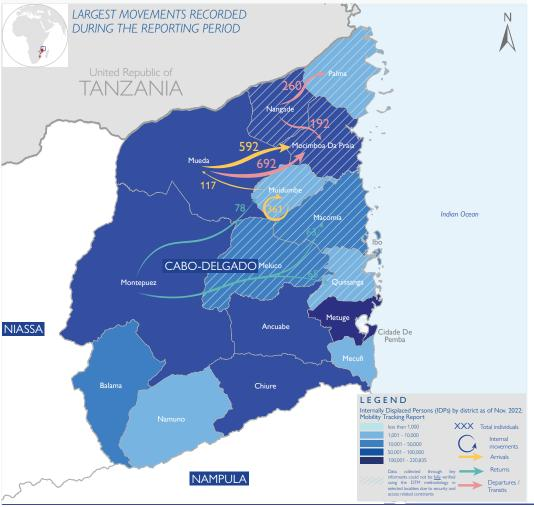
DISPLACEMENT TRACKING MATRIX - Mozambique EMERGENCY TRACKING TOOL (ETT) - Cabo Delgado

UN MIGRATION

DTM Emergency Tracking Tool (ETT) is deployed to track and provide up-to-date information on sudden displacement and other population movements

ETT Report: No. 194/11 - 17 January 2023

During the reporting period (11 to 17 January 2023), a total of 44 movements were recorded - 17 arrivals (1,210 individuals), 15 departures (1,445 individuals), 11 returns (301 individuals) and 1 transit (50 individuals). The largest arrival movements were recorded in Mocimboa da Praia (592 individuals), Muidumbe (361 individuals) and Mueda (117 individuals). The largest departure movements were recorded in Mueda (692 individuals), Nangade (452 individuals) and Montepuez (282 individuals). The largest return movement was observed in Montepuez (206 individuals). Only one transit movement was observed from Pemba to Mocimboa da Praia (50 individuals). Of the total population, 13 per cent of mobile groups were displaced for the first time, 38 per cent for a second time and 49 per cent were displaced at least three times.



KEY FIGURES

3,006

PEOPLE ON THE MOVE DURING THE REPORTING PERIOD

301

OF THE TOTAL IDPS RETURNED TO THEIR PLACE OF ORIGIN

46%

OF PEOPLE ON THE MOVE REPORTED ARE CHILDREN

42%

OF THE REPORTED
PEOPLE ON THE MOVE
ARE LIVING WITH THE
HOST COMMUNITY

128

ELDERLY WERE REPORTED, REPRESENTING THE LARGEST VULNERABLE GROUP DEMOGRAPHICS





24%



1,373 **46**%

MAIN REPORTED NEEDS

Women

893

30%



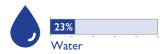


MAIN DISTRICTS OF ORIGIN

(for arrivals)









DEFINITION OF TERMINOLOGIES

PEOPLE ON THE MOVE: Indicative individual movements triggered by conflict/attacks, fear of attacks, search of food/livelihoods, access to humanitarian assistance, natural disaster, intended returns, relocation or family reunification.

TYPES OF MOVEMENT FLOWS: To capture the dynamic characteristics of migration, the ETT categorizes 4 types of movement flows: arrivals, departures and transits and returns. Each category is dependent on the recorded triggers of movement, duration of movement as well as movement intentions.

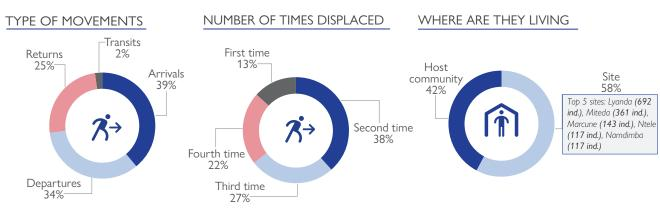
· ARRIVALS: Individuals arriving at the point of assessment with intentions to stay more than 1 month in current

location

- TRANSITS: Individuals arriving at the point of assessment, with an intention to spend less than one month at current location.
- **DEPARTURES**: Individuals leaving the point of assessment to another location.
- RETURNS: Individuals returning to their locality of origin from previous place of displacement. Please note, the returnee category, for the purpose of DTM data collection, is restricted to individuals who returned to the Location/Bairro of their habitual residence, or an adjacent area based on a free decision. Mozambique displaced persons having returned to districts of origin without having reached their locality of origin are still displaced and as such not counted in the returnee category.

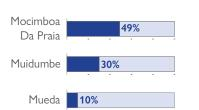






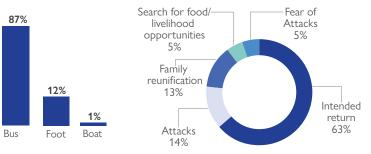


MAIN ARRIVAL DISTRICTS

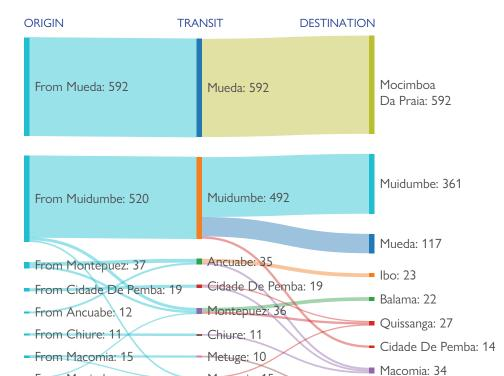




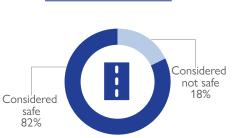


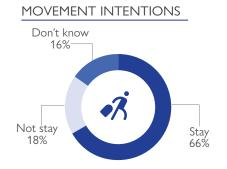


DISPLACEMENT FLOWS BY DISTRICTS (ARRIVALS)



SAFETY OF ROADS

















Macomia: 15

- From Mocimboa

Da Praia: 4

Metuge: 20





VULNERABILITIES BY LOCALITY (ARRIVALS)

District/Locality	Total number of households	Total number of Individuals	Number of unaccompanied /	Number of pregnant women	Number of ederly (60 years +)	Number of people with disabilities
District Locality	, cam number of neutralistics	rotal number of matricular	separated children	realiser of programe women	realises of eachly (60 years 4)	ramber of people was disabilities
Mocimboa Da Praia	60	592	23	8	32	12
Bairro Pamunda	60	592	23	8	32	12
Muidumbe	72	361	-	6	4	1
Miteda	72	361	-	6	4	1
Mueda	17	117	-	5	4	-
Centro de Nandimba	17	117	-	5	4	-
Macomia	5	34	-	-	2	-
Macomia sede	5	34	-	-	2	-
Quissanga	9	27	-	-	-	-
19 de Outubro	4	13	-	-	-	-
Nivico	5	14	-	-	-	-
Ibo	6	23	-	-	-	-
Vila do Ibo	6	23	-	-	-	-
Balama	6	22	-	-	1	-
Ntete	6	22	-	-	1	-
Metuge	6	20	-	1	1	1
Bairro Namuapala	6	20	-	1	1	1
Cidade De Pemba	4	14	-	-	-	-
Cimento	4	14	-	-	-	-
Grand Total	185	1,210	23	20	44	14









