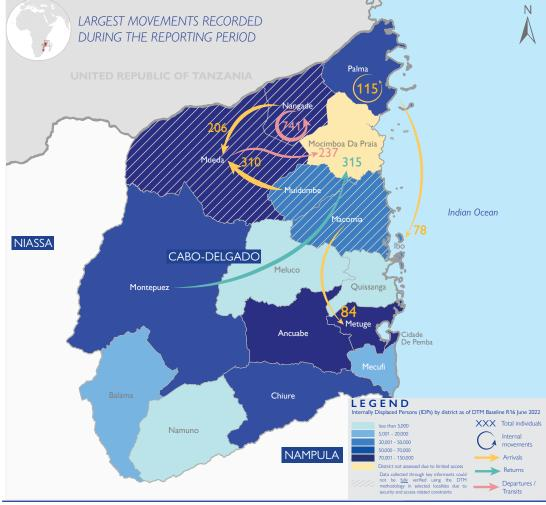


DISPLACEMENT TRACKING MATRIX - Mozambique EMERGENCY TRACKING TOOL (ETT) - Cabo Delgado

DTM Emergency Tracking Tool (ETT) is deployed to track and provide up-to-date information on sudden displacement and other population movements

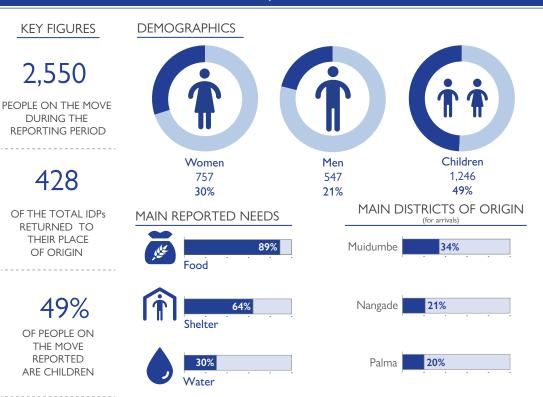
ETT Report: No. 187 / 30 November - 06 December 2022

During the reporting period (**30 November** to **06 December 2022**), a total of **55** movements were recorded - **29** arrivals (**971** individuals), **15** departures (**1,151** individuals), and **11** returns (**428** individuals). The largest arrival movements were recorded in Mueda (**516** individuals), Metuge (**149** individuals), Ibo (**122** individuals), and Palma (**115** individuals). The largest departure movements were recorded in Nangade (**741** individuals), and Mueda (**288** individuals). The largest return movement was observed from Montepuez to Mocimboa da Praia (**315** individuals). Of the total population, **6** per cent of mobile groups were displaced for the first time, **26** per cent for a second time and **68** per cent were displaced at least three times.



The depiction and use of boundaries, geographic names, and related data shown on maps and included in this report are not warranted to be error free nor do they imply judgment on the legal status of any territory, endorsement or acceptance of such boundaries by IOM.

Creation date: 07 December 2022 | Source: IOM ETT | Feedback: DTMMozambique@iom.int | Displacement.iom.int/Mozambique | @IOM_Mozambique



DEFINITION OF TERMINOLOGIES

PEOPLE ON THE MOVE: Indicative individual movements triggered by conflict/attacks, fear of attacks, search of food/livelihoods, access to humanitarian assistance, natural disaster, intended returns, relocation or family reunification.

TYPES OF MOVEMENT FLOWS: To capture the dynamic characteristics of migration, the ETT categorizes 4 types of movement flows: arrivals, departures and transits and returns. Each category is dependent on the recorded triggers of movement, duration of movement as well as movement intentions.

ARRIVALS: Individuals arriving at the point of assessment with intentions to stay more than 1 month in current

location

67%

OF THE REPORTED PEOPLE ON THE MOVE

ARE LIVING WITH THE

HOST COMMUNITY

104

ELDERLY WERE

REPORTED.

REPRESENTING

THE LARGEST

VULNERABLE GROUP

• TRANSITS: Individuals arriving at the point of assessment, with an intention to spend less than one month at current location.

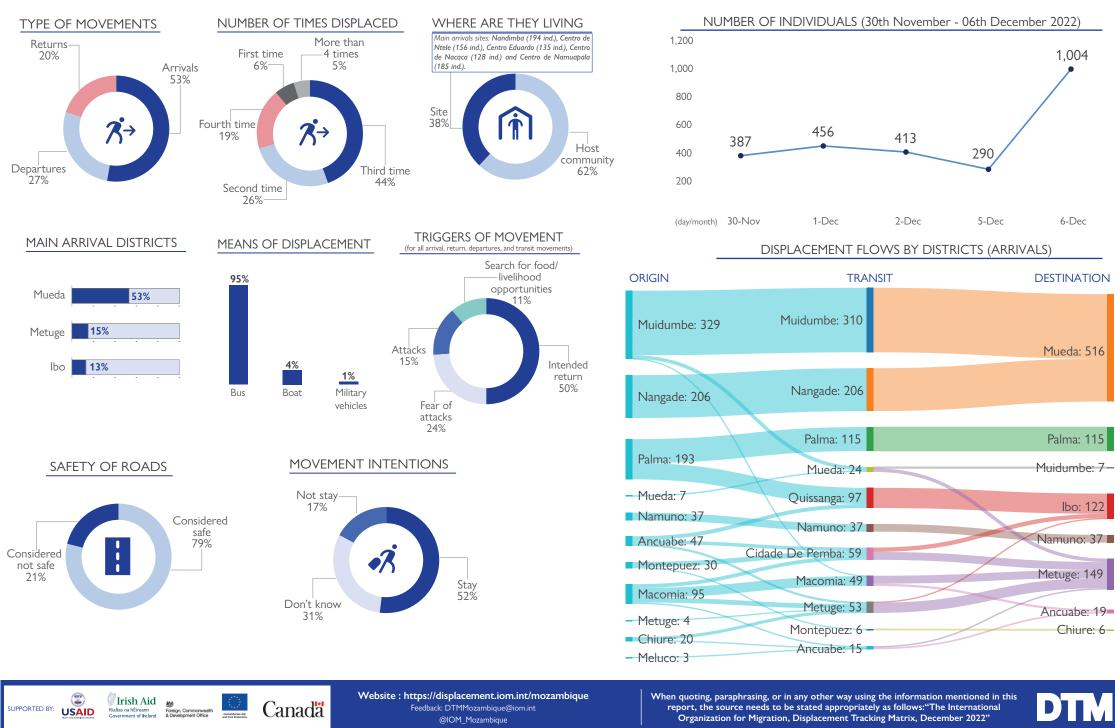
• DEPARTURES: Individuals leaving the point of assessment to another location.

• RETURNS: Individuals returning to their locality of origin from previous place of displacement. Please note, the returnee category, for the purpose of DTM data collection, is restricted to individuals who returned to the Location/-Bairro of their habitual residence, or an adjacent area based on a free decision. Mozambique displaced persons having returned to districts of origin without having reached their locality of origin are still displaced and as such not counted in the returnee category.

When quoting, paraphrasing, or in any other way using the information mentioned in this report, the source needs to be stated appropriately as follows: : "The International Organization for Migration, Displacement Tracking Matrix, December 2022"









۲

SUPPORTED BY: USAID

Foreign, Commonwealth Rialtas na hÉireann Government of Irejand

Humanitarian Aid and Civil Protection



VULNERABILITIES BY LOCALITY (ARRIVALS)

District/Locality	Total number of households	Total number of Individuals	Number of unaccompanied / separated children	Number of pregnant women	Number of ederly (60 years +)	Number of people with disabilities	Number of people with chronic diseases
Mueda	111	516	2	13	26	5	0
Centro de Eduardo	30	135	2	-	-	2	0
Centro de Lyanda	5	14	-	-	-	-	0
Centro de Mpme	4	12	-	-	-	-	0
Centro de Nandimba	34	194	-	6	16	3	0
Vila de Mueda	38	161	-	7	10	-	0
Metuge	34	149	-	2	2	3	0
Mieze	8	43	-	-	1	2	0
Namuapala	26	106	-	2	1	1	0
lbo	25	122	-	-	3	-	0
Vila do Ibo	25	、	-	-	3	-	0
Palma	13	115	-	6	2	-	0
Bagala	4	40	-	-	-	-	0
Barabarane	5	43	-	3	2	-	0
Muha	4	32	-	3	-	-	0
Namuno	10	37	-	-	2	-	0
Milipone	10	37	-	-	2	-	0
Ancuabe	6	19	-	-	-	-	0
Gihote	6	19	-	-	-	-	0
Muidumbe	1	7	-	1	1	-	0
Miteda	1	7	-	1	1	-	0
Chiure	2	6	-	-	-	-	1
Nahavara	2	6	-	-	-	-	1
Grand Total	202	971	2	22	36	8	1

Canada Website : https://displacement.iom.int/mozambique Feedback: DTMMozambique@iom.int @IOM_Mozambique When quoting, paraphrasing, or in any other way using the information mentioned in this report, the source needs to be stated appropriately as follows: "The International Organization for Migration, Displacement Tracking Matrix, December 2022"

