

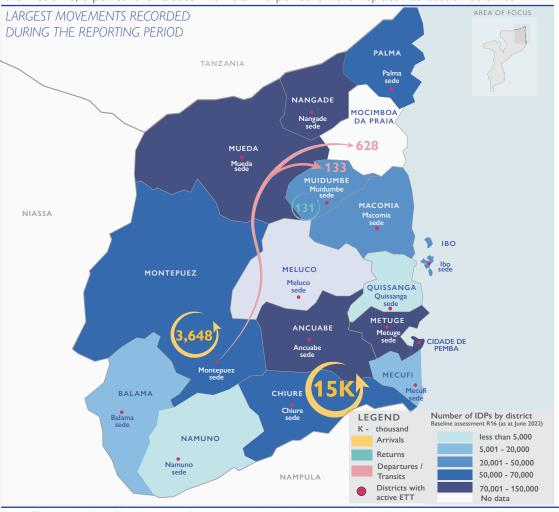
DISPLACEMENT TRACKING MATRIX - Mozambique EMERGENCY TRACKING TOOL (ETT)



DTM Emergency Tracking Tool (ETT) is deployed to track and provide up-to-date information on sudden displacement and other population movements

ETT Report: No. 179 / 19 - 25 October 2022

During the reporting period (19 to 25 October 2022), a total of 61 movements were recorded - 34 arrivals (20,021 individuals), 17 departures (1,029 individuals), 9 returns (192 individuals) and 1 transit (60 individuals). The largest arrival movements were recorded in Chiure (15,012 individuals), Montepuez (3,648 individuals), Macomia (318 individuals) and Ancuabe (303 individuals). The largest departure movement was recorded in Montepuez (1,029 individuals). Only one departure movement was recorded in Meluco (60 individuals). The largest return movements was observed within Muidumbe (131 individuals). Of the total population, 91 per cent of mobile groups were displaced for the first time, 6 per cent for a second time and 3 per cent were displaced at least three times.



KEY FIGURES

21,302

PEOPLE ON THE MOVE DURING THE REPORTING PERIOD

192

OF THE TOTAL IDPS RETURNED TO THEIR PLACE OF ORIGIN

59%

OF PEOPLE ON THE MOVE REPORTED ARE CHILDREN

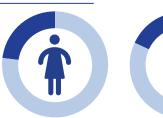
93%

OF THE REPORTED
PEOPLE ON THE MOVE
ARE LIVING WITH THE
HOST COMMUNITY

245

ELDERLY WERE REPORTED, REPRESENTING THE LARGEST VULNERABLE GROUP





Women 4,957 **23**%

MAIN REPORTED NEEDS

İ

Men 3,764 **18**%



Children 12,581 **59**%

75%

MAIN DISTRICTS OF ORIGIN



91% Water



Montepuez 18%

Chiure



DEFINITION OF TERMINOLOGIES

PEOPLE ON THE MOVE: Indicative individual movements triggered by conflict/attacks, fear of attacks, search of food/livelihoods, access to humanitarian assistance, natural disaster, intended returns, relocation or family reunification.

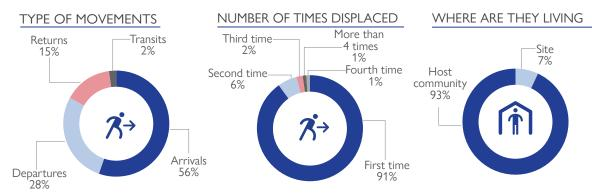
TYPES OF MOVEMENT FLOWS: To capture the dynamic characteristics of migration, the ETT categorizes 4 types of movement flows: arrivals, departures and transits and returns. Each category is dependent on the recorded triggers of movement, duration of movement as well as movement intentions.

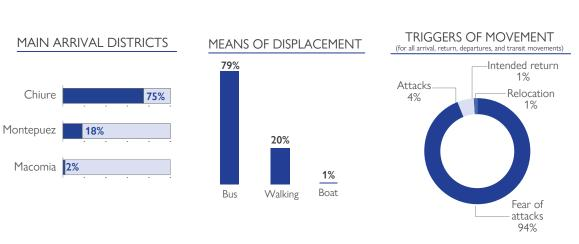
- ARRIVALS: Individuals arriving at the point of assessment having spent at least 1 month at their previous location
- TRANSITS: Individuals arriving at the point of assessment, with an intention to spend less than one month at current location.
- DEPARTURES: Individuals leaving the boint of assessment to another location.
- RETURNS: Individuals returning to their locality of origin from previous place of displacement. Please note, the returnee category, for the purpose of DTM data collection, is restricted to individuals who returned to the Location/-Bairro of their habitual residence, or an adjacent area based on a free decision.

 Mozambique displaced persons having returned to districts of origin without having reached their locality of origin are still displaced and as such not counted in the returnee category.

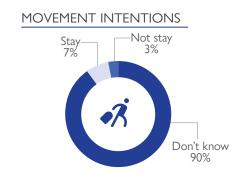








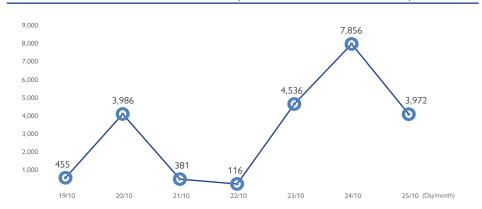




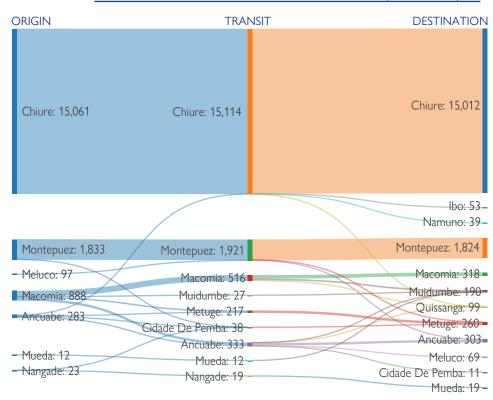
Feedback: DTMMozambique@iom.int

@IOM Mozambique

NUMBER OF INDIVIDUALS (19th - 25th October 2022)



DISPLACEMENT FLOWS BY DISTRICTS (ARRIVALS)





















VUI NERABILITIES BY LOCALITY (ARRIVALS)

Ditsrict/Locality	Total number of households	Total number of individuals	Unaccompanied / separated children	Number of pregnant women	Number of ederly	Number of people with disability	Number of people with chronic disease
Chiure	3,222	15,012	89	184	150	65	7
Vila de Chiúre	3,222	15,012	89	184	150	65	7
Montepuez	501	1,824	-	-	19	7	-
M'Pupene	501	1,824	-	-	19	7	-
Macomia	65	318	-	2	9	2	-
Macomia sede	42	141	-	-	6	2	-
Napulubo	23	177	-	2	3	-	-
Ancuabe	54	303	-	1	3	1	-
Chiote	21	92	-	-	-	-	-
Nanjua	33	211	-	1	3	1	-
Metuge	73	260	13	5	3	-	-
3 de Fevereiro	12	42	7	1	-	-	-
Manono	7	25	-	-	-	-	-
Mieze	17	46	4	-	-	-	-
Namuapala	37	147	2	4	3	-	-
Muidumbe	41	190	4	2	11	-	-
Miteda	26	116	-	2	6	-	-
Muatide	6	35	4	-	5	-	-
Namacande	5	27	-	-	-	-	-
Nampanha	4	12	-	-	-	-	-
Quissanga	22	99	1	-	2	-	-
18 de Outubro	2	10	-	-	1	-	-
Nivico	7	38	-	-	-	-	-
Tandanhangue	13	51	1	-	1	-	-
Meluco	17	69	-	1	3	2	-
Meluco sede	17	69	-	1	3	2	-
lbo	20	53	-	-	-	-	-
Matemo	20	53	-	-	-	-	-
Namuno	8	39	-	1	-	-	-
Milipone	8	39	-	1	-	-	-
Mueda	4	19	-	-	1	-	-
Centro de Eduardo	4	19	-	-	1	-	-
Cidade De Pemba	2	11	-	-	-	-	-
Paquitequete	2	11	-	-	-	-	-
Grand Total	4,029	18,197	107	196	201	77	7













