

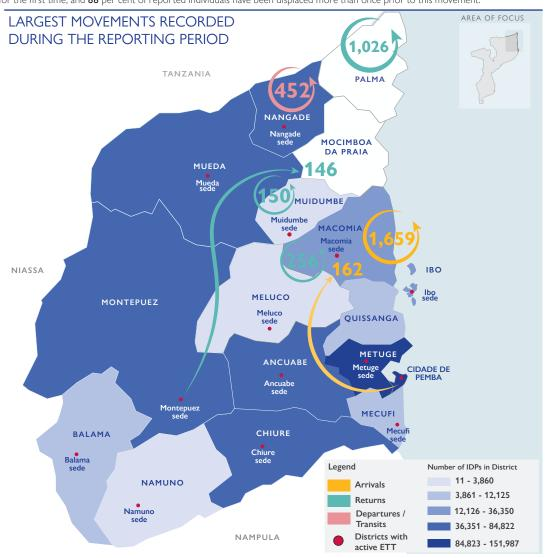
# DISPLACEMENT TRACKING MATRIX - Mozambique EMERGENCY TRACKING TOOL (ETT)

UN MIGRATION

ETT Report: No. 160/18 - 24 May 2022

DTM Emergency Tracking Tool (ETT) is deployed to track and provide up-to-date information on sudden displacement and other population movements

During the reporting period (18 to 24 May 2022), a total of 93 movements were recorded - 36 arrivals (2,088 individuals), 31 returns (1,751 individuals), 25 departures (670 individuals), and 1 transit (25 individuals). The largest arrival movement was recorded in Macomia (1,844 individuals). The largest return movements were recorded in Palma (1,026 individuals), Macomia (256 individuals), Montepuez (247 individuals) and Muidumbe (377 individuals). The largest departure movement was observed in Nangade (533 individuals). The largest transit movement was observed in Mueda (25 individuals). Of the total population, 12 per cent of mobile groups were displaced for the first time, and 88 per cent of reported individuals have been displaced more than once prior to this movement.



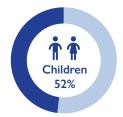
KEY FIGURES DEMOGRAPHICS

4,534

PEOPLE ON THE MOVE DURING THE REPORTING PERIOD







2,810

OF THE TOTAL IDPs INTEND TO RETURN TO THEIR PLACE OF ORIGIN (1,751 returned)

52%

OF THE IDPs REPORTED ARE CHILDREN

91%

OF THE REPORTED

IDPs ARE LIVING WITH

THE HOST COMMUNITY

156

ELDERLY WERE REPORTED, REPRESENTING THE LARGEST VULNERABLE GROUP

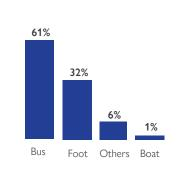
### MAIN REPORTED NEEDS











## MAIN DISTRICTS OF ORIGIN (for arrivals)



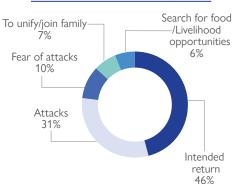






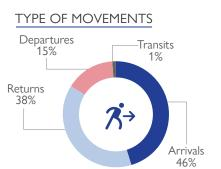
### TRIGGERS OF MOVEMENT

(for all arrival, return, departures and transit movemnts)









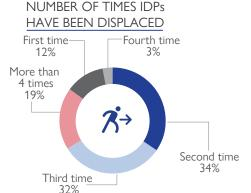
MAIN ARRIVAL DISTRICTS

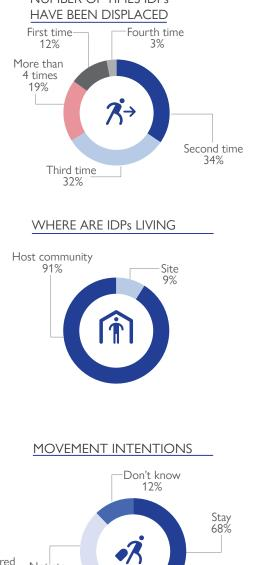
Palma 4%

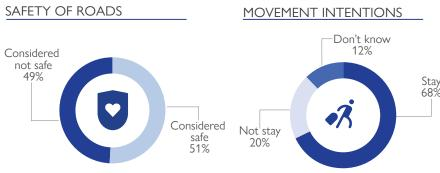
Nangade 4%

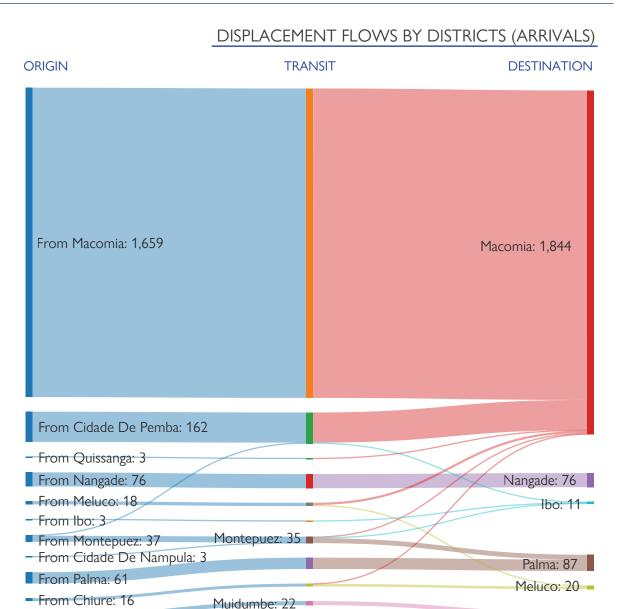
88%

Macomia



















Montepuez: 36

Namuno: 14 =

From Mujdumbe: 36

From Ancuabe: 14

Mueda: 14





## **VULNERABILITIES BY LOCALITY (ARRIVALS)**

District/Locality	Total number of individuals	Unaccompanied / separated children	Pregnant women	Elderly	People with disabilities	People with chronic disease
Macomia	1,844	38	70	101	51	10
Macomia Sede	1,515	24	65	88	48	9
Napulubo	315	14	3	11	3	1
Xinavane	14	-	2	2	-	-
Palma	87	-	-	-	-	-
Maganja da Costa	26	-	-	-	-	-
Quitunda	61	-	-	-	-	-
Nangade	76	-	-	1	-	-
Ntanga	76	-	-	1	-	-
Montepuez	36	-	-	1	-	-
Chimoio	14	-	-	-	-	-
Nacaca	22	-	-	1	-	-
Meluco	20	-	1	-	-	-
Sede	20	-	1	-	-	-
Namuno	14	-	1	-	-	-
Namihuro	14	-	1	-	-	-
Ibo	11	-	1	-	-	-
Cumuamba	3	-	-	-	-	-
Rituto	5	-	1	-	-	-
Vila do Ibo	3	-	-	-	-	-
Grand Total	2,088	38	73	103	51	10









