

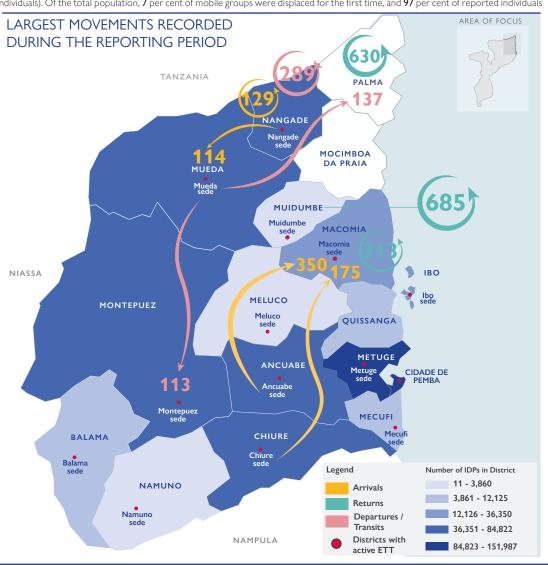
DISPLACEMENT TRACKING MATRIX - Mozambique EMERGENCY TRACKING TOOL (ETT)



DTM Emergency Tracking Tool (ETT) is deployed to track and provide up-to-date information on sudden displacement and other population movements

ETT Report: No. 159/11 - 17 May 2022

During the reporting period (11 to 17 May 2022), a total of 91 movements were recorded - 44 returns (2,097 individuals), 23 arrivals (1,036 individuals), 19 departures (472 individuals), and 5 transits (268 individuals). The largest return movements were recorded in Muidumbe (685 individuals), Palma (630 individuals) and Macomia (377 individuals). The largest arrival movements were recorded in Macomia (641 individuals), Cidade de Pemba (137 individuals), Nangade (129 individuals) and Mueda (114 individuals). The largest departure movement was observed in Nangade (339 individuals). The largest transit movement was observed in Mueda (268 individuals). Of the total population, 7 per cent of mobile groups were displaced for the first time, and 97 per cent of reported individuals





3,873

PEOPLE ON THE MOVE DURING THE REPORTING PERIOD

3,277

OF THE TOTAL IDPs INTEND TO RETURN TO THEIR PLACE OF ORIGIN (2,097 returned)

46%

OF THE IDPs REPORTED ARE CHILDREN

85%

OF THE REPORTED IDPs ARE LIVING WITH THE HOST COMMUNITY

108

ELDERLY WERE REPORTED, REPRESENTING THE LARGEST VULNERABLE GROUP

DEMOGRAPHICS







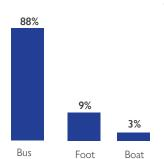
MAIN REPORTED NEEDS











MAIN DISTRICTS OF ORIGIN (for arrivals)



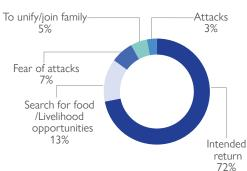






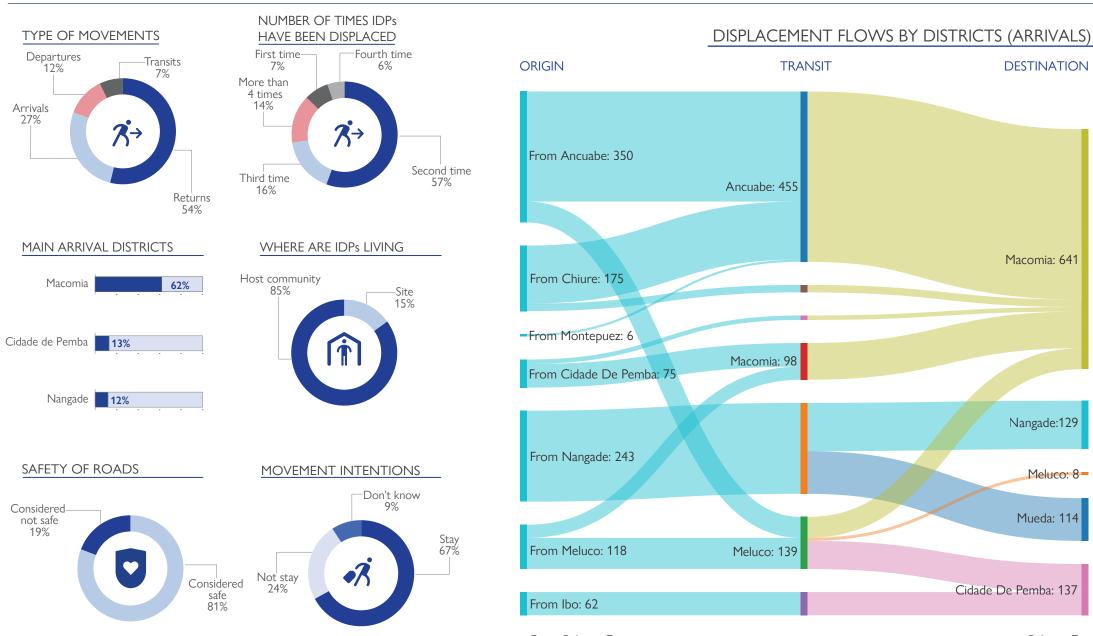
TRIGGERS OF MOVEMENT

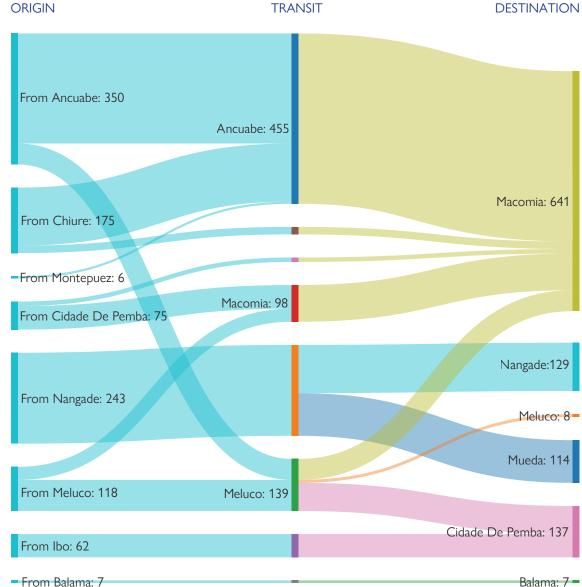
(for all arrival, return, departures and transit movemnts)

























VULNERABILITIES BY LOCALITY (ARRIVALS)

District/Locality	Total number of individuals	Unaccompanied / separated children	Pregnant women	Elderly	People with disabilities	People with chronic disease
Macomia	641	15	15	21	4	7
Changane	121	4	2	-	-	-
Sede	520	11	13	21	4	7
Cidade De Pemba	137	-	-	-	-	-
Maringanha	62	-	-	-	-	-
Metula	75	-	-	-	-	-
Nangade	129	-	-	4	-	-
Chitunda	49	-	-	-	-	-
Holota	38	-	-	2	-	-
Ndenganamade	19	-	-	-	-	-
Ntanga	23	-	-	2	-	-
Mueda	114	-	2	9	1	-
Centro de Lyanda	51	-	2	6	-	-
Centro de Mpeme	18	-	-	-	-	-
Eduardo Mondlane	45	-	-	3	1	-
Meluco	8	-	1	-	-	-
Meluco sede	8	-	1	-	-	-
Balama	7	-	1	1	-	-
Tauane	7	-	1	1	-	-
Grand Total	1,036	15	19	35	5	7







