





FLOW MONITORING

Monitoring of migratory flows between Haiti and the Dominican Republic

Monthly Report 3 – APRIL 2021



Disclaimer from the European Union

This publication was produced with the financial support of the European Union. Its contents are the sole responsibility of the United Nations Migration Agency (IOM) and do not necessarily reflect the views of the European Union.

FLOW MONITORING OF MIGRATORY MOVEMENTS ALONG THE HAITI AND DOMINICAN REPUBLIC BORDER

The opinions expressed in the report are those of the authors and do not necessarily reflect the views of the International Organization for Migration (IOM). The designations employed and the presentation of material throughout the report do not imply the expression of any opinion whatsoever on the part of IOM concerning the legal status of any country, territory, city or area, or of its authorities, or concerning its frontiers or boundaries. IOM is committed to the principle that humane and orderly migration benefits migrants and society. As an intergovernmental organization, IOM acts with its partners in the international community to: assist in the meeting of operational challenges of migration; advance understanding of migration issues; encourage social and economic development through migration; and uphold the human dignity and well-being of migrants.

International Organization for Migration (IOM)

This report is financed by:

The European Union's Instrument contributing to Peace and Stability (IcSP)

International Organization for Migration: 11, Rue E. Pierre Zone Ambassade des Etats-Unis, Tabarre 27 Port-au-Prince, Haiti

Tel.: +509 2816 4664 E-mail: <u>dtmhaiti@iom.int</u> Website: <u>www.haiti.iom.int</u>

© International Organization for Migration (IOM)

All rights reserved. To quote, paraphrase or, in some way, reproduce the information presented in this document, the source should be cited as follows: International Organization for Migration (IOM) (2021) Flow Monitoring of Migratory Movements along the Haiti and Dominican Republic Border, Monthly Report 3, available at: https://www.globaldtm.info/ as well as the IOM Haiti website: https://haiti.iom.int/dtm-documents.



CONTENTS

- 1. The Flow Monitoring findings April 2021
- 2. Voluntary Returns observed at the border
- 3. Flow Monitoring actions in response to COVID-19 in 2020
- 4. Migration from Haiti: Irregular migration and Repatriations
- 5. First quarterly analysis: February, March, and April 2021
- 6. Annexes

GLOSSARY

Α

Arbitrary expulsions: Deportation which does not follow the appropriate legal proceedings. In the context of this project, it refers to all expulsions that do not follow the conditions as outlined in the Protocol signed between two countries and that violate due process.

C

Child: Any person under the age of 18. According to the Convention on the Rights of the Child, any person bellow 18 years-old is considered a child

D

Deportation: In international humanitarian law, deportation refers to the forced displacement of civilians which is prohibited in times of occupation and non-international armed conflict except when required for their security or imperative military reasons. In the context of this project, it refers to all expulsions carried out in accordance to the Protocol signed between the two countries (1999) and follows due process.

Е

Economic migration: The movement of a person or a group of persons, either across an international border, or within a State motivated solely or primarily by economic opportunities.

F

Forced migration: A migratory movement which, although the drivers can be diverse, involves force, compulsion, or coercion.

M

Migrant flow (international): The number of international migrants arriving in a country (immigrants) or the number of international migrants departing from a country (emigrants) over the course of a specific period.

N

Non admission: The refusal by immigration authorities to permit entry into the State's territory.

S

Seasonal migration /Seasonal migrant worker: A migrant worker whose work, or migration for employment is by its character dependent on seasonal conditions and is performed only during part of the year.

Spontaneous return: The voluntary, independent return of a migrant or a group of migrants to their country of origin, usually without the support of States or other international or national assistance.

U

Unaccompanied children: All children, under the age of 18 who have been separated from both parents and other relatives and are not being cared for by an adult who, by law or custom, is responsible for doing so

Source: International Migration Law's Glossary on Migration, 2nd Edition



Flow Monitoring Activities

Monitoring of migratory flows between Haiti and The Dominican Republic

INTRODUCTION

The migration flow between Haiti and the Dominican Republic (DR) in the island of Hispaniola is highly active and challenging as it is estimated that over half a million foreign born persons are living as irregular migrants in the DR, the vast majority of which - (497,825 persons)¹ - being from the neighboring Republic of Haiti. Consequently, migration management between Haiti and the Dominican Republic and the protection of vulnerable migrants remains a major challenge on the island.

Due to the significant influx of returnees and in support of the Government of Haiti, IOM Haiti has established a Displacement Tracking Matrix initiative which focuses on reinforcing monitoring and data collection of border movement between the two countries. Border & Flow Monitoring aims to provide information on cross border returns of migrants from the Dominican Republic into Haiti and support the systematic identification, registration and profiling of Haitian migrants returning and/or being deported at all border crossing points with the DR in to provide key information on risks, needs and migration patterns. The previous application of the Border and Flow Monitoring monitored migratory flows on 50 Border Crossing Points – 4 official and 46 unofficial. The current one covers 20 Border Crossing Points – 4 official and 16 unofficial in collaboration with the Support Group for the Repatriated and Refugees (GARR² in French).

COVID-19 and DTM Adaptation

The COVID-19 outbreak first reported in the People's Republic of China in late 2019 was declared a pandemic by the World Health Organization (WHO) on 11 March 2020. On 20 March the first two cases were confirmed in Haiti and the country remains at high risk of rapid contagion given the weak health system, the proximity and porous border with Dominican Republic. In response, the Government of Haiti (GoH) firstly communicated many important instructions to minimize the spread of the disease, particularly: closure of schools and factories, closure of airports and ports to passengers, banning of meetings of more than 10 people, nationwide curfew between 20:00 and 5:00 and plea for social distancing guidelines to be respected. Those measured were halted by 30 June 2020.

IOM has adapted its ongoing Displacement Tracking Matrix (DTM) initiative — specifically its Flow Monitoring component along the Haiti Dominican Republic border to firstly support the preparedness and later the response and assistance during the COVID-19 pandemic. Building on IOM's past collaboration and the re-establishment of the the Border Monitoring Network of enumerators, the DTM action in Haiti aims to provide intra-regional migration patterns and trends to provide a better grasp of the different types of mobility from the two countries. Particularly, Flow Monitoring captures migratory flows along the border, assesses the basic needs of migrants and returnees and provides data on population movements to contribute to a more targeted and evidence-based response.

¹ Première enquête nationale des Immigrants en République Dominicaine, ENI-2017, p.25

² Groupe d'Appui aux Rapatriés et Réfugiés



METHODOLOGY

Flow monitoring is a Displacement Tracking Matrix (DTM) component. It aims to provide regular updated information on populations flows and profile of populations on the move (migrants, internally displaced persons, returnees, etc.). IOM implements flow monitoring along the border between Haiti and the Dominican Republic. This initiative is implemented in three main steps to provide information on cross border migrant returns:

- 1. Assessment and Identification of all Border Crossing Points: identify, assess and geo-reference all mobility locations in this instance, Border Crossing Points along the border.
- 2. Observation of migratory flows and voluntary Registration of migrants returning to Haiti: migratory flows observed of persons leaving and entering Haiti are recorded and migrant returns (spontaneous and/or forcible) are gathered through voluntary registration of migrants passing through each BCP. The registration data allows a profiling of the migrant population.
- 3. Referral of vulnerable migrants: Simultaneous with the registration of migrants, vulnerable migrants (migrants at risk of statelessness, unaccompanied or separated minors, GBV victims, etc.) are referred to the relevant institution for appropriate care.

The Border and Flow Monitoring follows the Flow Monitoring component of DTM and has been adapted to incorporate all other similar initiatives implemented in many countries in the world. The Flow Monitoring is one of the four components form the Displacement Tracking Matrix (DTM); it specifically tracks Flow movements of displaced populations at key transit points.

LIMITATION

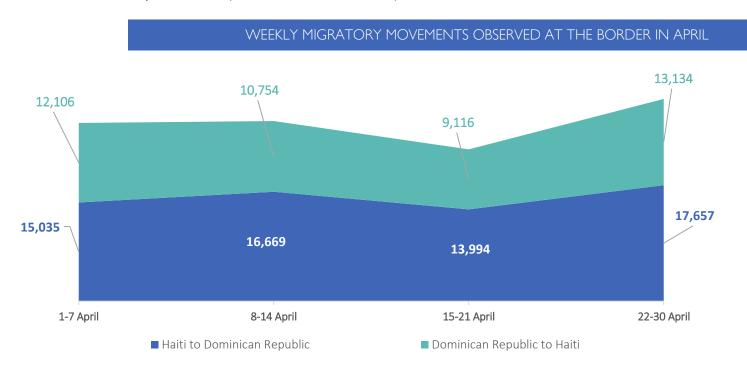
Data presented in this document are representative of the individuals observed at the flow monitoring points during the timeframe indicated. Data should not be generalized and do not represent a full picture of inter and intra-regional migration, but rather of migration flows at the specific locations monitored. For example, while IOM aims to establish flow monitoring points at locations with high transit flows (based on information from informed stakeholders), flows are fluid and specific locations will provide and incomplete picture. The monitoring of flows in an assessed location should not lead to assumptions about flows in a non-assessed location or area without monitoring points.

The surveys cover partial spatial and temporal coverage of movements at the border and does not include all migratory flows in the country. The data presented in this report primarily shows migration trends. Moreover, the information on vulnerabilities is based on direct observations carried out by the enumerators and are considered an indication. The trends relate to many types of movements, including daily movements, thus it is possible that migrants cross several times daily. The number of migrants observed at the border does not reflect the true migratory flows in the country. The data presented in this report include observations and do not represent the entire migrant population. IOM guarantees the data included in this report; however, IOM do not seek to provide an absolute picture of migratory movements.



FLOW MONITORING - KEY FINDINGS

A total of **108,465** movements were observed along the border between Haiti and the Dominican Republic in April 2021. Specifically, **63,355** movements from Haiti to the Dominican Republic (**58.4%** of movements observed) and **45,110** movements from the Dominican Republic to Haiti (**41.6%** movements observed).

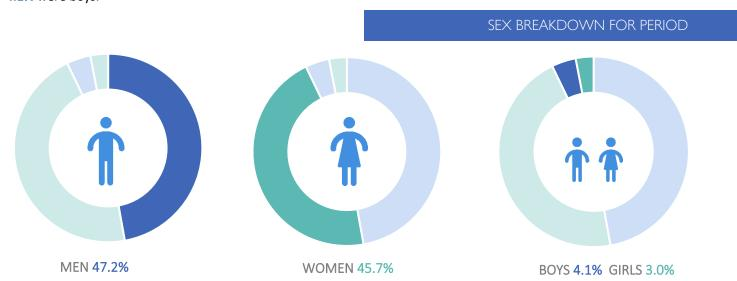


DEMOGRAPHICS

The section below presents the key findings and analysis related to the profile of migrants observed crossing the border. The breakdown of migrants crossing the border was as follows:

- **51.3%** male
- 48.7% female

Specifically of all migrants observed crossing the border, 45.7% were women and 3.0% were girls while 47.2% were men and 4.1% were boys.





OBSERVED VULNERABILITIES

An estimated 4,268 persons (3.9% of movements) observed crossing the border presented key vulnerabilities. Particularly, 1.4% were elderly persons (1,552 persons), 1.2% were pregnant/breastfeeding women (1,289 persons), 0.7% were presumed unaccompanied children (793 persons), 0.4% were children aged 5 years or less (398 persons) and 0.2% presented a physical disability (236 persons).

VULNERABILITIES OBSERVED ALONG THE BORDER DURING REPORTING PERIOD



1.4% Elderly persons



0.7% Presumed unaccompanied children



1.2% Pregnant/Breastfeeding women



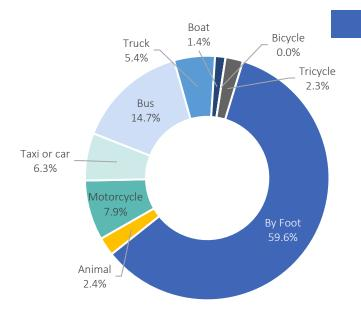
0.2% Persons with physical disability



0.4% Children less than 5 years old

MEANS OF TRANSPORTATION

Most migrants have been observed crossing the border by foot – an estimated by 64,614 observed movements (59.6%), 15,918 of observed border crossings were carried out by bus (14.7%) while 8,599 movements were carried out by motorcycle (7.9%) and 6,815 movements were carried out by taxi or car (6.3%). Among other means of transportation, migrants have also crossed the border by truck (5.4%), on animals such as horses and donkeys (2.4%), by tricycle (2.3%), boat (1.4%) and by bicycle (0.01%).



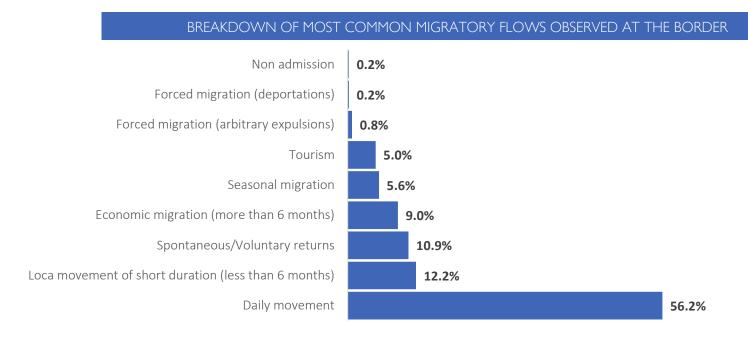
MEANS OF TRANSPORTATION USED FOR BORDER CROSSING



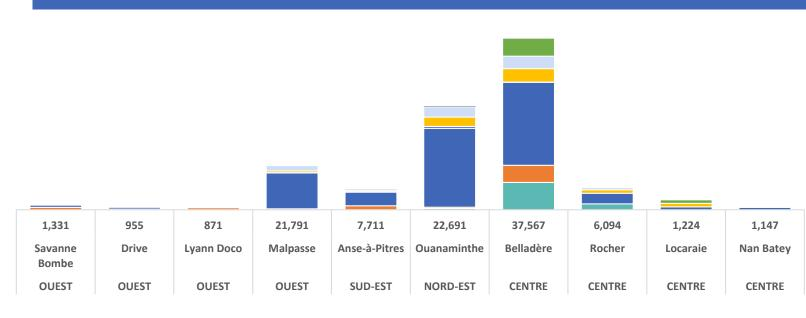


TYPES OF MIGRATORY FLOWS

Most of observed movements were daily commute – such movements include commerce between border towns, visits to the doctor, etc. – accounting for 56.2% of all movements (60,920 of observed movements). Local movement of short duration (less than 6 months) accounted for 12.2% of observed movements, spontaneous/voluntary returns accounted for 10.9% of observed movements and forced displacement (arbitrary expulsions, deportations, and non-admissions) accounted for 1.2% of movements observed.



BREAKDOWN OF TYPES OF MIGRATORY FLOWS ON THE 10 MOST FREQUENTED BORDER CROSSING POINTS



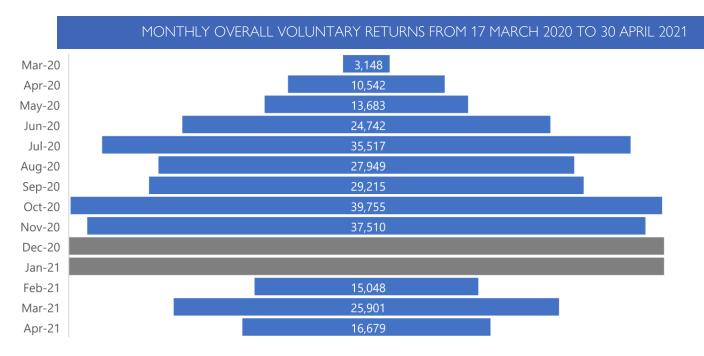
- Economic migration (more than 6 months)
- Daily movement
- Forced migration (deportations)
- Spontaneous/Voluntary returns
- Non admission

- Seasonal migration
- Forced migration (arbitrary expulsions)
- Local movement of short duration (less than 6 months)
- Tourism

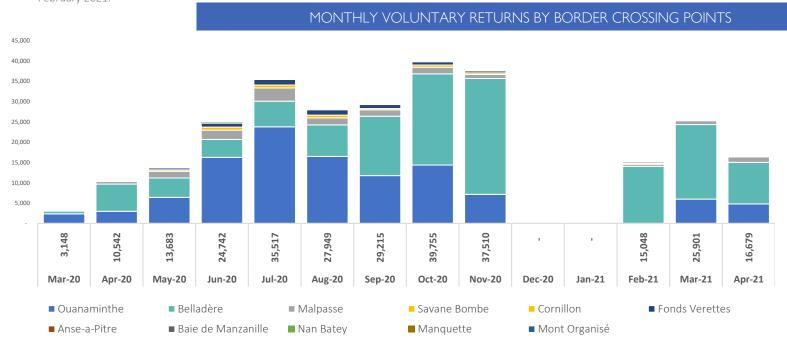


VOLUNTARY RETURNS

Country wide sanitary confinement and COVID-19 mandated shutdown orders in the Dominican Republic following the onset of the pandemic in the country resulted in the disruption and/or interruption of services provided by the main industries (tourism, construction, commerce, etc.) where Haitian migrants are usually employed. Because of these measures, 144,000 Haitian migrants employed in the Dominican Republic lost their jobs. Subsequently, a significant increase in voluntary (or spontaneous) returns has been observed from March 2020 to February 2021 on the border crossing points monitored by the Border Monitoring Network. Indeed, the BMN's enumerators observed that a total of 279,689 Haitian migrants voluntarily returned to Haiti from 17 March 2020 to 30 April 2021.



Please note that these figures do not include voluntary returns in December 2020 and January 2021 as current Flow Monitoring activities resumed on 1 February 2021.





FLOW MONITORING ACTIONS IN 2020 - COVID-19 ONSET

The Flow Monitoring Border network has been instrumental in allowing regular data on migration to be collected, analyzed, and shared with partners to better orient actions along the border following the onset of the COVID-19 pandemic in Haiti. Situation reports have been produced and shared regularly to inform the GoH and general community of movements observed at the border and provide to the response to the disease. From the onset of the crisis until 30 November 2020, 28 Situation Reports were produced and shared with the GoH, humanitarian partners and public. Subsequently, the trends and patterns observed at the border has oriented many response actions — particularly the elaboration and endorsement of a Protocol of Case Detection which will support efforts from the Ministry of Health in the screening, identification, and support of potential COVID-19 infected persons. In addition, the voluntary returns observed at the border allowed the advocacy efforts to further support identification of COVID-19 cases through the establishment of the Migrant Tracing initiative which began in May 2020 and targeted the border crossing points of Ouanaminthe (Dajabon), Malpasse (Jimani) which was later extended to support the Ministry of Health's effort to trace travelers arriving at Toussaint Louverture Airport.

CUMMULATIVE FIGURES FROM 17 MARCH 2020

Please note that the figures presented in this section do not include movements for December 2020 and January 2021 as Flow Monitoring activities resumed on 1 February 2021.

1,291,795

545,210

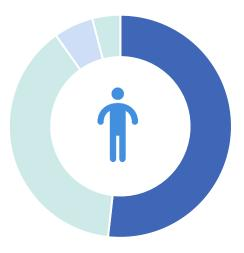
746,585

Cumulative movements observed on border crossing points from 17 March 2020 to 30 April 2021.

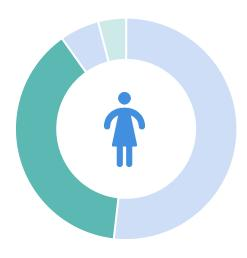
Cumulative movements observed from Haiti to the Dominican Republic from 17 March 2020 to 30 April 2021.

Cumulative movements observed from the Dominican Republic to Haiti from 17 March 2020 to 30 April 2021.

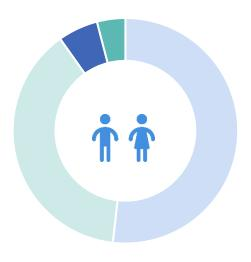
DEMOGRAPHICS SINCE ONSET OF COVID-19 IN HAITI - 17 MARCH 2020 TO 30 APRIL 2021



MEN 51.8%



WOMEN 38.4%



BOYS 5.7% GIRLS 4.1%



MIGRATION FROM HAITI – IRREGULAR MIGRATION AND REPATRIATIONS

The migration of Haitians remains one of the most complex and challenging in the region. It is estimated that there are more than 1.59 million persons Haitian migrants across the world (MPI 2019), most in North America, Canada, France, the Bahamas, and Dominican Republic, among others. Haiti remains also highly exposed to natural disasters such as earthquakes and hurricanes due to its location being over major tectonic faults as well as its position within the "Hurricane Valley" respectively.

Adding to these challenges, the country has continuously experienced socio-economic hurdles, causing instability, widespread poverty, risks of epidemies, among others. These factors combined contribute to exacerbate the country's vulnerability thus directly driving irregular migratory flows.



In line with this, IOM is monitoring other movements and migratory flows outside of Haiti, particularly those observed towards northern countries such as the Bahamas, Turks and Caicos and United States of America. Indeed, as increased movements and repatriations of Haitian migrants from the Northern part of Haiti (Nord-Ouest, Nord and Nord-Est) have been observed for the better part of 2019 and 2020, IOM's DTM team will continue to track all trends that may also ultimately affect movements toward the Dominican Republic.

REPATRIATIONS OF HAITIAN MIGRANTS FROM 2018 TO 2021

CUMULATIVE FIGURES FROM 2018

5,659

Repatriations since 2018

While repatriations were initially halted, considering COVID-19 restrictions, they resumed in June 2020. A total of **2,864** of Haitian migrants were repatriated to Haiti between **1 June 2020** to **30 April 2021**.

- **3,371 persons** forcefully repatriated from 9 locations (8 countries and at sea)
- 296 persons voluntarily repatriated from: Chile (257), Guadeloupe (12), Martinique (13) and French Guiana (14).

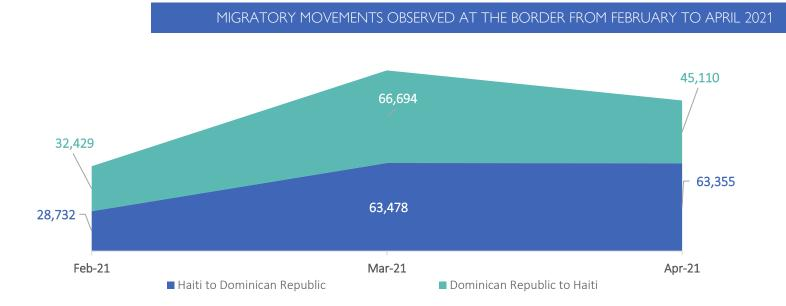
Country of Origin	Number of repatriated migrants	Female	Male
Bahamas	1,469	25%	75%
Chile	257	27%	73%
Cuba	12	25%	75%
Dominica	46	26%	74%
Guadeloupe	122	19%	81%
French Guiana	14	64%	36%
Martinique	13	15%	85%
Mexico	305	33%	67%
Turks and Caicos	885	17%	83%
St Kitts and Nevis	12	0%	100%
United States of America	1,654	42%	58%
Coast Guard	870	17%	83%



QUATERLY ANALYSIS:

QUARTER I (FEBRUARY, MARCH, AND APRIL 2021)

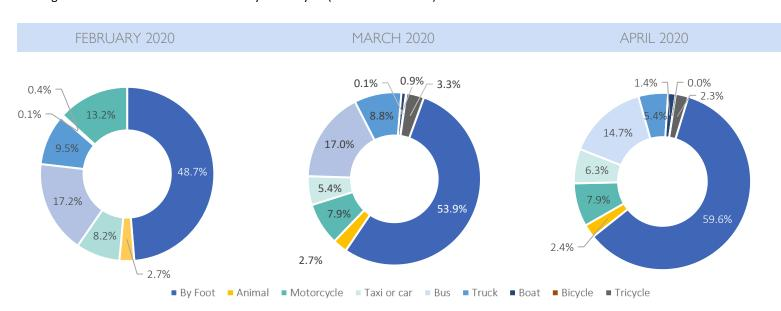
A total of **299,798** movements were observed along the border between Haiti and the Dominican Republic between 1 February and 30 April 2021. Specifically, **155,565** movements from Haiti to the Dominican Republic (**51.9%** of movements observed) and **144,233** movements from the Dominican Republic to Haiti (**48.1%** movements observed).



MEANS OF TRANSPORTATION

During this quarter, most migrants have been observed crossing the border by foot – an estimated by **163,160** observed movements (54.4%) while 48,073 of observed border crossings were carried by bus (16.0%).

Migrants have also crossed the border by motorcycle (an estimated 8.9%).



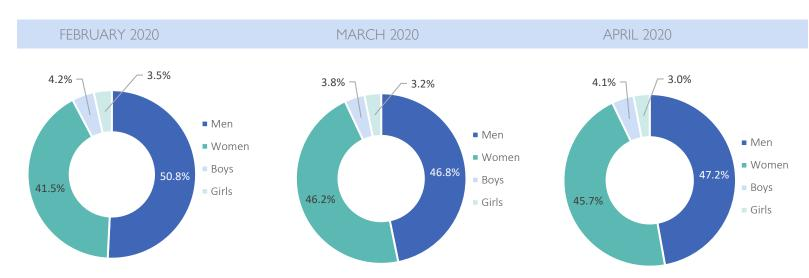


DEMOGRAPHICS DURING QUARTER I

The section below presents the key findings and analysis related to the profile of migrants observed crossing the border between February and April 2021. The breakdown of migrants crossing the border was as follows:

- **51.8%** male
- 48.2% female

Specifically of all migrants observed crossing the border, 45.1% were women and 3.2% were girls while 47.7% were men and 4.0% were boys. An increase of the proportion of adult women was observed in March, from approximately 42% in February to approximately 46% in March and April. Concurrently, a decrease in the percentage of adult men has also been observed - from 51.8% in February to approximately 47% in March and April.



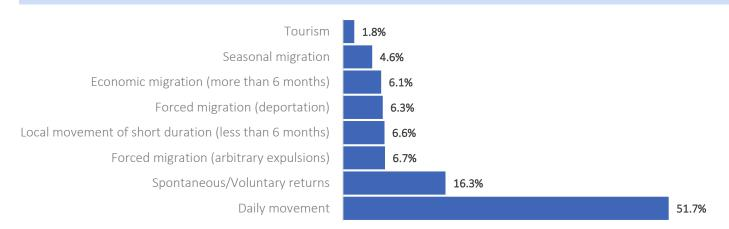
VULNERABILITIES OBSERVED ALONG THE BORDER DURING QUARTER 1 Types of Vulnerabilities observed FEBRUARY 2021 MARCH 2021 APRIL 2021 2.1% 1.1% Elderly persons 1.4% 0.7% 1.0% Pregnant/Breastfeeding 1.2% women Children less than 0.3% 0.5% 0.4% 5 years old Presumed unaccompanied children 0.6% 0.5% 0.7% Persons with physical 0.2% disability 0.1% 0.2%



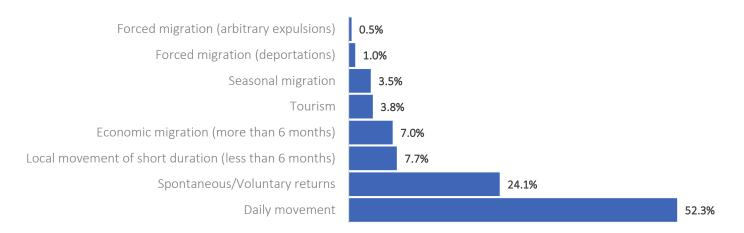
MIGRATION FLOWS OBSERVED THIS QUARTER

Most of observed movements during this quarter were daily commute – such movements include commerce between border towns, visits to the doctor, etc. – accounting for **51.4%** (approximately **154,00** of observed movements). While spontaneous/voluntary returns were the second most prevalent movement in February and March, the second most common type of migratory flow observed for April were local movements of migrants mostly seeking short term employment in the Dominican Republic.

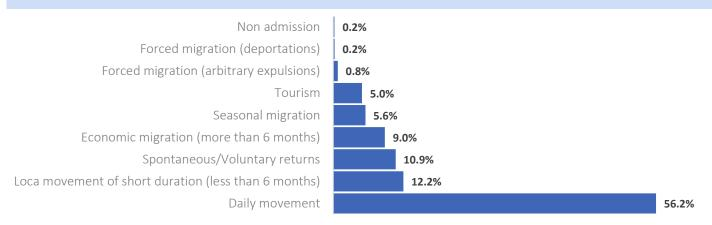
BREAKDOWN OF MOST COMMON MIGRATORY FLOWS OBSERVED AT THE BORDER - FEBRUARY 2021



BREAKDOWN OF MOST COMMON MIGRATORY FLOWS OBSERVED AT THE BORDER - MARCH 2021



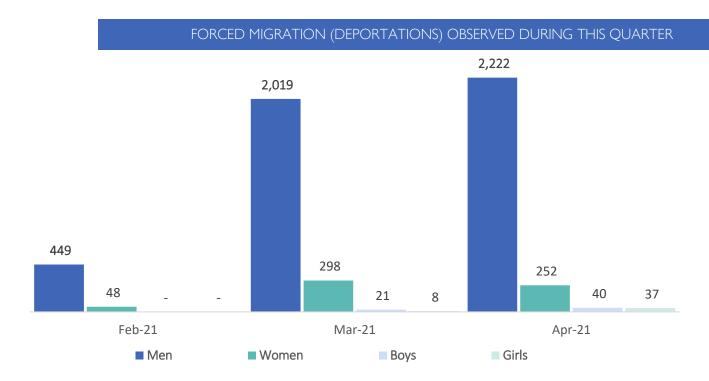
BREAKDOWN OF MOST COMMON MIGRATORY FLOWS OBSERVED AT THE BORDER - APRIL 2021

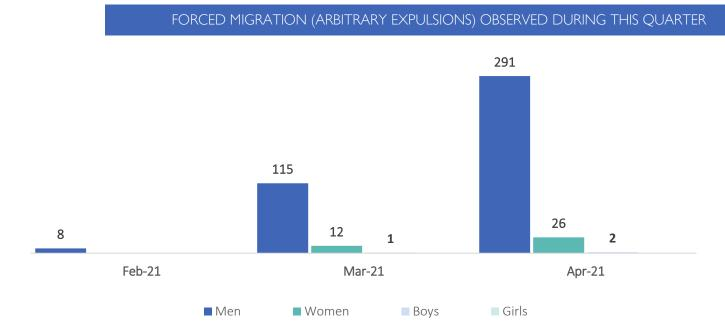




FORCED DISPLACEMENT: DEPORTATIONS AND ARBITRARY EXPULSIONS

Regarding forced movements³ observed during this quarter, a total of **5,849** persons were forcibly returned to Haiti. More specifically, **5,394** persons were deported (forced migration in accordance with the 1999 Protocol) and **455** persons were subject to arbitrary expulsions (forced migration that do not follow the 1999 protocol). The deportations accounted for **92.2%** of observed forced movements while the arbitrary expulsions accounted for **7.8%** of forced movements.





³The figures reported are based on observations carried out by the enumerators thus do not replace and may differ from official deportations figures published by Dominican Republic authorities.



ANNEX I: FLOW MONITORING POINTS MONITORED BY THE BMN ENUMERATORS

HAITI FLOW MONITORING -20-POINTS UNION EUROPÉENNE **Ouanaminthe** Cerca La Source Dominican Republic Belladere Rocher (Borne 180) Malpasse Independencia Legend **Points** Boulaille-Rose **Points Officiels** Points Non Officiels

Anse-à-Pitre



ANNEX 2: PERCENTAGE OF OBSERVED MOVEMENTS PER POINT FOR QUARTER I

Border Crossing Points	Type of Points	Département	observed in February 2021 (Percentage)	observed in March 2021 (Percentage)	observed in April 2021 (Percentage)
Ouanaminthe (Pont Dajabon)	Official Point	Nord-Est	20.1%	26.6%	20.9%
Manquette	Unofficial Point	Nord-Est	1.8%	1.6%	1.3%
Coroce	Unofficial Point	Nord-Est	1.5%	2.0%	1.4%
Ponigot	Unofficial Point	Nord-Est	1.6%	0.9%	0.3%
Grand Fond	Unofficial Point	Nord-Est	1.4%	1.0%	0.9%
Carissal	Official Point	Centre	51.2%	34.8%	34.6%
Rocher (Borne 180)	Unofficial Point	Centre	8.2%	4.2%	5.6%
Nan Batey	Unofficial Point	Centre	0.5%	0.7%	1.1%
Locaraie	Unofficial Point	Centre	1.2%	0.5%	1.1%
Los Cacaos	Unofficial Point	Centre	4.73	0.6%	1.2%
			<u> </u>		
Malpasse	Official Point	Ouest	0.8%	17.1%	20.1%
Savanne Bombe	Unofficial Point	Ouest	3.1%	1.7%	1.2%
Drive	Unofficial Point	Ouest	1.3%	1.1%	0.9%
Trois Marres	Unofficial Point	Ouest	0.4%	0.6%	0.0%
Lyann Doco	Unofficial Point	Ouest	0.8%	0.8%	0.8%
Anse-à-Pitre	Official Point	Sud-Est	1.5%	4.7%	7.1%
Malechipe	Unofficial Point	Sud-Est	0.0%	0.0%	0.6%
Fond-Jeannette	Unofficial Point	Sud-Est	0.0%	0.0%	0.3%
Boulaille-Rose	Unofficial Point	Sud-Est	0.0%	0.1%	0.3%
Source enfant	Unofficial Point	Sud-Est	0.0%	0.9%	0.2%





About DTM

The Displacement Tracking Matrix (DTM) is a system that tracks and monitors displacement and population mobility. It is designed to regularly and systematically capture, process and disseminate information to provide a better understanding of the movements and evolving needs of displaced populations, whether on site or en route. A diverse range of tools and data collection methodologies are employed, including baseline and location assessments, surveys, in-depth research, flow monitoring and registration. More information is available at www.displacement.iom.int.

About Flow Monitoring

Flow monitoring is one component of IOM's Displacement Tracking Matrix, a system that tracks and monitors displacement and population mobility. Flow monitoring is conducted at flow monitoring points, locations that are identified with assistance of key informants as being key transit locations along a migration route. Diverse data collection methodologies are employed according to the context and often include (i) flow monitoring registry: tracking the number of migrants arriving at, passing through or departing from the flow monitoring points; (ii) flow monitoring surveys: regular surveys of a sample of those migrants to obtain information on their place of origin, intended transit points and destination, demographic profiles and transport modalities. More information is available at www.migration.iom.int

This report and others can also be found on the IOM Haiti website at the following address: https://haiti.iom.int/dtm-documents. For more information and specific requests, please contact us: https://haiti.iom.int/dtm-documents.



This DTM initiative is financed by the European Union



International Organization for Migration
11. Rue E. Pierre

Zome Ambassade des Etats-Unis, Tabarre 27

Port-au-Prince, Haiti Tel.: +509 2816 4664

E-mail: dtmhaiti@iom.int Website: www.haiti.iom.int