17 June -18 August 2022

Displacement Tracking Matrix (DTM)

1,300 SURVEYS



NEEDS ASSESSMENTS CONDUCTED

Between 17 June and 19 August 2022 IOM conducted 1,300 surveys in collective sites or distribution centers with Ukrainian nationals and Third Country Nationals (TCNs) in Poland. All respondents crossed the border into Poland because of the ongoing war in Ukraine. The sample includes very limited number of surveys conducted with TCNs (11 surveys). Almost all (99%) of respondents were Ukrainian nationals.

The highest number of surveys were conducted in Krakow, followed by Warsaw, Gdansk, Lublin and Przemsyl. Please note that number of surveys conducted is both linked to number of enumerators working in those areas to conduct this specific assessment as well as total number of respondents that could be accessed.

Respondents per Location

Cities	Nunber of Surveys
Krakow	569
Warsaw	408
Gdansk	187
Lublin	104
Przemyśl	33

Maps in this report are for illustration purposes only. The boundaries and names shown and the designations used on the maps do not imply official endorsement or acceptance by the International Organization for Migration.

Since 24 February 2022, Ukrainians and Third Country Nationals (TCNs) have been fleeing from Ukraine to neighbouring countries as a result of the war in Ukraine. Since 12 April, IOM's DTM has deployed needs assessments with Ukrainians and TCNs in Poland. The sample is not representative of all Ukrainians and TCNs in Poland, results should hence only be considered as indicative.

This dashboard provides the city level analysis of the needs assessment data which was initiated by IOM in Poland to assess the profiles, main conditions, and needs of Ukrainians and TCNs met in collective sites and distribution centres.

The survey was based on IOM's Displacement Tracking Matrix (DTM), a system to track and monitor displacement and population mobility, and it was designed to capture the main displacement patterns — origin country and region — for refugees and migrants of any nationality fleeing from Ukraine because of the war.

It captures the demographic profiles of respondents and of the group they are travelling with, if any; it asks about intentions relative to the permanence in Poland and intended final destinations; it gathers information regarding access to assistance and services in Poland, main needs that the respondents expressed, vulnerabilities, accommodation types that the respondents stay, information sources, socioeconomic conditions, and various protection linked indicators. To access all the indicators collected and more detailed information including statistics from differences cities, demographic profiles and accommodation types please visit https://clisplacement.iom.int/poland Needs Assessment tab.

Only adults (18+) were approached, and the questionnaire targeted individuals who arrived in Poland after 24 February 2022 due to the war in Ukraine. Respondents were approached in a simple random sample by enumerators in selected locations.

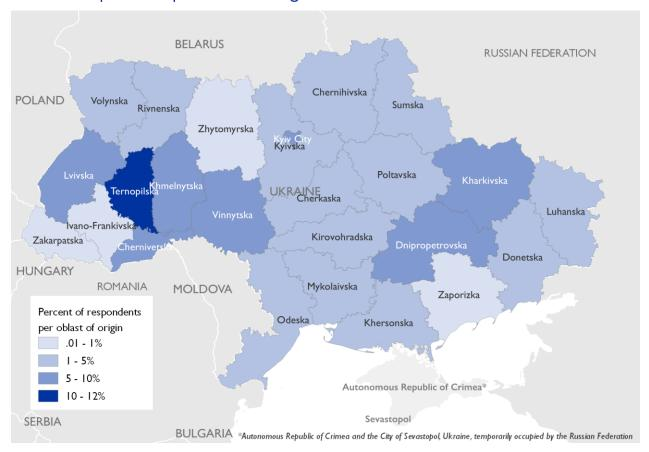
Face-to-face surveys were conducted in Ukrainian, Russian and English by trained IOM's DTM enumerators. Data were collected and stored through the Kobo mobile application.





Displacement Tracking Matrix (DTM)

Share of respondents per oblast of origin



Current Employment Status in Poland

City	Daily worker		In the recruitment process	Other	Retired	Self- Employed		Unemployed and	not looking for a	Working remotely with an employer from Ukraine
Gdansk	1%	23%	2%	16%	18%	0%	0%	27%	13%	1%
Krakow	2%	16%	2%	9%	13%	0%	1%	36%	13%	7%
Lublin	2%	24%	1%	2%	14%	1%	5%	16%	28%	8%
Przemyśl	3%	13%	0%	0%	25%	3%	0%	16%	41%	0%
Warsaw	2%	21%	2%	1%	11%	0%	0%	29%	28%	5%
Total	2%	19%	2%	7%	13%	0%	1%	30%	20%	6%

While in Poland, did you experience any unfair/ unequal treatment?

City	Does not know	No	Prefer not to say	Yes
Gdansk	2%	84%	0%	15%
Krakow	4%	80%	1%	15%
Lublin	1%	96%	0%	3%
Przemyśl	0%	94%	0%	6%
Warsaw	4%	90%	1%	5%
Total	3%	85%	1%	11%



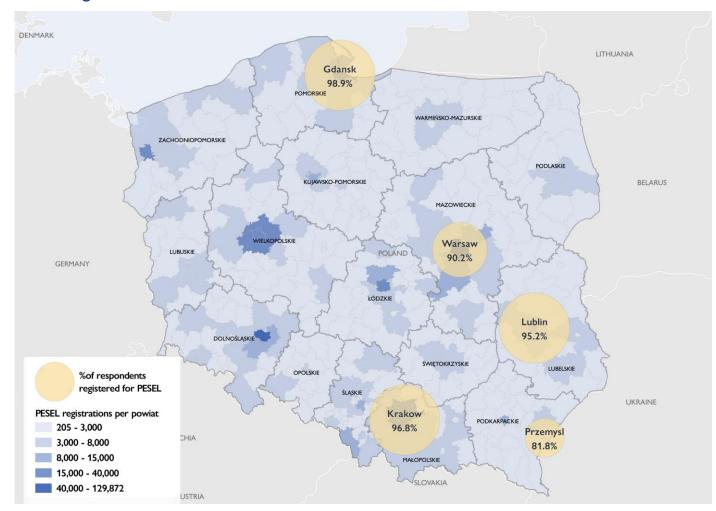


Displacement Tracking Matrix (DTM)

Living Cost

Do you have funds to cover living costs?	Gdansk	Krakow	Lublin	Przemyśl	Warsaw	Total
No	75.94%	65.03%	36.89%	75.76%	68.38%	65.69%
Yes	24.06%	34.97%	63.11%	24.24%	31.62%	34.31%

PESEL Registration

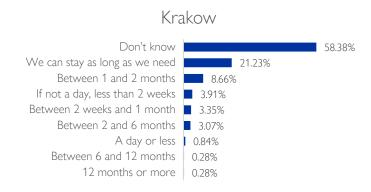




Displacement Tracking Matrix (DTM)

Length of Stay in the Current Place of Accommodation









Gdansk





17 June –18 August 2022

Displacement Tracking Matrix (DTM)

Household with vulnerable households

	Gdansk	Krakow	Lublin	Przemysl	Warsaw	Grand Total
People with chronic						
diseases	27%	40%	36%	27%	36%	36%
Pregnant women	1%	1%	0%	0%	0%	1%
Wounded/injured						
people	2%	3%	0%	5%	1%	2%
Persons that						
experienced violence						
and abuse	0%	0%	0%	0%	0%	0%
Persons feeling						
worried, nervous,						
anxious or depressed	27%	17%	2%	18%	5%	13%
Other	0%	5%	2%	0%	1%	3%
None vulnerable						
member	56%	45%	62%	59%	58%	52%

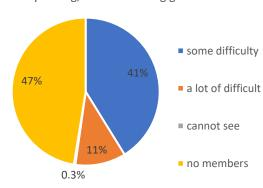


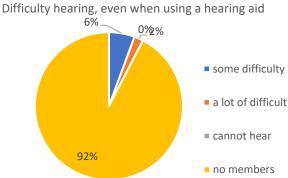


Displacement Tracking Matrix (DTM)

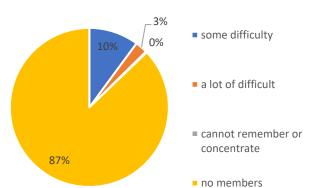
Respondents with household members who have difficulty doing the following activities (due to health reasons):

Difficulty seeing, even if wearing glasses

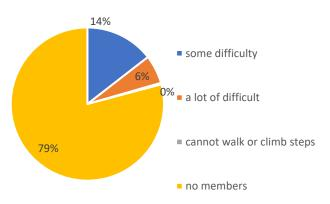




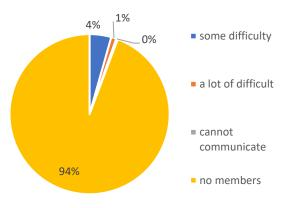
Difficulty remembering or concentrating



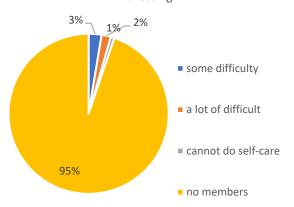
Difficulty walking or climbing steps



Difficulty communicating, for example understanding or being understood



Difficulty with self-care such as washing all over or dressing





Displacement Tracking Matrix (DTM)

Priority Needs (respondents could select up to 3 options)

Needs	Gdansk	Krakow	Lublin	Warsaw	Przemysl	Grand Total
Financial support	65%	53%	25%	25%	18%	43%
Access to medicines/health services	52%	42%	24%	25%	21%	36%
Job/Work	34%	35%	30%	34%	18%	34%
Long term shelter/accommodation	49%	28%	30%	35%	18%	33%
Education for children	15%	17%	9%	19%	15%	16%
Language training	13%	20%	17%	10%	3%	15%
Transportation support	5%	17%	3%	9%	3%	11%
None	3%	4%	21%	13%	27%	9%
Legal counselling and services	2%	3%	4%	16%	3%	7%
Information support and communication	3%	4%	9%	11%	3%	7%
Food	10%	6%	15%	3%	0%	6%
Education/training for adults	3%	4%	4%	7%	3%	5%
Support to return home	2%	2%	2%	6%	18%	4%
Psychological counselling	1%	3%	1%	6%	6%	4%
Documentation and registration (PESEL, ZUS, MOPS etc)	1%	2%	0%	7%	3%	3%
Clothes/shoes	3%	4%	5%	2%	3%	3%
Specialised health services for people with disabilities	2%	4%	4%	1%	9%	3%
Hygiene items	3%	2%	7%	0%	3%	2%
Accessibility of structures and services for people with disabilities	0%	3%	4%	0%	3%	2%
Accessibility of communication for people with disabilities	0%	0%	0%	0%	0%	0%
Family tracing and reunification	0%	0%	0%	0%	0%	0%
Personal safety and security	0%	0%	0%	0%	0%	0%



Displacement Tracking Matrix (DTM)

Challenges faced in current accommodation (respondents could select up to 3 option)

Challenges in the current accommodation	Gdansk	Krakow	Lublin	Przemysl '	Warsaw	Grand Total
No problems	28%			48%	48%	41%
Financial issues	56%	38%	17%	15%	13%	31%
Emotional, psychological discomfort, stress	12%	25%	6%	12%	11%	17%
Lack of access to health care services except dental						
care	12%			18%	12%	16%
Lack of information	16%	15%	6%	3%	13%	13%
Lack of access to medication	2%			6%	4%	7%
Overcrowded	7%	4%	3%	12%	11%	7%
Lack of access to dental care	2%	6%	8%	3%	6%	6%
Documentation Issues	5%	5%	6%	3%	6%	5%
Discrimination	4%	4%	0%	0%	1%	2%
Personal security	1%	1%	0%	0%	3%	1%
No drinking water available	0%	0%	2%	0%	3%	1%
Insu ffi cient power access	0%	1%	0%	0%	1%	1%
Services are difficult to access for persons with disabilities due to lack of accessibility in the structures or in communication	1%	2%	0%	6%	0%	1%
Not enough space or bedding for women and girls to sleep in privacy	0%	1%	1%	0%	1%	1%
Hunger	2%	0%	0%	0%	0%	1%
Insu ffi cient lighting	0%	1%	0%	0%	1%	1%
Insu ffi cient heating	0%	1%	0%	0%	0%	0%
Services are difficult to access for persons with disabilities due to staff not being cooperative or not						
knowing what to do	0%	0%	1%	3%	1%	0%
Harassment	0%	1%	0%	0%	0%	0%
Toilets are not separated by gender	0%	1%	0%	0%	0%	0%
No toilets available	0%	0%	0%	6%	0%	0%
No hot water available	0%	0%	0%	0%	0%	0%
Insu ffi cient waste disposal	0%	0%	1%	0%	0%	0%
No water available for use except drinking	0%	0%	0%	0%	0%	0%

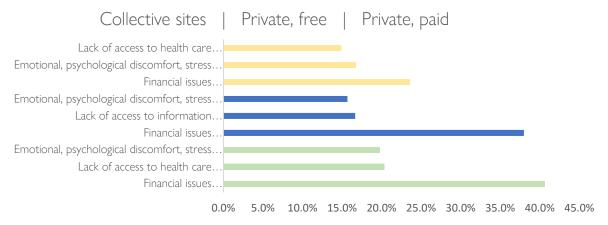


Displacement Tracking Matrix (DTM)

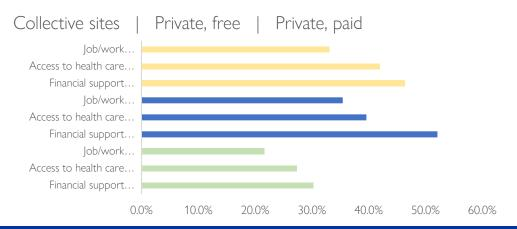
What are the 3 main challenges do you face in your place of accommodation? (Respondents living in collective shelters)

Туре	City	Most reported need	Percentage	Second most reported need	Percentage	Third Most Reported Need	Percentage
Collective site	Krakow	Financial issues	42.0%	Emotional, psychological discomfort, stress	25.1%	Lack of access to health care services except dental care	23.8%
Collective site	Gdansk	Lack of information	39.3%	Emotional, psychological discomfort, stress	25.0%	Overcrowded	17.9%
Collective site	Lublin	Financial issues	20.0%	Documentation issues	10.0%	Overcrowded	10.0%
Collective site	Przemyśl	Lack of access to health care services except dental care	15.2%	Financial issues	12.1%	Overcrowded	12.1%
Collective site	Warsaw	Overcrowded	12.6%	Emotional, psychological discomfort, stress	11.5%	Lack of information	11.2%

Top 3 reported challenges of respondents in collective sites, private free, private paid accommodation



Top 3 reported needs of respondents in collective sites, private free, private paid accommodation



Yes

51%

58%



a) Requires accommodation

City

17 June -18 August 2022

Displacement Tracking Matrix (DTM)

No

If the respondents know where to seek assistance in case she:

Gdansk		78%	22%
Krakow		54%	46%
Lublin		49%	51%
Przemysl		67%	33%
Warsaw		29%	71%
Grand Total		49%	51%
b) Requires basic needs (e.g. food/water/blankets)			
City	No	Yes	
Gdansk		45%	55%
Krakow		29%	71%
Lublin		8%	92%
Przemysl		48%	52%
Warsaw		12%	88%
Grand Total		25%	75%
	ing delivered in a specific way to g for those with mobility dif		7370
c) Requires basic needs (e.g. food/water/blankets) be	ing delivered in a specific way –e.g. for those with mobility dif No		7570
		ficulties	5%
c) Requires basic needs (e.g. food/water/blankets) be City		ficulties Yes	
c) Requires basic needs (e.g. food/water/blankets) be City Gdansk		ficulties Yes 95%	5%
c) Requires basic needs (e.g. food/water/blankets) be City Gdansk Krakow Lublin		ficulties Yes 95% 72%	5% 28%
c) Requires basic needs (e.g. food/water/blankets) be City Gdansk Krakow		Ficulties Yes 95% 72% 40%	5% 28% 60%
c) Requires basic needs (e.g. food/water/blankets) be City Gdansk Krakow Lublin Przemysl		Ficulties Yes 95% 72% 40% 76%	5% 28% 60% 24%
c) Requires basic needs (e.g. food/water/blankets) be City Gdansk Krakow Lublin Przemysl Warsaw Grand Total		Yes 95% 72% 40% 76% 80%	5% 28% 60% 24% 20%
c) Requires basic needs (e.g. food/water/blankets) be City Gdansk Krakow Lublin Przemysl Warsaw Grand Total d) Requires transportation		Yes 95% 72% 40% 76% 80%	5% 28% 60% 24% 20%
c) Requires basic needs (e.g. food/water/blankets) be City Gdansk Krakow Lublin Przemysl Warsaw Grand Total	No	Ficulties Yes 95% 72% 40% 76% 80% 75%	5% 28% 60% 24% 20%
c) Requires basic needs (e.g. food/water/blankets) be City Gdansk Krakow Lublin Przemysl Warsaw Grand Total d) Requires transportation City	No	Ficulties Yes 95% 72% 40% 76% 80% 75%	5% 28% 60% 24% 20% 25%
c) Requires basic needs (e.g. food/water/blankets) be City Gdansk Krakow Lublin Przemysl Warsaw Grand Total d) Requires transportation City Gdansk	No	Ficulties Yes 95% 72% 40% 76% 80% 75% Yes 84%	5% 28% 60% 24% 20% 25%
c) Requires basic needs (e.g. food/water/blankets) be City Gdansk Krakow Lublin Przemysl Warsaw Grand Total d) Requires transportation City Gdansk Krakow	No	Yes 95% 72% 40% 76% 80% 75% Yes 84% 59%	5% 28% 60% 24% 20% 25%

e) Requires transportation which is accessible —e.g. for persons with disabilities and older persons

e) requires transportation which is accessible —e.g. for p	persons with disabilities and older persons		
City	No	Yes	
Gdansk		99%	1%
Krakow		76%	24%
Lublin		74%	26%
Przemysl		88%	12%
Warsaw		86%	14%
Grand Total		82%	18%

f) Requires **fi**nancial support

Warsaw

Grand Total

City	No	Yes	
Gdansk		84%	16%
Krakow		57%	43%
Lublin		43%	57%
Przemysl		67%	33%
Warsaw		38%	62%
Grand Total		54%	46%



49%

42%



17 June -18 August 2022

Displacement Tracking Matrix (DTM)

If the respondents know where to seek assistance in case she:

g) Requires health services/care

	No	'es
Gdansk Krakow	45%	55%
Krakow	44%	56%
Lublin	9%	91%
Przemysl	24%	76%
Warsaw	19%	81%
Grand Total	33%	67%

h) Requires psychological support /care

City	No	Yes	
Gdansk		65%	35%
Krakow Lublin		64%	36%
Lublin		61%	39%
Przemysl		67%	33%
Warsaw		29%	71%
Grand Total		53%	47%

i) Requires legal, documentation support /care

City	No	Yes	
Gdansk		76%	24%
Krakow		54%	46%
Lublin		69%	31%
Przemysl		70%	30%
Warsaw		31%	69%
Grand Total		52%	48%

j) Experiences harassment, GBV

City	No	Yes	
Gdansk		44%	56%
Krakow		68%	32%
Lublin		63%	37%
Przemysl		79%	21%
Warsaw		84%	16%
Grand Total		69%	31%

17 June -18 August 2022

Displacement Tracking Matrix (DTM)

How do you get information about available support and services for displaced people from Ukraine?

By city

Information Course	CMC/C-II	Co cial con edia	Othernessele	Valore	Service	Other
Information Source	SMS/Call	Social media	Other people	volunteers	providers	Other
Gdansk	0	% 71%	40%	5 21%	5 0%	0%
Krakow	2	% 67%	56%	48%	1%	3%
Lublin	7	% 79%	24%	26%	3%	3%
Przemysl	3	% 45%	39%	33%	3%	3%
Warsaw	33	% 50%	63%	56%	3%	4%
Grand Total	12	% 62%	53%	44%	2%	3%

By type of accommodation

		Other		Service		
Information Source	SMS/Call Soc	ial mediapeople		Volunteers providers	С	ther
An apartment/house from friends or family without paying	3%	64%	63%	25%	1%	0%
An apartment/house of a resident that you don't need to pay						
for with the resident	4%	70%	53%	43%	0%	0%
An apartment/house of a resident that you pay for with the						
resident	6%	83%	28%	39%	0%	0%
An apartment/house rented from friends or family	7%	73%	47%	27%	0%	7%
An apartment/house rented on the open market	3%	78%	41%	25%	3%	3%
Collective shelter	20%	52%	60%	59%	2%	3%
Hotel/Hostel	2%	74%	40%	29%	3%	4%
Not prefer answering	0%	50%	100%	50%	0%	0%
On the street	0%	50%	50%	50%	0%	0%
Other	5%	79%	45%	32%	3%	8%
Grand Total	12%	62%	53%	44%	2%	3%



Displacement Tracking Matrix (DTM)

What were the main challenges your household faced when accessing (receiving and understanding) information?

Region	Gdansk	Krakow	Lublin	Przemysl	Warsaw	All cities total
Did not face any problems accessing information	79%	68%	69%	70%	73%	71%
Aid workers do not share/disclose	1%	1%	1%	6%	3%	2%
Messages are not clear/understandable	12%	5%	2%	0%	5%	6%
The information shared is not relevant to household needs/no new information is shared	2%	4%	1%	3%	5%	4%
Don't know where to get information/who to ask	4%	18%	9%	6%	12%	13%
Information isn't shared often enough	1%	3%	10%	0%	6%	4%
Not enough information on how to access specific services available	3%	13%	4%	15%	10%	10%
No female staff providing information	0%	0%	0%	3%	0%	0%
Persons with disabilities face difficulties receiving/understanding information	1%	1%	0%	3%	2%	1%
Older persons face difficulties receiving/understanding information	1%	1%	8%	9%	4%	3%
Other	4%	1%	1%	0%	2%	2%



Displacement Tracking Matrix (DTM)

Do you feel that your household's opinions and concerns are being heard and taken into consideration in terms of the delivery of services and assistance?

	Gdansk	Krakow	Lublin	Przemysl	Warsaw	Grand Total
Yes	64.71%	53.60%	89.32%	75.76%	44.12%	55.62%
No	11.76%	7.21%	0.97%	6.06%	10.54%	8.38%
Don't know	23.53%	39.19%	9.71%	18.18%	45.34%	36.00%

Are there any areas (or places) in your location where you feel unsafe? If yes, which areas (or places) are they?

	Gdansk	Krakow	Lublin	Przemysl	Warsaw	All respondents
There are no areas where I feel unsafe	94%	94%	100%	82%	84%	91%
Latrines or bathing facilities	0%	1%	0%	6%	1%	1%
Markets	0%	1%	0%	0%	2%	1%
Social/community areas	0%	1%	0%	3%	1%	1%
Friend's/relative's home	0%	1%	0%	0%	0%	0%
At home	2%	1%	0%	0%	0%	1%
Communal shelters	2%	2%	0%	0%	4%	2%
On their way to different facilities	1%	1%	0%	0%	8%	3%
In transportation	2%	1%	0%	0%	8%	3%
Other	1%	1%	0%	3%	0%	1%
Don't know/prefer not to answer	2%	2%	0%	6%	2%	2%



Displacement Tracking Matrix (DTM)

Are the needs of children in your household currently adequately met to ensure their well-being? (of those with children in household)

	Gdansk	Krakow	Lublin	Przemysl	Warsaw	Grand Total
All needs of children are met	81%	60%	90%	75%	69%	69%
Safety and security	1%	1%	0%	0%	0%	0%
Food	1%	3%	1%	0%	3%	2%
Shelter	5%	0%	0%	0%	0%	1%
Psychosocial support	2%	12%	3%	0%	0%	6%
Education	7%	11%	4%	15%	3%	7%
Child protection case management/social work support	0%	1%	0%	0%	0%	0%
Health care	1%	12%	1%	10%	1%	6%
Other	2%	4%	1%	5%	8%	5%
Don't know/prefer not to answer	4%	13%	0%	0%	19%	12%

Do you perceive that needs of persons with disabilities and older persons in your community are currently adequately met to ensure their well-being? If not, which needs are not being met?

	Gdansk	Krakow	Lublin	Dwz o novel	Warsaw	Grand Total
All C	GUALISK	Nrakow	LUDIIII	Przemysl	v v ar Savv	Grand Total
All needs of persons with disabilities are met	39%	30%	47%	27%	41%	36%
Safety and security	0%	0%	0%	0%	0%	0%
Food	1%	1%	0%	0%	0%	1%
Shelter	2%	1%	0%	3%	0%	1%
Psychosocial support	0%	4%	0%	3%	0%	2%
Education	0%	1%	0%	0%	0%	0%
Protection case management/social work						
support	3%	1%	0%	3%	0%	1%
Health care	2%	10%	4%	0%	2%	6%
Accessibility of facilities and	404	20/	201	404	224	200
communications	1%		0%	6%	0%	2%
Other	1%	3%	3%	0%	0%	2%
Don't know/prefer not to answer	52%	55%	48%	58%	57%	55%















The DTM in Poland is generously funded by the Council of Europe Development Bank, U.S. Department of State Bureau of Population, Refugees, and Migration, German Federal Foreign Office, and Norwegian Ministry of Foreign Affairs.