

## FLASH REPORT: POPULATION DISPLACEMENT Northeast Nigeria - Gubio Camp, Konduga LGA (Borno State)

14 January 2023



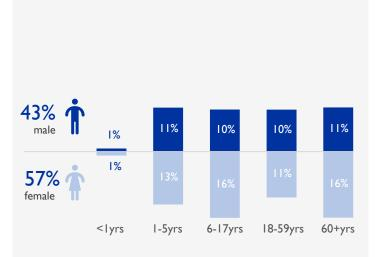
## **Overview**

As part of the IDP relocation programme issued by the Borno State Government (BSG), the 400 Housing Estate Camp (or Gubio Camp), located in the Ward Auno Chabbol of Konduga LGA, was closed between December 1, 2022, and December 10, 2022. Following this event, a rapid movement intention survey was conducted by DTM (Displacement Tracking Matrix) field staff to identify the destinations of the 19,910 IDPs (4,471 households) residing in Gubio Camp and inform the humanitarian community.

According to DTM round 42 (June, 2022), the total number of IDPs residing in the Gubio camp was 22,849 still, during the movement intention survey, the team captured 19,910 individuals and their intended destination LGAs. About 2,939 individuals, upon receiving the news of the planned camp's closure, had left before the team arrived for the survey.

Following the closure of the camp, 4,498 individuals (23%) are expected to arrive in Kukawa LGA, 3,452 individuals (17%) in Bama LGA, 3,072 individuals (15%) in Marte LGA, 2,840 individuals (14) in Ngala LGA, 2,560 individuals (13%) in Kalabalge LGA, 1,210 individuals (6% in Abadam LGA), 207 individuals (1% in Konduga), and 50 individuals (1% in Gubio LGA). See Fig 2

Meanwhile, DTM's emergency tracking (ETT) is ongoing at the locations of arrival. At the time of reporting, more than 10,891 individuals had been tracked at their arrival locations in the LGAs of Jere, Ngala, Kala Balge, Marte, MMC, and Gwoza. The locations receiving the movement include camps, camp-like settings, and host communities. See Fig 3





For more information or to report an alert, please contact: DTM Nigeria: iomnigeriadtm@iom.int https://displacement.iom.int/nigeria; https://dtm.iom.int/nigeria

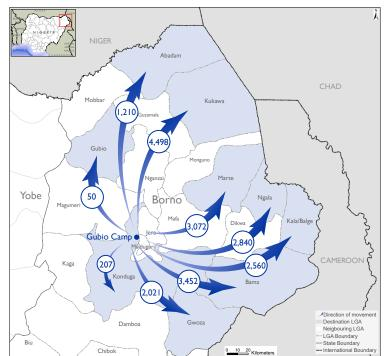


Fig 2 Intended Destination/LGAs of Arrival per the Movement Intention Plan

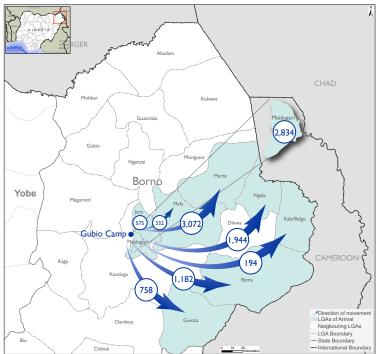


Fig 3 Tracked Movement at LGAs of Arrival per The ETT

The above map is for illustration purposes only. The depiction and use of boundaries, geographic names and related data shown are not warranted to be error-free nor do imply a judgment on the legal status of any territory, or any endorsement or acceptance of such boundaries by IOM. The above figures Stated on the map refer to the total number of individuals affected by the camp relocation.





Humanitarian Ald

As at 14 January 2023, a total of 10,891 individuals have been tracked at arrival in various LGAs in Borno State. Marte LGA records the highest arrival since the closure of the camp with a total of 3,072 individuals as illustrated in fig 5 and Table 2 below. The IDPs who arrived Marte LGA were conveyed by the Borno State government. Unlike other IDPs who relocated by personal arrangement. Shelter was the most needed assistance reported, followed by Food and non-food items (NFIs)


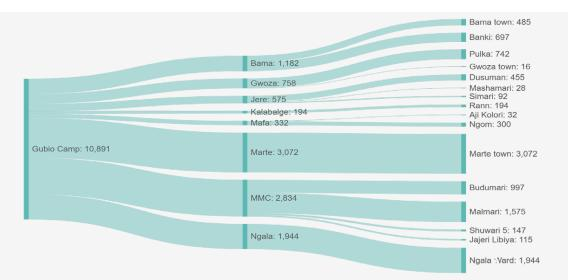


Fig 4 Movement flow towards intended LGAs

## Table I. Number of Individuals and Their Intended Destination LGAs per The movement intention plan

Intended LGA	Households	Individuals	Boys < 18years	Girls < 18years	Men > 18years	Women > 18 years	Male	Female	Percentage Male	Percentage Female
Abadam	241	1,210	331	325	221	333	552	658	46%	54%
Gubio	8	50	10	19	3	18	13	37	26%	74%
Bama	650	3,452	748	1,052	991	661	1,739	1,713	50%	50%
Kukawa	828	4,498	940	1,366	916	1,276	1,856	2,642	41%	59%
Gwoza	410	2,021	455	769	368	429	823	1,198	41%	59%
Marte	607	3,072	1,043	1,341	180	508	1,223	1,849	40%	60%
Ngala	1,176	2,840	402	498	774	1,166	1,176	1,664	41%	59%
Kalabalge	510	2,560	370	536	690	964	1,060	1,500	41%	59%
Konduga	41	207	34	58	42	73	76	131	37%	63%
Grand Total	4,471	19,910	4,333	5,964	4,185	5,428	8,518	11,392		





## Table 2. Number of Individuals Tracked at Location of Arrival per The ETT

LGA of Arrival	Location	Households	Individuals	Boys<18years	Girls<18years	Men>18years	Women>18years	Male	Female
Bama	Bama Town	119	485	155	150	67	113	222	263
	Banki	150	697	241	199	96	161	337	360
Gwoza	Pulka	163	742	259	242	88	153	347	395
	Gwoza Town	4	16	9	3	-	4	9	7
Jere	Dusuman	124	455	100	146	79	130	179	276
	Mashamari	7	28	6	13	4	5	10	18
	Simari	26	92	18	34	18	22	36	56
Kala Balge	Rann	61	194	52	72	16	54	68	126
Mafa	Aji Kolori	9	32	7	13	3	9	10	22
1 Idid	Ngom	91	300	84	96	46	74	130	170
Marte	Marte	607	3,072	1,043	1,341	180	508	1,223	1,849
MMC	Budumari	231	997	245	325	174	253	419	578
	Jajeri Libiya	40	115	31	31	20	33	51	64
	Malmari	357	1,575	458	522	239	356	697	878
	Shuwari 5	23	147	59	46	18	24	77	70
Ngala	Ngala	504	1,944	579	625	245	495	824	1,120
Grand Total		2,516	10,891	3,346	3,858	1,293	2,394	4,639	6,252

"When quoting, paraphrasing, or in any other way using the information mentioned in this report, the source needs to be stated appropriately as follows: "Source: Displacement Tracking Matrix (DTM) of the International Organization for Migration (IOM), Nigeria Mission, January 2023."

For more information or to report an alert, please contact: DTM Nigeria: iomnigeriadtm@iom.int https://displacement.iom.int/nigeria; https://dtm.iom.int/nigeria





