

Biometric registration in Northeastern Nigeria

Analysis Report - February, 2017



IOM-The United Nations Migration Agency 11 Haile Selassie Street Asokoro District- Abuja Nigeria iomnigeria@iom.int



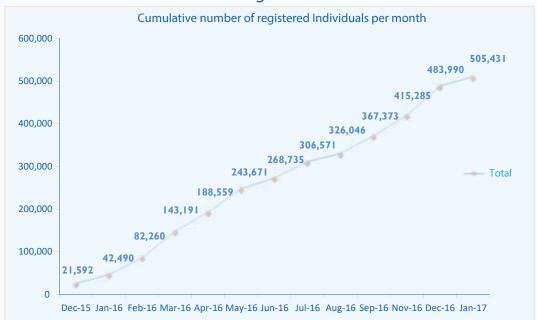
http://www.nigeria.iom.int/dtm

OVERVIEW

In response to the displacement crisis in northeastern Nigeria, the International Organization for Migration (IOM), in collaboration with the National Emergency Management Agency (NEMA), and the State Emergency Management Agencies (SEMAs), started biometric registration in some of the areas most affected by the insurgency. The objective of this exercise is to provide reliable data to the Government of Nigeria and to the humanitarian community to target beneficiaries, and to support humanitarian programs and activities, such as distributions, cash transfers, relocations, etc. The biometric registration was piloted in December 2015 in Maiduguri (Borno State) and and has since been implemented in Adamawa, Borno and Yobe states.

The selection of locations for biometric registration is based on the results of the Displacement Tracking Matrix (DTM), which allows for the identification of locations with vulnerable individuals, and partners' referrals. IDPs, returnees, and other conflict-affected populations are biometrically registered at displacement sites (collective centres and transit centres) and in host communities in particular. The detailed information provided about individuals and households through this exercise, within IOM's framework for global data protection, has helped the government and humanitarian partners make informed decisions about aid delivery over the past few months. It has also supported assistance in the newly accessible areas of Borno State.

This analytical report aims to provide detailed information about the locations, number and origins of people who were biometrically registered from December 2015 to January 2017.



Trend in the number of registered individuals over time

Figure 1: Cumulative number of registered Individuals per month

IOM Nigeria started its biometric registration exercise in early December 2015. As of 31st of January 2017, the total of people biometrically registered has reached 505,431 individuals (141,247 households).



	24%		Summary on population demographic of registered Individuals (Age & sex breadown)									
	21% 21%	14%		Total Number of	Number of Breakdown Children Youth Adults		Elderly	Tetel	Total Number			
8% 8%		1170	2% 2%	Households	Gender/age		(0 - 4 y)	(5 - 17 y)	(18 - 59 y)	- 59 y) (60+ y) Total of Indiv	of Individuals	
				••	n Male	45%	40,244	106,005	71,303	8,424	225,976	FOE 431
0-4 v	5-17 y 18-59 y 60 +y		8-59 v 60 +v	141,247	🛉 Female	e 55%	39,939	106,948	123,095	9,473	279,455	X→ ^{505,431}
,			11 A II	Total		80,183	212,953	194,398	17,897			

Figure 2: Summary on population demographic of registered Individuals (Age & sex breadown)

Registration figures



An IDP undergoes fingerprint biometric registration

Number of registered individuals by location type (State and LGA level)

IOM's biometric registration project is currently being implemented in three states in northeastern Nigeria. In total, 340,734 individuals have been registered in Borno, 143,496 in Adamawa and 21,201 in Yobe. In Adamawa, biometric registration was conducted for IDPs (95,012 individuals) and returnees (48,484 individuals).

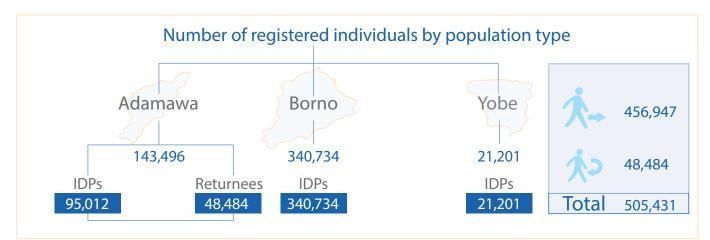


Figure 3: Number of Registered Individuals per Population' category

Number of individuals by registration location

State	Camp	Host community	Grand Total	
ADAMAWA	7,400	136,096	143,496	
BORNO	191,249	149,485	340,734	
YOBE	4,610	16,591	21,201	
Grand Total	203,259	302,172	505,431	

Figure 4: Number of Individuals per place of registration

The majority of individuals registered (60%) live in host communities. The highest number of registered individuals in Borno are in Maiduguri (114,294), Jere (100,412) and Monguno (48, 461) LGAs. In Adamawa, the majority were registered in Hong (53,280) and Yola South (30,372) LGAs.

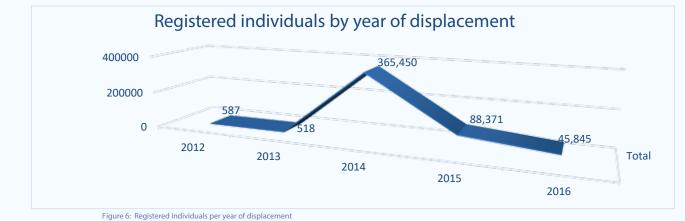
	Ca	Camp		ommunity	
	Total	INDs	Total	INDs	Total Individuals
ADAMAWA	4	7,400	74	136,096	143,496
DEMSA	0		1	460	460
FUFORE	1	2,942	2	2,535	5,477
GIREI	1	2,769	15	25,298	28,067
GOMBI	0		2	8,151	8,151
HONG	0		13	53,280	53,280
NUMAN	0		1	751	751
SONG	0		1	1,077	1,077
YOLA - NORTH	1	465	15	15,396	15,861
YOLA - SOUTH	1	1,224	24	29,148	30,372
BORNO	33	191,249	37	149,485	340,734
BAMA	1	6,326	0		6,326
JERE	5	19,785	18	80,627	100,412
KONDUGA	3	32,205	5	11,994	44,199
MAIDUGURI	14	57,430	14	56,864	114,294
MONGUNO	7	48,461	0		48,461
NGALA	1	20,625	0		20,625
NGANZAI	2	6,417	0		6,417
YOBE	1	4,610	9	16,591	21,201
BADE	0		5	8,798	8,798
DAMATURU	1	4,610	0		4,610
GEIDAM	0		1	1,740	1,740
NGURU	0		3	6,053	6,053
Grand Total	38	203,259	120	302,172	505,431

Breakdown of registered individuals per LGA disaggregated by camp and host community

Figure 5: Breakdown of registered Individuals per LGA disaggregated by camp and host community

Origin and year of displacement

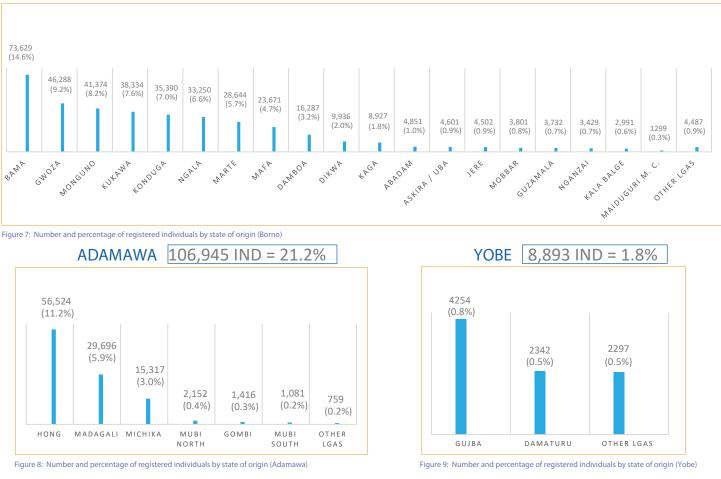
The vast majority of the registered individuals are from Borno state (77.0%), followed by Adamawa (21.2%) and Yobe (1.8%) states. In Adamawa state, most of the registered individuals are from Hong (11.2%) and Madagali (5.9%) LGAs, while in Borno state, Bama (14.6%), Gwoza (9.2%), Monguno (8.2%), Kukawa (7.6%), Konduga (7.0%) and Ngala (6.6%) are the major places of origin. 72% of the registered individuals were displaced in 2014, 17% were displaced in 2015 and 9% in 2016.



area manudais per year of displacement

DTM Nigeria - Biometric Registration Report (February, 2017)

Number and % of registered individuals (By State and LGA of Origin)



BORNO 389,423 IND = 77%

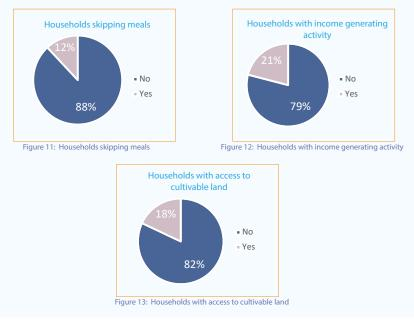
Total = 505,431 individuals registered (100%)

Vulnerabilities (special needs)

Breastfeeding		48.7%
Pregnant	18.1%	
Single parent	10.2%	
Special protection needs	8.6%	
Serious medical condition	4.8%	
Physically disabled	3.9%	
Separated child in household	2.3%	
Unaccompanied child	1.6%	
Chronic illness	1.0%	
Mentally disabled	0.5%	
Malnourished	0.1%	
Missing child	0.0%	

The most frequently reported vulnerability was breastfeeding (48.7%), followed by pregnant women (18.1%), and single parent headed-household (10.2%).

Nutrition



12% of the registered households answered affirmatively to the question: During the last 7 days, were there days you skipped meals? 21% of registered households declared that they had an income-generating activity. This percentage is of 30% in Adamawa and Yobe, but only of 15% in Borno. 18% of households declared that they had access to cultivable lands. This percentage was high in Yobe (67%) but lower in Borno (9%).

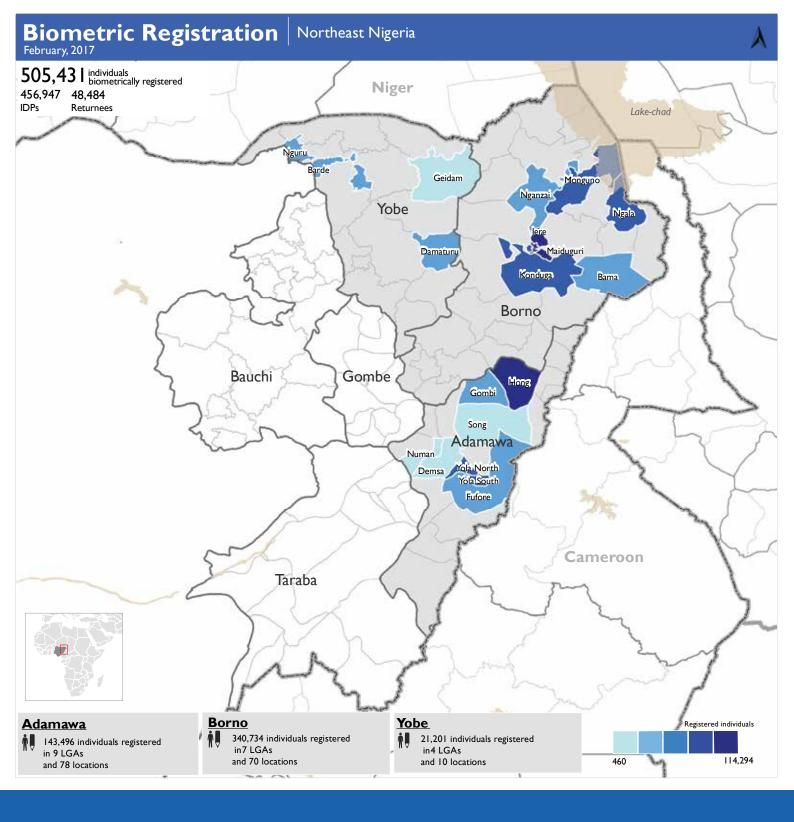
List of camps where biometric registration took place *

State LGA WARD Type SS10 Place of registration Household sindividuus household size ADAMAWA FURORE CUPORE CAMP 760 2,942 3.9 ADAMAWA GIREI DAMARE Camp AD_5001 NYSC DMARE CAMP 760 2,942 3.9 ADAMAWA YOLA-SOUTH NAMERE Camp AD_5003 MALKOHI CAMP 3.16 3.3 ADAMAWA YOLA-SOUTH NAMTARI Camp AD_5003 MALKOHI CAMP 3.66 3.1 BORNO BAMA SHEHURI / HAUSARI / MAILCamp BO_5058 GENNEAL HOSPTRAL CAMP 2.056 6.326 3.1 BORNO JERE DUSUMA Camp BO_5059 FARM CAMP 1.069 6.127 3.6 BORNO JERE MAIMUSARI Camp BO_5059 FARM CAMP 1.073 3.4 BORNO JERE MASHAMMARI Camp BO_5057 GUBIA OLO HOUSING 3.23 9.934 3.1 BORNO KONDUGA DALORI / WANORI Camp					Location			Number of	Number of	Average
2 ADAMAWA GIREI DAMARE Camp AD_5001 NYSC DAMARE CAMP 841 2,769 3.3 3 ADAMAWA YOLA-NORTH LUGGERE Camp AD_5004 STTHERESAS CATHDRAL 1.141 465 3.3 ADAMAWA YOLA-NORTH LUGGERE Camp AD_5004 STTHERESAS CATHDRAL 1.141 465 3.3 ADAMAWA YOLA-NORTH LUGGERE CAMP 2.026 6.326 3.1 5 BORNO JERE DUSUMA Camp BO_5018 FARM CENTER 2.666 6.948 3.3 8 BORNO JERE MAIMUSARI Camp BO_5015 SANDA KYARIMI PRY SCH 2 566 1.859 3.3 1 BORNO JERE MAIMUSARI Camp BO_5073 GUBIA NALARIN PCANP 2.666 7.986 3.0 1 BORNO KONDUGA DALORI /WANORI Camp BO_5073 DALORI ICAMP 2.666 8.599 3.2 1 BORNO MAIDUGUKIA BOLROI Camp <th></th> <th>State</th> <th>LGA</th> <th>WARD</th> <th>Туре</th> <th>SSID</th> <th>Place of registration</th> <th>Households</th> <th>Individuals</th> <th>household size</th>		State	LGA	WARD	Туре	SSID	Place of registration	Households	Individuals	household size
3 3 ADAMAWA YOLA-NORTH LUGGERE Camp AD_5003 SMALKOHICAMP 141 445 3.3 4 ADAMAWA YOLA-NORTH NAMTARI Camp AD_5003 MALKOHICAMP 3.56 1,224 3.4 6 BORNO BAMA SHENURI / HAUSARI / MAII Camp B0_5036 GENRAL HOSPITAL CAMP 2,025 6,326 3.1 6 BORNO JERE DUSUMA Camp B0_5016 GANDA KYABIM PCAMP 1,696 6,127 3.6 8 BORNO JERE MAIMUSARI Camp B0_5050 GONN KACHALARI IDP CAMP 521 1,778 3.3 9 BORNO JERE MAIMARI Camp B0_5050 FARIN GIDAN BIC/CK 279 1,073 3.8 10 BORNO KONDUGA AUNO / CHABBOL Camp B0_5050 FARIN GIDAN BIC/CK 279 1,073 3.8 10 BORNO KONDUGA AUNO/ CHABBOL Camp B0_5050 FARIN GINACMAP 2,656 8,599 <	1	ADAMAWA	FUFORE	FUFORE	Camp	AD_\$002	FUFORE CAMP	760	2,942	3.9
4 AD_SMAWAY YOLA-SOUTH NAMTARI Camp AD_SOUT RAUKCHI CAMP 356 1.224 3.4 5 BORNO BAMA SHEHURI / HAUSARI / MAII Camp BO_SOUT FRAM CAURT 2,025 6,326 3.1 6 BORNO JERE DUSUMA Camp BO_SOUT FRAM CAURT 2,696 8,948 3.3 7 BORNO JERE DUSUMAN Camp BO_SOUT SANAN XANIMI PRY SCH 566 1,859 3.3 9 BORNO JERE MAIMUSARI Camp BO_SOUT GONI KACHALARI IDP CAMP 521 1,778 3.4 10 BORNO JERE OLD MAIDUGURI Camp BO_SOUT GUON HOUSING 3.22 9.394 3.1 10 BORNO KONDUGA DALORI / WANORI Camp BO_SOUT DALORI / CAMP 4,793 14,288 3.0 12 BORNO MAIDUGURI M. BOLORI I Camp BO_SOUT DALORI / CAMP 2.656 8.999	2	ADAMAWA	GIREI	DAMARE	Camp	AD_\$001	NYSC DAMARE CAMP	841	2,769	3.3
S BORNO BAMA SHEHURI / HAUSARI / MAII Camp BO_5058 GENERAL HOSPITAL CAMP 2,026 6,326 3.1 6 BORNO JERE DUSUMA Camp BO_5018 FARM CENTER 2,696 8,948 3.3 8 BORNO JERE DUSUMAN Camp BO_5051 SANDA KYARIMI PYSCH 2 5.66 1,859 3.3 9 BORNO JERE MASHAMARI Camp BO_5057 GANIA KYARIMI PYSCH 2 5.66 1,859 3.3 10 BORNO JERE MASHAMARI Camp BO_5057 FARIX GIADAN BLOCK 2.79 1,073 3.8 10 BORNO KONDUGA AUORI / WANORI Camp BO_5072 GUBIO 400 HOUSING 3.232 9,934 3.1 12 BORNO KONDUGA AUORI / WANORI Camp BO_5075 DALORI / CAMP 2,656 8,599 3.2 12 BORNO MAIDUGURI M. BOLORI I Camp BO_5075 SHACARIN LOWORI CAMP 2,2 2.9	3	ADAMAWA	YOLA - NORTH	LUGGERE	Camp	AD_\$004	ST THERESAS CATHDRAL	141	465	3.3
6 BORNO JERE DUSUMA Camp BO_S018 FARM CENTER 2,696 8,948 3.3 7 BORNO JERE DUSUMAN Camp BO_S049 MUNA IDP CAMP 1,696 6,127 3.6 8 BORNO JERE MAIMUSARI Camp BO_S050 GONI KYARIMI PRYSCH 2 5.56 1,559 3.3 9 BORNO JERE MAIMUSARI Camp BO_S052 GONI KYARIMI PRYSCH 2 5.56 1,593 3.4 10 BORNO JERE MAIMUSARI Camp BO_S052 GAINA KYARIMI PRYSCH 2 5.56 1,593 3.4 10 BORNO KONDUGA AUNO / CHABBOL Camp BO_S057 FARIYA GIDAN BLOCK 2.79 1,073 3.8 12 BORNO KONDUGA DALORI/WANORI Camp BO_S074 DALORI ICAMP 2,656 8,599 3.2 13 BORNO MAIDUGURI M. BOLORI I Camp BO_S055 HUKANI ICACAMP 3.2 99	4	ADAMAWA	YOLA - SOUTH	NAMTARI	Camp	AD_\$003	MALKOHI CAMP	356	1,224	3.4
BORNO JERE DUSUMAN Camp BO_S049 MUNA IDP CAMP 1,696 6,127 3,6 BORNO JERE MAIMUSARI Camp BO_S051 SANDA KYARINIPYSCH 2 566 1,859 3,3 BORNO JERE MASHAMARI Camp BO_S059 GNIK ACHALARI IDP CAMP 521 1,778 3,4 10 BORNO JERE OLD MAIDUGURI Camp BO_S072 GUBIO A00 HOUSING 3,232 9,934 3,1 12 BORNO KONDUGA ALDRI /WANDRI Camp BO_S072 DALORI I CAMP 2,668 7,986 3,0 12 BORNO MAIDUGURI M. BOLORI I Camp BO_S055 TEACHERS VILLAGE CAMP 4,733 1,4,288 3,0 14 BORNO MAIDUGURI M. BOLORI I Camp BO_S055 TEACHERS VILLAGE CAMP 2,656 8,599 3,2 15 BORNO MAIDUGURI M. MANDANARI Camp BO_S057 CAN CENTER 178 359 2,0 16 BORNO <td>5</td> <td>BORNO</td> <td>BAMA</td> <td>SHEHURI / HAUSARI / MA</td> <td>ll Camp</td> <td>BO_\$058</td> <td>GENERAL HOSPITAL CAMP</td> <td>2,026</td> <td>6,326</td> <td>3.1</td>	5	BORNO	BAMA	SHEHURI / HAUSARI / MA	ll Camp	BO_\$058	GENERAL HOSPITAL CAMP	2,026	6,326	3.1
BORNO JERE MAIMUSARI Camp BO_5051 SANDA KYARIMI PRY SCH 2 566 1,859 3.3 9 BORNO JERE MASHAMARI Camp BO_5055 GONI KACHALARI IDP CAMP 521 1,778 3.4 10 BORNO JERE OLD MAIDUGURI Camp BO_5055 FAINK GIDAN BLOCK 279 1,073 3.8 11 BORNO KONDUGA AUNO / CHABBOL Camp BO_5072 GUBIO 400 HOUSING 3,232 9,934 3.1 12 BORNO KONDUGA DALORI/WANORI Camp BO_5072 GUANI CAMP 2,656 8,599 3.2 13 BORNO MAIDUGURI M. BOLORI I Camp BO_5055 TEACHERS VILLAGE CAMP 2,656 8,599 3.2 14 BORNO MAIDUGURI M. MAINONRI Camp BO_5055 TEACHERS VILLAGE CAMP 2,856 8,199 3.1 15 BORNO MAIDUGURI M. MAINDAINCAR Camp BO_5055 CAN CENTER 178 359 2.0 <td>6</td> <td>BORNO</td> <td>JERE</td> <td>DUSUMA</td> <td>Camp</td> <td>BO_\$018</td> <td>FARM CENTER</td> <td>2,696</td> <td>8,948</td> <td>3.3</td>	6	BORNO	JERE	DUSUMA	Camp	BO_\$018	FARM CENTER	2,696	8,948	3.3
9 BORNO JERE MASHAMARI Camp BO_5050 GONI KACHALARI IDP CAMP 521 1,778 3.4 10 DORNO JERE OLD MAIDUGURI Camp BO_5059 FARIYA GIDA BLOCK 279 1,073 3.8 11 BORNO KONDUGA DALORI / WANORI Camp BO_5072 BUIDI 400 HOUSING 3,232 9.934 3.0 13 BORNO KONDUGA DALORI / WANORI Camp BO_5057 TACHERS VILLAGE CAMP 2,656 8,599 3.2 14 BORNO MAIDUGURI M. BOLORI I Camp BO_5055 SHCHERS VILLAGE CAMP 2,555 68,599 3.2 15 BORNO MAIDUGURI M. BOLORI I Camp BO_5055 SHUWARI DCC CAMP 81 235 2.9 3.1 16 BORNO MAIDUGURI M. MAISULA/JABBA MARI Camp BO_5057 CAN CENTER 178 3.570 3.4 10 BORNO MAIDUGURI M. MAISANDARI Camp BO_5050 MONE KENER COLLEGE 1,051 <	7	BORNO	JERE	DUSUMAN	Camp	BO_S049	MUNA IDP CAMP	1,696	6,127	3.6
ID BORNO JERE OLD MAIDUGURI Camp BO_5059 FARIYA GIDAN BLOCK 279 1,073 3.8 11 BORNO KONDUGA AUNO / CHABBOL Camp BO_5072 GUBIO 400 HOUSING 3.232 9,934 3.1 12 BORNO KONDUGA DALORI / WANORI Camp BO_5074 DALORI / LOXIN 2,6656 7,996 3.0 13 BORNO KONDUGA DALORI / WANORI Camp BO_5075 DALORI / LOXIN 4,793 14,288 3.0 14 BORNO MAIDUGURI M. BOLORI I Camp BO_5055 TEACHERS VILLAGE CAMP 2,656 8,599 3.2 15 BORNO MAIDUGURI M. LAMISULA/JABBA MARI Camp BO_5055 SHUWARI DCC CAMP 81 235 2.9 17 BORNO MAIDUGURI M. MAISANDARI Camp BO_507 CAN CENTER 178 359 2.0 18 BORNO MAIDUGURI M. MAISANDARI Camp BO_5006 CANE FEACHERS COLLEGE 1.952 3.342	8	BORNO	JERE	MAIMUSARI	Camp	BO_\$051	SANDA KYARIMI PRY SCH 2	566	1,859	3.3
I1 BORNO KONDUGA AUNO / CHABBOL Camp BO_5072 GUBIO 400 HOUSING 3,232 9,934 3.1 12 BORNO KONDUGA DALORI / WANORI Camp BO_5073 DALORI / CAMP 2,668 7,986 3.0 13 BORNO KONDUGA DALORI / WANORI Camp BO_5057 TEACHERS VILLAGE CAMP 2,656 8,599 3.2 14 BORNO MAIDUGURI M. BOLORI I Camp BO_5055 TEACHERS VILLAGE CAMP 22 99 3.1 16 BORNO MAIDUGURI M. LAMISULA/JABBA MARI Camp BO_5057 CAN ENTER 178 359 2.0 17 BORNO MAIDUGURI M. MAISANDARI Camp BO_5057 CAN ENTER 178 359 2.0 18 BORNO MAIDUGURI M. MAISANDARI Camp BO_5005 ARABIC TEACHERS COLLEGE 1.058 3.570 3.4 19 BORNO MAIDUGURI M. MAISANDARI Camp BO_5007 GOVT. GIRLES COLLEGE 1.051 3.570 3.4 <td>9</td> <td>BORNO</td> <td>JERE</td> <td>MASHAMARI</td> <td>Camp</td> <td>BO_\$050</td> <td>GONI KACHALARI IDP CAMP</td> <td>521</td> <td>1,778</td> <td>3.4</td>	9	BORNO	JERE	MASHAMARI	Camp	BO_\$050	GONI KACHALARI IDP CAMP	521	1,778	3.4
12 BORNO KONDUGA DALORI / WANORI Camp BO_5073 DALORI II CAMP 2,668 7,986 3.0 13 BORNO KONDUGA DALORI / WANORI Camp BO_5074 DALORI I CAMP 4,793 14,288 3.0 14 BORNO MAIDUGURI M. BOLORI I Camp BO_5055 FEACHERS VILLAGE CAMP 2,656 8,599 3.2 15 BORNO MAIDUGURI M. LAMISULA/JABBA MARI Camp BO_5055 SHUWARI DCC CAMP 81 235 2.9 17 BORNO MAIDUGURI M. LAMISULA/JABBA MARI Camp BO_5056 SHUWARI DCC CAMP 81 235 2.9 18 BORNO MAIDUGURI M. MAISANDARI Camp BO_5005 ARABIC TEACHERS VILLAGE 1,058 3,570 3.4 19 BORNO MAIDUGURI M. MAISANDARI Camp BO_5005 ARABIC TEACHERS COLLEGE 1,058 3,570 3.4 18 BORNO MAIDUGURI M. MAISANDARI Camp BO_5005 GOVT. COLLEGE 6.34 2,905 4.6<	10	BORNO	JERE	OLD MAIDUGURI	Camp	BO_\$059	FARIYA GIDAN BLOCK	279	1,073	3.8
13 BORNO KONDUGA DALORI/WANORI Camp BO_S074 DALORI I CAMP 4,793 14,288 3.0 14 BORNO MAIDUGURI M. BOLORI I Camp BO_S055 TEACHERS VILLAGE CAMP 2,655 8,599 3.2 15 BORNO MAIDUGURI M. LAMISULA/JABBA MARI Camp BO_S055 SHUWARI DCC CAMP 81 235 2.9 16 BORNO MAIDUGURI M. LAMISULA/JABBA MARI Camp BO_S055 SHUWARI DCC CAMP 81 235 2.9 17 BORNO MAIDUGURI M. MAFONI Camp BO_S056 SHUWARI DCC CAMP 81 235 2.0 18 BORNO MAIDUGURI M. MAFANDARI Camp BO_S005 ARABIC TEACHERS COLLEGE 10,58 3,570 3.4 19 BORNO MAIDUGURI M. MAISANDARI Camp BO_S000 WOMEN TEACHERS COLLEGE 634 2.905 4.6 20 BORNO MAIDUGURI M. MAISANDARI Camp BO_S007 GOVT. COLLEGE CAMP 1,572 5,328 3.4	11	BORNO	KONDUGA	AUNO / CHABBOL	Camp	BO_\$072	GUBIO 400 HOUSING	3,232	9,934	3.1
14 BORNO MAIDUGURI M. BOLORI I Camp BO_S051 TEACHERS VILLAGE CAMP 2,656 8,599 3.2 15 BORNO MAIDUGURI M. BOLORI I Camp BO_S061 SHAGARI LOWCOST CAMP 32 99 3.1 16 BORNO MAIDUGURI M. LAMISULA/JABBA MARI Camp BO_S057 CAN CENTER 178 359 2.0 17 BORNO MAIDUGURI M. LAMISULA/JABBA MARI Camp BO_S057 CAN CENTER 178 359 2.0 18 BORNO MAIDUGURI M. MAISANDARI Camp BO_S007 CAN CENTER 178 3.570 3.4 19 BORNO MAIDUGURI M. MAISANDARI Camp BO_S007 GOVT. GIRLS COLLEGE 634 2.905 4.6 2 BORNO MAIDUGURI M. MAISANDARI Camp BO_S003 NYSC CAMP 1,572 5,328 3.4 3 BORNO MAIDUGURI M. MAISANDARI Camp BO_S013 ARABIC TEACHERS COLLEGE 1,691 6,603 3.9 2 BORNO <td>12</td> <td>BORNO</td> <td>KONDUGA</td> <td>DALORI / WANORI</td> <td>Camp</td> <td>BO_\$073</td> <td>DALORI II CAMP</td> <td>2,668</td> <td>7,986</td> <td>3.0</td>	12	BORNO	KONDUGA	DALORI / WANORI	Camp	BO_\$073	DALORI II CAMP	2,668	7,986	3.0
15 BORNO MAIDUGURI M. BOLORI I Camp BO_S061 SHAGARI LOWCOST CAMP 32 99 3.1 16 BORNO MAIDUGURI M. LAMISULA/JABBA MARI Camp BO_S056 SHUWARI DCC CAMP 81 235 2.9 17 BORNO MAIDUGURI M. MANSULA/JABBA MARI Camp BO_S057 CAN CENTER 178 359 2.0 18 BORNO MAIDUGURI M. MAFONI Camp BO_S005 ARABIC TEACHERS COLLEGE 1,058 3,570 3.4 10 BORNO MAIDUGURI M. MAISANDARI Camp BO_S006 WOMEN TEACHERS COLLEGE 1,058 3,570 3.4 10 BORNO MAIDUGURI M. MAISANDARI Camp BO_S006 WONEN TEACHERS COLLEGE 1,052 3,952 3.3 12 BORNO MAIDUGURI M. MAISANDARI Camp BO_S009 ROYT. COLLEGE 6,34 2,905 4.6 13 BORNO MAIDUGURI M. MAISANDARI Camp BO_S009 NYSC CAMP 1,512 5,328 3.4 16	13	BORNO	KONDUGA	DALORI/WANORI	Camp	BO_\$074	DALORI I CAMP	4,793	14,288	3.0
16 BORNO MAIDUGURI M. LAMISULA/JABBA MARI Camp BO_S056 SHUWARI DCC CAMP 81 235 2.9 17 BORNO MAIDUGURI M. LAMISULA/JABBA MARI Camp BO_S057 CAN CENTER 178 359 2.0 18 BORNO MAIDUGURI M. MAFANDARI Camp BO_S005 ARABIC TEACHERS COLLEGE 1,058 3,570 3.4 19 BORNO MAIDUGURI M. MAISANDARI Camp BO_S005 ARABIC TEACHERS COLLEGE 892 3,382 3.8 20 BORNO MAIDUGURI M. MAISANDARI Camp BO_S009 GOVT. CILEGE 634 2,905 4.6 20 BORNO MAIDUGURI M. MAISANDARI Camp BO_S009 ROVT. COLLEGE 634 2,905 3.3 20 BORNO MAIDUGURI M. MAISANDARI Camp BO_S009 NYSC CAMP 1,205 3,952 3.3 20 BORNO MAIDUGURI M. MAISANDARI Camp BO_S011 YERWA GG CAMP 2,156 9,977 4.6 20 BO	14	BORNO	MAIDUGURI M.	BOLORI I	Camp	BO_\$055	TEACHERS VILLAGE CAMP	2,656	8,599	3.2
17 BORNO MAIDUGURI M. LAMISULA/JABBA MARI Camp BO_S057 CAN CENTER 178 359 2.0 18 BORNO MAIDUGURI M. MAFONI Camp BO_S013 MOGGOLIS 969 2,112 2.2 19 BORNO MAIDUGURI M. MAISANDARI Camp BO_S006 WOMEN TEACHERS COLLEGE 1,058 3,570 3.4 20 BORNO MAIDUGURI M. MAISANDARI Camp BO_S006 WOMEN TEACHERS COLLEGE 892 3,382 3.8 21 BORNO MAIDUGURI M. MAISANDARI Camp BO_S007 GOVT. GIRLS COLLEGE 634 2,905 4.6 22 BORNO MAIDUGURI M. MAISANDARI Camp BO_S009 NYSC CAMP 1,205 3,952 3.3 24 BORNO MAIDUGURI M. MAISANDARI Camp BO_S011 ARABIC TEACHERS COLLEGE 1,601 6,603 3.9 25 BORNO MAIDUGURI M. MAISANDARI Camp BO_S075 BAKSI CAMP 2,446 9,275 3.8 26 BORNO	15	BORNO	MAIDUGURI M.	BOLORI I	Camp	BO_\$061	SHAGARI LOWCOST CAMP	32	99	3.1
18 BORNO MAIDUGURI M. MAFONI Camp BO_S013 MOGGOLIS 969 2,112 2.2 19 BORNO MAIDUGURI M. MAISANDARI Camp BO_S005 ARABIC TEACHERS COLLEGE 1,058 3,570 3.4 20 BORNO MAIDUGURI M. MAISANDARI Camp BO_S007 GOVT. GIRLS COLLEGE 892 3,382 3.8 21 BORNO MAIDUGURI M. MAISANDARI Camp BO_S007 GOVT. GIRLS COLLEGE 634 2,905 4.6 25 BORNO MAIDUGURI M. MAISANDARI Camp BO_S003 GOVT. COLLEGE CAMP 1,572 5,328 3.4 28 BORNO MAIDUGURI M. MAISANDARI Camp BO_S003 ROVT. COLLEGE CAMP 1,205 3,952 3.3 24 BORNO MAIDUGURI M. MAISANDARI Camp BO_S003 ARABIC TEACHERS COLLEGE 1,691 6.603 3.9 26 BORNO MAIDUGURI M. MAISANDARI Camp BO_S075 BACASI CAMP 2,446 9,275 3.8 27	16	BORNO	MAIDUGURI M.	LAMISULA/JABBA MARI	Camp	BO_\$056	SHUWARI DCC CAMP	81	235	2.9
19 BORNO MAIDUGURI M. MAISANDARI Camp BO_S005 ARABIC TEACHERS COLLEGE 1,058 3,570 3,4 20 BORNO MAIDUGURI M. MAISANDARI Camp BO_S006 WOMEN TEACHERS COLLEGE 892 3,382 3.8 21 BORNO MAIDUGURI M. MAISANDARI Camp BO_S007 GOVT. CILLEGE 634 2,905 4.6 22 BORNO MAIDUGURI M. MAISANDARI Camp BO_S009 GOVT. COLLEGE CAMP 1,572 5,328 3.4 28 BORNO MAIDUGURI M. MAISANDARI Camp BO_S009 NYSC CAMP 1,205 3,952 3.3 48 BORNO MAIDUGURI M. MAISANDARI Camp BO_S011 YERWA GG CAMP 2,156 9,977 4.6 25 BORNO MAIDUGURI M. MAISANDARI Camp BO_S075 BAKASI CAMP 2 2,446 9,275 3.8 27 BORNO MAIDUGURI M. MAISANDARI Camp BO_S076 G.S.S.S.S 6,588 23,109 3.5 28 BORNO<	17	BORNO	MAIDUGURI M.	LAMISULA/JABBA MARI	Camp	BO_\$057	CAN CENTER	178	359	2.0
20 BORNO MAIDUGURI M. MAISANDARI Camp BO_S006 WOMEN TEACHERS COLLEGE 892 3,382 3.8 21 BORNO MAIDUGURI M. MAISANDARI Camp BO_S007 GOVT. GIRLS COLLEGE 634 2,905 4.6 23 BORNO MAIDUGURI M. MAISANDARI Camp BO_S008 GOVT. COLLEGE CAMP 1,572 5,328 3.4 23 BORNO MAIDUGURI M. MAISANDARI Camp BO_S009 NYSC CAMP 1,205 3,952 3.3 24 BORNO MAIDUGURI M. MAISANDARI Camp BO_S011 YERWA GG CAMP 2,156 9,977 4.6 25 BORNO MAIDUGURI M. MAISANDARI Camp BO_S052 KAWAR MAILA CAMP 2,446 9,275 3.8 26 BORNO MAIDUGURI M. MAISANDARI Camp BO_S052 KAWAR MAILA CAMP 243 1,031 4.2 28 BORNO MONGUNO Camp BO_S076 G.S.S.S 6,588 23,109 3.5 29 BORNO M	18	BORNO	MAIDUGURI M.	MAFONI	Camp	BO_\$013	MOGGOLIS	969	2,112	2.2
21 21 22 23BORNOMAIDUGURI M. MAISANDARICampBO_S007GOVT. GIRLS COLLEGE6342,9054.622 24 24 25BORNOMAIDUGURI M. MAISANDARICampBO_S008GOVT. COLLEGE CAMP1,5725,3283.324 24 25BORNOMAIDUGURI M. MAISANDARICampBO_S009NYSC CAMP1,2053,9523.324 25BORNOMAIDUGURI M. MAISANDARICampBO_S011YERWA GG CAMP2,1569,9774.625 26BORNOMAIDUGURI M. MAISANDARICampBO_S031ARABIC TEACHERS COLLEGE1,6916,6033.926 26 27BORNOMAIDUGURI M. MAISANDARICampBO_S075BAKASI CAMP 22,4469,2753.827 27 27 27BORNOMAIDUGURI M. MAISANDARICampBO_S076G.S.S.S6,58823,1093.528 28 29BORNOMONGUNOMONGUNOCampBO_S077G.D.S.S CAMP8293,0233.629 29 20 20BORNOMONGUNOCampBO_S077G.D.S.S CAMP2,3287,6153.330 <b< td=""><td>19</td><td>BORNO</td><td>MAIDUGURI M.</td><td>MAISANDARI</td><td>Camp</td><td>BO_\$005</td><td>ARABIC TEACHERS COLLEGE</td><td>1,058</td><td>3,570</td><td>3.4</td></b<>	19	BORNO	MAIDUGURI M.	MAISANDARI	Camp	BO_\$005	ARABIC TEACHERS COLLEGE	1,058	3,570	3.4
22 BORNO MAIDUGURI M. MAISANDARI Camp BO_S008 GOVT. COLLEGE CAMP 1,572 5,328 3.4 23 BORNO MAIDUGURI M. MAISANDARI Camp BO_S009 NYSC CAMP 1,205 3,952 3.3 24 BORNO MAIDUGURI M. MAISANDARI Camp BO_S011 YERWA GG CAMP 2,156 9,977 4.6 25 BORNO MAIDUGURI M. MAISANDARI Camp BO_S031 ARABIC TEACHERS COLLEGE 1,691 6,603 3.9 26 BORNO MAIDUGURI M. MAISANDARI Camp BO_S075 BAKASI CAMP 2 2,446 9,275 3.8 27 BORNO MAIDUGURI M. SHEHURI NORTH Camp BO_S076 G.S.S.S. 6,588 23,109 3.5 29 BORNO MONGUNO Camp BO_S077 G.S.S. CAMP 2.92 3,023 3.6 30 BORNO MONGUNO Camp BO_S078 WATER BOARD IDP CAMP 2,328 7,615 3.3 31 BORNO MONGUNO	20	BORNO	MAIDUGURI M.	MAISANDARI	Camp	BO_\$006	WOMEN TEACHERS COLLEGE	892	3,382	3.8
23 BORNO MAIDUGURI M. MAISANDARI Camp BO_S009 NYSC CAMP 1,205 3,952 3.3 24 BORNO MAIDUGURI M. MAISANDARI Camp BO_S011 YERWA GG CAMP 2,156 9,977 4.6 25 BORNO MAIDUGURI M. MAISANDARI Camp BO_S031 ARABIC TEACHERS COLLEGE 1,691 6,603 3.9 26 BORNO MAIDUGURI M. MAISANDARI Camp BO_S075 BAKASI CAMP 2 2,446 9,275 3.8 27 BORNO MAIDUGURI M. SHEHURI NORTH Camp BO_S076 G.S.S.S. 6,588 23,109 3.5 28 BORNO MONGUNO MONGUNO Camp BO_S076 G.S.S.S. 6,588 23,109 3.5 29 BORNO MONGUNO MONGUNO Camp BO_S077 G.D.S. CAMP 2,328 7,615 3.3 31 BORNO MONGUNO Camp BO_S079 NGURNO IDP CAMP 2,328 7,615 3.3 32 BORNO	21	BORNO	MAIDUGURI M.	MAISANDARI	Camp	BO_\$007	GOVT. GIRLS COLLEGE	634	2,905	4.6
24 BORNO MAIDUGURI M. MAISANDARI Camp BO_S011 YERWA GG CAMP 2,156 9,977 4.6 25 BORNO MAIDUGURI M. MAISANDARI Camp BO_S031 ARABIC TEACHERS COLLEGE 1,691 6,603 3.9 26 BORNO MAIDUGURI M. MAISANDARI Camp BO_S075 BAKASI CAMP 2 2,446 9,275 3.8 27 BORNO MAIDUGURI M. SHEHURI NORTH Camp BO_S076 G.S.S.S 6,588 23,109 3.5 28 BORNO MONGUNO MONGUNO Camp BO_S076 G.S.S. CAMP 829 3,023 3.6 30 BORNO MONGUNO MONGUNO Camp BO_S077 G.D.S.S CAMP 2,328 7,615 3.3 31 BORNO MONGUNO MONGUNO Camp BO_S079 NGURNO IDP CAMP 1,472 4,606 3.1 32 BORNO MONGUNO MONGUNO Camp BO_S079 NGURNO IDP CAMP 1,472 4,606 3.1	22	BORNO	MAIDUGURI M.	MAISANDARI	Camp	BO_S008	GOVT. COLLEGE CAMP	1,572	5,328	3.4
25 BORNO MAIDUGURI M. MAISANDARI Camp BO_S031 ARABIC TEACHERS COLLEGE 1,691 6,603 3.9 26 BORNO MAIDUGURI M. MAISANDARI Camp BO_S075 BAKASI CAMP 2 2,446 9,275 3.8 27 BORNO MAIDUGURI M. SHEHURI NORTH Camp BO_S052 KAWAR MAILA CAMP 243 1,031 4.2 28 BORNO MONGUNO MONGUNO Camp BO_S076 G.S.S.S. 6,588 23,109 3.5 29 BORNO MONGUNO MONGUNO Camp BO_S077 G.D.S.S CAMP 829 3,023 3.6 30 BORNO MONGUNO MONGUNO Camp BO_S078 WATER BOARD IDP CAMP 2,328 7,615 3.3 31 BORNO MONGUNO MONGUNO Camp BO_S079 NGURNO IDP CAMP 1,472 4,606 3.1 32 BORNO MONGUNO MONGUNO Camp BO_S081 CENTRAL PRI SCH IDP CAMP 1,753 6,521 3.7 <td>23</td> <td>BORNO</td> <td>MAIDUGURI M.</td> <td>MAISANDARI</td> <td>Camp</td> <td>BO_\$009</td> <td>NYSC CAMP</td> <td>1,205</td> <td>3,952</td> <td>3.3</td>	23	BORNO	MAIDUGURI M.	MAISANDARI	Camp	BO_\$009	NYSC CAMP	1,205	3,952	3.3
26 BORNO MAIDUGURI M. MAISANDARI Camp BO_S075 BAKASI CAMP 2 2,446 9,275 3.8 27 BORNO MAIDUGURI M. SHEHURI NORTH Camp BO_S052 KAWAR MAILA CAMP 243 1,031 4.2 28 BORNO MONGUNO MONGUNO Camp BO_S076 G.S.S.S.S 6,588 23,109 3.5 29 BORNO MONGUNO MONGUNO Camp BO_S077 G.D.S.S CAMP 829 3,023 3.6 30 BORNO MONGUNO MONGUNO Camp BO_S079 NGURNO IDP CAMP 2,328 7,615 3.3 31 BORNO MONGUNO MONGUNO Camp BO_S079 NGURNO IDP CAMP 1,472 4,606 3.1 32 BORNO MONGUNO MONGUNO Camp BO_S080 KUYA IDP CAMP 1,753 6,521 3.7 33 BORNO MONGUNO MONGUNO Camp BO_S081 CENTRAL PRI SCH IDP CAMP 1,72 588 3.4 </td <td>24</td> <td>BORNO</td> <td>MAIDUGURI M.</td> <td>MAISANDARI</td> <td>Camp</td> <td>BO_S011</td> <td>YERWA GG CAMP</td> <td>2,156</td> <td>9,977</td> <td>4.6</td>	24	BORNO	MAIDUGURI M.	MAISANDARI	Camp	BO_S011	YERWA GG CAMP	2,156	9,977	4.6
27BORNOMAIDUGURI M. SHEHURI NORTHCampBO_S052KAWAR MAILA CAMP2431,0314.228BORNOMONGUNOMONGUNOCampBO_S076G.S.S.S.6,58823,1093.529BORNOMONGUNOMONGUNOCampBO_S077G.D.S.S CAMP8293,0233.630BORNOMONGUNOMONGUNOCampBO_S078WATER BOARD IDP CAMP2,3287,6153.331BORNOMONGUNOMONGUNOCampBO_S079NGURNO IDP CAMP1,4724,6063.132BORNOMONGUNOMONGUNOCampBO_S080KUYA IDP CAMP1,7536,5213.733BORNOMONGUNOMONGUNOCampBO_S081CENTRAL PRI SCH IDP CAMP1725883.434BORNOMONGUNOCampBO_S076NGALA CAMP5,51020,6253.735BORNONGALANGALACampBO_S078GAJIRAM8193,6394.438YOBEDAMATURUKUKARETA/WARSALACampYB_S003KUKARETA PRI. SCHOOL1,0004,6104.6	25	BORNO	MAIDUGURI M.	MAISANDARI	Camp	BO_\$031	ARABIC TEACHERS COLLEGE	1,691	6,603	3.9
28 BORNO MONGUNO MONGUNO Camp BO_S076 G.S.S.S. 6,588 23,109 3.5 29 BORNO MONGUNO MONGUNO Camp BO_S077 G.D.S.S CAMP 829 3,023 3.6 30 BORNO MONGUNO MONGUNO Camp BO_S078 WATER BOARD IDP CAMP 2,328 7,615 3.3 31 BORNO MONGUNO MONGUNO Camp BO_S079 NGURNO IDP CAMP 1,472 4,606 3.1 32 BORNO MONGUNO MONGUNO Camp BO_S080 KUYA IDP CAMP 1,753 6,521 3.7 33 BORNO MONGUNO MONGUNO Camp BO_S081 CENTRAL PRI SCH IDP CAMP 1,753 6,521 3.7 34 BORNO MONGUNO MONGUNO Camp BO_S082 NRC IDP CAMP 1,753 6,521 3.7 35 BORNO MONGUNO MONGUNO Camp BO_S082 NRC IDP CAMP 1,75 5,510 <	26	BORNO	MAIDUGURI M.	MAISANDARI	Camp	BO_\$075	BAKASI CAMP 2	2,446	9,275	3.8
29 BORNO MONGUNO MONGUNO Camp BO_S077 G.D.S.S CAMP 829 3,023 3.6 30 BORNO MONGUNO MONGUNO Camp BO_S078 WATER BOARD IDP CAMP 2,328 7,615 3.3 31 BORNO MONGUNO MONGUNO Camp BO_S079 NGURNO IDP CAMP 1,472 4,606 3.1 32 BORNO MONGUNO MONGUNO Camp BO_S080 KUYA IDP CAMP 1,753 6,521 3.7 33 BORNO MONGUNO MONGUNO Camp BO_S081 CENTRAL PRI SCH IDP CAMP 1,753 6,521 3.7 34 BORNO MONGUNO MONGUNO Camp BO_S081 CENTRAL PRI SCH IDP CAMP 1,72 588 3.4 34 BORNO MONGUNO MONGUNO Camp BO_S082 NRC IDP CAMP 1,72 588 3.4 35 BORNO MONGUNO MONGUNO Camp BO_S076 NGALA CAMP 5,510 20,625	27	BORNO	MAIDUGURI M.	SHEHURI NORTH	Camp	BO_\$052	KAWAR MAILA CAMP	243	1,031	4.2
30BORNOMONGUNOCampBO_S078WATER BOARD IDP CAMP2,3287,6153.331BORNOMONGUNOMONGUNOCampBO_S079NGURNO IDP CAMP1,4724,6063.132BORNOMONGUNOMONGUNOCampBO_S080KUYA IDP CAMP1,7536,5213.733BORNOMONGUNOMONGUNOCampBO_S081CENTRAL PRI SCH IDP CAMP1725883.434BORNOMONGUNOMONGUNOCampBO_S082NRC IDP CAMP1725883.434BORNOMONGUNOMONGUNOCampBO_S082NRC IDP CAMP8242,9993.635BORNONGALANGALACampBO_S076NGALA CAMP5,51020,6253.736BORNONGANZAIGAJIRAMCampBO_S078GAJIRAM8193,6394.437BORNONGANZAIJIGALTACampBO_S077GAZARWA CAMP6722,7784.138YOBEDAMATURUKUKARETA/WARSALACampYB_S003KUKARETA PRI. SCHOOL1,0004,6104.6	28	BORNO	MONGUNO	MONGUNO	Camp	BO_\$076	G.S.S.S.S	6,588	23,109	3.5
31BORNOMONGUNOMONGUNOCampBO_S079NGURNO IDP CAMP1,4724,6063.132BORNOMONGUNOMONGUNOCampBO_S080KUYA IDP CAMP1,7536,5213.733BORNOMONGUNOMONGUNOCampBO_S081CENTRAL PRI SCH IDP CAMP1725883.444BORNOMONGUNOCampBO_S082NRC IDP CAMP8242,9993.655BORNONGALANGALACampBO_S076NGALA CAMP5,51020,6253.736BORNONGANZAIGAJIRAMCampBO_S078GAJIRAM8193,6394.437BORNONGANZAIJIGALTACampBO_S077GAZARWA CAMP6722,7784.138YOBEDAMATURUKUKARETA/WARSALACampYB_S003KUKARETA PRI. SCHOOL1,0004,6104.6	29	BORNO	MONGUNO	MONGUNO	Camp	BO_\$077	G.D.S.S CAMP	829	3,023	3.6
32BORNOMONGUNOMONGUNOCampBO_S080KUYA IDP CAMP1,7536,5213.733BORNOMONGUNOMONGUNOCampBO_S081CENTRAL PRI SCH IDP CAMP1725883.434BORNOMONGUNOMONGUNOCampBO_S082NRC IDP CAMP8242,9993.635BORNONGALANGALACampBO_S076NGALA CAMP5,51020,6253.736BORNONGANZAIGAJIRAMCampBO_S078GAJIRAM8193,6394.437BORNONGANZAIJIGALTACampBO_S077GAZARWA CAMP6722,7784.138YOBEDAMATURUKUKARETA/WARSALACampYB_S003KUKARETA PRI. SCHOOL1,0004,6104.6	30	BORNO	MONGUNO	MONGUNO	Camp	BO_\$078	WATER BOARD IDP CAMP	2,328	7,615	3.3
33BORNOMONGUNOMONGUNOCampBO_S081CENTRAL PRI SCH IDP CAMP1725883.434BORNOMONGUNOMONGUNOCampBO_S082NRC IDP CAMP8242,9993.635BORNONGALANGALACampBO_S076NGALA CAMP5,51020,6253.736BORNONGANZAIGAJIRAMCampBO_S078GAJIRAM8193,6394.437BORNONGANZAIJIGALTACampBO_S077GAZARWA CAMP6722,7784.138YOBEDAMATURUKUKARETA/WARSALACampYB_S003KUKARETA PRI. SCHOOL1,0004,6104.6	31	BORNO	MONGUNO	MONGUNO	Camp	BO_\$079	NGURNO IDP CAMP	1,472	4,606	3.1
34 BORNO MONGUNO MONGUNO Camp BO_S082 NRC IDP CAMP 824 2,999 3.6 35 BORNO NGALA NGALA Camp BO_S076 NGALA CAMP 5,510 20,625 3.7 36 BORNO NGANZAI GAJIRAM Camp BO_S078 GAJIRAM 819 3,639 4.4 37 BORNO NGANZAI JIGALTA Camp BO_S077 GAZARWA CAMP 672 2,778 4.1 38 YOBE DAMATURU KUKARETA/WARSALA Camp YB_S003 KUKARETA PRI. SCHOOL 1,000 4,610 4.6	32	BORNO	MONGUNO	MONGUNO	Camp	BO_\$080	KUYA IDP CAMP	1,753	6,521	3.7
35 BORNO NGALA NGALA Camp BO_S076 NGALA CAMP 5,510 20,625 3.7 36 BORNO NGANZAI GAJIRAM Camp BO_S078 GAJIRAM 819 3,639 4.4 37 BORNO NGANZAI JIGALTA Camp BO_S077 GAZARWA CAMP 672 2,778 4.1 38 YOBE DAMATURU KUKARETA/WARSALA Camp YB_S003 KUKARETA PRI. SCHOOL 1,000 4,610 4.6			MONGUNO	MONGUNO	Camp	BO_\$081	CENTRAL PRI SCH IDP CAMP	172	588	3.4
36 BORNO NGANZAI GAJIRAM Camp BO_S078 GAJIRAM 819 3,639 4.4 37 BORNO NGANZAI JIGALTA Camp BO_S077 GAZARWA CAMP 672 2,778 4.1 38 YOBE DAMATURU KUKARETA/WARSALA Camp YB_S003 KUKARETA PRI. SCHOOL 1,000 4,610 4.6	34	BORNO	MONGUNO	MONGUNO	Camp	BO_\$082	NRC IDP CAMP	824	2,999	3.6
37 BORNO NGANZAI JIGALTA Camp BO_S077 GAZARWA CAMP 672 2,778 4.1 38 YOBE DAMATURU KUKARETA/WARSALA Camp YB_S003 KUKARETA PRI. SCHOOL 1,000 4,610 4.6	35	BORNO	NGALA	NGALA	Camp	BO_\$076	NGALA CAMP	5,510	20,625	3.7
38 YOBE DAMATURU KUKARETA/WARSALA Camp YB_S003 KUKARETA PRI. SCHOOL 1,000 4,610 4.61	36	BORNO	NGANZAI	GAJIRAM	Camp	BO_\$078	GAJIRAM	819	3,639	4.4
			NGANZAI	JIGALTA	Camp	BO_\$077	GAZARWA CAMP	672	2,778	4.1
58.355 203.259 3.5	38	YOBE	DAMATURU	KUKARETA/WARSALA	Camp	YB_\$003	KUKARETA PRI. SCHOOL	1,000	4,610	4.6
								58,355	203,259	3.5

*The exhaustive list of all locations where biometric registration took place with the detailed information about the individuals is available upon request.

Figure 14: List of registered camps

DTM Nigeria - Biometric Registration Report (February, 2017)



Methodology

1. People to be registered in the site (camp or host community) are identified by IOM staff and given a token.



3. IOM staff fingerprint and photograph household members.







4. The Head of Household receives a registration card with a barcode and serial number for efficient future reference.



To request for biometric registration to be conducted in a particular location or if you wish to access the data collected through this exercise, please contact:

Henry KWENIN, DTM Project Officer, IOM hkwenin@iom.int +234 9038852524

Dominique VAGERY, DTM Information Management & Database Officer mvagery@iom.int +234 8175409642









http://www.nigeria.iom.int/dtm