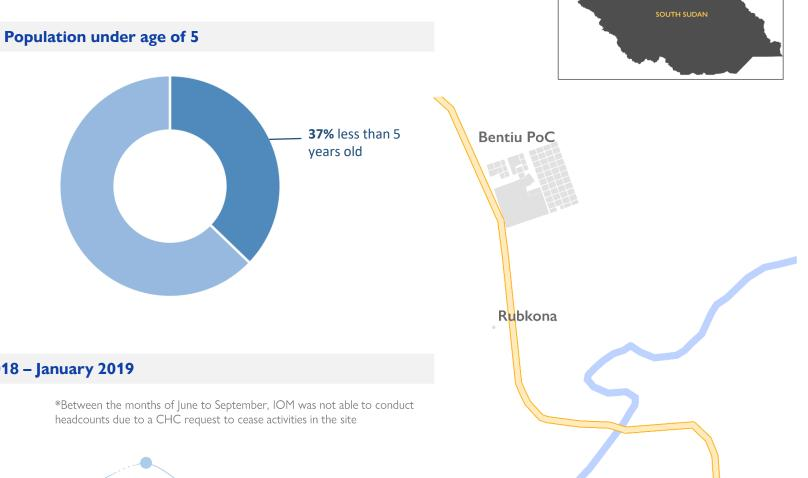


HEADCOUNT Bentiu PoC Data collection 29-31 January 2018

The Bentiu Protection of Civilian (PoC) site was established in December 2013. As of January 2019, 160,746 beneficiaries remain registered in the site. However, recognizing that there have been significant population changes since the last biometric registration, IOM-DTM conducts monthly headcounts to monitor changing dynamics and displacement trends.

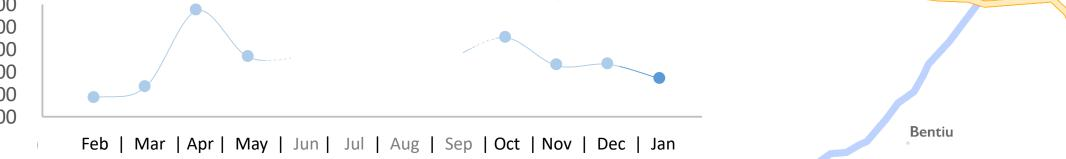
As per the January 2019 headcount, the population stands at 113,695 individuals (18,063 households).

Children under the age of five constitute over a third of the PoC site population. Overall, 54 per cent of the population are men and boys and 46 per cent are women and girls – among under five year olds boys account for 19 per cent.



Monthly head-count trend in Bentiu PoC, February 2018 – January 2019

117,000 116,000 115,000 114,000 113,000 112,000



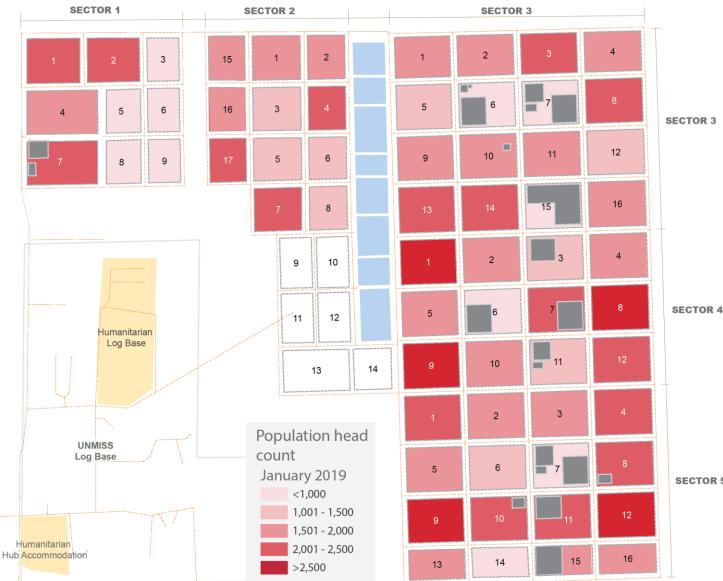
Rubicona Bentiu SOUTH SUDAN

Yoynyang



HEADCOUNT Bentiu PoC

Data collection 29-31 January 2018



The most highly populated blocks in Sector 1 are Block 1, 2 and 7, each with over 2.000 individuals. In Sector 2. Block 7 & 17 feature the highest population with 2,280 and 2,078 individuals respectively. The highest numbers of individuals in Sector 3 are found in Block 8 (2,423 ind.), Block 13 and 14 (with just over 2,000 ind. each). Sector 4 Block 1 hosts over 3,000 individuals. Sector 5 Block 12 and 9 feature the highest population with 2,832 and 5,513 respectively.





For further information, contact southsudandtm@iom.int & visit https://displacement.iom.int/south-sudan.

SECTOR 5

DTM IS SUPPORTED BY





Swiss Agency for Development From the People of Japan and Cooperation SDC