# **QUARTERLY FLOW MONITORING OF AFGHAN RETURNEES**

DATA COLLECTION PERIOD: JANUARY - MARCH 2024

# **OVERVIEW**

The International Organization for Migration (IOM) in Pakistan collects data on the outflows of Afghans at the Torkham (Khyber Pakhtunkhwa), Badini, Bahramcha and Chaman (Balochistan) border crossing points (BCPs) to better understand the movements of Afghans returning to Afghanistan. The data presented below is harmonised with those from the United Nations High Commissioner for Refugees (UNHCR), who also cover Ghulam Khan (Khyber Pakhtunkhwa).

On 26 September 2023, the Ministry of Interior in Pakistan announced its decision to enact its "Illegal Foreigners' Repatriation Plan (IFRP)". Since 1 January 2024, IOM identified 54,227 returns at the five BCPs. Cumulatively, from 15 September 2023, 545,118 individuals have returned to Afghanistan. Ten per cent (54,227 individuals) of this total have returned between January and March 2024.

# **KEY FINDINGS**

During this reporting period, 53,291 Afghan nationals returned to Afghanistan, including 33,593 (63%) through the Torkham BCP, 13,208 (25%) through the Chaman BCP, 6,171 (11%) through the Ghulam Khan BCP, 319 (1%) through the Badini BCP, while no Afghan nationals returned through the Bahramcha BCP. In addition, border authorities deported 936 individuals due to a lack of valid documentation.

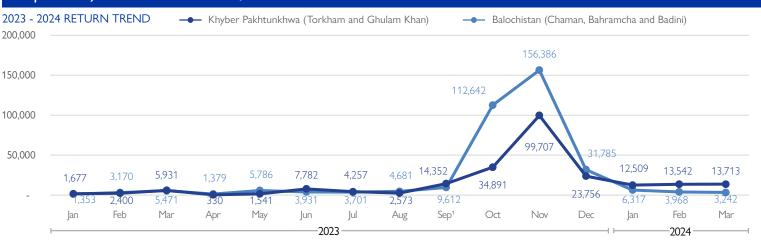
MIGRATION

GLOBAL DATA INSTITUTE DISPLACEMENT

TRACKING MATRIX

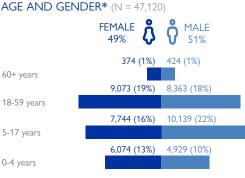
- Between January and March 2024, DTM teams have observed an 88 per cent decrease in returns as compared to the previous quarterly report (October - December 2023).
- In terms of reasons for outflows, during the current reporting period, 75 per cent of the surveyed returnee families indicated they are moving back to Afghanistan due to fear of arrest.
- During the reporting period, two per cent of the overall flow could be considered vulnerable persons.

# AFGHAN NATIONALS RETURNED TO AFGHANISTAN **BETWEEN JANUARY AND MARCH 2024**



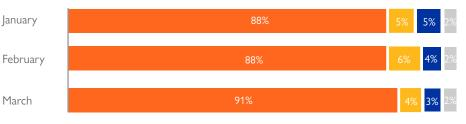
# DOCUMENTATION TYPE (N = 53,291)

Ť	Undocumented	89%			
<b>†</b> ₽	Facilitated return	5%			
Ť₽	PoR holder	4%			
<b>↑</b> ₽	ACC holder	2%			

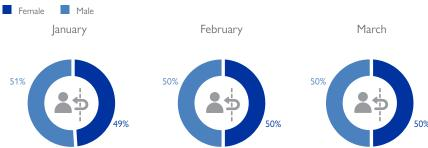


TYPE OF VULNERABILITY\* (N = 47.120)

# DOCUMENTATION TYPE BY MONTH (N = 53,291)



# GENDER BY MONTH\* (N = 47,120)



# TYPE OF VULNERABILITY BY MONTH\* (N = 47,120)

#### January 36% 27% February 43% 29% 30% March

roportion of the total nu vulnerable persons

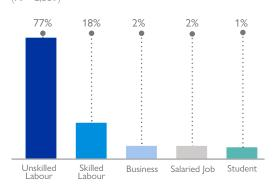


An asterisk means the visual only applies to ACC holders and undocumented Afghans returning through Torkham, Badini, Bahramcha and Chaman, excluding deportees and data collected by UNHCR As of 15 September 2023, IOM and UNHCR have harmonized their flow monitoring data, therefore, data prior to 15 September 2023 does not include PoR holders

# FLOW MONITORING OF AFGHAN RETURNEES DATA COLLECTION PERIOD: JANUARY – MARCH 2024



PRIMARY SOURCE OF INCOME IN PAKISTAN\* (N = 2,339)



# REASONS FOR LEAVING PAKISTAN (TOP 5)\*

(Multiple answers, N = 2,339, can exceed 100%)

Ť	Fear of arrest	75%
	No employment	13%
	Communal pressure to return	10%
<b>%</b> →	Forced repatriation	7%
	Financial debt	5%

### REASONS FOR CHOOSING FINAL DESTINATION

(TOP 5)\* (Multiple answers, N = 2,339, can exceed 100%)

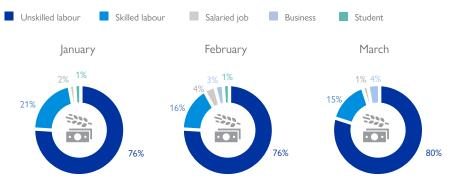
ij	Family reunion	76%
R	Family member deported	8%
	Returning to own house	5%
	Improvement in security	2%
*>>>	Business/trade reason	1%

# (Multiple answers, N = 2,339, can exceed 100%)

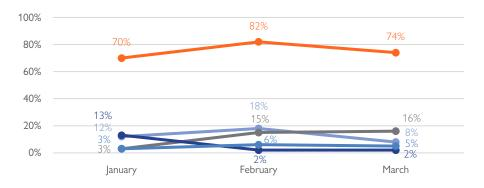
FORESEEN CHALLENGES IN AFGHANISTAN (TOP 8)\*

Income opportunities	84%
Arrange for shelter	75%
Resettle in a new city	68%
Arrange for livelihoods	52%

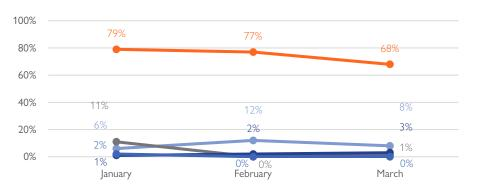
#### PRIMARY SOURCE OF INCOME IN PAKISTAN BY MONTH\* (N = 2,339)



### MONTHLY TREND\*



### MONTHLY TREND\*

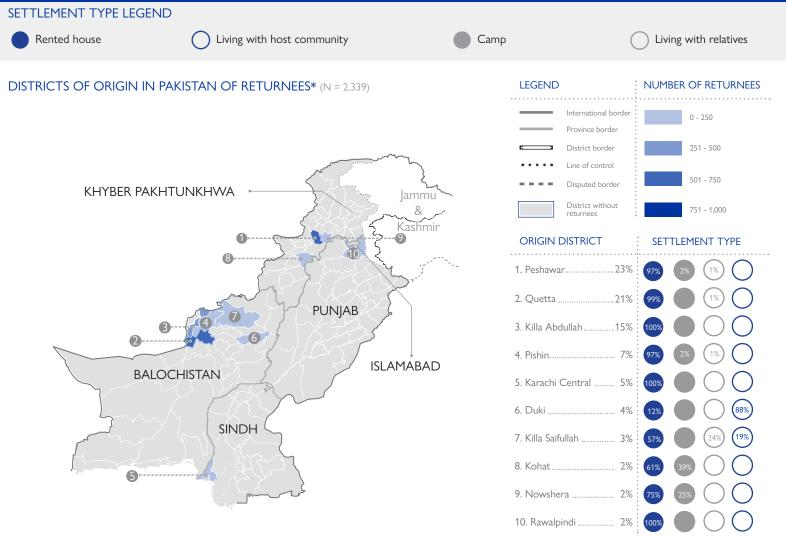


Education	26%
Availability of medicine and health facilities	24%
Adverse weather conditions	15%
Availability of clean drinking water	8%

### DTM PAKISTAN

# FLOW MONITORING OF AFGHAN RETURNEES DATA COLLECTION PERIOD: JANUARY – MARCH 2024



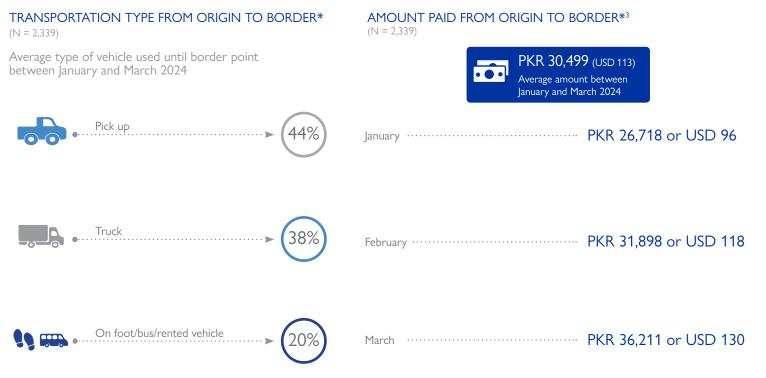


#### Note:

This map and the following legend focus on the top 5 districts of origin in Pakistan during the reporting period of January to March 2024.

#### Disclaimer:

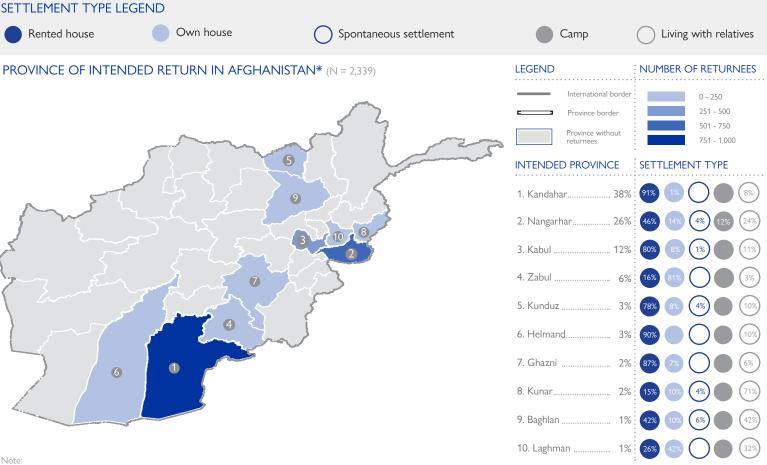
Dotted line represents approximately the line of control in Jammu and Kashmir agreed upon by India and Pakistan. The final status of Jammu and Kashmir has not yet been agreed upon by the parties. The designations employed and the presentation of material on this map do not imply the expression of any opinion whatsoever on the part of IOM or United Nations concerning the legal status of any country, territory, city or area or of its authorities, or concerning the delimitation of its frontiers or boundaries.



\* An asterisk means the visual only applies to ACC holders and undocumented Afghans returning through Torkham, Badini, Bahramcha and Chaman, excluding deportees and data collected by UNHCR. <sup>3</sup> Data was originally collected in Pakistani Rupee (PKR). Exchange rates are PKR 278.021 to USD 1 according to the UN Operational Rates of Exchange on 1 April 2024.

### DTM PAKISTAN

# FLOW MONITORING OF AFGHAN RETURNEES DATA COLLECTION PERIOD: JANUARY - MARCH 2024



This map and the following legend focus on the top 5 provinces of intended destination in Afghanistan only during the reporting period of January to March 2024 Disclaimer

The designations employed and the presentation of material throughout the report do not imply the expression of any opinion whatsoever on the part of IOM concerning the legal status of any country, territory, city or area, or of its authorities, or concerning its frontiers or boundaries.

# TRANSPORTATION TYPE FROM BORDER TO FINAL

#### AMOUNT PAID FROM BORDER TO FINAL DESTINATION\*4 (N = 2,339)

GLOBAL DATA INSTITUTE DISPLACEMENT

TRACKING MATRIX

DESTINATION\* (N = 2,339)

### PKR 34,138 (USD 123) Average type of vehicle used from border point to final Average amount between destination between January and March 2024 January and March 2024 Pick up January ..... PKR 28,809 or USD 104 Truck 40% February ...... PKR 38,352 or USD 138 On foot/bus/rented vehicle PKR 39,043 or USD 140 10' March An asterisk means the visual only applies to ACC holders and undocumented Afghans returning through Torkham, Badini, Bahramcha and Chaman, excluding deportees and data collected by UNHCR <sup>4</sup>Data was originally collected in Pakistani Rupee (PKR). Exchange rates are PKR 278.021 to USD 1 according to the UN Operational Rates of Exchange on 1 April 2024 Immigration, Refugees ITALIAN AGENCY Immigration, Réfugiés FOR DEVELOPMENT and Citizenship Canada et Citoyenneté Canada Canadä COOPERATION stry of Foreign Affairs

#### Contact: dtmpakistan@iom.int – https://dtm.iom.int/pakistan

Co-funded by the European Union Disclaimer: This document was produced with the financial assistance of Immigration, Refugees and Citizenship Canada (IRCC), The government of Canada, Ministry of Foreign Affairs of the Netherlands, the Gow of Population, Refugees and Migration (PRM) and the European Union. The views expressed herein can in no way be taken to reflect the official opinion of the aforementioned donors