
FLOW MONITORING: IN-/ OUTFLOWS OF MYANMAR NATIONALS TO AND FROM THAILAND



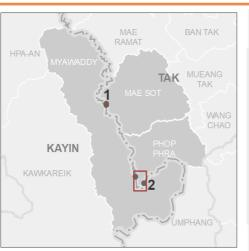
OVERVIEW | NOVEMBER 2018

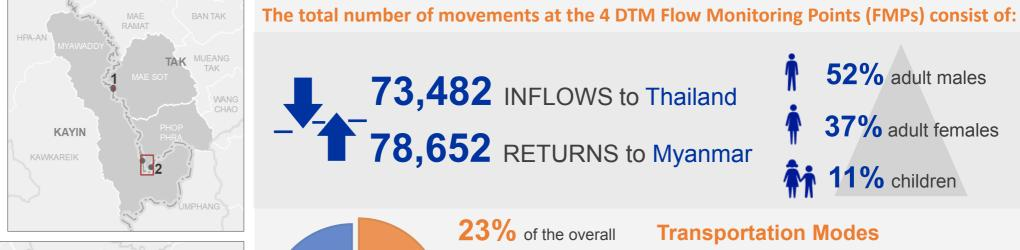


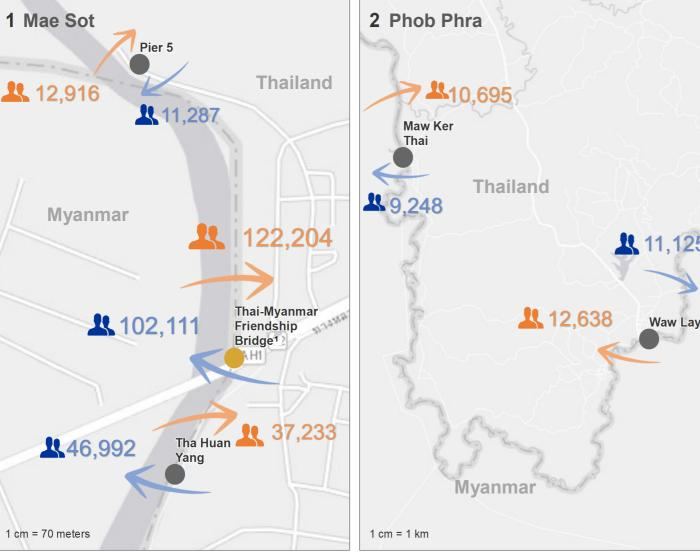
Overall movements tracked by IOM Flow Monitoring Points (FMPs) of Myanmar nationals between Thailand and Myanmar in Mae Sot and Phob Phra districts during November 2018











¹The data of the official crossing point (Friendship Bridge) was provided by the Immigration Bureau of Thailand in Tak Province

^{52%} adult males





^{*} The remaining 77% percent are believed to cross to Thailand for various other reasons, such as daily activities/tasks (i.e. selling goods, shopping, going to the market) or visiting friends/family

Monthly Trend of In-/and Outflows 130,000 122,204 120,000 113.766 110,455 107,669 106,453 110.000 103,468 102,111 103,316 100,000 92.789 97,145 86,193 86,275 85,140 90,000 88,965 78,652 76,796 79.203 80.000 67,589 76,303 73.696 65,413 70,000 73,482 67,266 65,142 60,000 June July September October November **August** Immigration Data (Inflow) —FMP-Data (Inflow) —Immigration Data (Outflow) —FMP-Data (Outflow)