## IOM LIBYA MIGRANT REPORT KEY FINDINGS

Round 38 • July - September 2021





**610,128** migrants in Libya



**US\$ 909** 

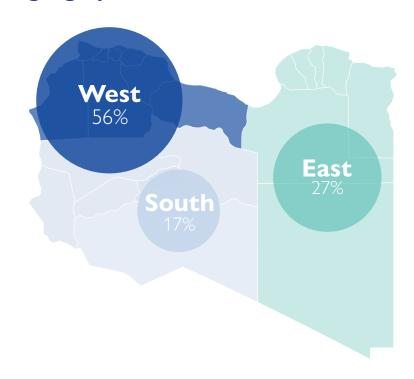
migration journey cost (average per person)



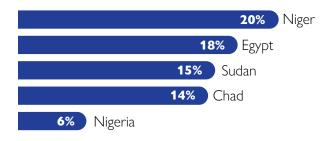
38%

of migrants reported that the remittances they send home are the primary source of income for their household

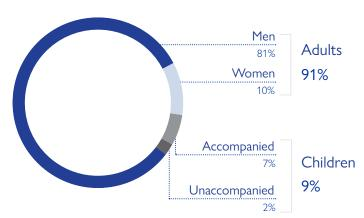
## Distribution of migrants per geographical areas



## **Top 5 nationalities**



## **Demographics**



Migrants were present in:

630

communities (muhallas)

(out of 667)

1,821

Interviews with key informants

100

municipalities (baladiyas)

(out of 100)

7,824

Interviews with migrants

(Flow Monitoring Surveys)

