



FORI PRIMARY SCHOOL

Site Profile





Site ID	BO_S001
Site Type	Collective Settlement/Centre
Site Classification	Spontaneous
Site Open Date	14-Sep-14
Admin 1	BORNO
Admin 2	JERE
Admin 3	BALE GALTIMARI
Latitude	11.799088
Longitude	13.177128

14 101 Round 18 Households (HH) Individuals 31 August 2017

DEMOGRAPHICS						
Age/Sex	<1 year	1-5 years	6-17 years	18-59 years	>60 years	Total
Male	3	11	14	15	3	46
Female	4	12	16	19	4	55
Total	7	23	30	34	7	101
VIII NERABI E GROUPS						

VULNERABLE GROUPS		
Pregnant Women	14	13.9%
Breastfeeding Mothers	7	6.9%
Persons with Physical Disabilities	0	0.0%
Persons with Mental Disabilities	0	0.0%
Single Female Headed Households	38	37.6%
Single Male Headed Households	46	45.5%
Older Persons	7	6.9%
То	tal 112	110.9%

М			

Place of Origin of Largest IDP Group Place of Origin of 2nd Largest IDP Group Area of intended return for Largest IDP Group Barriers to return home for Largest IDP Group **BORNO** BAMA KASUGULA **BORNO** BAMA KASUGULA

Place of origin

House damaged/destroyed

SITE MANAGEMENT AGENCY (SMA)

Type of SMA None Agency Name NULL NULL NULL SMA Contact Name Phone Number

SERVICES

% families living outside (no shelter)	None	Most needed NFIs
% families living in emergency shelter	None	% HHs with mosquito nets
% families living in makeshift shelter	None	% HHs with access to safe cooking facilities
% families living indoors (solid walls)	× 750/	% HHs with access to electricity

HEALTH

Location of health facilities/services Access to health facility/services On-site (<3 km) Yes Health facilities/services provider Most prevalent health problems Malaria Government

On-site

<50%

Location of site's main water source On-site (<10 mn) Total number functioning toilets 0 Liters of water per person per day 10 - 15 ltr Separate male/female toilets No Main problems with drinking water Separate male/female bathing areas None No

FOOD

Frequency of food distribution Access to food Yes, on site Irregular Access to market Supplementary feeding for pregnant/lactant mothers? Yes Most common source for obtaining food Cash Supplementary feeding for children? Yes

PROTECTION

Security provided on-site GBV referral mechanism in place No Yes Number of women friendly spaces Main security provider 0 Local Authorities Most common type of security incident None Number of child friendly spaces 0 Most common type of GBV incident None Most reported problem in receiving support None

LIVELIHOOD

Number of families with source of income

Access to income generating activities

0

Yes

EDUCATION Location of nearest education facility

Main source for obtaining information Friends, neighbors and family Main topic of information requested Distribution

COMMUNICATION

% children going to school



MADINATU CAMP

Site Profile





Site ID	BO_S003
Site Type	Camp
Site Classification	Spontaneous
Site Open Date	1-Jan-14
Admin 1	BORNO
Admin 2	JERE
Admin 3	OLD MAIDUGURI
Latitude	11.877220
Longitude	13.180500

 911
 5103
 Round 18

 Households (HH)
 Individuals
 31 August 2017

DEMOGRAPHICS						
Age/Sex	<1 year	1-5 years	6-17 years	18-59 years	>60 years	Total
Male	110	413	734	895	85	2,237
Female	237	572	885	1,044	128	2,866
Total	347	985	1,619	1,939	213	5,103

VULNERABLE GROUPS		
Pregnant Women	79	1.5%
Breastfeeding Mothers	350	6.9%
Persons with Physical Disabilities	45	0.9%
Persons with Mental Disabilities	0	0.0%
Single Female Headed Households	60	1.2%
Single Male Headed Households	28	0.5%
Older Persons	213	4.2%
Tota	775	15.2%

MOBILITY			
Place of Origin of Largest IDP Group	BORNO	KUKAWA	BAGA
Place of Origin of 2nd Largest IDP Group	BORNO	MARTE	KIRENOWA
Area of intended return for Largest IDP Group	Place of origin		
Parriers to return home for Largest IDD Croup	Lack of safety		

Barriers to return nome for Largest IDP Group						
SITE MANAGEMENT AGENCY (SMA)						
Type of SMA Gove	ernment	Agency Name		NEMA		
SMA Contact Name	EMA	Phone Number		806957243	33	
SERVICES						
SHELTER						
% families living outside (no shelter)	None	Most needed NFIs		ВІ	ankets/Mats	
% families living in emergency shelter	<75%	% HHs with mosquito nets			<50%	
% families living in makeshift shelter	<50%	% HHs with access to safe cooking	facilities		>75%	
% families living indoors (solid walls)	None	% HHs with access to electricity			None	
HEALTH						
Location of health facilities/services	On-site (<3 km)	Access to health facility/services	Yes			
Health facilities/services provider	INGO	Most prevalent health problems	Fever			
WASH						
Location of site's main water source	On-site (<10 mn)	Total number functioning toilets		18		
Liters of water per person per day	>15 ltr	Separate male/female toilets	Separate male/female toilets			
Main problems with drinking water	None	Separate male/female bathing areas	3	No		
FOOD						
Access to food	Yes, on site	Frequency of food distribution		Irregular		
Access to market	Yes	Supplementary feeding for pregnant	/lactant mothers?	Yes		
Most common source for obtaining food	Cash	Supplementary feeding for children?		Yes		
PROTECTION						
Security provided on-site	Yes	GBV referral mechanism in place		No		
Main security provider	Self organized	Number of women friendly spaces	Number of women friendly spaces			
Most common type of security incident	None	Number of child friendly spaces		0		
Most common type of GBV incident	None	Most reported problem in receiving	support		None	
EDUCATION		LIVELIHOOD				
Location of nearest education facility	On-site	Number of families with source of in	Number of families with source of income			

% children going to school	<75%	Access to income generating activities	Yes
COMMUNICATION			
Main source for obtaining information	Friends, neighbors and family	Main topic of information requested	Other relief assistance





BALE GALTIMARI PRI SCHOOL

Site Profile

DTM



	NO. Jens NO. 3-221	
neigen	Jere A The Control of	
Site ID	BO_S004	
Site Type	Camp	

Spontaneous

1-Sep-14 BORNO

JERE

BALE GALTIMARI

11.803538

13.165182

63 452

Round 18

Households (HH)

Individuals

31 August 2017

DEMOGRA	AFTIICO							
Age/Sex	<1 year	1-5 years	6-17 years	18-59 years	>60 years	Total		
Male	18	41	60	84	4	207		
Female	26	34	81	85	19	245		
Total	44	75	141	169	23	452		
VULNERABLE GROUPS								

VULNERABLE GROUPS		
Pregnant Women	8	1.8%
Breastfeeding Mothers	4	0.9%
Persons with Physical Disabilities	2	0.4%
Persons with Mental Disabilities	0	0.0%
Single Female Headed Households	11	2.4%
Single Male Headed Households	0	0.0%
Older Persons	23	5.1%
То	tal 48	10.6%

Longitude
MOBILITY

Site Classification

Site Open Date

Admin 1

Admin 2

Admin 3 Latitude

Place of Origin of Largest IDP Group Place of Origin of 2nd Largest IDP Group Area of intended return for Largest IDP Group Barriers to return home for Largest IDP Group **BORNO** BAMA KASUGULA **BORNO** KONDUGA KONDUGA

Place of origin

Lack of safety

SITE MANAGEMENT AGENCY (SMA)

Type of SMA INGO Agency Name IOM SMA Contact Name IOM Phone Number N/A

SERVICES

SH	EI	т	E	D
311			_	

% families living outside (no shelter)	None	Most needed NFIs	Mosquito nets
% families living in emergency shelter	None	% HHs with mosquito nets	<50%
% families living in makeshift shelter	None	% HHs with access to safe cooking facilities	<50%
% families living indoors (solid walls)	>75%	% HHs with access to electricity	None

HEALTH

Location of health facilities/services Access to health facility/services On-site (<3 km) Yes Health facilities/services provider Most prevalent health problems Malaria Government

WASH

Location of site's main water source On-site (<10 mn) Total number functioning toilets 0 Liters of water per person per day 5 - 10 ltr Separate male/female toilets No Main problems with drinking water Separate male/female bathing areas None No

FOOD

Frequency of food distribution Access to food Yes, on site Irregular Access to market Yes Supplementary feeding for pregnant/lactant mothers? Yes Most common source for obtaining food Supplementary feeding for children? Yes Cash

PROTECTION

Security provided on-site GBV referral mechanism in place Yes Nο Number of women friendly spaces Main security provider 0 Self organized Most common type of security incident None Number of child friendly spaces 0 Most common type of GBV incident None Most reported problem in receiving support None

EDUCATION

LIVELIHOOD Location of nearest education facility On-site Number of families with source of income 0 % children going to school Access to income generating activities <25% Yes

COMMUNICATION

Main source for obtaining information Friends, neighbors and family Main topic of information requested Shelter



Tools and the second se

NYSC CAMP BORNO

Site Profile





Site ID	BO_S009
Site Type	Collective Settlement/Centre
Site Classification	Spontaneous
Site Open Date	NULL
Admin 1	BORNO
Admin 2	MAIDUGURI M. C.
Admin 3	MAISANDARI
Latitude	11.825700
Longitude	13.119420

1047	5466	Round 18
Households (HH)	Individuals	31 August 2017

DEMOGRAPHICS								
Age/Sex	<1 year	1-5 years	6-17 years	18-59 years	>60 years	Total		
Male	77	114	1,204	721	70	2,186		
Female	115	172	1,807	1,080	106	3,280		
Total	192	286	3,011	1,801	176	5,466		
VULNERABLE GROUPS								
Pregnant Women 126 2.3%								
Breastfeed	ling Mothers			257	4.7%			

VULNERABLE GROUPS		
Pregnant Women	126	2.3%
Breastfeeding Mothers	257	4.7%
Persons with Physical Disabilities	3	0.1%
Persons with Mental Disabilities	6	0.1%
Single Female Headed Households	323	5.9%
Single Male Headed Households	40	0.7%
Older Persons	176	3.2%
Total	931	17.0%

MOBILITY			
Place of Origin of Largest IDP Group	BORNO	BAMA	KASUGULA
Place of Origin of 2nd Largest IDP Group	BORNO	KONDUGA	KONDUGA
Area of intended return for Largest IDP Group	Place of origin		

Barriers to return home for Large	est IDP Group	Lack of s	afety					
SITE MANAGEMENT AGEN	NCY (SMA)							
Type of SMA	Gov	ernment		Agency Name		SEMA		
SMA Contact Name	S	EMA		Phone Number		80334413	54	
SERVICES								
SHELTER								
% families living outside (no shell	ter)	None		Most needed NFIs		M	losquito nets	
% families living in emergency sh	nelter	>75%		% HHs with mosquito nets			>75%	
% families living in makeshift she	elter	<25%		% HHs with access to safe cooking fa	acilities		<25%	
% families living indoors (solid wa	alls)	None		% HHs with access to electricity			None	
HEALTH								
Location of health facilities/service	ces	On-site (<3 km)		Access to health facility/services Yes				
Health facilities/services provider	r	NGO		Most prevalent health problems Fever				
WASH								
Location of site's main water sou	irce	On-site (<10 mn)		Total number functioning toilets		0		
Liters of water per person per da	ıy	10 - 15 ltr		Separate male/female toilets		No		
Main problems with drinking water	er	None		Separate male/female bathing areas		Yes		
FOOD								
Access to food		Yes, on site		Frequency of food distribution		Irregular		
Access to market		Yes		Supplementary feeding for pregnant/li	actant mothers?	No		
Most common source for obtaining	ng food	Distribution		Supplementary feeding for children?		Yes		
PROTECTION								
Security provided on-site		Yes		GBV referral mechanism in place		Yes		
Main security provider		Police		Number of women friendly spaces		0		
Most common type of security in	cident	None		Number of child friendly spaces		0		
Most common type of CPV incide	ont	None		Most reported problem in receiving support			None	

Most common source for obtaining food	Distribution	Supplementary feeding for children?	Yes		
PROTECTION					
Security provided on-site	Yes	GBV referral mechanism in place	Yes		
Main security provider	Police	Number of women friendly spaces	0		
Most common type of security incident	None	Number of child friendly spaces	0		
Most common type of GBV incident	None	Most reported problem in receiving support		None	
EDUCATION		LIVELIHOOD			
Location of nearest education facility	On-site	Number of families with source of income	289		
% children going to school	<75%	Access to income generating activities	Yes		
COMMUNICATION					
COMMICHICATION					



BAKASI CAMP

Site Profile





Site ID	BO_S010
Site Type	Collective Settlement/Centre
Site Classification	Spontaneous
Site Open Date	15-Jan-15
Admin 1	BORNO
Admin 2	MAIDUGURI M. C.
Admin 3	MAISANDARI
Latitude	11.788120
Longitude	13.114000

 6569
 21542
 Round 18

 Households (HH)
 Individuals
 31 August 2017

DEMOGRAPHICS						
Age/Sex	<1 year	1-5 years	6-17 years	18-59 years	>60 years	Total
Male	675	780	3,300	3,006	549	8,310
Female	1,166	1,349	5,012	5,380	325	13,232
Total	1,841	2,129	8,312	8,386	874	21,542

VULNERABLE GROUPS		
Pregnant Women	4.000	0.00/
Pregnant women	1,900	8.8%
Breastfeeding Mothers	923	4.3%
Persons with Physical Disabilities	42	0.2%
Persons with Mental Disabilities	4	0.0%
Single Female Headed Households	84	0.4%
Single Male Headed Households	22	0.1%
Older Persons	874	4.1%
Tota	l 3849	17.9%

MOBILITY			
Place of Origin of Largest IDP Group	BORNO	MARTE	NJINE
Place of Origin of 2nd Largest IDP Group	BORNO	GWOZA	GWOZA WAKANE / BULABULIN
Area of intended return for Largest IDP Group	Place of origin		
Barriers to return home for Largest IDP Group	Lack of safety		

SITE MANAGEMENT AGENCY (SMA	A)					
Type of SMA	Government	Agency Name	NEMA/SEMA			
SMA Contact Name	NEMA/SEMA	Phone Number	8034979831			
SERVICES						
SHELTER						
% families living outside (no shelter)	None	Most needed NFIs Blankets/Mats				
% families living in emergency shelter	>75%	% HHs with mosquito nets			<50%	
% families living in makeshift shelter	None	% HHs with access to safe cooking fa	acilities		<50%	
% families living indoors (solid walls)	<25%	% HHs with access to electricity			<25%	
HEALTH						
Location of health facilities/services	On-site (<3 km)	Access to health facility/services	Yes			
Health facilities/services provider	Government	Most prevalent health problems	Malaria			
WASH						
Location of site's main water source	On-site (<10 mn)	Total number functioning toilets		995		
Liters of water per person per day	5 - 10 ltr	Separate male/female toilets		Yes		
Main problems with drinking water	Suspended solids	Separate male/female bathing areas		No		
FOOD						
Access to food	Yes, on site	Frequency of food distribution		Irregular		
Access to market	Yes	Supplementary feeding for pregnant/le	actant mothers?	Yes		
Most common source for obtaining food	Distribution	Supplementary feeding for children?		Yes		
PROTECTION						
Security provided on-site	Yes	GBV referral mechanism in place		Yes		
Main security provider	Military	Number of women friendly spaces		0		
Most common type of security incident	None	Number of child friendly spaces		0		
Most common type of GBV incident	None	Most reported problem in receiving su	upport	Not enough a	assistance for	all entitled
EDUCATION		LIVELIHOOD				
Location of nearest education facility	On-site	Number of families with source of ince	ome	2400		
% children going to school	<75%	Access to income generating activitie	s	Yes		
COMMUNICATION						
Main source for obtaining information	Local leader/Community leader	Main topic of information requested		How t	o get informa	tion



EYN CAMP

Site Profile

0.5%

2.6%

18.5%

39

277





Site ID	BO_S012
Site Type	Collective Settlement/Centre
Site Classification	Spontaneous
Site Open Date	8-Jun-14
Admin 1	BORNO
Admin 2	MAIDUGURI M. C.
Admin 3	LAMISULA/JABBA MARI
Latitude	11.834180
Longitude	13.135810

232	1495	Round 18
Households (HH)	Individuals	31 August 2017

DEMOGRA	APHICS				
Age/Sex	<1 year	1-5 years	6-17 years	18-59 years	>60 years
Male	23	49	335	155	18
Female	16	92	478	308	21
Total	39	141	813	463	39
VULNERA	BLE GROUPS				
Pregnant V	Vomen			15	1.0%
Breastfeed	ling Mothers			186	12.4%
Persons wi	ith Physical Dis	abilities		0	0.0%
Persons wi	ith Mental Disab	oilities		0	0.0%
Single Fem	nale Headed Ho	ouseholds		30	2.0%

Total

MOBILITY			
Place of Origin of Largest IDP Group	BORNO	GWOZA	NGOSHE
Place of Origin of 2nd Largest IDP Group	BORNO	ASKIRA / UBA	LASSA
Area of intended return for Largest IDP Group	Place of origin		
Barriers to return home for Largest IDP Group	Lack of safety		

Older Persons

Single Male Headed Households

Barriers to return home for Largest IDP Group	Lack of safety	1				
SITE MANAGEMENT AGENCY (SMA)						
Type of SMA Gov	ernment	Agency Name		NEMA		
SMA Contact Name	IEMA	Phone Number		NULL		
SERVICES						
SHELTER						
% families living outside (no shelter)	None	Most needed NFIs		Bl	ankets/Mats	
% families living in emergency shelter	>75%	% HHs with mosquito nets			<75%	
% families living in makeshift shelter	None	% HHs with access to safe cooking fa	acilities		>75%	
% families living indoors (solid walls)	<25%	% HHs with access to electricity	% HHs with access to electricity <2		<25%	
HEALTH						
Location of health facilities/services	On-site (<3 km)	Access to health facility/services	Yes			
Health facilities/services provider	INGO	Most prevalent health problems	Malaria			
WASH						
Location of site's main water source	On-site (<10 mn)	Total number functioning toilets		30		
Liters of water per person per day	>15 ltr	Separate male/female toilets		Yes		
Main problems with drinking water	None	Separate male/female bathing areas		Yes		
FOOD						
Access to food	Yes, on site	Frequency of food distribution		Every 2 weeks		
Access to market	No	Supplementary feeding for pregnant/la	actant mothers?	Yes		
Most common source for obtaining food	Distribution	Supplementary feeding for children?		Yes		
PROTECTION						
Security provided on-site	Yes	GBV referral mechanism in place	GBV referral mechanism in place			
Main security provider	Police	Number of women friendly spaces		0		
Most common type of security incident	None	Number of child friendly spaces		0		
Most common type of GBV incident	Domestic violence	Most reported problem in receiving su	ipport	Not enough a	ssistance for a	III entitled

Most common type of security incident	None	Number of child friendly spaces	0		
Most common type of GBV incident	Domestic violence	Most reported problem in receiving support	Not enough assistance for all er		all entitled
EDUCATION		LIVELIHOOD			
Location of nearest education facility	On-site	Number of families with source of income	0		
% children going to school	<75%	Access to income generating activities	Yes		
COMMUNICATION					
Main source for obtaining information	Friends, neighbors and family	Main topic of information requested	Situation	n in areas of o	origin





MOGCOLIS CAMP

Site Profile





Site ID	BO_S013
Site Type	Collective Settlement/Centre
Site Classification	Spontaneous
Site Open Date	15-Jul-15
Admin 1	BORNO
Admin 2	MAIDUGURI M. C.
Admin 3	MAFONI
Latitude	11.845750
Longitude	13.149910

% children going to school

Main source for obtaining information

COMMUNICATION

840	2192	Round 18
Households (HH)	Individuals	31 August 2017

DEMOGRAPHICS						
Age/Sex	<1 year	1-5 years	6-17 years	18-59 years	>60 years	Total
Male	140	210	465	211	34	1,060
Female	181	230	476	223	22	1,132
Total	321	440	941	434	56	2,192
VULNERABLE GROUPS						
Pregnant V	Vomen			21	1.0%	

VULNERABLE GROUPS			
Pregnant Women		21	1.0%
Breastfeeding Mothers		243	11.1%
Persons with Physical Disabilities		6	0.3%
Persons with Mental Disabilities		4	0.2%
Single Female Headed Households		93	4.2%
Single Male Headed Households		37	1.7%
Older Persons		56	2.6%
	Total	460	21.0%

MOBILITY			
Place of Origin of Largest IDP Group	BORNO	MOBBAR	DAMASAK
Place of Origin of 2nd Largest IDP Group	BORNO	ABADAM	MALLAMFATORI KESSA
Area of intended return for Largest IDP Group	Place of origin		
	Look of pofety		

<75%

Local leader/Community leader

Barriers to return home for Largest IDP Group	Lack of sa	fety					
SITE MANAGEMENT AGENCY (SMA)							
Type of SMA Gov	ernment		Agency Name NEMA				
SMA Contact Name	IEMA		Phone Number		806717012	21	
SERVICES							
SHELTER							
% families living outside (no shelter)	<25%		Most needed NFIs		М	osquito nets	
% families living in emergency shelter	None		% HHs with mosquito nets			<75%	
% families living in makeshift shelter	<25%		% HHs with access to safe cooking fa	acilities		<25%	
% families living indoors (solid walls)	<75%		% HHs with access to electricity			None	
HEALTH							
Location of health facilities/services	On-site (<3 km)		Access to health facility/services	Yes			
Health facilities/services provider	INGO		Most prevalent health problems	Malaria			
WASH							
Location of site's main water source	On-site (<10 mn)		Total number functioning toilets		53		
Liters of water per person per day	10 - 15 ltr		Separate male/female toilets		Yes		
Main problems with drinking water	Taste		Separate male/female bathing areas		No		
FOOD							
Access to food	Yes, on site		Frequency of food distribution		Irregular		
Access to market	Yes		Supplementary feeding for pregnant/la	actant mothers?	No		
Most common source for obtaining food	Distribution		Supplementary feeding for children?		Yes		
PROTECTION							
Security provided on-site	Yes		GBV referral mechanism in place		Yes		
Main security provider	Police		Number of women friendly spaces		0		
Most common type of security incident	Alcohol/drug-related disturbance		Number of child friendly spaces		0		
Most common type of GBV incident	None		Most reported problem in receiving support Fighting between recipients at dist		stribution points		
EDUCATION			LIVELIHOOD				
Location of nearest education facility	On-site		Number of families with source of inco	ome	319		

Access to income generating activities

Main topic of information requested

Yes

Distribution



TEACHERS VILLAGE

Site Profile





Site ID	BO_S014
Site Type	Collective Settlement/Centre
Site Classification	Spontaneous
Site Open Date	9-Nov-14
Admin 1	BORNO
Admin 2	MAIDUGURI M. C.
Admin 3	BOLORI I
Latitude	11.843720
Longitude	13.100340

 2405
 8204
 Round 18

 Households (HH)
 Individuals
 31 August 2017

DEMOGRAPHICS						
Age/Sex	<1 year	1-5 years	6-17 years	18-59 years	>60 years	Total
Male	81	599	1,847	1,601	125	4,253
Female	94	661	1,699	1,381	116	3,951
Total	175	1,260	3,546	2,982	241	8,204
VULNERABLE GROUPS						

VULNERABLE GROUPS			
Pregnant Women		138	1.7%
Breastfeeding Mothers		267	3.3%
Persons with Physical Disabilities		26	0.3%
Persons with Mental Disabilities		0	0.0%
Single Female Headed Households		370	4.5%
Single Male Headed Households		1,000	12.2%
Older Persons		241	2.9%
Т	otal	2042	24.9%

MOBILITY			
Place of Origin of Largest IDP Group	BORNO	KUKAWA	BAGA
Place of Origin of 2nd Largest IDP Group	BORNO	NGALA	NGALA WARD
Area of intended return for Largest IDP Group	Place of origin		

Barriers to return home for Largest IDP Group House damaged/destroyed

SITE MANAGEMENT AGENCY (SMA)	AGENCY (SMA)
------------------------------	--------------

Type of SMA	Government	Agency Name	NEMA
SMA Contact Name	NEMA	Phone Number	N/A

SE	R۷	ICES	

SHELIER			
% families living outside (no shelter)	None	Most needed NFIs	Mosquito nets
% families living in emergency shelter	<25%	% HHs with mosquito nets	<25%
% families living in makeshift shelter	<25%	% HHs with access to safe cooking facilities	None
% families living indoors (solid walls)	<75%	% HHs with access to electricity	<75%

HEALTH			
Location of health facilities/services	On-site (<3 km)	Access to health facility/services	Yes

Health facilities/services provider NGO Most prevalent health problems Malaria

WASH			
Location of site's main water source	On-site (<10 mn)	Total number functioning toilets	150
Liters of water per person per day	10 - 15 ltr	Separate male/female toilets	No
Main problems with drinking water	None	Separate male/female bathing areas	Yes

PROTECTION				
Most common source for obtaining food	Distribution	Supplementary feeding for children?	Yes	
Access to market	Yes	Supplementary feeding for pregnant/lactant mothers?	Yes	
Access to food	Yes, on site	Frequency of food distribution	Once a month	
FOOD				

EDUCATION		LIVELIHOOD		
Most common type of GBV incident	None	Most reported problem in receiving support	Not enough assistance for all e	entitled
Most common type of security incident	Alcohol/drug-related disturbance	Number of child friendly spaces	0	
Main security provider	Military	Number of women friendly spaces	0	
Security provided on-site	Yes	GBV referral mechanism in place	Yes	
TROTEORION				

EDUCATION		LIVELIHOOD		
Location of nearest education facility	On-site	Number of families with source of income	2405	
% children going to school	<75%	Access to income generating activities	Yes	

Main source for obtaining information Friends, neighbors and family Main topic of information requested How to contact aid providers





ZONAL EDUCATION CENTER CAMP, BIU

Site Profile

No

DTM



Site ID	BO_S015
Site Type	Camp
Site Classification	Spontaneous
Site Open Date	18-Dec-15
Admin 1	BORNO
Admin 2	BIU
Admin 3	KENKEN
Latitude	10.615450
Longitude	12.182850

1207 184 Round 18 31 August 2017 Households (HH) Individuals

DEMOGRAPHICS						
Age/Sex	<1 year	1-5 years	6-17 years	18-59 years	>60 years	Total
Male	19	193	163	176	16	567
Female	25	184	201	209	21	640
Total	44	377	364	385	37	1,207

VULNERABLE GROUPS		
Pregnant Women	18	1.5%
Breastfeeding Mothers	110	9.1%
Persons with Physical Disabilities	1	0.1%
Persons with Mental Disabilities	3	0.2%
Single Female Headed Households	21	1.7%
Single Male Headed Households	19	1.6%
Older Persons	37	3.1%
Total	209	17.3%

	3IL	

Place of Origin of Largest IDP Group Place of Origin of 2nd Largest IDP Group Area of intended return for Largest IDP Group Barriers to return home for Largest IDP Group BORNO BIU BURATAI **BORNO** DAMBOA AJIGN (A)

Place of origin

House damaged/destroyed

CITE N	AANAGEM	ENT ACEN	ICY (SMA)

Type of SMA	None	Agency Name	NULL
SMA Contact Name	NULL	Phone Number	NULL

s	Е	R	VI	С	ES

_		_	_	_	_
S	н	F	т	F	R

% families living outside (no shelter)	None	Most needed NFIs
% families living in emergency shelter	>75%	% HHs with mosquito nets
% families living in makeshift shelter	None	% HHs with access to safe cooking facilities
% families living indoors (solid walls)	None	% HHs with access to electricity

HEALTH

Location of health facilities/services	On-site (<3 km)	Access to health facility/services	Yes
Health facilities/services provider	Local clinic	Most prevalent health problems	Cough

Yes

WASH

Location of site's main water source	On-site (<10 mn)	Total number functioning toilets	22
Liters of water per person per day	>15 ltr	Separate male/female toilets	Yes
Main problems with drinking water	None	Separate male/female bathing areas	No

FOOD

Access to food	Yes, on site	Frequency of food distribution	Irregular
Access to market	Yes	Supplementary feeding for pregnant/lactant mothers?	Yes
Most common source for obtaining food	Cash	Supplementary feeding for children?	No

PROTECTION

Security provided on-site

Main security provider	Local Authorities	Number of women friendly spaces	0
Most common type of security incident	None	Number of child friendly spaces	0
Most common type of GBV incident	None	Most reported problem in receiving support	Not enough assistance for all entitled

GBV referral mechanism in place

EDUCATION

EDUCATION		LIVELIHOOD	
Location of nearest education facility	On-site	Number of families with source of income	59
% children going to school	<50%	Access to income generating activities	Yes

COMMUNICATION

Main source for obtaining information Religious leader Main topic of information requested Safety and Security





FEDERAL TRAINING CENTER CAMP

Site Profile

Situation in areas of origin



Nineria



Site ID	BO_S016
Site Type	Collective Settlement/Centre
Site Classification	Spontaneous
Site Open Date	NULL
Admin 1	BORNO
Admin 2	KONDUGA
Admin 3	DALORI / WANORI
Latitude	11.778670
Longitude	13.224330
Admin 3 Latitude	DALORI / WANORI 11.778670

5844	29368	Round 18
Households (HH)	Individuals	31 August 2017

DEMOGRAPHICS						
Age/Sex	<1 year	1-5 years	6-17 years	18-59 years	>60 years	Total
Male	753	2,907	3,964	4,625	1,179	13,428
Female	920	3,554	4,846	5,655	965	15,940
Total	1,673	6,461	8,810	10,280	2,144	29,368

VULNERABLE GROUPS		
Pregnant Women	1,979	6.7%
Breastfeeding Mothers	2,544	8.7%
Persons with Physical Disabilities	27	0.1%
Persons with Mental Disabilities	10	0.0%
Single Female Headed Households	44	0.1%
Single Male Headed Households	11	0.0%
Older Persons	2,144	7.3%
Total	6759	23.0%

		IT۱

COMMUNICATION

Main source for obtaining information

Place of Origin of Largest IDP Group
Place of Origin of 2nd Largest IDP Group
Area of intended return for Largest IDP Group
Barriers to return home for Largest IDP Group

BORNO BAMA KASUGULA
BORNO BAMA SABSABWA / SOYE/ BULONGU
Place of origin

SITE MANAGEMENT AGENCY (SMA)

SITE MANAGEMENT AGENC	JI (SIVIA)						
Type of SMA	Gove	ernment	Agency Name	SEMA			
SMA Contact Name	S	EMA	Phone Number			NULL	
SERVICES							
SHELTER							
% families living outside (no shelte	r)	<25%	Most needed NFIs		N	losquito nets	
% families living in emergency she	lter	>75%	% HHs with mosquito nets			<50%	
% families living in makeshift shelte	er	None	% HHs with access to safe cooking fa	cilities		<50%	
% families living indoors (solid wall	s)	None	% HHs with access to electricity			None	
HEALTH							
Location of health facilities/services	S	On-site (<3 km)	Access to health facility/services	Yes			
Health facilities/services provider		INGO	Most prevalent health problems	Malaria			
WASH							
Location of site's main water source	e	On-site (<10 mn)	Total number functioning toilets		285		
Liters of water per person per day		10 - 15 ltr	Separate male/female toilets		No		
Main problems with drinking water		None	Separate male/female bathing areas		No		
FOOD							
Access to food		Yes, on site	Frequency of food distribution		Twice a week		
Access to market		Yes	Supplementary feeding for pregnant/la	actant mothers?	Yes		
Most common source for obtaining	food	Distribution	Supplementary feeding for children?		Yes		
PROTECTION							
Security provided on-site		Yes	GBV referral mechanism in place		No		
Main security provider		Military	Number of women friendly spaces		0		
Most common type of security incid	dent	None	Number of child friendly spaces		0		
Most common type of GBV inciden	nt	None	Most reported problem in receiving support Not enough assistance for all ent		all entitled		
EDUCATION			LIVELIHOOD				
Location of nearest education facili	ity	On-site	Number of families with source of inco	ome	249		
% children going to school		>75%	Access to income generating activities	3	Yes		

Main topic of information requested

Lack of safety

Local leader/Community leader





400 HOUSING ESATE GUBIO

Site Profile

DTM



Site ID	BO_S017
Site Type	Collective Settlement/Centre
Site Classification	Spontaneous
Site Open Date	14-May-15
Admin 1	BORNO
Admin 2	KONDUGA
Admin 3	AUNO / CHABBOL
Latitude	11.904110
Longitude	13.079490

2318 15069 Round 18 Households (HH) Individuals 31 August 2017

DEMOGRAPHICS						
Age/Sex	<1 year	1-5 years	6-17 years	18-59 years	>60 years	Total
Male	362	1,145	1,989	2,351	181	6,028
Female	542	1,718	2,984	3,526	271	9,041
Total	904	2,863	4,973	5,877	452	15,069

VULNERABLE GROUPS		
Pregnant Women	1,097	7.3%
Breastfeeding Mothers	1,700	11.3%
Persons with Physical Disabilities	25	0.2%
Persons with Mental Disabilities	10	0.1%
Single Female Headed Households	38	0.3%
Single Male Headed Households	20	0.1%
Older Persons	452	3.0%
Total	3342	22.2%

		IT۱

Place of Origin of Largest IDP Group
BORNO
KUKAWA
BAGA
Place of Origin of 2nd Largest IDP Group
BORNO
NGALA
GAMBORU 'B'
Area of intended return for Largest IDP Group
Barriers to return home for Largest IDP Group
Lack of safety

CITE	MANACI	CMENT	AGENCY	/CM/A

Type of SMA	Government	Agency Name	NEMA/SEMA
SMA Contact Name	NEMA/SEMA	Phone Number	8080599097

SMA Contact Name	NEMA/SEMA	Phone Number		80805990	97	
SERVICES						
SHELTER						
% families living outside (no shelter)	None	Most needed NFIs		Mosquito nets		
% families living in emergency shelter	<25%	% HHs with mosquito nets			<75%	
% families living in makeshift shelter	<25%	% HHs with access to safe cooking fa	cilities		<25%	
% families living indoors (solid walls)	<75%	% HHs with access to electricity			None	
HEALTH						
Location of health facilities/services	On-site (<3 km)	Access to health facility/services	Yes			
Health facilities/services provider	INGO	Most prevalent health problems	Malaria			
WASH						
Location of site's main water source	On-site (<10 mn)	Total number functioning toilets		0		
Liters of water per person per day	10 - 15 ltr	Separate male/female toilets		No		
Main problems with drinking water	None	Separate male/female bathing areas		No		
FOOD						
Access to food	Yes, on site	Frequency of food distribution		Irregular		
Access to market	Yes	Supplementary feeding for pregnant/la	actant mothers?	Yes		
Most common source for obtaining food	Cash	Supplementary feeding for children?		Yes		
PROTECTION						
Security provided on-site	Yes	GBV referral mechanism in place		No		
Main security provider	Military	Number of women friendly spaces		0		
Most common type of security incident	Theft	Number of child friendly spaces		0		
Most common type of GBV incident	None	Most reported problem in receiving support		Not enough	assistance for all entitl	led
EDUCATION		LIVELIHOOD				
Location of nearest education facility	On-site	Number of families with source of income		150		
% children going to school	<25%	Access to income generating activities		Yes		
COMMUNICATION						
Main source for obtaining information	Friends, neighbors and family	Main topic of information requested			Distribution	





FARM CENTRE

Site Profile

DTM



Spontaneous 10-Nov-14

BORNO

JERE DUSUMAN

11.861840

13.214550

3604	17905	Round 18
Households (HH)	z lenhivihul	31 August 201

DEMOGRAPHICS						
Age/Sex	<1 year	1-5 years	6-17 years	18-59 years	>60 years	Total
Male	128	1,510	2,341	3,289	320	7,588
Female	193	1,847	2,862	4,935	480	10,317
Total	321	3,357	5,203	8,224	800	17,905

VULNERABLE GROUPS		
Pregnant Women	567	3.2%
Breastfeeding Mothers	791	4.4%
Persons with Physical Disabilities	12	0.1%
Persons with Mental Disabilities	10	0.1%
Single Female Headed Households	180	1.0%
Single Male Headed Households	120	0.7%
Older Persons	800	4.5%
Tota	2480	13.9%

Longitude
MOBILITY

Admin 2

Admin 3

Latitude

Site Classification

Site Open Date Admin 1

Place of Origin of Largest IDP Group BORNO MAFA MA'AFA

Place of Origin of 2nd Largest IDP Group BORNO JERE DUSUMAN

Area of intended return for Largest IDP Group

Barriers to return home for Largest IDP Group

Lack of safety

SITE MANAGEMENT AGENCY (SMA)

Type of SMA	Government	Agency Name	SEMA
SMA Contact Name	SEMA	Phone Number	7034795366

SMA Contact Name	SEMA	Phone Number		7034795366		
SERVICES						
SHELTER						
% families living outside (no shelter)	None	Most needed NFIs		Kitchen sets		
% families living in emergency shelter	<50%	% HHs with mosquito nets			>75%	
% families living in makeshift shelter	<25%	% HHs with access to safe cooking fa	cilities		None	
% families living indoors (solid walls)	<50%	% HHs with access to electricity			None	
HEALTH						
Location of health facilities/services	On-site (<3 km)	Access to health facility/services	Yes			
Health facilities/services provider	INGO	Most prevalent health problems	Malaria			
WASH						
Location of site's main water source	On-site (<10 mn)	Total number functioning toilets		280		
Liters of water per person per day	5 - 10 ltr	Separate male/female toilets		Yes		
Main problems with drinking water	None	Separate male/female bathing areas		Yes		
FOOD						
Access to food	Yes, on site	Frequency of food distribution		Once a month		
Access to market	Yes	Supplementary feeding for pregnant/la	actant mothers?	Yes		
Most common source for obtaining food	Distribution	Supplementary feeding for children?		Yes		
PROTECTION						
Security provided on-site	Yes	GBV referral mechanism in place		No		
Main security provider	Military	Number of women friendly spaces		0		
Most common type of security incident	None	Number of child friendly spaces		0		
Most common type of GBV incident	None	Most reported problem in receiving su	pport		None	
EDUCATION		LIVELIHOOD				
Location of nearest education facility	On-site	Number of families with source of income		500		
% children going to school	<50%	Access to income generating activities		Yes		
COMMUNICATION						
Main source for obtaining information	Local leader/Community leader	Main topic of information requested		Distribution		



ST. HILLARY

Site Profile

Distribution





BO S019 Site ID Collective Settlement/Centre Site Type Site Classification Spontaneous 13-Dec-14 Site Open Date Admin 1 BORNO MAIDUGURI M. C. Admin 2 MAISANDARI Admin 3 Latitude 11.789120 13.139320 Longitude

 34
 171
 Round 18

 Households (HH)
 Individuals
 31 August 2017

DEMOGRAPHICS						
Age/Sex	<1 year	1-5 years	6-17 years	18-59 years	>60 years	Total
Male	5	22	21	21	2	71
Female	10	15	20	49	6	100
Total	15	37	41	70	8	171

VULNERABLE GROUPS		
Pregnant Women	16	9.4%
Breastfeeding Mothers	20	11.7%
Persons with Physical Disabilities	0	0.0%
Persons with Mental Disabilities	0	0.0%
Single Female Headed Households	24	14.0%
Single Male Headed Households	2	1.2%
Older Persons	8	4.7%
Tot	al 70	40.9%

М			

Place of Origin of Largest IDP Group
Place of Origin of 2nd Largest IDP Group
Area of intended return for Largest IDP Group
Barriers to return home for Largest IDP Group

BORNO GWOZA PULKA/BOKKO
BORNO KUKAWA BAGA
Place of origin

SITE MANAGEMENT AGENCY (SMA)

Main source for obtaining information

 Type of SMA
 None
 Agency Name
 NULL

 SMA Contact Name
 NULL
 Phone Number
 NULL

Lack of safety

Local leader/Community leader

SIVIA CONTACT Name	NOLL	Thomas Humber	Thore Number		NOLL		
SERVICES							
SHELTER							
% families living outside (no shelter)	None	Most needed NFIs		Kitchen sets			
% families living in emergency shelter	<50%	% HHs with mosquito nets			>75%		
% families living in makeshift shelter	None	% HHs with access to safe cooking facilities			>75%		
% families living indoors (solid walls)	<75%	% HHs with access to electricity			None		
HEALTH							
Location of health facilities/services	On-site (<3 km)	Access to health facility/services	Yes				
Health facilities/services provider	INGO	Most prevalent health problems	Fever				
WASH							
Location of site's main water source	On-site (<10 mn)	Total number functioning toilets		0			
Liters of water per person per day	>15 ltr	Separate male/female toilets	Separate male/female toilets				
Main problems with drinking water	None	Separate male/female bathing areas	Separate male/female bathing areas				
FOOD							
Access to food	Yes, on site	Frequency of food distribution		Irregular			
Access to market	No	Supplementary feeding for pregnant/lactant m	nothers?	No			
Most common source for obtaining food	Distribution	Supplementary feeding for children?		Yes			
PROTECTION							
Security provided on-site	Yes	GBV referral mechanism in place		Yes			
Main security provider	Self organized	Number of women friendly spaces		1			
Most common type of security incident	None	Number of child friendly spaces	Number of child friendly spaces				
Most common type of GBV incident	None	Most reported problem in receiving support	Most reported problem in receiving support		None		
EDUCATION		LIVELIHOOD					
Location of nearest education facility	Off-site	Number of families with source of income	Number of families with source of income				
% children going to school	<75%	Access to income generating activities	Access to income generating activities				
COMMUNICATION							

Main topic of information requested





GONI KACHALLARI PW

Site Profile

DTM



5-Sep-15

BORNO JERE

MASHAMARI

11.857510

13.209340

 365
 1710
 Round 18

 Households (HH)
 Individuals
 31 August 2017

DEMOGRAPHICS						
Age/Sex	<1 year	1-5 years	6-17 years	18-59 years	>60 years	Total
Male	53	121	273	273	30	750
Female	62	183	259	411	45	960
Total	115	304	532	684	75	1,710

VULNERABLE GROUPS		
Pregnant Women	70	4.1%
Breastfeeding Mothers	125	7.3%
Persons with Physical Disabilities	4	0.2%
Persons with Mental Disabilities	0	0.0%
Single Female Headed Households	100	5.8%
Single Male Headed Households	16	0.9%
Older Persons	75	4.4%
Total	390	22.8%

Longitude MOBILITY

Admin 2

Admin 3

Latitude

Site Open Date Admin 1

Place of Origin of Largest IDP Group BORNO MAFA MA'AFA
Place of Origin of 2nd Largest IDP Group BORNO MAFA MA'AFA
Area of intended return for Largest IDP Group Place of origin

Barriers to return home for Largest IDP Group House damaged/destroyed

SITE MANAGEMENT AGENCY (SMA	I)
-----------------------------	----

Type of SMA	Government	Agency Name	SEMA
SMA Contact Name	SEMA	Phone Number	8066774548

OWN COMMON HAME	02.11.0	Thomas Hambon		000011.0	.0	
SERVICES						
SHELTER						
% families living outside (no shelter)	None	Most needed NFIs	Most needed NFIs			
% families living in emergency shelter	<25%	% HHs with mosquito nets			None	
% families living in makeshift shelter	<25%	% HHs with access to safe cooking fa	cilities	None		
% families living indoors (solid walls)	<25%	% HHs with access to electricity			<75%	
HEALTH						
Location of health facilities/services	On-site (<3 km)	Access to health facility/services	Yes			
Health facilities/services provider	NGO	Most prevalent health problems	Malaria			
WASH						
Location of site's main water source	On-site (<10 mn)	Total number functioning toilets	Total number functioning toilets			
Liters of water per person per day	>15 ltr	Separate male/female toilets	Separate male/female toilets			
Main problems with drinking water	None	Separate male/female bathing areas	Separate male/female bathing areas			
FOOD						
Access to food	Yes, on site	Frequency of food distribution		Once a month		
Access to market	Yes	Supplementary feeding for pregnant/la	actant mothers?	Yes		
Most common source for obtaining food	Distribution	Supplementary feeding for children?		Yes		
PROTECTION						
Security provided on-site	Yes	GBV referral mechanism in place		Yes		
Main security provider	Military	Number of women friendly spaces		0		
Most common type of security incident	None	Number of child friendly spaces		0		
Most common type of GBV incident	None	Most reported problem in receiving su	ipport		None	
EDUCATION		LIVELIHOOD				
Location of nearest education facility	On-site	Number of families with source of inco	ome	250		
% children going to school	<25%	Access to income generating activities	Access to income generating activities			
COMMUNICATION						
Main source for obtaining information	Friends, neighbors and family	Main topic of information requested Situation in areas of origin				origin





250 HOUSING ESTATE

Site Profile

DTM



2145	12221	Round 18
Hausehalds (HH)	Individuals	31 August 2017

DEMOGRAPHICS						
Age/Sex	<1 year	1-5 years	6-17 years	18-59 years	>60 years	Total
Male	313	1,209	1,649	1,924	490	5,585
Female	384	1,479	2,017	2,353	403	6,636
Total	697	2,688	3,666	4,277	893	12,221

VULNERABLE GROUPS			
Pregnant Women		823	6.7%
Breastfeeding Mothers		1,059	8.7%
Persons with Physical Disabilities		20	0.2%
Persons with Mental Disabilities		12	0.1%
Single Female Headed Households		41	0.3%
Single Male Headed Households		19	0.2%
Older Persons		893	7.3%
То	tal	2867	23.5%

Site ID	BO_5021
Site Type	Collective Settlement/Centre
Site Classification	Planned
Site Open Date	2-Sep-14
Admin 1	BORNO
Admin 2	KONDUGA
Admin 3	DALORI / WANORI
Latitude	11.768590
Longitude	13.237820

MOBILITY

Place of Origin of Largest IDP Group
Place of Origin of 2nd Largest IDP Group
Area of intended return for Largest IDP Group
Barriers to return home for Largest IDP Group

BORNO	BAMA	KASUGULA
BORNO	KONDUGA	NULL
Place of origin		

SITE MANAGEMENT AGENCY (SMA)

Type of SMA	Government	Agency Name	NEMA
SMA Contact Name	NEMA	Phone Number	7032346488

Lack of safety

SMA Contact Name	NEMA	Phone Number	7032346488			
SERVICES						
SHELTER						
% families living outside (no shelter)	None	Most needed NFIs		M	losquito nets	
% families living in emergency shelter	<25%	% HHs with mosquito nets			<50%	
% families living in makeshift shelter	<25%	% HHs with access to safe cooking fa	acilities		<50%	
% families living indoors (solid walls)	<75%	% HHs with access to electricity			None	
HEALTH						
Location of health facilities/services	On-site (<3 km)	Access to health facility/services	Yes			
Health facilities/services provider	INGO	Most prevalent health problems	Malaria			
WASH						
Location of site's main water source	On-site (<10 mn)	Total number functioning toilets	Total number functioning toilets			
Liters of water per person per day	10 - 15 ltr	Separate male/female toilets		No		
Main problems with drinking water	None	Separate male/female bathing areas	Separate male/female bathing areas			
FOOD						
Access to food	Yes, on site	Frequency of food distribution		Irregular		
Access to market	Yes	Supplementary feeding for pregnant/la	actant mothers?	Yes		
Most common source for obtaining food	Cash	Supplementary feeding for children?		Yes		
PROTECTION						
Security provided on-site	Yes	GBV referral mechanism in place		Yes		
Main security provider	Military	Number of women friendly spaces		0		
Most common type of security incident	Alcohol/drug-related disturbance	Number of child friendly spaces		2		
Most common type of GBV incident	Domestic violence	Most reported problem in receiving su	ipport	People nee	d to bribe for assistar	nce
EDUCATION		LIVELIHOOD				
Location of nearest education facility	On-site	Number of families with source of inco	Number of families with source of income			
% children going to school	>75%	Access to income generating activities		Yes		
COMMUNICATION						
Main source for obtaining information	Local leader/Community leader	Main topic of information requested		Situatio	n in areas of origin	





GARBA BUZU QRT

Site Profile

DTM



Site ID	BO_S024
Site Type	Collective Settlement/Centre
Site Classification	Spontaneous
Site Open Date	7-Dec-14
Admin 1	BORNO
Admin 2	MAIDUGURI M. C.
Admin 3	BOLORI I
Latitude	11.850810
Longitude	13.111560

748 5214 Round 18 Households (HH) Individuals 31 August 2017

DEMOGRAPHICS						
Age/Sex	<1 year	1-5 years	6-17 years	18-59 years	>60 years	Total
Male	24	98	221	2,330	60	2,733
Female	21	102	196	2,087	75	2,481
Total	45	200	417	4,417	135	5,214

VULNERABLE GROUPS		
Pregnant Women	26	0.5%
Breastfeeding Mothers	48	0.9%
Persons with Physical Disabilities	0	0.0%
Persons with Mental Disabilities	0	0.0%
Single Female Headed Households	30	0.6%
Single Male Headed Households	0	0.0%
Older Persons	135	2.6%
To	otal 239	4.6%

MOBILITY

Place of Origin of Largest IDP Group
Place of Origin of 2nd Largest IDP Group
Area of intended return for Largest IDP Group
Barriers to return home for Largest IDP Group

BORNO MAFA LOSKURI BORNO KONDUGA KAWURI

Place of origin

House damaged/destroyed

NAGEMEN	

Type of SMA	INGO	Agency Name	IOM
SMA Contact Name	IOM	Phone Number	8037787925

SMA Contact Name	IOM	Phone Number		803778792	25	
SERVICES						
SHELTER						
% families living outside (no shelter)	None	Most needed NFIs		Buc	ket/Jerry Car	1
% families living in emergency shelter	>75%	% HHs with mosquito nets			<25%	
% families living in makeshift shelter	None	% HHs with access to safe cooking fa	cilities		<25%	
% families living indoors (solid walls)	None	% HHs with access to electricity			None	
HEALTH						
Location of health facilities/services	On-site (<3 km)	Access to health facility/services	Yes			
Health facilities/services provider	NGO	Most prevalent health problems	Malaria			
WASH						
Location of site's main water source	On-site (<10 mn)	Total number functioning toilets		0		
Liters of water per person per day	>15 ltr	Separate male/female toilets		No		
Main problems with drinking water	None	Separate male/female bathing areas		No		
FOOD						
Access to food	Yes, on site	Frequency of food distribution		Irregular		
Access to market	Yes	Supplementary feeding for pregnant/la	actant mothers?	No		
Most common source for obtaining food	Cash	Supplementary feeding for children?		Yes		
PROTECTION						
Security provided on-site	Yes	GBV referral mechanism in place		Yes		
Main security provider	Self organized	Number of women friendly spaces		0		
Most common type of security incident	None	Number of child friendly spaces		0		
Most common type of GBV incident	Exchange of goods/food for sex	Most reported problem in receiving su	ipport	ssistance was physica	ally inadequate	for most vulnera
EDUCATION		LIVELIHOOD				
Location of nearest education facility	On-site	Number of families with source of inco	ome	148		
% children going to school	<25%	Access to income generating activities	s	Yes		
COMMUNICATION						
Main source for obtaining information	Friends, neighbors and family	Main topic of information requested			Distribution	





SABONGARI BUZU CAMP

Site Profile

DTM



105	712	Round 18
Households (HH)	Individuals	31 August 2017

DEMOGRAPHICS						
Age/Sex	<1 year	1-5 years	6-17 years	18-59 years	>60 years	Total
Male	9	23	34	210	19	295
Female	11	32	57	303	14	417
Total	20	55	91	513	33	712

Site ID	BO_S025
Site Type	Collective Settlement/Centre
Site Classification	Spontaneous
Site Open Date	5-Nov-14
Admin 1	BORNO
Admin 2	MAIDUGURI M. C.
Admin 3	BOLORI I
Latitude	11.867370
Longitude	13.109120

VULNERABLE GROUPS		
Pregnant Women	30	4.2%
Breastfeeding Mothers	30	4.2%
Persons with Physical Disabilities	5	0.7%
Persons with Mental Disabilities	2	0.3%
Single Female Headed Households	10	1.4%
Single Male Headed Households	7	1.0%
Older Persons	33	4.6%
Total	117	16.4%

Place of Origin of Largest IDP Group
Place of Origin of 2nd Largest IDP Group
Area of intended return for Largest IDP Group
Barriers to return home for Largest IDP Group

MOBILITY

BORNO MAFA LOSKURI
BORNO KONDUGA KONDUGA
Place of origin

SITE MANAGEMENT AGENCY (

Type of SMA	INGO	Agency Name	IOM
SMA Contact Name	IOM	Phone Number	MAMUD DAUDA

Lack of safety

SERVICES						
SHELTER						
% families living outside (no shelter)	None	Most needed NFIs			Kitchen sets	
% families living in emergency shelter	None	% HHs with mosquito nets			<25%	
% families living in makeshift shelter	<50%	% HHs with access to safe cooking fa	cilities		None	
% families living indoors (solid walls)	<75%	% HHs with access to electricity			None	
HEALTH						
Location of health facilities/services	Off-site (<3 km)	Access to health facility/services	Yes			
Health facilities/services provider	NGO	Most prevalent health problems	Malaria			
WASH						
Location of site's main water source	On-site (<10 mn)	Total number functioning toilets	Total number functioning toilets			
Liters of water per person per day	10 - 15 ltr	Separate male/female toilets		Yes		
Main problems with drinking water	None	Separate male/female bathing areas	Separate male/female bathing areas			
FOOD						
Access to food	Yes, on site	Frequency of food distribution	Frequency of food distribution			
Access to market	Yes	Supplementary feeding for pregnant/la	Supplementary feeding for pregnant/lactant mothers?			
Most common source for obtaining food	Cash	Supplementary feeding for children?	Supplementary feeding for children?			
PROTECTION						
Security provided on-site	Yes	GBV referral mechanism in place		No		
Main security provider	Self organized	Number of women friendly spaces		0		
Most common type of security incident	None	Number of child friendly spaces		0		
Most common type of GBV incident	Domestic violence	Most reported problem in receiving su	Most reported problem in receiving support		None	
EDUCATION		LIVELIHOOD				
Location of nearest education facility	Off-site	Number of families with source of inco	Number of families with source of income			
% children going to school	<75%	Access to income generating activities	S	Yes		
COMMUNICATION						
Main source for obtaining information	Friends, neighbors and family	Main topic of information requested		Other	r relief assistance	





GSS BENISHEIKH

Site Profile

DTM Nigeria



 542
 2710
 Round 18

 Households (HH)
 Individuals
 31 August 2017

DEMOGRAPHICS						
Age/Sex	<1 year	1-5 years	6-17 years	18-59 years	>60 years	Total
Male	58	261	401	576	46	1,342
Female	65	267	412	577	47	1,368
Total	123	528	813	1,153	93	2,710

Site ID	BO_S028
Site Type	Collective Settlement/Centre
Site Classification	Spontaneous
Site Open Date	28-Apr-16
Admin 1	BORNO
Admin 2	KAGA
Admin 3	BENISHEIKH
Latitude	11.800580
Longitude	12.476470

VULNERABLE GROUPS		
Pregnant Women	72	2.7%
Breastfeeding Mothers	132	4.9%
Persons with Physical Disabilities	0	0.0%
Persons with Mental Disabilities	0	0.0%
Single Female Headed Households	16	0.6%
Single Male Headed Households	12	0.4%
Older Persons	93	3.4%
Total	325	12.0%

Place of Origin of Largest IDP Group
Place of Origin of 2nd Largest IDP Group
Area of intended return for Largest IDP Group
Barriers to return home for Largest IDP Group

MOBILITY

BORNO KAGA DONGO
BORNO KAGA DOGOMA / JALORI
Place of origin
Lack of safety

SITE MANAGEMENT AGENCY (SMA
SIL MANAGEMENT AGENCY	SIVIA

Type of SMA	Armed Forces	Agency Name	NULL
SMA Contact Name	NULL	Phone Number	NULL

SMA Contact Name	NULL	Phone Number	NULL			
SERVICES						
SHELTER						
% families living outside (no shelter)	None	Most needed NFIs		Blankets/Mats		
% families living in emergency shelter	None	% HHs with mosquito nets			<25%	
% families living in makeshift shelter	<25%	% HHs with access to safe cooking fa	cilities		<75%	
% families living indoors (solid walls)	>75%	% HHs with access to electricity			None	
HEALTH						
Location of health facilities/services	On-site (<3 km)	Access to health facility/services	Yes			
Health facilities/services provider	INGO	Most prevalent health problems	Malaria			
WASH						
Location of site's main water source	On-site (<10 mn)	Total number functioning toilets		0		
Liters of water per person per day	10 - 15 ltr	Separate male/female toilets	Separate male/female toilets			
Main problems with drinking water	None	Separate male/female bathing areas		No		
FOOD						
Access to food	Yes, on site	Frequency of food distribution		Irregular		
Access to market	Yes	Supplementary feeding for pregnant/la	actant mothers?	No		
Most common source for obtaining food	Cash	Supplementary feeding for children?		No		
PROTECTION						
Security provided on-site	Yes	GBV referral mechanism in place		Yes		
Main security provider	Military	Number of women friendly spaces		0		
Most common type of security incident	None	Number of child friendly spaces		0		
Most common type of GBV incident	None	Most reported problem in receiving su	pport	Not enough a	assistance for	all entitled
EDUCATION		LIVELIHOOD				
Location of nearest education facility	On-site	Number of families with source of inco	ome	300		
% children going to school	<50%	Access to income generating activities	Access to income generating activities			
COMMUNICATION						
Main source for obtaining information	Friends, neighbors and family	Main topic of information requested		Situation	n in areas of o	origin



Site ID

Site Type Site Classification

Admin 2

Admin 3

Latitude

Longitude

Site Open Date Admin 1



LOW COST / SDP

Site Profile

Other relief assistance

DTM



BO_S029
Collective Settlement/Centre

Spontaneous 5-Jul-15

BORNO

KAGA BENISHEIKH

11.803180

12.495420

SITE MANAGEMENT AGENCY (SMA)

Main source for obtaining information

Friends, neighbors and family

 304
 1520
 Round 18

 Households (HH)
 Individuals
 31 August 2017

DEMOGRAPHICS							
Age/Sex	<1 year	1-5 years	6-17 years	18-59 years	>60 years	Total	
Male	62	21	231	369	15	698	
Female	66	132	236	363	25	822	
Total	128	153	467	732	40	1 520	

VULNERABLE GROUPS		
Pregnant Women	31	2.0%
Breastfeeding Mothers	134	8.8%
Persons with Physical Disabilities	0	0.0%
Persons with Mental Disabilities	0	0.0%
Single Female Headed Households	20	1.3%
Single Male Headed Households	15	1.0%
Older Persons	40	2.6%
Tot	al 240	15.8%

MOBILITY			
Place of Origin of Largest IDP Group	BORNO	KAGA	NULL
Place of Origin of 2nd Largest IDP Group	BORNO	KAGA	NULL
Area of intended return for Largest IDP Group	Place of origin		
Barriers to return home for Largest IDP Group	Lack of safety		

Type of SMA	None		Agency Name		NULL		
SMA Contact Name	NULL		Phone Number	NU		NULL	
SERVICES							
SHELTER							
% families living outside (no shelter)	None		Most needed NFIs		В	lankets/Mats	
% families living in emergency shelter	>75%		% HHs with mosquito nets			<75%	
% families living in makeshift shelter	<25%		% HHs with access to safe cooking fa	cilities		<75%	
% families living indoors (solid walls)	None		% HHs with access to electricity			None	
HEALTH							
Location of health facilities/services	On-site (<3 km)		Access to health facility/services	Yes			
Health facilities/services provider	INGO		Most prevalent health problems	Malaria			
WASH							
Location of site's main water source	On-site (<10 mn)		Total number functioning toilets		0		
Liters of water per person per day	>15 ltr		Separate male/female toilets		No		
Main problems with drinking water	None		Separate male/female bathing areas		No		
FOOD							
Access to food	Yes, on site		Frequency of food distribution		Irregular		
Access to market	Yes		Supplementary feeding for pregnant/la	actant mothers?	No		
Most common source for obtaining food	Cash		Supplementary feeding for children?		No		
PROTECTION							
Security provided on-site	Yes		GBV referral mechanism in place		Yes		
Main security provider	Self organized		Number of women friendly spaces		0		
Most common type of security incident	None		Number of child friendly spaces		0		
Most common type of GBV incident	None		Most reported problem in receiving su	pport		None	
EDUCATION			LIVELIHOOD				
Location of nearest education facility	On-site		Number of families with source of inco	ome	150		
% children going to school	<75%		Access to income generating activities	6	Yes		
COMMUNICATION							

Main topic of information requested





VTC CAMP "B"



Situation in areas of origin

DTM



 248
 1527
 Round 18

 Households (HH)
 Individuals
 31 August 2017

DEMOGRAPHICS						
Age/Sex	<1 year	1-5 years	6-17 years	18-59 years	>60 years	Total
Male	64	161	263	236	51	775
Female	71	174	179	265	63	752
Total	135	335	442	501	114	1 527

Site ID	BO_S032
Site Type	Camp
Site Classification	Spontaneous
Site Open Date	14-Jun-14
Admin 1	BORNO
Admin 2	BIU
Admin 3	KENKEN
Latitude	10.616310
Longitude	12.172600

VULNERABLE GROUPS			
Pregnant Women		21	1.4%
Breastfeeding Mothers		172	11.3%
Persons with Physical Disabilities		0	0.0%
Persons with Mental Disabilities		0	0.0%
Single Female Headed Households		38	2.5%
Single Male Headed Households		37	2.4%
Older Persons		114	7.5%
	Total	382	25.0%

MOBILITY

Place of Origin of Largest IDP Group
Place of Origin of 2nd Largest IDP Group
Area of intended return for Largest IDP Group
Barriers to return home for Largest IDP Group

BORNO DAMBOA AJIGN (B)

BORNO DAMBOA NULL

Place of origin

Lack of safety

SITE MANAGEMENT AGENCY (SMA)

Main source for obtaining information

 Type of SMA
 Local NGO
 Agency Name
 NRC

 SMA Contact Name
 NRC
 Phone Number
 8067640070

SERVICES						
SHELTER						
% families living outside (no shelter)	None	Most needed NFIs	Most needed NFIs		Mosquito nets	
% families living in emergency shelter	>75%	% HHs with mosquito nets			<25%	
% families living in makeshift shelter	None	% HHs with access to safe cooking fac-	cilities		<25%	
% families living indoors (solid walls)	<25%	% HHs with access to electricity			None	
HEALTH						
Location of health facilities/services	On-site (<3 km)	Access to health facility/services	Yes			
Health facilities/services provider	Local clinic	Most prevalent health problems	Fever			
WASH						
Location of site's main water source	On-site (<10 mn)	Total number functioning toilets	Total number functioning toilets			
Liters of water per person per day	>15 ltr	Separate male/female toilets	Separate male/female toilets			
Main problems with drinking water	None	Separate male/female bathing areas	Separate male/female bathing areas			
FOOD						
Access to food	Yes, on site	Frequency of food distribution		Irregular		
Access to market	Yes	Supplementary feeding for pregnant/la	ctant mothers?	Yes		
Most common source for obtaining food	Cash	Supplementary feeding for children?		Yes		
PROTECTION						
Security provided on-site	Yes	GBV referral mechanism in place		No		
Main security provider	Self organized	Number of women friendly spaces		0		
Most common type of security incident	None	Number of child friendly spaces		0		
Most common type of GBV incident	None	Most reported problem in receiving su	Most reported problem in receiving support		assistance for al	I entitled
EDUCATION		LIVELIHOOD				
Location of nearest education facility	On-site	Number of families with source of inco	Number of families with source of income			
% children going to school	<25%	Access to income generating activities Yes				
COMMUNICATION						

Main topic of information requested

Local leader/Community leader



Site ID

Site Type Site Classification

Admin 1

Admin 2

Admin 3

Latitude

Longitude

Site Open Date



MUNA PRIMARY

Site Profile

Distribution

DTM



BO_S033
Collective Settlement/Centre

Spontaneous

1-Sep-14

BORNO

JERE DUSUMAN

11.866310

13.236380

SITE MANAGEMENT AGENCY (SMA)

Main source for obtaining information

Local leader/Community leader

 88
 466
 Round 18

 Households (HH)
 Individuels
 31 August 2017

DEMOGRAPHICS						
Age/Sex	<1 year	1-5 years	6-17 years	18-59 years	>60 years	Total
Male	20	41	35	93	31	220
Female	22	50	51	102	21	246
Total	42	91	86	195	52	466

VULNERABLE GROUPS		
Pregnant Women	8	1.7%
Breastfeeding Mothers	57	12.2%
Persons with Physical Disabilities	22	4.7%
Persons with Mental Disabilities	1	0.2%
Single Female Headed Households	10	2.1%
Single Male Headed Households	1	0.2%
Older Persons	52	11.2%
To	tal 151	32.4%

BORNO	MARTE	MUSUNE
BORNO	BAMA	SHEHURI / HAUSARI / MAIRI
Place of origin		
Lack of safety		
	BORNO Place of origin	BORNO BAMA Place of origin

OTTE MANAGEMENT AGENOT (OMA						
Type of SMA	None	Agency Name		NULL		
SMA Contact Name	NULL	Phone Number		NULL		
SERVICES						
SHELTER						
% families living outside (no shelter)	None	Most needed NFIs		ВІ	ankets/Mats	
% families living in emergency shelter	<25%	% HHs with mosquito nets			<25%	
% families living in makeshift shelter	<50%	% HHs with access to safe cooking fa	cilities		None	
% families living indoors (solid walls)	<50%	% HHs with access to electricity			None	
HEALTH						
Location of health facilities/services	On-site (<3 km)	Access to health facility/services	Yes			
Health facilities/services provider	INGO	Most prevalent health problems	Malaria			
WASH						
Location of site's main water source	On-site (<10 mn)	Total number functioning toilets		5		
Liters of water per person per day	>15 ltr	Separate male/female toilets		No		
Main problems with drinking water	None	Separate male/female bathing areas		No		
FOOD						
Access to food	Yes, on site	Frequency of food distribution		Once a week		
Access to market	Yes	Supplementary feeding for pregnant/la	actant mothers?	No		
Most common source for obtaining food	Cash	Supplementary feeding for children?		No		
PROTECTION						
Security provided on-site	Yes	GBV referral mechanism in place		No		
Main security provider	Self organized	Number of women friendly spaces		0		
Most common type of security incident	None	Number of child friendly spaces	Number of child friendly spaces			
Most common type of GBV incident	None	Most reported problem in receiving su	pport	Not enough a	assistance for	all entitled
EDUCATION		LIVELIHOOD				
Location of nearest education facility	Off-site	Number of families with source of inco	ome	40		
% children going to school	<25%	Access to income generating activities	Access to income generating activities Yes			
COMMUNICATION						

Main topic of information requested



Site Profile



Nigeria



BO S034 Site ID Collective Settlement/Centre Site Type Site Classification Spontaneous 8-Oct-14 Site Open Date Admin 1 **BORNO JERE** Admin 2 MAIRI Admin 3 11.810820 Latitude Longitude 13.186770

 33
 130
 Round 18

 Households (HH)
 Individuals
 31 August 2017

DEMOGRAPHICS						
Age/Sex	<1 year	1-5 years	6-17 years	18-59 years	>60 years	Total
Male	9	18	13	20	2	62
Female	6	16	16	29	1	68
Total	15	34	29	49	3	130

VULNERABLE GROUPS			
Pregnant Women		4	3.1%
Breastfeeding Mothers		18	13.8%
Persons with Physical Disabilities		1	0.8%
Persons with Mental Disabilities		0	0.0%
Single Female Headed Households		14	10.8%
Single Male Headed Households		8	6.2%
Older Persons		3	2.3%
Т	Total	48	36.9%

M			

Place of Origin of Largest IDP Group BORNO BAMA KASUGULA
Place of Origin of 2nd Largest IDP Group BORNO BAMA KASUGULA

Area of intended return for Largest IDP Group Place of origin

Barriers to return home for Largest IDP Group House damaged/destroyed

SITE MANAGEMENT AGENCY (SMA	١
SITE MANAGEMENT AGENCY		,

Type of SMA	None	Agency Name	NULL
SMA Contact Name	NULL	Phone Number	NULL

SERVICES
SHELTER

% families living outside (no shelter)	None	Most needed NFIs	Kitchen sets
% families living in emergency shelter	None	% HHs with mosquito nets	<25%
% families living in makeshift shelter	None	% HHs with access to safe cooking facilities	<25%
% families living indoors (solid walls)	>75%	% HHs with access to electricity	<25%

HEALTH

Location of health facilities/services	On-site (<3 km)	Access to health facility/services	Yes
Health facilities/services provider	Government	Most prevalent health problems	Cough

On-site <50%

WASH

Location of site's main water source	On-site (<10 mn)	Total number functioning toilets	0
Liters of water per person per day	>15 ltr	Separate male/female toilets	No
Main problems with drinking water	None	Separate male/female bathing areas	No

FOOD

Access to food	Yes, on site	Frequency of food distribution	Irregular
Access to market	Yes	Supplementary feeding for pregnant/lactant mothers?	No
Most common source for obtaining food	0	Cumplementary feeding for children?	V

PROTECTION

EDUCATION		LIVELIHOOD		
Most common type of GBV incident	None	Most reported problem in receiving support	None	
Most common type of security incident	None	Number of child friendly spaces	0	
Main security provider	Local Authorities	Number of women friendly spaces	0	
Security provided on-site	Yes	GBV referral mechanism in place	No	

% children going to school COMMUNICATION

Location of nearest education facility

Main source for obtaining information Friends, neighbors and family Main topic of information requested Situation in areas of origin

Number of families with source of income

Access to income generating activities

0

Yes





AJIJARI CAMP

Site Profile

DTM



Site ID	BO_S035
Site Type	Collective Settlement/Centre
Site Classification	Spontaneous
Site Open Date	11-Jul-14
Admin 1	BORNO
Admin 2	JERE
Admin 3	BALE GALTIMARI
Latitude	11.784630
Longitude	13.139108

 79
 490
 Round 18

 Households (HH)
 Individuals
 31 August 2017

DEMOGRAPHICS						
Age/Sex	<1 year	1-5 years	6-17 years	18-59 years	>60 years	Total
Male	20	44	57	91	4	216
Female	29	39	90	95	21	274
Total	49	83	147	186	25	490

VULNERABLE GROUPS		
Pregnant Women	18	3.7%
Breastfeeding Mothers	40	8.2%
Persons with Physical Disabilities	1	0.2%
Persons with Mental Disabilities	3	0.6%
Single Female Headed Households	0	0.0%
Single Male Headed Households	4	0.8%
Older Persons	25	5.1%
To	otal 91	18.6%

MOBILITY
Place of Origin of Largest IDP Group
Place of Origin of 2nd Largest IDP Group
Area of intended return for Largest IDP Group

BORNO KONDUGA NULL
BORNO KONDUGA NULL
Place of origin

Lack of safety

Barriers to return home for Largest IDP Group
SITE MANAGEMENT AGENCY (SMA)

 Type of SMA
 None
 Agency Name
 NULL

 SMA Contact Name
 NULL
 Phone Number
 NULL

SERVICES
SHELTER

% families living outside (no shelter)	None	Most needed NFIs	Mosquito nets
% families living in emergency shelter	>75%	% HHs with mosquito nets	<25%
% families living in makeshift shelter	<25%	% HHs with access to safe cooking facilities	<25%
% families living indoors (solid walls)	None	% HHs with access to electricity	None

HEALTH

Location of health facilities/services	On-site (>3 km)	Access to health facility/services	Yes
Health facilities/services provider	NGO	Most prevalent health problems	Malaria

On-site

<25%

WASH

Location of site's main water source	Off-site (<10 mn)	Total number functioning toilets	20
Liters of water per person per day	10 - 15 ltr	Separate male/female toilets	Yes
Main problems with drinking water	None	Separate male/female bathing areas	No

FOOD

Access to food	Yes, on site	Frequency of food distribution	Irregular
Access to market	Yes	Supplementary feeding for pregnant/lactant mothers?	No
Most sommon source for obtaining food	01	Cumplementary feeding for shildren?	N. 1.

PROTECTION

FDUCATION		LIVELIHOOD		
Most common type of GBV incident	None	Most reported problem in receiving support	None	
Most common type of security incident	None	Number of child friendly spaces	0	
Main security provider	Self organized	Number of women friendly spaces	0	
Security provided on-site	Yes	GBV referral mechanism in place	No	

Number of families with source of income

Access to income generating activities

18

Yes

% children going to school COMMUNICATION

Location of nearest education facility

Main source for obtaining information	Friends neighbors and family	Main topic of information requested	Distribution





BAKIN KOGI CAMP

Site Profile

DTM Nigeria



 37
 181
 Round 18

 Households (HH)
 Individuals
 31 August 2017

DEMOGR/	DEMOGRAPHICS						
Age/Sex	<1 year	1-5 years	6-17 years	18-59 years	>60 years	Total	
Male	8	14	29	25	2	78	
Female	9	27	40	26	1	103	
Total	17	41	69	51	3	181	

Site ID	BO_S036
Site Type	Collective Settlement/Centre
Site Classification	Spontaneous
Site Open Date	14-Jun-14
Admin 1	BORNO
Admin 2	JERE
Admin 3	MAIRI
Latitude	11.808170
Longitude	13.181350

VULNERABLE GROUPS		
Pregnant Women	10	5.5%
Breastfeeding Mothers	21	11.6%
Persons with Physical Disabilities	0	0.0%
Persons with Mental Disabilities	0	0.0%
Single Female Headed Households	5	2.8%
Single Male Headed Households	2	1.1%
Older Persons	3	1.7%
Total	41	22.7%

MOBILITY

Place of Origin of Largest IDP Group
Place of Origin of 2nd Largest IDP Group
Area of intended return for Largest IDP Group
Barriers to return home for Largest IDP Group

BORNO BAMA KASUGULA BORNO MONGUNO MONGUNO

Place of origin

House damaged/destroyed

	AGENCY	

 Type of SMA
 None
 Agency Name
 NULL

 SMA Contact Name
 NULL
 Phone Number
 NULL

J	드	к	٧	ľ	Ę	9

SHELIEK			
% families living outside (no shelter)	None	Most needed NFIs	Kitchen sets
% families living in emergency shelter	None	% HHs with mosquito nets	<25%
% families living in makeshift shelter	None	% HHs with access to safe cooking facilities	<50%
% families living indoors (solid walls)	>75%	% HHs with access to electricity	<25%

HEALTH

Location of health facilities/services	On-site (<3 km)	Access to health facility/services	Yes
Health facilities/services provider	Government	Most prevalent health problems	Malaria

On-site

<50%

NASH

Location of site's main water source	On-site (<10 mn)	Total number functioning toilets	0
Liters of water per person per day	>15 ltr	Separate male/female toilets	No
Main problems with drinking water	None	Separate male/female bathing areas	No

FOOD

Access to food	Yes, on site	Frequency of food distribution	Irregular
Access to market	Yes	Supplementary feeding for pregnant/lactant mothers?	No
Most common source for obtaining food	Cash	Supplementary feeding for children?	Yes

PROTECTION

EDUCATION		LIVELIHOOD			
Most common type of GBV incident	None	Most reported problem in receiving support		None	
Most common type of security incident	None	Number of child friendly spaces	0		
Main security provider	Local Authorities	Number of women friendly spaces	0		
Security provided on-site	Yes	GBV referral mechanism in place	No		

Number of families with source of income

Access to income generating activities

0

Yes

COMMUNICATION

% children going to school

Location of nearest education facility

Main source for obtaining information Friends, neighbors and family Main topic of information requested Situation in areas of origin





DUJIMA CAMP

Site Profile

DTM



25 130 Round 18 Households (HH) Individuals 31 August 2017

DEMOGRAPHICS						
Age/Sex	<1 year	1-5 years	6-17 years	18-59 years	>60 years	Total
Male	5	8	14	20	4	51
Female	6	16	17	36	4	79
Total	11	24	31	56	8	130

Site ID	BO_S039
Site Type	Collective Settlement/Centre
Site Classification	Spontaneous
Site Open Date	NULL
Admin 1	BORNO
Admin 2	MAIDUGURI M. C.
Admin 3	LAMISULA/JABBA MARI
Latitude	11.849400
Longitude	13.140180

VULNERABLE GROUPS		
Pregnant Women	5	3.8%
Breastfeeding Mothers	18	13.8%
Persons with Physical Disabilities	0	0.0%
Persons with Mental Disabilities	0	0.0%
Single Female Headed Households	15	11.5%
Single Male Headed Households	11	8.5%
Older Persons	8	6.2%
Total	57	43.8%

MOBILITY

BORNO GWOZA ASHIGASHIYA Place of Origin of Largest IDP Group BORNO GWOZA GWOZA WAKANE / BULABULIN Place of Origin of 2nd Largest IDP Group Place of origin Area of intended return for Largest IDP Group Lack of safety Barriers to return home for Largest IDP Group

> Off-site <25%

Friends, neighbors and family

CITE	RANKIA	CEMENT	LACEN	ICY (SMA)	

Location of nearest education facility

Main source for obtaining information

% children going to school

COMMUNICATION

Type of SMA	None	Agency Name	NULL
SMA Contact Name	NULL	Phone Number	NULL

כ	_	ĸ	V١	U	_	3

SERVICES						
SHELTER						
% families living outside (no shelter)	None	Most needed NFIs	Most needed NFIs		Blankets/Mats	
% families living in emergency shelter	None	% HHs with mosquito nets			<75%	
% families living in makeshift shelter	None	% HHs with access to safe cooking faci	lities		<75%	
% families living indoors (solid walls)	>75%	% HHs with access to electricity			<75%	
HEALTH						
Location of health facilities/services	On-site (<3 km)	Access to health facility/services	Yes			
Health facilities/services provider	Government	Most prevalent health problems	Malaria			
WASH						
Location of site's main water source	Off-site (<10 mn)	Total number functioning toilets	Total number functioning toilets			
Liters of water per person per day	10 - 15 ltr	Separate male/female toilets	Separate male/female toilets			
Main problems with drinking water	None	Separate male/female bathing areas	Separate male/female bathing areas			
FOOD						
Access to food	Yes, on site	Frequency of food distribution		Irregular		
Access to market	Yes	Supplementary feeding for pregnant/lac	tant mothers?	Yes		
Most common source for obtaining food	Distribution	Supplementary feeding for children?		Yes		
PROTECTION						
Security provided on-site	Yes	GBV referral mechanism in place	GBV referral mechanism in place			
Main security provider	Self organized	Number of women friendly spaces		0		
Most common type of security incident	None	Number of child friendly spaces		0		
Most common type of GBV incident	None	Most reported problem in receiving support Not enough assistance for all entitle		all entitled		
EDUCATION		LIVELIHOOD				

Number of families with source of income

Access to income generating activities

Main topic of information requested

0

Yes

Distribution



Admin 1

Admin 2

Admin 3

Latitude

Longitude



DCC SHUWARI CAMP

Site Profile

>60 years

29

18-59 years

DTM

Total

413

477

890



BORNO MAIDUGURI M. C.

LAMISULA/JABBA MARI

11.844070

13.117360

320	890	Round 18
Households (HH)	Individuals	31 August 2017

6-17 years

			Male	17	85	172	110	29
	1		Female	20	86	168	140	63
	Tudun Wada	Ramat Quarters	Total	37	171	340	250	92
Site ID	BO_S040		VULNERA	BLE GROUPS				
Site Type	Collective Settlement/Centre		Pregnant V	Vomen			18	2.0%
Site Classification	Spontaneous		Breastfeed	ding Mothers			63	7.1%
Site Open Date	15-Mar-14		Persons w	ith Physical Disa	abilities		0	0.0%

DEMOGRAPHICS Age/Sex

<1 year

1-5 years

Breastfeeding Mothers	63	7.1%
Persons with Physical Disabilities	0	0.0%
Persons with Mental Disabilities	0	0.0%
Single Female Headed Households	36	4.0%
Single Male Headed Households	11	1.2%
Older Persons	92	10.3%
Total	220	24.7%

MOBILITY			
Place of Origin of Largest IDP Group	BORNO	GWOZA	NULL
Place of Origin of 2nd Largest IDP Group	BORNO	ASKIRA / UBA	LASSA
Area of intended return for Largest IDP Group	Place of origin		

Barriers to return home for Largest IDP Group Lack of safety SITE MANAGEMENT AGENCY (SMA)

Type of SMA Gov	vernment	Agency Name		NEMA		
SMA Contact Name	NEMA	Phone Number		807685792	25	
SERVICES						
SHELTER						
% families living outside (no shelter)	None	Most needed NFIs		ВІ	ankets/Mats	
% families living in emergency shelter	<75%	% HHs with mosquito nets			<75%	
% families living in makeshift shelter	<25%	% HHs with access to safe cooking fa	cilities		<75%	
% families living indoors (solid walls)	<25%	% HHs with access to electricity			None	
HEALTH						
Location of health facilities/services	On-site (<3 km)	Access to health facility/services	Yes			
Health facilities/services provider	INGO	Most prevalent health problems	Malaria			
WASH						
Location of site's main water source	On-site (<10 mn)	Total number functioning toilets		17		
Liters of water per person per day	10 - 15 ltr	Separate male/female toilets	Separate male/female toilets			
Main problems with drinking water	None	Separate male/female bathing areas		No		
FOOD						
Access to food	Yes, on site	Frequency of food distribution		Irregular		
Access to market	Yes	Supplementary feeding for pregnant/la	actant mothers?	Yes		
Most common source for obtaining food	Distribution	Supplementary feeding for children?		Yes		
PROTECTION						
Security provided on-site	Yes	GBV referral mechanism in place		No		
Main security provider	Self organized	Number of women friendly spaces		0		
Most common type of security incident	None	Number of child friendly spaces		0		
Most common type of GBV incident	None	Most reported problem in receiving su	pport	Not enough a	assistance for	all entitled
EDUCATION		LIVELIHOOD				
Location of nearest education facility	On-site	Number of families with source of inco	Number of families with source of income			
% children going to school	<25%	Access to income generating activities	3	Yes		
COMMUNICATION						
Main source for obtaining information	Friends, neighbors and family	Main topic of information requested		1	Distribution	





Barriers to return home for Largest IDP Group

SULEIMANTI

DEMOGRAPHICS

Site Profile

DTM



1076 158 Round 18 Households (HH) Individuals 31 August 2017

	Age/Sex	<1 year	1-5 years	6-17 years	18-59 years	>60 years	lotai
	Male	57	62	199	65	46	429
	Female	75	84	278	123	87	647
	Total	132	146	477	188	133	1,076
S041	VULNERA	BLE GROUPS					
tlement/Centre	Pregnant \	Vomen			10	0.9%	
aneous	Breastfeed	dina Mothers			138	12.8%	

Site ID	BO_S041
Site Type	Collective Settlement/Centre
Site Classification	Spontaneous
Site Open Date	22-May-14
Admin 1	BORNO
Admin 2	MAIDUGURI M. C.
Admin 3	MAISANDARI
Latitude	11.796190
Longitude	13.134540

MOBILITY				
Place of Origin of Largest IDP Group	BORNO	KONDUGA	MASBA / DALWA WEST	
Place of Origin of 2nd Largest IDP Group	BORNO	DAMBOA	BEGO/YERWA/NGURNA	
Area of intended return for Largest IDP Group	Place of origin			

Lack of safety

SITE MANAGEMENT AGENCY (SMA)					
Type of SMA	None	Agency Name	NULL		
SMA Contact Name	NULL	Phone Number	NULL		
SERVICES	SERVICES				
SHELTER					
% families living outside (no shelter)	None	Most needed NFIs	Blankets/Mats		
% families living in emergency shelter	. 750/	0/ LILla with manavita nota	~75%		

% fairlilles living outside (no sheller)	None	MOST needed NFIS Dialikets/Mats
% families living in emergency shelter	>75%	% HHs with mosquito nets <75%
% families living in makeshift shelter	<25%	% HHs with access to safe cooking facilities >75%
% families living indoors (solid walls)	>75%	% HHs with access to electricity <75%
HEALTH		
Location of health facilities/services	On-site (<3 km)	Access to health facility/services Yes
Health facilities/services provider	INGO	Most prevalent health problems Cough
WASH		
Location of site's main water source	On-site (<10 mn)	Total number functioning toilets 12
Liters of water per person per day	>15 ltr	Separate male/female toilets Yes
Main problems with drinking water	None	Separate male/female bathing areas Yes
FOOD		
Access to food	Yes, on site	Frequency of food distribution Irregular
Access to market	Yes	Supplementary feeding for pregnant/lactant mothers?
Most common source for obtaining food	Distribution	Supplementary feeding for children? Yes
PROTECTION		
Security provided on-site	Yes	GBV referral mechanism in place Yes

PROTECTION				
Security provided on-site	Yes	GBV referral mechanism in place	Yes	
Main security provider	Self organized	Number of women friendly spaces	0	
Most common type of security incident	Theft	Number of child friendly spaces	0	
Most common type of GBV incident	None	Most reported problem in receiving support	Not enough assistance for all er	ntitled
EDUCATION		LIVELIHOOD		
EDUCATION Location of nearest education facility	Off-site	LIVELIHOOD Number of families with source of income	16	
	Off-site <75%		16 Yes	
Location of nearest education facility		Number of families with source of income		





FEDERAL LOW COST CHEZCOAN CAMP

Site Profile

DTM



 52
 278
 Round 18

 Households (HH)
 Individuals
 31 August 2017

DEMOGRAPHICS						
Age/Sex	<1 year	1-5 years	6-17 years	18-59 years	>60 years	Total
Male	12	13	49	58	3	135
Female	13	15	53	57	5	143
Total	25	28	102	115	8	278

Site ID	BO_S042
Site Type	Collective Settlement/Centre
Site Classification	Spontaneous
Site Open Date	3-Jan-15
Admin 1	BORNO
Admin 2	MAIDUGURI M. C.
Admin 3	BOLORI I
Latitude	11.866220
Longitude	13.116810
Longitude	13.116810

VULNERABLE GROUPS		
Pregnant Women	6	2.2%
Breastfeeding Mothers	5	1.8%
Persons with Physical Disabilities	0	0.0%
Persons with Mental Disabilities	0	0.0%
Single Female Headed Households	3	1.1%
Single Male Headed Households	5	1.8%
Older Persons	8	2.9%
Total	27	9.7%

Place of Origin of Largest IDP Group
Place of Origin of 2nd Largest IDP Group
Area of intended return for Largest IDP Group
Barriers to return home for Largest IDP Group

MOBILITY

 BORNO
 KUKAWA
 BAGA

 BORNO
 MOBBAR
 DAMASAK

 Place of origin
 Place of origin
 DAMASAK

House damaged/destroyed

SITE	MANAG	EMENT	AGENO	CY (SM.	Δ)
V			, to Elit	, (Oilli	

Type of SMA	None	Agency Name	NULL
SMA Contact Name	NULL	Phone Number	NULL

SMA Contact Name	NULL	Phone Number	NULL		
SERVICES					
SHELTER					
% families living outside (no shelter)	<25%	Most needed NFIs	Mosquito nets		
% families living in emergency shelter	None	% HHs with mosquito nets	<25%		

LIEAL TU			
% families living indoors (solid walls)	>75%	% HHs with access to electricity	None
% families living in makeshift shelter	None	% HHs with access to safe cooking facilities	None
% families living in emergency shelter	None	% HHs with mosquito nets	<25%
% families living outside (no shelter)	<25%	Most needed NFIs	Mosquito nets

Location of health facilities/services	Off-site (>3 km)	Access to health facility/services	Yes
Health facilities/services provider	Government	Most prevalent health problems	Malaria

TAOI1			
Location of site's main water source	On-site (<10 mn)	Total number functioning toilets	10
Liters of water per person per day	10 - 15 ltr	Separate male/female toilets	Yes
Main problems with drinking water	None	Separate male/female bathing areas	Yes

Main problems with drinking water	None	Separate male/remale patning areas	Yes	
FOOD				
Access to food	Yes, on site	Frequency of food distribution	Irregular	
Access to market	Yes	Supplementary feeding for pregnant/lactant mothers?	No	
Most common source for obtaining food	Cash	Supplementary feeding for children?	Yes	
PROTECTION				
Security provided on-site	Yes	GBV referral mechanism in place	Yes	
Main security provider	Self organized	Number of women friendly spaces	0	

iviain security provider	Seir organized	Number of women friendly spaces	U	
Most common type of security incident	Friction anmong site residents	Number of child friendly spaces	0	
Most common type of GBV incident	Domestic violence	Most reported problem in receiving support	Assistance did no	ot respond to the actual need
EDUCATION		LIVELIHOOD		
Location of nearest education facility	Off-site	Number of families with source of income	52	

COMMUNICATION			
Main source for obtaining information	Friends, neighbors and family	Main topic of information requested	Distribution

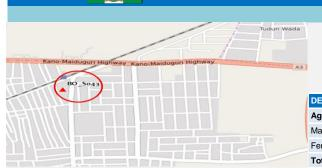




LIVING FAITH CHURCH

Site Profile

DTM



BO_S043

Collective Settlement/Centre

Spontaneous

2-Jul-15

BORNO MAIDUGURI M. C.

BOLORI I

11.837270

13.100790

12	101	Round 18
Households (HH)	Individuals	31 August 2017

DEMOGRAPHICS						
Age/Sex	<1 year	1-5 years	6-17 years	18-59 years	>60 years	Total
Male	4	8	25	11	0	48
Female	5	10	26	12	0	53
Total	9	18	51	23	0	101

NGOSHE

NULL

Safety and Security

VULNERABLE GROUPS			
Pregnant Women		6	5.9%
Breastfeeding Mothers		4	4.0%
Persons with Physical Disabilities		0	0.0%
Persons with Mental Disabilities		0	0.0%
Single Female Headed Households		0	0.0%
Single Male Headed Households		0	0.0%
Older Persons		0	0.0%
Т	otal	10	9.9%

Longitude	
IMOBILIT	v

Site ID

Site Type Site Classification

Admin 1

Admin 2

Admin 3

Latitude

Site Open Date

Place of Origin of Largest IDP Group

Place of Origin of 2nd Largest IDP Group

Area of intended return for Largest IDP Group

Barriers to return home for Largest IDP Group

Lack of safety

Local leader/Community leader

				۰
CITE	MANIAC	ACEN	CY (SMA)	

Main source for obtaining information

Type of SMA	None	Agency Name	NULL
SMA Contact Name	NULL	Phone Number	NULL

SMA Contact Name	NULL	Phone Number	Phone Number		NULL		
SERVICES							
SHELTER							
% families living outside (no shelter)	None	Most needed NFIs			Kitchen sets		
% families living in emergency shelter	None	% HHs with mosquito nets			<25%		
% families living in makeshift shelter	None	% HHs with access to safe cooking fa	acilities		None		
% families living indoors (solid walls)	>75%	% HHs with access to electricity			None		
HEALTH							
Location of health facilities/services	Off-site (<3 km)	Access to health facility/services	Yes				
Health facilities/services provider	Government	Most prevalent health problems	Malaria				
WASH							
Location of site's main water source	Off-site (<10 mn)	Total number functioning toilets		10			
Liters of water per person per day	>15 ltr	Separate male/female toilets	Separate male/female toilets				
Main problems with drinking water	Taste	Separate male/female bathing areas	Separate male/female bathing areas				
FOOD							
Access to food	Yes, on site	Frequency of food distribution		Irregular			
Access to market	Yes	Supplementary feeding for pregnant/l	actant mothers?	No			
Most common source for obtaining food	Cash	Supplementary feeding for children?		Yes			
PROTECTION							
Security provided on-site	Yes	GBV referral mechanism in place		Yes			
Main security provider	Military	Number of women friendly spaces		0			
Most common type of security incident	None	Number of child friendly spaces		0			
Most common type of GBV incident	None	Most reported problem in receiving s	upport		None		
EDUCATION		LIVELIHOOD					
Location of nearest education facility	Off-site	Number of families with source of inc	Number of families with source of income				
% children going to school	<25%	Access to income generating activities	Access to income generating activities Yes				
COMMUNICATION							

Main topic of information requested





BO_S044

Collective Settlement/Centre

Spontaneous 9-Sep-14

BORNO KONDUGA

AUNO / CHABBOL

11.816130

13.067320

GIDAN TALATIN

Site Profile

DTM

Nigeria



 31
 153
 Round 18

 Households (HH)
 Individuals
 31 August 2017

DEMOGRAPHICS						
Age/Sex	<1 year	1-5 years	6-17 years	18-59 years	>60 years	Total
Male	4	15	21	25	4	69
Female	5	17	25	30	7	84
Total	9	32	46	55	11	153

GWOZA TOWN GADAMAYO

AUNO / CHABBOL

VULNERABLE GROUPS			
Pregnant Women		11	7.2%
Breastfeeding Mothers		14	9.2%
Persons with Physical Disabilities		2	1.3%
Persons with Mental Disabilities		3	2.0%
Single Female Headed Households		5	3.3%
Single Male Headed Households		1	0.7%
Older Persons		11	7.2%
	Total	47	30.7%

Longi	tude
MOR	II ITV

Site ID

Site Type Site Classification

Admin 2

Admin 3

Latitude

Site Open Date Admin 1

Place of Origin of Largest IDP Group

BORNO

BORNO

GWOZA

Place of Origin of 2nd Largest IDP Group

BORNO

BORNO

KONDUGA

Place of origin

Barriers to return home for Largest IDP Group

Lack of safety

		CY (SMA)

Type of SMA	None	Agency Name	NULL
SMA Contact Name	NULL	Phone Number	NULL

SMA Contact Name	NULL	Phone Number		NULL		
SERVICES						
SHELTER						
% families living outside (no shelter)	None	Most needed NFIs		Mosquito nets		
% families living in emergency shelter	None	% HHs with mosquito nets			<25%	
% families living in makeshift shelter	None	% HHs with access to safe cooking fa	% HHs with access to safe cooking facilities		None	
% families living indoors (solid walls)	>75%	% HHs with access to electricity			<25%	
HEALTH						
Location of health facilities/services	On-site (<3 km)	Access to health facility/services	Yes			
Health facilities/services provider	Government	Most prevalent health problems	Malaria			
WASH						
Location of site's main water source	On-site (<10 mn)	Total number functioning toilets		7		
Liters of water per person per day	10 - 15 ltr	Separate male/female toilets		No		
Main problems with drinking water	None	Separate male/female bathing areas		No		
FOOD						
Access to food	Yes, on site	Frequency of food distribution		Irregular		
Access to market	Yes	Supplementary feeding for pregnant/la	actant mothers?	Yes		
Most common source for obtaining food	Cash	Supplementary feeding for children?		Yes		
PROTECTION						
Security provided on-site	Yes	GBV referral mechanism in place		No		
Main security provider	Self organized	Number of women friendly spaces		0		
Most common type of security incident	None	Number of child friendly spaces		0		
Most common type of GBV incident	None	Most reported problem in receiving su	pport		None	
EDUCATION		LIVELIHOOD				
Location of nearest education facility	On-site	Number of families with source of income		0		
% children going to school	<50%	Access to income generating activities		No		
COMMUNICATION						
Main source for obtaining information	Friends, neighbors and family	Main topic of information requested			Distribution	



Site ID

Site Type Site Classification

Admin 1

Admin 2

Admin 3 Latitude

Longitude

Site Open Date



Location of nearest education facility

Main source for obtaining information

% children going to school

COMMUNICATION

JAFRA SHAGARI CAMP

Site Profile

DTM



48	275	Round 18
Households (HH)	Individuals	31 August 2017

DEMOGRAPHICS						
Age/Sex	<1 year	1-5 years	6-17 years	18-59 years	>60 years	Total
Male	7	27	34	46	8	122
Female	9	34	48	50	12	153
Total	16	61	82	96	20	275

	BO_S046
	Collective Settlement/Centre
n	Spontaneous
	25-Sep-14
	BORNO
	KONDUGA
	AUNO / CHABBOL
	11.907140
	13.091860

MORILITY			
Place of Origin of Largest IDP Group	BORNO	GWOZA	NGOSHE
Place of Origin of 2nd Largest IDP Group	BORNO	GWOZA	PULKA/BOKKO
Area of intended return for Largest IDP Group	Place of origin		
Barriers to return home for Largest IDP Group	Accessibility		

On-site <50%

Friends, neighbors and family

SITE MANAGEMENT AGENCY (SMA)				
Type of SMA	None	Agency Name	NULL		
SMA Contact Name	NULL	Phone Number		NULL	
SERVICES					
SHELTER					
% families living outside (no shelter)	None	Most needed NFIs		M	osquito nets
% families living in emergency shelter	None	% HHs with mosquito nets			<25%
% families living in makeshift shelter	<25%	% HHs with access to safe cooking fa	acilities		<50%
% families living indoors (solid walls)	>75%	% HHs with access to electricity			<50%
HEALTH					
Location of health facilities/services	On-site (<3 km)	Access to health facility/services	Yes		
Health facilities/services provider	INGO	Most prevalent health problems	Malaria		
WASH					
Location of site's main water source	On-site (<10 mn)	Total number functioning toilets		10	
Liters of water per person per day	>15 ltr	Separate male/female toilets		Yes	
Main problems with drinking water	None	Separate male/female bathing areas		Yes	
FOOD					
Access to food	Yes, on site	Frequency of food distribution		Irregular	
Access to market	Yes	Supplementary feeding for pregnant/l	actant mothers?	Yes	
Most common source for obtaining foo	d Cash	Supplementary feeding for children?		Yes	
PROTECTION					
Security provided on-site	Yes	GBV referral mechanism in place		No	
Main security provider	Self organized	Number of women friendly spaces	Number of women friendly spaces		
Most common type of security incident	None	Number of child friendly spaces	Number of child friendly spaces		
Most common type of GBV incident	None	Most reported problem in receiving so	upport	Not enough a	assistance for all entitled
EDUCATION		LIVELIHOOD			

Number of families with source of income

Access to income generating activities

Main topic of information requested

0

Yes

Distribution

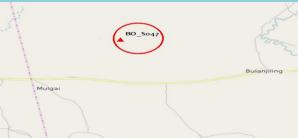




MUNA GARAGE EL BADAWE

Site Profile

DTM



BO_S047

Collective Settlement/Centre

Spontaneous

10-Sep-14

BORNO

JERE DUSUMAN

11.873180 13.250460

3884	20089	Round 18
Households (HH)	Individuals	31 August 2017

DEMOGRAPHICS						
Age/Sex	<1 year	1-5 years	6-17 years	18-59 years	>60 years	Total
Male	385	2,056	2,883	2,920	428	8,672
Female	477	2,513	3,523	4,382	522	11,417
Total	862	4,569	6,406	7,302	950	20,089

VULNERABLE GROUPS		
Pregnant Women	638	3.2%
Breastfeeding Mothers	1,262	6.3%
Persons with Physical Disabilities	180	0.9%
Persons with Mental Disabilities	32	0.2%
Single Female Headed Households	500	2.5%
Single Male Headed Households	40	0.2%
Older Persons	950	4.7%
Tot	al 3602	17.9%

Longitude
MOBILITY

Site ID

Site Type Site Classification

Admin 1

Admin 2

Admin 3 Latitude

Site Open Date

Place of Origin of Largest IDP Group BORNO JERE DUSUMAN
Place of Origin of 2nd Largest IDP Group BORNO MAFA LOSKURI

Area of intended return for Largest IDP Group Place of origin

Barriers to return home for Largest IDP Group House damaged/destroyed

SITE I	MANAG	EMENT	AGEN	CY (SMA)	

Type of SMA	Government	Agency Name	SEMA
SMA Contact Name	SEMA	Phone Number	8126451695

SERVICES						
SHELTER						
% families living outside (no shelter)	None	Most needed NFIs	Most needed NFIs		Kitchen sets	
% families living in emergency shelter	<50%	% HHs with mosquito nets			<25%	
% families living in makeshift shelter	<75%	% HHs with access to safe cooking fa	cilities		<25%	
% families living indoors (solid walls)	None	% HHs with access to electricity			None	
HEALTH						
Location of health facilities/services	On-site (<3 km)	Access to health facility/services	Yes			
Health facilities/services provider	INGO	Most prevalent health problems	Malaria			
WASH						
Location of site's main water source	On-site (<10 mn)	Total number functioning toilets		175		
Liters of water per person per day	10 - 15 ltr	Separate male/female toilets		Yes		
Main problems with drinking water	None	Separate male/female bathing areas		No		
FOOD						
Access to food	Yes, on site	Frequency of food distribution		Every 2 weeks		
Access to market	Yes	Supplementary feeding for pregnant/la	actant mothers?	Yes		
Most common source for obtaining food	Distribution	Supplementary feeding for children?		Yes		
PROTECTION						
Security provided on-site	Yes	GBV referral mechanism in place		No		
Main security provider	Military	Number of women friendly spaces		0		
Most common type of security incident	None	Number of child friendly spaces		0		
Most common type of GBV incident	None	Most reported problem in receiving su	pport	Not enough	assistance for a	all entitled
EDUCATION		LIVELIHOOD				
Location of nearest education facility	On-site	Number of families with source of income		1000		
% children going to school	<75%	Access to income generating activities		Yes		
COMMUNICATION						
Main source for obtaining information	Local leader/Community leader	Main topic of information requested			Distribution	





KASUWA SHANU GIDAN KIFI

Site Profile

DTM



45 193 Round 18 Households (HH) Individuals 31 August 2017

DEMOGRAPHICS						
Age/Sex	<1 year	1-5 years	6-17 years	18-59 years	>60 years	Total
Male	11	16	32	25	7	91
Female	13	11	35	40	3	102
Total	24	27	67	65	10	193

Site ID	BO_S048
Site Type	Collective Settlement/Centre
Site Classification	Spontaneous
Site Open Date	12-Dec-14
Admin 1	BORNO
Admin 2	MAIDUGURI M. C.
Admin 3	GAMBORU LIBERTY
Latitude	11.857750
Longitude	13.181040
Longitude	13.101040

VULNERABLE GROUPS		
Pregnant Women	6	3.1%
Breastfeeding Mothers	20	10.4%
Persons with Physical Disabilities	1	0.5%
Persons with Mental Disabilities	0	0.0%
Single Female Headed Households	4	2.1%
Single Male Headed Households	0	0.0%
Older Persons	10	5.2%
Total	41	21.2%

Place of Origin of Largest IDP Group Place of Origin of 2nd Largest IDP Group Area of intended return for Largest IDP Group

BORNO MONGUNO MONGUNO BORNO ABADAM YITUWA Place of origin

Lack of safety

Barriers to return home for Largest IDP Group
SITE MANAGEMENT AGENCY (SMA)

Type of SMA	None	Agency Name	NULL
SMA Contact Name	NULL	Phone Number	NULL

כ	_	ĸ	V١	U	_	3

MOBILITY

SHELTER			
% families living outside (no shelter)	None	Most needed NFIs	Mosquito nets
% families living in emergency shelter	None	% HHs with mosquito nets	<25%
% families living in makeshift shelter	None	% HHs with access to safe cooking facilities	<25%
% families living indoors (solid walls)	>75%	% HHs with access to electricity	<25%
HEALTH			
Location of health facilities/services	On-site (<3 km)	Access to health facility/services Yes	

Health facilities/services provider	Government	Most prevalent health problems	Malaria	
WASH				
	0 " (10)	Takaharan Laur Cardan tahun tahun		

Main problems with drinking water	None	Separate male/female bathing areas	No
Liters of water per person per day	10 - 15 ltr	Separate male/female toilets	No
Location of Site's main water source	On-site (<10 mm)	Total number functioning tollets	U

Access to food

Access to food	Yes, on site	Frequency of food distribution	Irregular
Access to market	Yes	Supplementary feeding for pregnant/lactant mothers?	No
Most common source for obtaining food	Cash	Supplementary feeding for children?	No

Off-site

<50%

PROTECTION

EDUCATION		LIVELIHOOD			
Most common type of GBV incident None		Most reported problem in receiving support		None	
Most common type of security incident	None	Number of child friendly spaces	0		
Main security provider	Self organized	Number of women friendly spaces	0		
Security provided on-site	Yes	GBV referral mechanism in place	No		

Number of families with source of income

Access to income generating activities

0

COMMUNICATION

% children going to school

Location of nearest education facility

Main source for obtaining information	Local leader/Community leader	Main topic of information requested	Situation in areas of origin
---------------------------------------	-------------------------------	-------------------------------------	------------------------------





SITE MANAGEMENT AGENCY (SMA)

MUNA DA'ALTI 2

Site Profile

>60 years

18-59 years

DTM

Total



40	239	Round 18
Households (HH)	Individuals	31 August 2017

6-17 years

			Male	8	11	35	45	5	104
		54-141	Female	10	21	45	48	11	135
			Total	18	32	80	93	16	239
Site ID	BO_S050		VULNERA	BLE GROUPS					
Site Type	Collective Settlement/Centre		Pregnant V	Vomen			5	2.1%	
Site Classification	Spontaneous		Breastfeed	ing Mothers			18	7.5%	
Site Open Date	12-Dec-15		Persons wi	th Physical Disa	abilities		0	0.0%	
Admin 1	BORNO		Persons with Mental Disabilities				3	1.3%	
Admin 2	JERE		Single Female Headed Households				2	0.8%	
Admin 3	DUSUMAN		Single Male	e Headed House	eholds		0	0.0%	
Latitude	11.868430		Older Pers	ons			16	6.7%	
Longitude	13.250250					Total	44	18.4%	

<1 year

1-5 years

DILITY	
gitude	13.250250
ude	11.868430
nin 3	DUSUMAN
nin 2	JERE
nin 1	BORNO
e Open Date	12-Dec-15
· Ciacomication	

MOBILITY			
Place of Origin of Largest IDP Group	BORNO	JERE	DUSUMAN
Place of Origin of 2nd Largest IDP Group	BORNO	JERE	DUSUMAN
Area of intended return for Largest IDP Group	Place of origin		
Barriers to return home for Largest IDP Group	Lack of safety		

Type of SMA	None	Agency Name			NULL	
SMA Contact Name	NULL	Phone Number		NULL		
SERVICES						
SHELTER						
% families living outside (no shelter)	None	Most needed NFIs		N	losquito nets	
% families living in emergency shelter	<25%	% HHs with mosquito nets			<50%	
% families living in makeshift shelter	>75%	% HHs with access to safe cooking f	acilities		<25%	
% families living indoors (solid walls)	None	% HHs with access to electricity			None	
HEALTH						
Location of health facilities/services	Off-site (<3 km)	Access to health facility/services	Yes			
Health facilities/services provider	INGO	Most prevalent health problems	Malaria			
WASH						
Location of site's main water source	Off-site (<10 mn)	Total number functioning toilets		3		
Liters of water per person per day	10 - 15 ltr	Separate male/female toilets		No		
Main problems with drinking water	None	Separate male/female bathing areas		No		
FOOD						
Access to food	Yes, off site	Frequency of food distribution		Irregular		
Access to market	Yes	Supplementary feeding for pregnant/	Supplementary feeding for pregnant/lactant mothers?			
Most common source for obtaining foo	od Distribution	Supplementary feeding for children?	Supplementary feeding for children?			
PROTECTION						
Security provided on-site	Yes	GBV referral mechanism in place		No		
Main security provider	Self organized	Number of women friendly spaces		0		

WAGII						
Location of site's main water source	Off-site (<10 mn)	Tot	tal number functioning toilets	3		
Liters of water per person per day	10 - 15 ltr	Se	parate male/female toilets	No		
Main problems with drinking water	None	Se	parate male/female bathing areas	No		
FOOD						
Access to food	Yes, off site	Fre	equency of food distribution	Irregular		
Access to market	Yes	Su	pplementary feeding for pregnant/lactant mothers?	No		
Most common source for obtaining food	Distribution	Su	pplementary feeding for children?	No		
PROTECTION						
Security provided on-site	Yes	GB	BV referral mechanism in place	No		
Main security provider	Self organized	Nu	ımber of women friendly spaces	0		
Most common type of security incident	None	Nu	ımber of child friendly spaces	0		
Most common type of GBV incident	None	Mo	ost reported problem in receiving support	Not enough a	assistance for al	entitled
EDUCATION		LIV	VELIHOOD			
Location of nearest education facility	Off-site	Nu	imber of families with source of income	100		
% children going to school	<50%	Ace	cess to income generating activities	Yes		
COMMUNICATION						
Main source for obtaining information	Local leader/Community leader	Ма	ain topic of information requested	Registration		





MUNA DA'ALTI 3

Site Profile

DTM





Site ID	BO_S051
Site Type	Camp
Site Classification	Spontaneous
Site Open Date	10-Sep-14
Admin 1	BORNO
Admin 2	JERE
Admin 3	DUSUMAN
Latitude	11.868170
Longitude	13.253860

29 156 Round 18 Households (HH) Individuals 31 August 2017

DEMOGRAPHICS								
Age/Sex	<1 year	1-5 years	6-17 years	18-59 years	>60 years	Total		
Male	4	10	21	30	7	72		
Female	6	14	27	32	5	84		
Total	10	24	48	62	12	156		
VULNERABLE GROUPS								

VULNERABLE GROUPS		
Pregnant Women	2	1.3%
Breastfeeding Mothers	19	12.2%
Persons with Physical Disabilities	4	2.6%
Persons with Mental Disabilities	1	0.6%
Single Female Headed Households	0	0.0%
Single Male Headed Households	0	0.0%
Older Persons	12	7.7%
Tota	d 38	24.4%

M			

Place of Origin of Largest IDP Group
Place of Origin of 2nd Largest IDP Group
Area of intended return for Largest IDP Group
Barriers to return home for Largest IDP Group

SITE MANAGEMENT AGENCY (SMA)

BORNO MAFA TAMSU NGAMDUA
BORNO BAMA SHEHURI / HAUSARI / MAIRI
Place of origin

Lack of safety

Type of SMA	None		Agency Name		NULL		
SMA Contact Name	1	NULL	Phone Number		NULL		
SERVICES							
SHELTER							
% families living outside ((no shelter)	<25%	Most needed NFIs		BI	ankets/Mats	
% families living in emerg	gency shelter	None	% HHs with mosquito nets			<25%	
% families living in makes	shift shelter	<75%	% HHs with access to safe cooking fa	cilities		None	
% families living indoors ((solid walls)	<25%	% HHs with access to electricity			None	
HEALTH							
Location of health facilitie	s/services	Off-site (<3 km)	Access to health facility/services	Yes			
Health facilities/services p	provider	INGO	Most prevalent health problems	Cough			
WASH							
Location of site's main wa	ater source	Off-site (<10 mn)	Total number functioning toilets		10		
Liters of water per persor	n per day	10 - 15 ltr	Separate male/female toilets		No		
Main problems with drinki	ing water	None	Separate male/female bathing areas		No		
FOOD							
Access to food		Yes, on site	Frequency of food distribution		Irregular		
Access to market		Yes	Supplementary feeding for pregnant/la	ctant mothers?	No		
Most common source for	obtaining food	Cash	Supplementary feeding for children?		No		
PROTECTION							
Security provided on-site		Yes	GBV referral mechanism in place		No		
Main security provider		Self organized	Number of women friendly spaces		0		
Most common type of sec	curity incident	None	Number of child friendly spaces		0		
Most common type of GB	3V incident	None	Most reported problem in receiving support None		None		
EDUCATION			LIVELIHOOD				
Location of nearest educa	ation facility	On-site	Number of families with source of income		20		
% children going to school	ol	<25%	Access to income generating activities		Yes		
COMMUNICATION							
Main source for obtaining	information	Local leader/Community leader	Main topic of information requested		[Distribution	



Site ID

Site Type Site Classification

Admin 2

Admin 3

Latitude

Longitude

Site Open Date Admin 1



KAWARMELA

Site Profile

DTM



BO_S053

Collective Settlement/Centre

Spontaneous 25-Sep-14

BORNO MAIDUGURI M. C.

SHEHURI NORTH

11.855710

13.161910

SITE MANAGEMENT AGENCY (SMA)

351	1839	Round 18
Households (HH)	Individuals	31 August 201

DEMOGRAPHICS						
Age/Sex	<1 year	1-5 years	6-17 years	18-59 years	>60 years	Total
Male	15	73	262	254	21	625
Female	24	118	399	586	87	1,214
Total	39	191	661	840	108	1,839

VULNERABLE GROUPS		
Pregnant Women	31	1.7%
Breastfeeding Mothers	51	2.8%
Persons with Physical Disabilities	0	0.0%
Persons with Mental Disabilities	0	0.0%
Single Female Headed Households	28	1.5%
Single Male Headed Households	0	0.0%
Older Persons	108	5.9%
Total	218	11.9%

MOBILITY			
Place of Origin of Largest IDP Group	BORNO	KONDUGA	KONDUGA
Place of Origin of 2nd Largest IDP Group	BORNO	BAMA	NULL
Area of intended return for Largest IDP Group	Place of origin		
Barriers to return home for Largest IDP Group	Accessibility		

Type of SMA	INGO		Agency Name		MEDECINE DU MONDE		
SMA Contact Name	MEDECIN	NE DU MONDE	Phone Number		8025500348		
SERVICES							
SHELTER							
% families living outsi	ide (no shelter)	None	Most needed NFIs	Most needed NFIs		Blankets/Mats	
% families living in emergency shelter		>75%	% HHs with mosquito nets	% HHs with mosquito nets		<75%	
% families living in makeshift shelter		None	% HHs with access to safe cooking fa	% HHs with access to safe cooking facilities		None	
% families living indoo	ors (solid walls)	<25%	% HHs with access to electricity	% HHs with access to electricity		None	
HEALTH							
Location of health fac	cilities/services	On-site (<3 km)	Access to health facility/services	Access to health facility/services Yes			
Health facilities/service	ces provider	INGO	Most prevalent health problems	Most prevalent health problems Malaria			
WASH							
Location of site's main water source		On-site (<10 mn)	Total number functioning toilets	Total number functioning toilets			
Liters of water per person per day		>15 ltr	Separate male/female toilets	Separate male/female toilets			
Main problems with drinking water		None	Separate male/female bathing areas	Separate male/female bathing areas			
FOOD							
Access to food		Yes, on site	Frequency of food distribution	Frequency of food distribution			
Access to market		Yes	Supplementary feeding for pregnant/le	Supplementary feeding for pregnant/lactant mothers?			
Most common source	e for obtaining food	Distribution	Supplementary feeding for children?	Supplementary feeding for children?			
PROTECTION							
Security provided on-	site	Yes	GBV referral mechanism in place	GBV referral mechanism in place			
Main security provider		Police	Number of women friendly spaces	Number of women friendly spaces			
Most common type of	f security incident	None	Number of child friendly spaces	Number of child friendly spaces			
Most common type of	f GBV incident	None	Most reported problem in receiving su	Most reported problem in receiving support		None	
EDUCATION			LIVELIHOOD				
Location of nearest e	ducation facility	On-site	Number of families with source of ince	Number of families with source of income			
% children going to so	chool	>75%	Access to income generating activitie	Access to income generating activities			
COMMUNICATION							
Main source for obtaining information		Local leader/Community leader	Main topic of information requested	Main topic of information requested		Distribution	





ORJI KALU HOUSE

Site Profile

Situation in areas of origin

DTM



Collective Settlement/Centre

Spontaneous 1-Sep-14

> BORNO JERE

MAIRI

11.816130

13.189780

26	138	Round 18
Households (HH)	Individuals	31 August 2017

DEMOGR <i>A</i>	APHICS					
Age/Sex	<1 year	1-5 years	6-17 years	18-59 years	>60 years	Total
Male	7	12	24	21	2	66
Female	8	16	19	26	3	72
Total	15	28	43	47	5	138

VULNERABLE GROUPS		
Pregnant Women	6	4.3%
Breastfeeding Mothers	22	15.9%
Persons with Physical Disabilities	2	1.4%
Persons with Mental Disabilities	0	0.0%
Single Female Headed Households	2	1.4%
Single Male Headed Households	4	2.9%
Older Persons	5	3.6%
Tot	al 41	29.7%

MO	ы	••	
IVIU	ы	 - 1	

Site Type Site Classification

Admin 2

Admin 3 Latitude

Longitude

Site Open Date Admin 1

Place of Origin of Largest IDP Group BORNO BAMA NULL

Place of Origin of 2nd Largest IDP Group BORNO KONDUGA NULL

Area of intended return for Largest IDP Group Place of origin

Barriers to return home for Largest IDP Group

House damaged/destroyed

Friends, neighbors and family

CITE	MANIAC	ACEN	CY (SMA	11

Main source for obtaining information

Type of SMA	None	Agency Name	NULL
SMA Contact Name	NULL	Phone Number	NULL

SMA Contact Name	NULL	Phone Number	Phone Number		NULL	
SERVICES						
SHELTER						
% families living outside (no shelter)	None	Most needed NFIs			Kitchen sets	
% families living in emergency shelter	None	% HHs with mosquito nets			<25%	
% families living in makeshift shelter	None	% HHs with access to safe cooking fa	acilities		<25%	
% families living indoors (solid walls)	>75%	% HHs with access to electricity			None	
HEALTH						
Location of health facilities/services	On-site (<3 km)	Access to health facility/services	Yes			
Health facilities/services provider	Government	Most prevalent health problems	Fever			
WASH						
Location of site's main water source	On-site (<10 mn)	Total number functioning toilets		0		
Liters of water per person per day	>15 ltr	Separate male/female toilets	Separate male/female toilets			
Main problems with drinking water	None	Separate male/female bathing areas		Yes		
FOOD						
Access to food	Yes, on site	Frequency of food distribution		Irregular		
Access to market	Yes	Supplementary feeding for pregnant/I	actant mothers?	No		
Most common source for obtaining food	Cash	Supplementary feeding for children?		Yes		
PROTECTION						
Security provided on-site	Yes	GBV referral mechanism in place		No		
Main security provider	Local Authorities	Number of women friendly spaces		0		
Most common type of security incident	None	Number of child friendly spaces	Number of child friendly spaces			
Most common type of GBV incident	None	Most reported problem in receiving su	Most reported problem in receiving support		None	
EDUCATION		LIVELIHOOD				
Location of nearest education facility	On-site	Number of families with source of inc	ome	0		
% children going to school	<50%	Access to income generating activities Yes				
COMMUNICATION						





GENERAL HOSPITAL BAMA

Site Profile

DTM



4728	14908	Round 18
Households (HH)	Individuals	31 August 2017

DEMOGR/	APHICS					
Age/Sex	<1 year	1-5 years	6-17 years	18-59 years	>60 years	Total
Male	241	998	2,020	2,348	899	6,506
Female	190	801	2,321	3,978	1,112	8,402
Total	431	1,799	4,341	6,326	2,011	14,908

	_	
VULNERABLE GROUPS		
Pregnant Women	1,112	7.5%
Breastfeeding Mothers	823	5.5%
Persons with Physical Disabilities	0	0.0%
Persons with Mental Disabilities	0	0.0%
Single Female Headed Households	1,790	12.0%
Single Male Headed Households	210	1.4%
Older Persons	2,011	13.5%
Tot	al 5946	39.9%

Site iD	DO_3031
Site Type	Camp
Site Classification	Spontaneous
Site Open Date	NULL
Admin 1	BORNO
Admin 2	BAMA
Admin 3	KASUGULA
Latitude	11.531380
Longitude	13.687220

MOBILITY

Place of Origin of Largest IDP Group
Place of Origin of 2nd Largest IDP Group
Area of intended return for Largest IDP Group
Barriers to return home for Largest IDP Group

BORNO	BAMA	KUMSHE /NDUGUNO
BORNO	BAMA	DIPCHARI / JERE / DAR-JAMAL / KO
Place of origin		

SITE MANAGEMENT AGENCY (S	SMA)
---------------------------	------

Type of SMA	Government	Agency Name	SEMA
SMA Contact Name	SEMA	Phone Number	8036550233

Lack of safety

SMA Contact Name	SEMA	Phone Number		8036550233		
SERVICES						
SHELTER						
% families living outside (no shelter)	None	Most needed NFIs		ВІ	Blankets/Mats	
% families living in emergency shelter	<75%	% HHs with mosquito nets				
% families living in makeshift shelter	<25%	% HHs with access to safe cooking facilities		>75%		
% families living indoors (solid walls)	<25%	% HHs with access to electricity			None	
HEALTH						
Location of health facilities/services	On-site (<3 km)	Access to health facility/services	Yes			
Health facilities/services provider	INGO	Most prevalent health problems	Fever			
WASH						
Location of site's main water source	On-site (<10 mn)	Total number functioning toilets		180		
Liters of water per person per day	>15 ltr	Separate male/female toilets		No		
Main problems with drinking water	None	Separate male/female bathing areas		No		
FOOD						
Access to food	Yes, on site	Frequency of food distribution		Every 2 weeks		
Access to market	Yes	Supplementary feeding for pregnant/la	actant mothers?	No		
Most common source for obtaining food	Distribution	Supplementary feeding for children?		Yes		
PROTECTION						
Security provided on-site	Yes	GBV referral mechanism in place		Yes		
Main security provider	Military	Number of women friendly spaces		2		
Most common type of security incident	None	Number of child friendly spaces		8		
Most common type of GBV incident	None	Most reported problem in receiving su	ipport		None	
EDUCATION		LIVELIHOOD				
Location of nearest education facility	On-site	Number of families with source of income		0		
% children going to school	<75%	Access to income generating activities	Yes			
COMMUNICATION						
Main source for obtaining information	Friends, neighbors and family	Main topic of information requested		Other	relief assistance	



Site Open Date Admin 1

Admin 2

Admin 3

Latitude

Longitude

% children going to school

Main source for obtaining information

COMMUNICATION



BOARDING SCHOOL

Site Profile

>60 years

18-59 years

Yes

Access to services



Total 2,799 3,323 6,122



BORNO

KONDUGA

KONDUGA

11.662300

13.396670

1032	6122	Round 18
Households (HH)	Individuals	31 August 2017

6-17 years

		robe	Male	157	606	826	964	246
		Maram	Female	192	741	1,011	1,178	201
			Total	349	1,347	1,837	2,142	447
Site ID	BO_S058		VULNERA	BLE GROUPS				
Site Type	Collective Settlement/Centre		Pregnant W	/omen			412	6.7%
Site Classification	Spontaneous		Breastfeedi	ng Mothers			530	8.7%
Site Open Date	NULL		Persons wit	th Physical Disa	bilities		5	0.1%

DEMOGRAPHICS

Age/Sex <1 year

Pregnant Women	412	6.7%
Breastfeeding Mothers	530	8.7%
Persons with Physical Disabilities	5	0.1%
Persons with Mental Disabilities	4	0.1%
Single Female Headed Households	32	0.5%
Single Male Headed Households	19	0.3%
Older Persons	447	7.3%
Total	1449	23.7%

1-5 years

MODILITY				
Place of Origin of Largest IDP Group	BORNO	KONDUGA	KELUMIRI / NGALBI AMARI / YALE	
Place of Origin of 2nd Largest IDP Group	BORNO	KONDUGA	KAWURI	
Area of intended return for Largest IDP Group	Place of origin			
Barriers to return home for Largest IDP Group	House damaged/destroyed			

<75%

Local leader/Community leader

SITE MANAGEMENT AGENCY (S	MA)					
Type of SMA	Government	Agency Name	SEMA			
SMA Contact Name	SEMA	Phone Number		N/A		
SERVICES						
SHELTER						
% families living outside (no shelter)	<25%	Most needed NFIs		N	Mosquito nets	
% families living in emergency shelter	<75%	% HHs with mosquito nets			<25%	
% families living in makeshift shelter	None	% HHs with access to safe cooking fa	cilities		<25%	
% families living indoors (solid walls)	<25%	% HHs with access to electricity None				
HEALTH						
Location of health facilities/services	On-site (<3 km)	Access to health facility/services	Yes			
Health facilities/services provider	INGO	Most prevalent health problems	Cough			
WASH						
Location of site's main water source	On-site (<10 mn)	Total number functioning toilets		110		
Liters of water per person per day	10 - 15 ltr	Separate male/female toilets		No		
Main problems with drinking water	None	Separate male/female bathing areas		No		
FOOD						
Access to food	Yes, on site	Frequency of food distribution		Irregular		
Access to market	Yes	Supplementary feeding for pregnant/la	ctant mothers?	Yes		
Most common source for obtaining food	Distribution	Supplementary feeding for children?		Yes		
PROTECTION						
Security provided on-site	Yes	GBV referral mechanism in place		No		
Main security provider	Military	Number of women friendly spaces		0		
Most common type of security incident	None	Number of child friendly spaces		2		
Most common type of GBV incident	None	Most reported problem in receiving su	pport	Not enough	assistance for a	all entitled
EDUCATION		LIVELIHOOD				
Location of nearest education facility	On-site	Number of families with source of inco	ome	0		

Access to income generating activities





GOVERNMENT GIRLS SECONDARY SCHOOL (GGSS)

Age/Sex

Male

Female

Site Profile





Site ID	BO_S059
Site Type	Collective Settlement/Centre
Site Classification	Spontaneous
Site Open Date	11-Nov-15
Admin 1	BORNO
Admin 2	MONGUNO
Admin 3	MONGUNO
Latitude	12.679540
Longitude	13.623060

3571

<1 year

1,077

1,118

2,195

24303

Round 18 31 August 2017

Households (HH)

1-5 years

2,642

2,702

5,344

In			

6-17 years

3,788

3,802

7,590

18-59 yea

3,916

3,942

7,858

rs	>60 years	Total
	654	12,077
	662	12,226

Situation in areas of origin

24,303

VULNERABLE GROUPS			
Pregnant Women		243	1.0%
Breastfeeding Mothers		2,851	11.7%
Persons with Physical Disabilities		12	0.0%
Persons with Mental Disabilities		9	0.0%
Single Female Headed Households		1,325	5.5%
Single Male Headed Households		41	0.2%
Older Persons		1,316	5.4%
To	otal	5797	23.9%

10		

Place of Origin of Largest IDP Group
Place of Origin of 2nd Largest IDP Group
Area of intended return for Largest IDP Group
Barriers to return home for Largest IDP Group

SITE MANAGEMENT AGENCY (SMA)

Main source for obtaining information

BORNO MARTE NULL
BORNO MARTE NJINE

Main topic of information requested

Place of origin

Friends, neighbors and family

House damaged/destroyed

Type of SMA	Governmen	nt	· ·	Agency Name		SEMA	
SMA Contact Name	SEMA		F	Phone Number		NULL	
SERVICES							
SHELTER							
% families living out	side (no shelter)	None	N	Most needed NFIs	Kitche		litchen sets
% families living in 6	emergency shelter	<25%	o,	% HHs with mosquito nets			<75%
% families living in r	makeshift shelter	<75%	Q	% HHs with access to safe cooking fa	acilities		>75%
% families living ind	oors (solid walls)	<25%	Q	% HHs with access to electricity			None
HEALTH							
Location of health fa	acilities/services	On-site (<3 km)	Į.	Access to health facility/services Yes			
Health facilities/serv	vices provider	INGO	P	Most prevalent health problems	Fever		
WASH							
Location of site's ma	ain water source	On-site (<10 mn)	1	Total number functioning toilets		72	
Liters of water per p	erson per day	>15 ltr	5	Separate male/female toilets		Yes	
Main problems with	drinking water	None	5	Separate male/female bathing areas		Yes	
FOOD							
Access to food		Yes, on site	F	Frequency of food distribution		Once a month	
Access to market		Yes	5	Supplementary feeding for pregnant/	lactant mothers?	Yes	
Most common source	ce for obtaining food	Cash	5	Supplementary feeding for children?		Yes	
PROTECTION							
Security provided or	n-site	Yes	(GBV referral mechanism in place		No	
Main security provid	ler	Self organized	1	Number of women friendly spaces		0	
Most common type	of security incident	None	1	Number of child friendly spaces		0	
Most common type	of GBV incident	None	N	Most reported problem in receiving s	upport		None
EDUCATION			L	LIVELIHOOD			
Location of nearest	education facility	On-site	1	Number of families with source of inc	ome	0	
% children going to	school	<50%	A	Access to income generating activitie	es	Yes	
COMMUNICATION							



THOUSE MANY

GAJIRAM CENTRAL PRI. SCH. 1

Site Profile

Safety and Security

DTM



12	
Site ID	BO_S062
Site Type	Collective Settlement/Centre
Site Classification	Spontaneous
Site Open Date	18-Jan-16
Admin 1	BORNO
Admin 2	NGANZAI
Admin 3	GAJIRAM
Latitude	12.394030
Longitude	13.207740

Main source for obtaining information

 109
 606
 Round 18

 Households (HH)
 Individuals
 31 August 2017

DEMOGR/	APHICS					
Age/Sex	<1 year	1-5 years	6-17 years	18-59 years	>60 years	Total
Male	23	52	97	114	9	295
Female	19	51	102	128	11	311
Total	42	103	199	242	20	606
VIII NEDA	PLE CROUPS					

VULNERABLE GROUPS		
Pregnant Women	44	7.3%
Breastfeeding Mothers	52	8.6%
Persons with Physical Disabilities	2	0.3%
Persons with Mental Disabilities	4	0.7%
Single Female Headed Households	12	2.0%
Single Male Headed Households	3	0.5%
Older Persons	20	3.3%
Total	137	22.6%

MOBILITY			
Place of Origin of Largest IDP Group	BORNO	NGANZAI	BADU
Place of Origin of 2nd Largest IDP Group	BORNO	GUZAMALA	NULL
Area of intended return for Largest IDP Group	Place of origin		
Barriers to return home for Largest IDP Group	Lack of safety		

SITE MANAGEMENT AGENCY (SM	A)						
Type of SMA	None		Agency Name		NULL		
SMA Contact Name	NULL		Phone Number		NULL		
SERVICES							
SHELTER							
% families living outside (no shelter)		None	Most needed NFIs		M	osquito nets	
% families living in emergency shelter		None	% HHs with mosquito nets			<75%	
% families living in makeshift shelter		<25%	% HHs with access to safe cooking fa	acilities		<50%	
% families living indoors (solid walls)		>75%	% HHs with access to electricity			None	
HEALTH							
Location of health facilities/services		Off-site (<3 km)	Access to health facility/services	Yes			
Health facilities/services provider		NGO	Most prevalent health problems	Diarrhea			
WASH							
Location of site's main water source		Off-site (<10 mn)	Total number functioning toilets		2		
Liters of water per person per day		5 - 10 ltr	Separate male/female toilets		No		
Main problems with drinking water		None	Separate male/female bathing areas		No		
FOOD							
Access to food		Yes, on site	Frequency of food distribution		Irregular		
Access to market		Yes	Supplementary feeding for pregnant/	lactant mothers?	No		
Most common source for obtaining food		Cash	Supplementary feeding for children?		No		
PROTECTION							
Security provided on-site		Yes	GBV referral mechanism in place		No		
Main security provider		Self organized	Number of women friendly spaces		0		
Most common type of security incident		None	Number of child friendly spaces		0		
Most common type of GBV incident		None	Most reported problem in receiving s	upport	Ion-affected groups a	are given huma	initarian assistanc
EDUCATION			LIVELIHOOD				
Location of nearest education facility		On-site	Number of families with source of inc	ome	89		
% children going to school		<25%	Access to income generating activities	s	Yes		
COMMUNICATION							

Main topic of information requested

Local leader/Community leader





GAJIRAM CENTRAL PRI. SCH. 2





	2 °
Site ID	BO_S063
Site Type	Collective Settlement/Centre
Site Classification	Spontaneous
Site Open Date	1-Apr-16
Admin 1	BORNO
Admin 2	NGANZAI
Admin 3	GAJIRAM
Latitude	12.494400
Longitude	13.216820

SITE MANAGEMENT AGENCY (SMA)

 177
 985
 Round 18

 Households (HH)
 Individuals
 31 August 2017

tal
42
43
35

VULNERABLE GROUPS			
Pregnant Women		90	9.1%
Breastfeeding Mothers		95	9.6%
Persons with Physical Disabilities		7	0.7%
Persons with Mental Disabilities		3	0.3%
Single Female Headed Households		11	1.1%
Single Male Headed Households		5	0.5%
Older Persons		52	5.3%
	Total	263	26.7%

MOBILITY			
Place of Origin of Largest IDP Group	BORNO	MONGUNO	MOFIO
Place of Origin of 2nd Largest IDP Group	BORNO	NGANZAI	SUGUNDURE
Area of intended return for Largest IDP Group	Place of origin		
Barriers to return home for Largest IDP Group	Lack of safety		

	V /					
Type of SMA	None		Agency Name	NULL		
SMA Contact Name	NULL		Phone Number		NULL	
SERVICES						
SHELTER						
% families living outside (no sh	nelter)	<25%	Most needed NFIs		Blankets/Ma	
% families living in emergency	shelter	None	% HHs with mosquito nets			<75%
% families living in makeshift s	helter	<25%	% HHs with access to safe cooking fa	acilities		<25%
% families living indoors (solid	walls)	<75%	% HHs with access to electricity			None
HEALTH						
Location of health facilities/ser	vices	On-site (<3 km)	Access to health facility/services	Yes		
Health facilities/services provide	der	NGO	Most prevalent health problems	Diarrhea		
WASH						
Location of site's main water so	ource	On-site (<10 mn)	Total number functioning toilets		0	
Liters of water per person per of	day	5 - 10 ltr	Separate male/female toilets		No	
Main problems with drinking wa	ater	None	Separate male/female bathing areas		No	
FOOD						
Access to food		Yes, on site	Frequency of food distribution		Irregular	
Access to market		Yes	Supplementary feeding for pregnant/	lactant mothers?	No	
Most common source for obtain	ning food	Cash	Supplementary feeding for children?		No	
PROTECTION						
Security provided on-site		Yes	GBV referral mechanism in place		No	
Main security provider		Self organized	Number of women friendly spaces		0	
Most common type of security i	incident	None	Number of child friendly spaces		0	
Most common type of GBV inci	ident	None	Most reported problem in receiving so	upport		None
EDUCATION			LIVELIHOOD			
Location of nearest education f	facility	None	Number of families with source of inc	ome	150	
% children going to school		None	Access to income generating activities	es	Yes	
COMMUNICATION						
Main source for obtaining infor	mation	Religious leader	Main topic of information requested		Safe	ty and Security



L.G QUARTERS

Safety and Security





Site ID	BO_S064
Site Type	Collective Settlement/Centre
Site Classification	Spontaneous
Site Open Date	15-Feb-16
Admin 1	BORNO
Admin 2	NGANZAI
Admin 3	GAJIRAM
Latitude	12.484980
Longitude	13.211420

SITE MANAGEMENT AGENCY (SMA)

COMMUNICATION

Main source for obtaining information

 789
 4337
 Round 18

 Households (HH)
 Individuals
 31 August 2017

DEMOGRAPHICS						
Age/Sex	<1 year	1-5 years	6-17 years	18-59 years	>60 years	Total
Male	187	295	588	781	137	1,988
Female	158	359	716	954	162	2,349
Total	345	654	1,304	1,735	299	4,337
VULNERA	BLE GROUPS					

VULNERABLE GROUPS		
Pregnant Women	201	4.6%
Breastfeeding Mothers	362	8.3%
Persons with Physical Disabilities	6	0.1%
Persons with Mental Disabilities	5	0.1%
Single Female Headed Households	26	0.6%
Single Male Headed Households	5	0.1%
Older Persons	299	6.9%
Total	904	20.8%

MOBILITY			
Place of Origin of Largest IDP Group	BORNO	MONGUNO	ZULUM
Place of Origin of 2nd Largest IDP Group	BORNO	NGANZAI	SUGUNDURE
Area of intended return for Largest IDP Group	Place of origin		
Barriers to return home for Largest IDP Group	Lack of safety		

Type of SMA None		Agency Name	NULL		
SMA Contact Name NUL	_	Phone Number	NULL		
SERVICES					
SHELTER					
% families living outside (no shelter)	None	Most needed NFIs		M	osquito nets
% families living in emergency shelter	None	% HHs with mosquito nets			<50%
% families living in makeshift shelter	<25%	% HHs with access to safe cooking f	acilities		<25%
% families living indoors (solid walls)	>75%	% HHs with access to electricity			None
HEALTH					
Location of health facilities/services	On-site (<3 km)	Access to health facility/services	Yes		
Health facilities/services provider	NGO	Most prevalent health problems	Malaria		
WASH					
Location of site's main water source	On-site (<10 mn)	Total number functioning toilets	Total number functioning toilets		
Liters of water per person per day	5 - 10 ltr	Separate male/female toilets	Separate male/female toilets		
Main problems with drinking water	None	Separate male/female bathing areas	Separate male/female bathing areas		
FOOD					
Access to food	Yes, on site	Frequency of food distribution		Irregular	
Access to market	Yes	Supplementary feeding for pregnant	lactant mothers?	No	
Most common source for obtaining food	Cash	Supplementary feeding for children?		No	
PROTECTION					
Security provided on-site	Yes	GBV referral mechanism in place		No	
Main security provider	Self organized	Number of women friendly spaces		0	
Most common type of security incident	None	Number of child friendly spaces	Number of child friendly spaces		
Most common type of GBV incident	None	Most reported problem in receiving s	Most reported problem in receiving support Not enough assistance for all entitled		
EDUCATION		LIVELIHOOD			
Location of nearest education facility	None	Number of families with source of inc	come	355	
% children going to school	None	Access to income generating activitie	es	Yes	

Local leader/Community leader





BOARDING PRIMARY SCHOOL

Site Profile





Site ID	BO_S066
Site Type	Collective Settlement/Centre
Site Classification	Spontaneous
Site Open Date	18-Feb-16
Admin 1	BORNO
Admin 2	NGANZAI
Admin 3	GAJIRAM
Latitude	12.481750
Longitude	13.206830
Latitude	12.481750

235

1075

Round 18

Households (HH)

Individuals

31 August 2017

DEMOGRAPHICS							
Age/Sex	<1 year	1-5 years	6-17 years	18-59 years	>60 years	Total	
Male	47	73	141	195	33	489	
Female	38	91	184	235	38	586	
Total	85	164	325	430	71	1,075	
VULNERABLE GROUPS							

VULNERABLE GROUPS			
Pregnant Women		102	9.5%
Breastfeeding Mothers		99	9.2%
Persons with Physical Disabilities		4	0.4%
Persons with Mental Disabilities		6	0.6%
Single Female Headed Households		19	1.8%
Single Male Headed Households		4	0.4%
Older Persons		71	6.6%
	Total	305	28.4%

	в		

Place of Origin of Largest IDP Group
Place of Origin of 2nd Largest IDP Group
Area of intended return for Largest IDP Group
Barriers to return home for Largest IDP Group

BORNO MONGUNO SURE
BORNO NGANZAI GAJIRAM
Place of origin

Lack of safety

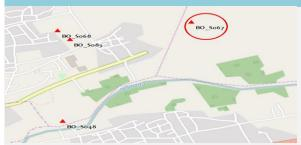
SITE MANAGEMENT AGENCY (SMA)						
Type of SMA	None		Agency Name		NULL	
SMA Contact Name	NULL		Phone Number		NULL	
SERVICES						
SHELTER						
% families living outside (no shelter)		None	Most needed NFIs		N	Nosquito nets
% families living in emergency shelter		<50%	% HHs with mosquito nets			<50%
% families living in makeshift shelter		<25%	% HHs with access to safe cooking fa	acilities		<50%
% families living indoors (solid walls)		<50%	% HHs with access to electricity			None
HEALTH						
Location of health facilities/services		On-site (<3 km)	Access to health facility/services	Yes		
Health facilities/services provider		NGO	Most prevalent health problems	Malaria		
WASH						
Location of site's main water source		On-site (<10 mn)	Total number functioning toilets		15	
Liters of water per person per day		5 - 10 ltr	Separate male/female toilets		No	
Main problems with drinking water		None	Separate male/female bathing areas	gareas Yes		
FOOD						
Access to food		Yes, on site	Frequency of food distribution		Irregular	
Access to market		Yes	Supplementary feeding for pregnant/lactant mothers?		No	
Most common source for obtaining food		Cash	Supplementary feeding for children?		No	
PROTECTION						
Security provided on-site		Yes	GBV referral mechanism in place	GBV referral mechanism in place		
Main security provider		Self organized	Number of women friendly spaces	Number of women friendly spaces		
Most common type of security incident		None	Number of child friendly spaces		0	
Most common type of GBV incident		None	Most reported problem in receiving s	support Not enough assistance for all entitle		
EDUCATION			LIVELIHOOD			
Location of nearest education facility		None	Number of families with source of income		112	
% children going to school		None	Access to income generating activities	es	Yes	
COMMUNICATION						
Main source for obtaining information		Local leader/Community leader	Main topic of information requested		Safe	ety and Security



FARIA BUZU CAMP

Site Profile





Site ID	BO_S067
Site Type	Collective Settlement/Centre
Site Classification	Spontaneous
Site Open Date	1-Apr-15
Admin 1	BORNO
Admin 2	JERE
Admin 3	OLD MAIDUGURI
Latitude	11.870710
Longitude	13.189240

Location of nearest education facility

Main source for obtaining information

% children going to school

COMMUNICATION

 45
 248
 Round 18

 Households (HH)
 Individuals
 31 August 2017

DEMOGRAPHICS						
Age/Sex	<1 year	1-5 years	6-17 years	18-59 years	>60 years	Total
Male	5	20	31	40	2	98
Female	10	32	51	49	8	150
Total	15	52	82	89	10	248
VIII NEDA	DI E ODOUBO					İ

VULNERABLE GROUPS			
Pregnant Women		5	2.0%
Breastfeeding Mothers		35	14.1%
Persons with Physical Disabilities		0	0.0%
Persons with Mental Disabilities		0	0.0%
Single Female Headed Households		0	0.0%
Single Male Headed Households		0	0.0%
Older Persons		10	4.0%
	Total	50	20.2%

MOBILITY			
Place of Origin of Largest IDP Group	BORNO	JERE	NULL
Place of Origin of 2nd Largest IDP Group	BORNO	DIKWA	DIKWA
Area of intended return for Largest IDP Group	Place of origin		
Barriers to return home for Largest IDP Group	Lack of safety		

SITE MANAGEMENT AGE	NCY (SMA)						
Type of SMA	None		Agency Name	NULL			
SMA Contact Name	NULL		Phone Number		NULL		
SERVICES							
SHELTER							
% families living outside (no sh	elter)	None	Most needed NFIs		В	ankets/Mats	
% families living in emergency	shelter	<25%	% HHs with mosquito nets			<25%	
% families living in makeshift sh	helter	>75%	% HHs with access to safe cooking fa	acilities		<75%	
% families living indoors (solid	walls)	None	% HHs with access to electricity			None	
HEALTH							
Location of health facilities/serv	vices	Off-site (<3 km)	Access to health facility/services	Yes			
Health facilities/services provid	er	INGO	Most prevalent health problems	Malaria			
WASH							
Location of site's main water so	ource	On-site (<10 mn)	Total number functioning toilets		0		
Liters of water per person per of	lay	>15 ltr	Separate male/female toilets		No		
Main problems with drinking wa	ater	None	Separate male/female bathing areas		No		
FOOD							
Access to food		Yes, on site	Frequency of food distribution		Irregular		
Access to market		Yes	Supplementary feeding for pregnant/	actant mothers?	No		
Most common source for obtain	ning food	Cash	Supplementary feeding for children?		Yes		
PROTECTION							
Security provided on-site		Yes	GBV referral mechanism in place		Yes		
Main security provider		Self organized	Number of women friendly spaces		0		
Most common type of security i	ncident	None	Number of child friendly spaces		0		
Most common type of GBV inci-	dent	None	Most reported problem in receiving so	upport		None	
EDUCATION			LIVELIHOOD				

Number of families with source of income

Access to income generating activities

Main topic of information requested

25

Yes

Other relief assistance

Off-site

None

Friends, neighbors and family





FARIA GIDAN BLOCK CAMP

Site Profile

Other relief assistance





Site ID	BO_S068
Site Type	Camp
Site Classification	Spontaneous
Site Open Date	NULL
Admin 1	BORNO
Admin 2	JERE
Admin 3	OLD MAIDUGURI
Latitude	11.867380
Longitude	13.181570

Main source for obtaining information

 916
 5128
 Round 18

 Households (HH)
 Individuals
 31 August 2017

DEMOGRA						
Age/Sex	<1 year	1-5 years	6-17 years	18-59 years	>60 years	Total
Male	120	491	510	599	70	1,790
Female	188	578	1,186	1,251	135	3,338
Total	308	1,069	1,696	1,850	205	5,128
VULNERA	BLE GROUPS					
Pregnant \	Nomen			63	1.2%	
Breastfeed	ling Mothers			408	8.0%	

VULNERABLE GROUPS		
Pregnant Women	63	1.2%
Breastfeeding Mothers	408	8.0%
Persons with Physical Disabilities	4	0.1%
Persons with Mental Disabilities	0	0.0%
Single Female Headed Households	47	0.9%
Single Male Headed Households	30	0.6%
Older Persons	205	4.0%
Total	757	14.8%

MOBILITY			
Place of Origin of Largest IDP Group	BORNO	MARTE	KIRENOWA
Place of Origin of 2nd Largest IDP Group	BORNO	BAMA	KASUGULA
Area of intended return for Largest IDP Group	Place of origin		
Barriers to return home for Largest IDP Group	Lack of safety		

Friends, neighbors and family

SITE MANAGEMENT AGENCY (SMA)						
Type of SMA	INGO		Agency Name	N/A		
SMA Contact Name	N/A		Phone Number		N/A	
SERVICES						
SHELTER						
% families living outside (no shelter)		None	Most needed NFIs		E	Blankets/Mats
% families living in emergency shelter		<75%	% HHs with mosquito nets			None
% families living in makeshift shelter		<50%	% HHs with access to safe cooking fa	acilities		<75%
% families living indoors (solid walls)		None	% HHs with access to electricity			None
HEALTH						
Location of health facilities/services		On-site (<3 km)	Access to health facility/services	Yes		
Health facilities/services provider		NGO	Most prevalent health problems	Fever		
WASH						
Location of site's main water source		On-site (<10 mn)	Total number functioning toilets		0	
Liters of water per person per day		>15 ltr	Separate male/female toilets		No	
Main problems with drinking water		None	Separate male/female bathing areas		No	
FOOD						
Access to food		Yes, on site	Frequency of food distribution		Irregular	
Access to market		Yes	Supplementary feeding for pregnant/	lactant mothers?	No	
Most common source for obtaining food		Cash	Supplementary feeding for children?		Yes	
PROTECTION						
Security provided on-site		Yes	GBV referral mechanism in place		Yes	
Main security provider		Self organized	Number of women friendly spaces		0	
Most common type of security incident		None	Number of child friendly spaces		0	
Most common type of GBV incident		None	Most reported problem in receiving s	upport		None
EDUCATION			LIVELIHOOD			
Location of nearest education facility		On-site	Number of families with source of inc	ome	0	
% children going to school		<50%	Access to income generating activities	es	Yes	
COMMUNICATION						



GOMBOLE SITE





Site ID	BO_S069
Site Type	Collective Settlement/Centre
Site Classification	Spontaneous
Site Open Date	12-May-15
Admin 1	BORNO
Admin 2	JERE
Admin 3	BALE GALTIMARI
Latitude	11.803528
Longitude	13.165182
Latitude	11.803528

SITE MANAGEMENT AGENCY (SMA)

17 40 Round 18 Households (HH) Individuals 31 August 2017

DEMOGRAPHICS						
Age/Sex	<1 year	1-5 years	6-17 years	18-59 years	>60 years	Total
Male	2	4	6	5	1	18
Female	3	5	5	6	3	22
Total	5	9	11	11	4	40

VULNERABLE GROUPS		
Pregnant Women	2	5.0%
Breastfeeding Mothers	6	15.0%
Persons with Physical Disabilities	2	5.0%
Persons with Mental Disabilities	1	2.5%
Single Female Headed Households	2	5.0%
Single Male Headed Households	4	10.0%
Older Persons	4	10.0%
Tota	21	52.5%

MOBILITY			
Place of Origin of Largest IDP Group	BORNO	BAMA	SHEHURI / HAUSARI / MAIRI
Place of Origin of 2nd Largest IDP Group	BORNO	KUKAWA	KUKAWA
Area of intended return for Largest IDP Group	Place of origin		
Barriers to return home for Largest IDP Group	House damaged/destroyed		

Type of SMA None		Agency Name	NULL		
SMA Contact Name NULL		Phone Number		NULL	
SERVICES					
SHELTER					
6 families living outside (no shelter)	None	Most needed NFIs		N	losquito nets
6 families living in emergency shelter	None	% HHs with mosquito nets	% HHs with mosquito nets		None
6 families living in makeshift shelter	<25%	% HHs with access to safe cooking facilities			<50%
6 families living indoors (solid walls)	>75%	% HHs with access to electricity			None
HEALTH					
ocation of health facilities/services	Off-site (<3 km)	Access to health facility/services	Yes		
Health facilities/services provider	Government	Most prevalent health problems	Fever		
VASH					
ocation of site's main water source	On-site (<10 mn)	Total number functioning toilets		0	
iters of water per person per day	10 - 15 ltr	Separate male/female toilets		No	
Main problems with drinking water	None	Separate male/female bathing areas	Separate male/female bathing areas		
OOD					
Access to food	Yes, on site	Frequency of food distribution		Irregular	
Access to market	No	Supplementary feeding for pregnant/	lactant mothers?	No	
Nost common source for obtaining food	Cash	Supplementary feeding for children?		No	
PROTECTION					
Security provided on-site	Yes	GBV referral mechanism in place		No	
Main security provider	Police	Number of women friendly spaces		0	
Most common type of security incident	None	Number of child friendly spaces		0	
Most common type of GBV incident	None	Most reported problem in receiving s	Most reported problem in receiving support		None
EDUCATION		LIVELIHOOD			
ocation of nearest education facility	On-site	Number of families with source of inc	ome	0	
6 children going to school	None	Access to income generating activities	es	Yes	
COMMUNICATION					
Main source for obtaining information	Friends, neighbors and family	Main topic of information requested			Distribution



CHALLUNURI





Site ID	BO_S071
Site Type	Collective Settlement/Centre
Site Classification	Spontaneous
Site Open Date	NULL
Admin 1	BORNO
Admin 2	KONDUGA
Admin 3	DALORI / WANORI
Latitude	11.744680
Longitude	13.266040

SITE MANAGEMENT AGENCY (SMA)

% children going to school

Main source for obtaining information

COMMUNICATION

 58
 241
 Round 18

 Households (HH)
 Individuals
 31 August 2017

DEMOGRAPHICS							
Age/Sex	<1 year	1-5 years	6-17 years	18-59 years	>60 years	Total	
Male	6	24	33	37	10	110	
Female	8	29	39	47	8	131	
Total	14	53	72	84	18	241	

VULNERABLE GROUPS		
Pregnant Women	16	6.6%
Breastfeeding Mothers	21	8.7%
Persons with Physical Disabilities	4	1.7%
Persons with Mental Disabilities	6	2.5%
Single Female Headed Households	14	5.8%
Single Male Headed Households	8	3.3%
Older Persons	18	7.5%
Total	87	36.1%

MOBILITY			
Place of Origin of Largest IDP Group	BORNO	JERE	ALAU
Place of Origin of 2nd Largest IDP Group	NULL	NULL	NULL
Area of intended return for Largest IDP Group	Place of origin		
Barriers to return home for Largest IDP Group	Lack of safety		

Type of SMA None		Agency Name		NULL		
SMA Contact Name NULL		Phone Number		NULL		
SERVICES						
SHELTER						
% families living outside (no shelter)	None	Most needed NFIs	Most needed NFIs		Mosquito nets	
% families living in emergency shelter	None	% HHs with mosquito nets			<25%	
% families living in makeshift shelter	>75%	% HHs with access to safe cooking	facilities		<25%	
% families living indoors (solid walls)	None	% HHs with access to electricity			None	
HEALTH						
Location of health facilities/services	On-site (>3 km)	Access to health facility/services	Yes			
Health facilities/services provider	NGO	Most prevalent health problems	Malaria			
WASH						
Location of site's main water source	Off-site (<10 mn)	Total number functioning toilets		0		
Liters of water per person per day	10 - 15 ltr	Separate male/female toilets	Separate male/female toilets			
Main problems with drinking water	Odor/smell	Separate male/female bathing area	s	No		
FOOD						
Access to food	Yes, on site	Frequency of food distribution		Irregular		
Access to market	Yes	Supplementary feeding for pregnan	t/lactant mothers?	No		
Most common source for obtaining food	Distribution	Supplementary feeding for children	?	No		
PROTECTION						
Security provided on-site	Yes	GBV referral mechanism in place		No		
Main security provider	Self organized	Number of women friendly spaces		0		
Most common type of security incident	None	Number of child friendly spaces		0		
Most common type of GBV incident	None	Most reported problem in receiving	Most reported problem in receiving support		None	
EDUCATION		LIVELIHOOD				
Location of nearest education facility	Off-site	Number of families with source of in	come	37		

None

Friends, neighbors and family

Access to income generating activities

Main topic of information requested

Yes

Safety and Security





KORSO BASHIR CAMP



242

587

Total

9.0%

21.8%





Site ID	BO_S072
Site Type	Collective Settlement/Centre
Site Classification	Spontaneous
Site Open Date	NULL
Admin 1	BORNO
Admin 2	JERE
Admin 3	OLD MAIDUGURI
Latitude	11.869310
Longitude	13.164740

481	2694	Round 18
Households (HH)	zlauhivihnl	31 August 2017

Age/Sex	<1 year	1-5 years	6-17 years	18-59 years	>60 years
Male	99	248	347	434	111
Female	117	291	407	509	131
Total	216	539	754	943	242
VULNERA	BLE GROUPS				
Pregnant V	Vomen			54	2.0%
Breastfeed	ing Mothers			270	10.0%
Persons wi	th Physical Dis	abilities		0	0.0%
Persons wi	th Mental Disa	bilities		0	0.0%
Single Fem	nale Headed He	ouseholds		15	0.6%
Single Male	e Headed Hous	seholds		6	0.2%

MOBILITY			
Place of Origin of Largest IDP Group	BORNO	MAFA	MA'AFA
Place of Origin of 2nd Largest IDP Group	BORNO	JERE	NULL
Area of intended return for Largest IDP Group	Place of origin		
Barriers to return home for Largest IDP Group	Lack of safety		
SITE MANAGEMENT AGENCY (SMA)			
Type of SMA INGC		Agency Name	N/A
SMA Contact Name N/A		Phone Number	N/A

Older Persons

SMA Contact Name	N/A		Phone Number		N/A	
SERVICES						
SHELTER						
% families living outside (no shelter)		None	Most needed NFIs		Blankets/Mats	
% families living in emergency shelter		>75%	% HHs with mosquito nets			None
% families living in makeshift shelter		None	% HHs with access to safe cooking facilities			<75%
% families living indoors (solid walls)		<25%	% HHs with access to electricity			None
HEALTH						
Location of health facilities/services		Off-site (<3 km)	Access to health facility/services	Yes		
Health facilities/services provider		NGO	Most prevalent health problems	Fever		
WASH						
Location of site's main water source		On-site (<10 mn)	Total number functioning toilets		0	
Liters of water per person per day		>15 ltr	Separate male/female toilets		No	
Main problems with drinking water		None	Separate male/female bathing areas		No	
FOOD						
Access to food		Yes, on site	Frequency of food distribution		Irregular	
Access to market		Yes	Supplementary feeding for pregnant/	lactant mothers?	No	
Most common source for obtaining food		Cash	Supplementary feeding for children?		No	
PROTECTION						
Security provided on-site		Yes	GBV referral mechanism in place		No	
Main security provider		Self organized	Number of women friendly spaces		0	
Most common type of security incident		None	Number of child friendly spaces		0	
Most common type of GBV incident		None	Most reported problem in receiving support			None
EDUCATION			LIVELIHOOD			
Location of nearest education facility		Off-site	Number of families with source of inc	come	0	
% children going to school		<25%	Access to income generating activities		Yes	
COMMUNICATION						
Main source for obtaining information	F	riends, neighbors and family	Main topic of information requested		Other	relief assistance

COMMUNICATION			
Main source for obtaining information	Friends, neighbors and family	Main topic of information requested	Other relief assistance



20 HOUSING UNIT

DEMOGRAPHICS

Site Profile





Site ID	BO_S073
Site Type	Collective Settlement/Centre
Site Classification	Spontaneous
Site Open Date	17-Sep-16
Admin 1	BORNO
Admin 2	GWOZA
Admin 3	GWOZA TOWN GADAMAYO
Latitude	11.071550
Longitude	13.690060

SITE MANAGEMENT AGENCY (SMA)

EDUCATION

Location of nearest education facility

Main source for obtaining information

% children going to school

COMMUNICATION

789	4738	Round 18
Anuseholds (HH)	Individuals	31 August 2017

Age/Sex	<1 year	1-5 years	6-17 years	18-59 years	>60 years	Total	
Male	239	445	592	863	65	2,204	
Female	243	516	756	946	73	2,534	
Total	482	961	1,348	1,809	138	4,738	
VULNERABLE GROUPS							
Pregnant Women 38 0.8%							
Breastfeeding Mothers 505 10.7%							

VOLNERABLE GROOFS		
Pregnant Women	38	0.8%
Breastfeeding Mothers	505	10.7%
Persons with Physical Disabilities	6	0.1%
Persons with Mental Disabilities	8	0.2%
Single Female Headed Households	325	6.9%
Single Male Headed Households	21	0.4%
Older Persons	138	2.9%
Total	1041	22.0%

MOBILITY			
Place of Origin of Largest IDP Group	BORNO	GWOZA	GWOZA WAKANE / BULABULIN
Place of Origin of 2nd Largest IDP Group	BORNO	GWOZA	AMBAGDA/ LIMAN KARA/ NEW SETT
Area of intended return for Largest IDP Group	Place of origin		
Barriers to return home for Largest IDP Group	Lack of safety		

Type of SMA	None			Agency Name	NULL			
SMA Contact Name	NULL			Phone Number	NULL			
SERVICES								
SHELTER								
% families living out	side (no shelter)	None		Most needed NFIs		k	litchen sets	
% families living in 6	emergency shelter	None		% HHs with mosquito nets			<75%	
% families living in r	makeshift shelter	None		% HHs with access to safe cooking fa	acilities		None	
% families living ind	oors (solid walls)	<50%		% HHs with access to electricity			<75%	
HEALTH								
Location of health fa	acilities/services	On-site (<3 km)		Access to health facility/services	Yes			
Health facilities/serv	vices provider	NGO		Most prevalent health problems	Malaria			
WASH								
Location of site's ma	ain water source	On-site (<10 mn)		Total number functioning toilets		200		
Liters of water per p	erson per day	10 - 15 ltr		Separate male/female toilets		No		
Main problems with	drinking water	None		Separate male/female bathing areas		No		
FOOD								
Access to food		Yes, on site		Frequency of food distribution		Once a week		
Access to market		Yes		Supplementary feeding for pregnant/	actant mothers?	Yes		
Most common source	ce for obtaining food	Distribution		Supplementary feeding for children?		Yes		
PROTECTION								
Security provided or	n-site	Yes	GBV referral mechanism in place		Yes			
Main security provid	der	Self organized		Number of women friendly spaces		1		
Most common type	of security incident	None		Number of child friendly spaces		1		
Most common type	of GBV incident	Domestic violence		Most reported problem in receiving s	upport	Not enough a	assistance for	all entitled

LIVELIHOOD

On-site

<50%

Local leader/Community leader

Number of families with source of income

Access to income generating activities

Main topic of information requested

102 Yes

Safety and Security



GAYA KOFA





Site ID	BO_S075
Site Type	Collective Settlement/Centre
Site Classification	Spontaneous
Site Open Date	21-Oct-14
Admin 1	BORNO
Admin 2	KONDUGA
Admin 3	DALORI / WANORI
Latitude	11.734890
Longitude	13.236290

 410
 2120
 Round 18

 Households (HH)
 Individuals
 31 August 2017

DEMOGRAPHICS						
Age/Sex	<1 year	1-5 years	6-17 years	18-59 years	>60 years	Total
Male	54	210	286	334	85	969
Female	67	256	350	408	70	1,151
Total	121	466	636	742	155	2,120

VULNERABLE GROUPS		
Pregnant Women	143	6.7%
Breastfeeding Mothers	184	8.7%
Persons with Physical Disabilities	8	0.4%
Persons with Mental Disabilities	4	0.2%
Single Female Headed Households	25	1.2%
Single Male Headed Households	13	0.6%
Older Persons	155	7.3%
Total	532	25.1%

MOBILITY			
Place of Origin of Largest IDP Group	BORNO	JERE	ALAU
Place of Origin of 2nd Largest IDP Group	BORNO	BAMA	SABSABWA / SOYE/ BULONGU
Area of intended return for Largest IDP Group	Place of origin		
Barriors to return home for Largest IDP Group	Lack of safety		

SITE MANAGEMENT AGENCY (SMA)					
Type of SMA	INGO		Agency Name		IOM	
SMA Contact Name	IOM		Phone Number		80602304	459
SERVICES						
SHELTER						
% families living outside (no shelter)		None	Most needed NFIs		E	Blankets/Mats
% families living in emergency shelter		None	% HHs with mosquito nets			<50%
% families living in makeshift shelter		>75%	% HHs with access to safe cooking	facilities		<25%
% families living indoors (solid walls)		None	% HHs with access to electricity			None
HEALTH						
ocation of health facilities/services		On-site (>3 km)	Access to health facility/services	Yes		
Health facilities/services provider		Government	Most prevalent health problems	Cough		
WASH						
ocation of site's main water source		Off-site (<10 mn)	Total number functioning toilets		0	
Liters of water per person per day		<5 ltr	Separate male/female toilets	Separate male/female toilets		
Main problems with drinking water		None	Separate male/female bathing areas	Separate male/female bathing areas Yes		
FOOD						
Access to food		Yes, on site	Frequency of food distribution		Irregular	
Access to market		No	Supplementary feeding for pregnant	t/lactant mothers?	No	
Most common source for obtaining food		Distribution	Supplementary feeding for children	?	Yes	
PROTECTION						
Security provided on-site		Yes	GBV referral mechanism in place		No	
Main security provider		Self organized	Number of women friendly spaces		0	
Most common type of security incident		None	Number of child friendly spaces		0	
Most common type of GBV incident		None	Most reported problem in receiving	ring support Not enough assistance for all entitled		
EDUCATION			LIVELIHOOD			
Location of nearest education facility		Off-site	Number of families with source of in	Number of families with source of income		
% children going to school		<50%	Access to income generating activities Yes			
COMMUNICATION						
Main source for obtaining information		Government official	Main topic of information requested		Othe	r relief assistance



SHUWARI CAMP

DEMOGRAPHICS





BO_S076
Camp
Spontaneous
NULL
BORNO
JERE
OLD MAIDUGURI
11.867580
13.166690

SITE MANAGEMENT AGENCY (SMA)

% children going to school

Main source for obtaining information

COMMUNICATION

1149	6432	Round 18
Households (HH)	Individuals	31 August 2017

Age/Sex	<1 year	1-5 years	6-17 years	18-59 years	>60 years	Total
Male	237	592	828	1,035	266	2,958
Female	278	694	973	1,216	313	3,474
Total	515	1,286	1,801	2,251	579	6,432
VULNERABLE GROUPS						
Pregnant Women			102	1.6%		
Breastfeeding Mothers			620	9.6%		
Persons with Physical Disabilities			0	0.0%		
_						

IOBILITY						
ongitude	13.166690	13.166690		Total	1318	20
atitude	11.867580	11.867580 Older F	Persons		579	9.
dmin 3	OLD MAIDUGURI	OLD MAIDUGURI Single	Male Headed Households		10	0.
dmin 2	JERE	JERE Single	Female Headed Households		7	0.
dmin 1	BORNO	BORNO	s with Mental Disabilities		0	0
ite Open Date	NULL	NULL	s with Physical Disabilities		0	0
			-			

MOBILITY			
Place of Origin of Largest IDP Group	BORNO	MARTE	MARTE
Place of Origin of 2nd Largest IDP Group	BORNO	JERE	NULL
Area of intended return for Largest IDP Group	Place of origin		
Barriers to return home for Largest IDP Group	Lack of safety		

Type of SMA	None		Agency Name		NULL		
SMA Contact Name	NULL		Phone Number		NULL		
SERVICES							
SHELTER							
% families living out	tside (no shelter)	None	Most needed NFIs		В	lankets/Mats	
% families living in 6	emergency shelter	None	% HHs with mosquito nets			<25%	
% families living in r	makeshift shelter	>75%	% HHs with access to safe cooking fa	acilities		>75%	
% families living ind	loors (solid walls)	<25%	% HHs with access to electricity			None	
HEALTH							
Location of health fa	acilities/services	Off-site (<3 km)	Access to health facility/services	Yes			
Health facilities/serv	vices provider	NGO	Most prevalent health problems	Malaria			
WASH							
Location of site's ma	ain water source	On-site (<10 mn)	Total number functioning toilets		0		
Liters of water per p	person per day	>15 ltr	Separate male/female toilets		No		
Main problems with	drinking water	None	Separate male/female bathing areas		No		
FOOD							
Access to food		Yes, on site	Frequency of food distribution		Irregular		
Access to market		Yes	Supplementary feeding for pregnant/	lactant mothers?	No		
Most common source	ce for obtaining food	Cash	Supplementary feeding for children?		No		
PROTECTION							
Security provided or	n-site	Yes	GBV referral mechanism in place		Yes		
Main security provid	der	Self organized	Number of women friendly spaces		0		
Most common type	of security incident	None	Number of child friendly spaces		0		
Most common type	of GBV incident	None	Most reported problem in receiving s	upport		None	
EDUCATION			LIVELIHOOD				
Location of nearest	education facility	Off-site	Number of families with source of inc	ome	0		

None

Friends, neighbors and family

Access to income generating activities

Main topic of information requested

Yes

Other relief assistance



KALARI ABULE

Situation in areas of origin





Site ID	BO_S077
Site Type	Collective Settlement/Centre
Site Classification	Spontaneous
Site Open Date	12-Apr-16
Admin 1	BORNO
Admin 2	KONDUGA
Admin 3	KONDUGA
Latitude	11.733980
Longitude	13.283330

SITE MANAGEMENT AGENCY (SMA)

Main source for obtaining information

 743
 4087
 Round 18

 Households (HH)
 Individuals
 31 August 2017

DEMOGRAPHICS						
Age/Sex	<1 year	1-5 years	6-17 years	18-59 years	>60 years	Total
Male	104	404	551	643	167	1,869
Female	129	495	675	787	132	2,218
Total	233	899	1,226	1,430	299	4,087

VULNERABLE GROUPS		
Pregnant Women	275	6.7%
Breastfeeding Mothers	354	8.7%
Persons with Physical Disabilities	7	0.2%
Persons with Mental Disabilities	5	0.1%
Single Female Headed Households	40	1.0%
Single Male Headed Households	15	0.4%
Older Persons	299	7.3%
1	Total 995	24.3%

MOBILITY			
Place of Origin of Largest IDP Group	BORNO	KONDUGA	KELUMIRI / NGALBI AMARI / YALE
Place of Origin of 2nd Largest IDP Group	BORNO	KONDUGA	DALORI / WANORI
Area of intended return for Largest IDP Group	Place of origin		
Barriers to return home for Largest IDP Group	Lack of safety		

Government official

	(
Type of SMA	INGO		Agency Name	IOM			
SMA Contact Name	IOM		Phone Number	8060230459		59	
SERVICES							
SHELTER							
% families living outsic	de (no shelter)	None	Most needed NFIs		N	losquito nets	
% families living in em	ergency shelter	None	% HHs with mosquito nets			<50%	
% families living in ma	keshift shelter	>75%	% HHs with access to safe cooking	acilities		<25%	
% families living indoo	rs (solid walls)	None	% HHs with access to electricity			None	
HEALTH							
Location of health facil	lities/services	On-site (<3 km)	Access to health facility/services	Yes			
Health facilities/service	es provider	INGO	Most prevalent health problems	Malaria			
WASH							
Location of site's main	water source	On-site (<10 mn)	Total number functioning toilets		20		
Liters of water per pers	son per day	10 - 15 ltr	Separate male/female toilets		No		
Main problems with dri	inking water	None	Separate male/female bathing areas		Yes		
FOOD							
Access to food		Yes, on site	Frequency of food distribution		Irregular		
Access to market		No	Supplementary feeding for pregnant	/lactant mothers?	No		
Most common source t	for obtaining food	Distribution	Supplementary feeding for children?		No		
PROTECTION							
Security provided on-s	site	Yes	GBV referral mechanism in place		Yes		
Main security provider		Self organized	Number of women friendly spaces		0		
Most common type of	security incident	None	Number of child friendly spaces		0		
Most common type of	GBV incident	None	Most reported problem in receiving s	support		None	
EDUCATION			LIVELIHOOD				
Location of nearest ed	lucation facility	Off-site	Number of families with source of in-	come	185		
% children going to so	hool	<50%	Access to income generating activiti	Access to income generating activities Yes			
COMMUNICATION							



MASHUMAN KULUYE

Site Profile

284

17



Round 18 31 August 2017

6.5%

0.4%



		825		4379	
BO_5078 BO_5058		Households	(HH)	Individuals	
	DEMOGR	APHICS			
Kandyas	Age/Sex	<1 year	1-5 years	6-17 years	18-59 years
	Male	78	322	710	892
	Female	07	005	705	0.47

Site ID	BO_S078
Site Type	Collective Settlement/Centre
Site Classification	Spontaneous
Site Open Date	NULL
Admin 1	BORNO
Admin 2	KONDUGA
Admin 3	KONDUGA
Latitude	11.670580
Longitude	13.383010

SITE MANAGEMENT AGENCY (SMA)

DEMOGRATINGS							
Age/Sex	<1 year	1-5 years	6-17 years	18-59 years	>60 years	Total	
Male	78	322	710	892	121	2,123	
Female	97	335	735	947	142	2,256	
Total	175	657	1,445	1,839	263	4,379	
VULNERABLE GROUPS							
Pregnant \	Vomen			200	4.6%		

Admin 1	BORNO	Persons with Mental Disabilities			10	0.2%
Admin 2	KONDUGA	Single Female Headed Households			41	0.9%
Admin 3	KONDUGA	Single M	ale Headed Households		19	0.4%
Latitude	11.670580	Older Pe	rsons		263	6.0%
Longitude	13.383010			Total	834	19.0%
MOBILITY						
Place of Origin of Largest IDP Group		BORNO	BAMA	DIPCHARI / JERE	/ DAR-JAMAL / KO	
Diago of Origin of 2nd	Lavaget IDD Croup	RORNO	ΒΔΜΔ	NI	H I	

Breastfeeding Mothers

Persons with Physical Disabilities

Place of Origin of Largest IDP Group	BORNO	BAMA	DIPCHARI / JERE / DAR-JAMAL / KO
Place of Origin of 2nd Largest IDP Group	BORNO	BAMA	NULL
Area of intended return for Largest IDP Group	Place of origin		
Barriers to return home for Largest IDP Group	Lack of safety		

OTTE MANAGEMENT AGE	ito i (oliin)						
Type of SMA INGO			Agency Name		IOM		
SMA Contact Name	IOM		Phone Number		N/A		
SERVICES							
SHELTER							
% families living outside (no she	elter)	None	Most needed NFIs		M	losquito nets	
% families living in emergency	shelter	None	% HHs with mosquito nets			<25%	
% families living in makeshift sh	nelter	>75%	% HHs with access to safe cooking fa	acilities		<75%	
% families living indoors (solid	walls)	None	% HHs with access to electricity			None	
HEALTH							
Location of health facilities/serv	vices	Off-site (<3 km)	Access to health facility/services	Yes			
Health facilities/services provid	er	INGO	Most prevalent health problems	Malaria			
WASH							
ocation of site's main water so	ource	On-site (<10 mn)	Total number functioning toilets		30		
iters of water per person per d	lay	10 - 15 ltr	Separate male/female toilets		No		
Main problems with drinking wa	iter	None	Separate male/female bathing areas		No		
-00D							
Access to food		Yes, on site	Frequency of food distribution		Irregular		
Access to market		Yes	Supplementary feeding for pregnant/	lactant mothers?	Yes		
Most common source for obtain	ning food	Distribution	Supplementary feeding for children?		Yes		
PROTECTION							
Security provided on-site		Yes	GBV referral mechanism in place		No		
Main security provider		Military	Number of women friendly spaces		0		
Most common type of security is	ncident	None	Number of child friendly spaces		0		
Most common type of GBV incid	dent	None	Most reported problem in receiving support			None	
EDUCATION			LIVELIHOOD				
Location of nearest education fa	acility	Off-site	Number of families with source of inc	ome	0		

EDUCATION		LIVELIHOOD			
Location of nearest education facility	Off-site	Number of families with source of income	0		
% children going to school	<50%	Access to income generating activities	Yes		
COMMUNICATION					
Main source for obtaining information Local leader/Community leader		Main topic of information requested	Access to services		



BULLET QUARTERS CAMP

DEMOGRAPHICS

Persons with Mental Disabilities
Single Female Headed Households

Single Male Headed Households

Older Persons

3.1%

0.0%

3.1%

13.7%

0

4

18





Site ID	BO_S084
Site Type	Collective Settlement/Centre
Site Classification	Spontaneous
Site Open Date	23-Nov-15
Admin 1	BORNO
Admin 2	MAIDUGURI M. C.
Admin 3	BOLORI I
Latitude	11.855770
Longitude	13.110050

 28
 131
 Round 18

 Households (HH)
 Individuals
 31 August 2017

Age/Sex	<1 year	1-5 years	6-17 years	18-59 years	>60 years	Total
Male	2	11	20	30	4	67
Female	2	13	23	26	0	64
Total	4	24	43	56	4	131
VULNERABLE GROUPS						
Pregnant Women				1	0.8%	
Breastfeeding Mothers 7 5.3%						
Persons with Physical Disabilities 0 0.0%						

Total

MOBILITY			
Place of Origin of Largest IDP Group	BORNO	KUKAWA	BAGA
Place of Origin of 2nd Largest IDP Group	BORNO	GUBIO	GUBIO TOWN I
Area of intended return for Largest IDP Group	Place of origin		
Barriors to return home for Largest IDP Group	No livelihood		

SITE MANAGEMENT AGENCY (SMA)						
Type of SMA	rpe of SMA None		Agency Name		NULL	
SMA Contact Name	NULL		Phone Number		NULL	
SERVICES						
SHELTER						
% families living outside (no shelter)		None	Most needed NFIs		P	Kitchen sets
% families living in emergency shelter		None	% HHs with mosquito nets			<75%
% families living in makeshift shelter		None	% HHs with access to safe cooking fa	acilities		<25%
% families living indoors (solid walls)		>75%	% HHs with access to electricity			<75%
HEALTH						
Location of health facilities/services		Off-site (<3 km)	Access to health facility/services	Yes		
Health facilities/services provider		NGO	Most prevalent health problems	Malaria		
WASH						
Location of site's main water source		On-site (<10 mn)	Total number functioning toilets		9	
Liters of water per person per day		5 - 10 ltr	Separate male/female toilets		No	
Main problems with drinking water		None	Separate male/female bathing areas		No	
FOOD						
Access to food		Yes, on site	Frequency of food distribution		Irregular	
Access to market		No	Supplementary feeding for pregnant/	lactant mothers?	No	
Most common source for obtaining food		Cash	Supplementary feeding for children?		Yes	
PROTECTION						
Security provided on-site		Yes	GBV referral mechanism in place		No	
Main security provider		Self organized	Number of women friendly spaces		0	
Most common type of security incident		None	Number of child friendly spaces		0	
Most common type of GBV incident	I	Domestic violence	Most reported problem in receiving s	upport	ssistance was physica	ally inadequate for mo
EDUCATION			LIVELIHOOD			
Location of nearest education facility		Off-site	Number of families with source of inc	ome	0	
% children going to school		<50%	Access to income generating activities	es	Yes	
COMMUNICATION						
Main source for obtaining information	Friend	s, neighbors and family	Main topic of information requested		Situatio	n in areas of origin



GREMA MOHAMMED COMPANY

Site Profile

Distribution





BO_S086		
Collective Settlement/Centre		
Spontaneous		
20-Jan-14		
BORNO		
MAIDUGURI M. C.		
LAMISULA/JABBA MARI		
11.855610		
13.142980		

Main source for obtaining information

 34
 196
 Round 18

 Households (HH)
 Individuals
 31 August 2017

DEMOGRAPHICS							
Age/Sex	<1 year	1-5 years	6-17 years	18-59 years	>60 years	Total	
Male	4	11	44	28	1	88	
Female	4	13	52	36	3	108	
Total	8	24	96	64	4	196	
VULNERABLE GROUPS							
Drognant V	Nomon			2	1 50/		

VULNERABLE GROUPS		
Pregnant Women	3	1.5%
Breastfeeding Mothers	11	5.6%
Persons with Physical Disabilities	0	0.0%
Persons with Mental Disabilities	0	0.0%
Single Female Headed Households	9	4.6%
Single Male Headed Households	2	1.0%
Older Persons	4	2.0%
Total	29	14.8%

MOBILITY			
Place of Origin of Largest IDP Group	BORNO	MARTE	NULL
Place of Origin of 2nd Largest IDP Group	BORNO	MONGUNO	MONGUNO
Area of intended return for Largest IDP Group	Place of origin		
Barriers to return home for Largest IDP Group	House damaged/destroyed		

Friends, neighbors and family

SITE MANAGEMENT AGENCY (SMA)						
Type of SMA	None		Agency Name		NULL	
SMA Contact Name	NULL		Phone Number		NULL	
SERVICES						
SHELTER						
% families living outside (no shelter)		None	Most needed NFIs		В	lankets/Mats
% families living in emergency shelter		<75%	% HHs with mosquito nets			<75%
% families living in makeshift shelter		<25%	% HHs with access to safe cooking fa	acilities		<25%
% families living indoors (solid walls)		<25%	% HHs with access to electricity			<50%
HEALTH						
Location of health facilities/services		Off-site (<3 km)	Access to health facility/services	Yes		
Health facilities/services provider		Government	Most prevalent health problems	Malaria		
WASH						
Location of site's main water source		On-site (<10 mn)	Total number functioning toilets		8	
Liters of water per person per day		10 - 15 ltr	Separate male/female toilets	Separate male/female toilets		
Main problems with drinking water		None	Separate male/female bathing areas		No	
FOOD						
Access to food		Yes, on site	Frequency of food distribution		Irregular	
Access to market		Yes	Supplementary feeding for pregnant/	lactant mothers?	No	
Most common source for obtaining food		Cash	Supplementary feeding for children?		Yes	
PROTECTION						
Security provided on-site		Yes	GBV referral mechanism in place		No	
Main security provider		Self organized	Number of women friendly spaces		0	
Most common type of security incident		None	Number of child friendly spaces		0	
Most common type of GBV incident		None	Most reported problem in receiving s	upport	Not enough	assistance for all entitled
EDUCATION			LIVELIHOOD			
Location of nearest education facility		Off-site	Number of families with source of inc	come	0	
% children going to school		<25%	Access to income generating activities	es	Yes	





GENERAL HOSPITAL DAMBOA



Distribution





Site ID	BO_S089
Site Type	Collective Settlement/Centre
Site Classification	Spontaneous
Site Open Date	8-Feb-16
Admin 1	BORNO
Admin 2	DAMBOA
Admin 3	DAMBOA
Latitude	11.163630
Longitude	12.762880

Main source for obtaining information

 1214
 6400
 Round 18

 Households (HH)
 Individuals
 31 August 2017

DEMOGR.	APHICS					
Age/Sex	<1 year	1-5 years	6-17 years	18-59 years	>60 years	Total
Male	113	373	621	1,267	98	2,472
Female	226	491	809	2,275	127	3,928
Total	339	864	1,430	3,542	225	6,400

VULNERABLE GROUPS		
Pregnant Women	72	1.1%
Breastfeeding Mothers	457	7.1%
Persons with Physical Disabilities	3	0.0%
Persons with Mental Disabilities	2	0.0%
Single Female Headed Households	217	3.4%
Single Male Headed Households	2	0.0%
Older Persons	225	3.5%
Tota	978	15.3%

MOBILITY			
Place of Origin of Largest IDP Group	BORNO	DAMBOA	MULGWAI / KOPCHI
Place of Origin of 2nd Largest IDP Group	BORNO	GWOZA	BITA / IZGE
Area of intended return for Largest IDP Group	Place of origin		
Barriers to return home for Largest IDP Group	Lack of safety		

Local leader/Community leader

SITE MANAGEMENT AGENCY (SMA)		Agency Name			
Type of SMA Government	Government			SEMA	
SMA Contact Name SEMA		Phone Number		NULL	
SERVICES					
SHELTER					
% families living outside (no shelter)	None	Most needed NFIs		K	litchen sets
% families living in emergency shelter	<25%	% HHs with mosquito nets			<75%
% families living in makeshift shelter	<75%	% HHs with access to safe cooking fa	acilities		<25%
% families living indoors (solid walls)	<25%	% HHs with access to electricity			None
HEALTH					
Location of health facilities/services	On-site (<3 km)	Access to health facility/services	Yes		
Health facilities/services provider	INGO	Most prevalent health problems	Diarrhea		
WASH					
Location of site's main water source	On-site (<10 mn)	Total number functioning toilets	Total number functioning toilets		
Liters of water per person per day	>15 ltr	Separate male/female toilets	Separate male/female toilets		
Main problems with drinking water	None	Separate male/female bathing areas	Separate male/female bathing areas		
FOOD					
Access to food	Yes, on site	Frequency of food distribution		Once a month	
Access to market	Yes	Supplementary feeding for pregnant/	lactant mothers?	Yes	
Most common source for obtaining food	Distribution	Supplementary feeding for children?		Yes	
PROTECTION					
Security provided on-site	Yes	GBV referral mechanism in place		No	
Main security provider	Military	Number of women friendly spaces		0	
Most common type of security incident	None	Number of child friendly spaces		0	
Most common type of GBV incident	None	Most reported problem in receiving so	Most reported problem in receiving support		None
EDUCATION		LIVELIHOOD			
Location of nearest education facility	On-site	Number of families with source of inc	ome	25	
% children going to school	<25%	Access to income generating activitie	es	Yes	
COMMUNICATION					





CENTRAL PRIMARY SCHOOL DAMBOA

Site Profile

Distribution





Site ID	BO_S090
Site Type	Collective Settlement/Centre
Site Classification	Spontaneous
Site Open Date	9-Feb-16
Admin 1	BORNO
Admin 2	DAMBOA
Admin 3	DAMBOA
Latitude	11.161320
Longitude	12.756730

Main source for obtaining information

 613
 2041
 Round 18

 Households (HH)
 Individuals
 31 August 2017

DEMOGRA	APHICS					
Age/Sex	<1 year	1-5 years	6-17 years	18-59 years	>60 years	Total
Male	36	127	212	402	37	814
Female	48	142	423	558	56	1,227
Total	84	269	635	960	93	2,041
VULNERA	BLE GROUPS					

VULNERABLE GROUPS			
Pregnant Women		27	1.3%
Breastfeeding Mothers		131	6.4%
Persons with Physical Disabilities		1	0.0%
Persons with Mental Disabilities		0	0.0%
Single Female Headed Households		0	0.0%
Single Male Headed Households		0	0.0%
Older Persons		93	4.6%
	Total	252	12.3%

MOBILITY			
Place of Origin of Largest IDP Group	BORNO	DAMBOA	BEGO/YERWA/NGURNA
Place of Origin of 2nd Largest IDP Group	BORNO	DAMBOA	MULGWAI / KOPCHI
Area of intended return for Largest IDP Group	Place of origin		
Barriers to return home for Largest IDP Group	Lack of safety		

Local leader/Community leader

SITE MANAGEMENT AGENCY (SMA)						
Type of SMA INGC		Agency Name	NA			
SMA Contact Name NA		Phone Number		NULL		
SERVICES						
SHELTER						
% families living outside (no shelter)	None	Most needed NFIs		F	lygiene kits	
% families living in emergency shelter	<75%	% HHs with mosquito nets			<75%	
% families living in makeshift shelter	<25%	% HHs with access to safe cooking fa	acilities		<25%	
% families living indoors (solid walls)	<25%	% HHs with access to electricity			None	
HEALTH						
Location of health facilities/services	On-site (<3 km)	Access to health facility/services	Yes			
Health facilities/services provider	INGO	Most prevalent health problems	Diarrhea			
WASH						
Location of site's main water source	On-site (<10 mn)	Total number functioning toilets		0		
Liters of water per person per day	10 - 15 ltr	Separate male/female toilets		Yes		
Main problems with drinking water	Odor/smell	Separate male/female bathing areas		Yes		
FOOD						
Access to food	Yes, on site	Frequency of food distribution		Once a month		
Access to market	Yes	Supplementary feeding for pregnant/l	actant mothers?	Yes		
Most common source for obtaining food	Distribution	Supplementary feeding for children?		Yes		
PROTECTION						
Security provided on-site	Yes	GBV referral mechanism in place		No		
Main security provider	Police	Number of women friendly spaces		0		
Most common type of security incident	None	Number of child friendly spaces	Number of child friendly spaces			
Most common type of GBV incident	None	Most reported problem in receiving su	upport	Not enough a	assistance for	all entitled
EDUCATION		LIVELIHOOD				
Location of nearest education facility	On-site	Number of families with source of inc	Number of families with source of income			
% children going to school	<50%	Access to income generating activitie	s	Yes		
COMMUNICATION						



NGURNO





Site ID	BO_S091
Site Type	Collective Settlement/Centre
Site Classification	Spontaneous
Site Open Date	2-Dec-15
Admin 1	BORNO
Admin 2	MONGUNO
Admin 3	MONGUNO
Latitude	12.685520
Longitude	13.620260
Admin 1 Admin 2 Admin 3 Latitude	BORNO MONGUNO MONGUNO 12.685520

 1121
 5048
 Round 18

 Households (HH)
 Individuals
 31 August 2017

DEMOGRAPHICS						
Age/Sex	<1 year	1-5 years	6-17 years	18-59 years	>60 years	Total
Male	164	395	743	929	116	2,347
Female	139	463	872	1,090	137	2,701
Total	303	858	1,615	2,019	253	5,048

VULNERABLE GROUPS		
Pregnant Women	132	2.6%
Breastfeeding Mothers	365	7.2%
Persons with Physical Disabilities	9	0.2%
Persons with Mental Disabilities	0	0.0%
Single Female Headed Households	41	0.8%
Single Male Headed Households	20	0.4%
Older Persons	253	5.0%
Total	820	16.2%

MOBILITY			
Place of Origin of Largest IDP Group	BORNO	MONGUNO	MOFIO
Place of Origin of 2nd Largest IDP Group	BORNO	MARTE	MUSUNE
Area of intended return for Largest IDP Group	Place of origin		
Barriers to return home for Largest IDP Group	Lack of safety		

SITE MANAGEMENT AGENCY (S	MA)						
Type of SMA	pe of SMA Government		Agency Name	SEMA			
SMA Contact Name	SEMA		Phone Number		N/A		
SERVICES							
SHELTER							
% families living outside (no shelter)		<25%	Most needed NFIs		М	osquito nets	
% families living in emergency shelter		None	% HHs with mosquito nets			<25%	
% families living in makeshift shelter		>75%	% HHs with access to safe cooking fa	acilities		<25%	
% families living indoors (solid walls)		<25%	% HHs with access to electricity			None	
HEALTH							
Location of health facilities/services		Off-site (<3 km)	Access to health facility/services	Yes			
Health facilities/services provider		INGO	Most prevalent health problems	Diarrhea			
WASH							
Location of site's main water source		On-site (<10 mn)	Total number functioning toilets		66		
Liters of water per person per day		10 - 15 ltr	Separate male/female toilets	Separate male/female toilets			
Main problems with drinking water		None	Separate male/female bathing areas	s No			
FOOD							
Access to food		Yes, on site	Frequency of food distribution		Irregular		
Access to market		Yes	Supplementary feeding for pregnant/	actant mothers?	Yes		
Most common source for obtaining food		Distribution	Supplementary feeding for children?		Yes		
PROTECTION							
Security provided on-site		Yes	GBV referral mechanism in place		No		
Main security provider		Self organized	Number of women friendly spaces		0		
Most common type of security incident		None	Number of child friendly spaces		0		
Most common type of GBV incident		None	Most reported problem in receiving se	g support Fighting between recipients at distribution poir		tribution points	
EDUCATION			LIVELIHOOD				
Location of nearest education facility		Off-site	Number of families with source of inc	ome	300		
% children going to school		None	Access to income generating activitie	Access to income generating activities Yes			
COMMUNICATION							
Main source for obtaining information		Local leader/Community leader	Main topic of information requested		[Distribution	





KUYA PRIMARY SCHOOL

Site Profile





BO_S092
Collective Settlement/Centre
Spontaneous
1-Aug-15
BORNO
MONGUNO
MONGUNO
12.663750
13.619470

2101

14753

Round 18

Households (HH)

Individuals

31 August 2017

DEMOGRAPHICS						
Age/Sex	<1 year	1-5 years	6-17 years	18-59 years	>60 years	Total
Male	249	521	3,184	2,565	121	6,640
Female	304	636	3,890	3,134	149	8,113
Total	553	1,157	7,074	5,699	270	14,753

VULNERABLE GROUPS			
Pregnant Women		100	0.7%
Breastfeeding Mothers		610	4.1%
Persons with Physical Disabilities		8	0.1%
Persons with Mental Disabilities		2	0.0%
Single Female Headed Households		19	0.1%
Single Male Headed Households		5	0.0%
Older Persons		270	1.8%
	Total	1014	6.9%

MO		

Place of Origin of Largest IDP Group
Place of Origin of 2nd Largest IDP Group
Area of intended return for Largest IDP Group
Barriers to return home for Largest IDP Group

 BORNO
 MONGUNO
 KAGURAM

 BORNO
 MARTE
 MARTE

 Place of origin
 MARTE
 MARTE

Lack of safety

SITE MANAGEMENT AGEN	CY (SMA)					
Type of SMA	Governme	nt	Agency Name	SEMA		
SMA Contact Name	SEMA		Phone Number		NULL	
SERVICES						
SHELTER						
% families living outside (no shelt	er)	None	Most needed NFIs		В	lankets/Mats
% families living in emergency sh	elter	<25%	% HHs with mosquito nets			<75%
% families living in makeshift shel	lter	<25%	% HHs with access to safe cooking f	acilities		<50%
% families living indoors (solid wa	alls)	<75%	% HHs with access to electricity			None
HEALTH						
Location of health facilities/service	es	On-site (<3 km)	Access to health facility/services	Yes		
Health facilities/services provider		INGO	Most prevalent health problems	Diarrhea		
WASH						
Location of site's main water sour	ce	On-site (<10 mn)	On-site (<10 mn) Total number functioning toilets		47	
Liters of water per person per day	1	>15 ltr	Separate male/female toilets		No	
Main problems with drinking wate	г	None	Separate male/female bathing areas	Separate male/female bathing areas		
FOOD						
Access to food		Yes, on site	Frequency of food distribution		Irregular	
Access to market		Yes	Supplementary feeding for pregnant/	lactant mothers?	Yes	
Most common source for obtaining	g food	Distribution	Supplementary feeding for children?		Yes	
PROTECTION						
Security provided on-site		Yes	GBV referral mechanism in place		Yes	
Main security provider		Self organized	Number of women friendly spaces		0	
Most common type of security inc	ident	None	Number of child friendly spaces		0	
Most common type of GBV incide	nt	None	Most reported problem in receiving s	blem in receiving support None		None
EDUCATION			LIVELIHOOD			
Location of nearest education fac	ility	None	Number of families with source of inc	come	790	
% children going to school		None	Access to income generating activities	Access to income generating activities		
COMMUNICATION						
Main source for obtaining informa	tion	Local leader/Community leader	Main topic of information requested			Distribution



GANA ALI



Distribution





BO_S094
Collective Settlement/Centre
Spontaneous
9-Jul-15
BORNO
MONGUNO
MONGUNO
12.671410
13.624840

Main source for obtaining information

 982
 4926
 Round 18

 Households (HH)
 Individuals
 31 August 2017

DEMOGRAPHICS							
Age/Sex	<1 year	1-5 years	6-17 years	18-59 years	>60 years	Total	
Male	96	281	797	973	73	2,220	
Female	147	340	1,184	970	65	2,706	
Total	243	621	1,981	1,943	138	4,926	

VULNERABLE GROUPS		
Pregnant Women	387	7.9%
Breastfeeding Mothers	251	5.1%
Persons with Physical Disabilities	4	0.1%
Persons with Mental Disabilities	0	0.0%
Single Female Headed Households	10	0.2%
Single Male Headed Households	15	0.3%
Older Persons	138	2.8%
Total	805	16.3%

MOBILITY			
Place of Origin of Largest IDP Group	BORNO	MARTE	BORSORI
Place of Origin of 2nd Largest IDP Group	BORNO	MARTE	NGELEIWA
Area of intended return for Largest IDP Group	Place of origin		
Barriers to return home for Largest IDP Group	Lack of safety		

Local leader/Community leader

SITE MANAGEMENT AGENCY (SMA)					
Type of SMA Governme	ent	Agency Name	SEMA		
SMA Contact Name SEMA		Phone Number		NA	
SERVICES					
SHELTER					
% families living outside (no shelter)	None	Most needed NFIs		I	Kitchen sets
% families living in emergency shelter	<50%	% HHs with mosquito nets			<25%
% families living in makeshift shelter	<75%	% HHs with access to safe cooking f	acilities		<25%
% families living indoors (solid walls)	None	% HHs with access to electricity			<50%
HEALTH					
Location of health facilities/services	On-site (<3 km)	Access to health facility/services	Yes		
Health facilities/services provider	INGO	Most prevalent health problems	Malaria		
WASH					
Location of site's main water source	Off-site (<10 mn)	Total number functioning toilets	Total number functioning toilets		
Liters of water per person per day	10 - 15 ltr	Separate male/female toilets	Separate male/female toilets		
Main problems with drinking water	None	Separate male/female bathing areas	Separate male/female bathing areas		
FOOD					
Access to food	Yes, on site	Frequency of food distribution		Irregular	
Access to market	Yes	Supplementary feeding for pregnant	lactant mothers?	Yes	
Most common source for obtaining food	Distribution	Supplementary feeding for children?		Yes	
PROTECTION					
Security provided on-site	Yes	GBV referral mechanism in place		No	
Main security provider	Local Authorities	Number of women friendly spaces		0	
Most common type of security incident	Theft	Number of child friendly spaces	Number of child friendly spaces		
Most common type of GBV incident	None	Most reported problem in receiving s	support		None
EDUCATION		LIVELIHOOD			
Location of nearest education facility	Off-site	Number of families with source of inc	come	200	
% children going to school	<25%	Access to income generating activities	es	Yes	
COMMUNICATION					





GARDENER LOW COST







Site ID	BO_S096
Site Type	Collective Settlement/Centre
Site Classification	Spontaneous
Site Open Date	10-May-16
Admin 1	BORNO
Admin 2	MONGUNO
Admin 3	MONGUNO
Latitude	12.672230
Longitude	13.619610

SITE MANAGEMENT AGENCY (SMA)

 196
 1158
 Round 18

 Households (HH)
 Individuals
 31 August 2017

DEMOGRAPHICS						
Age/Sex	<1 year	1-5 years	6-17 years	18-59 years	>60 years	Total
Male	27	97	100	157	17	398
Female	42	146	282	260	30	760
Total	69	243	382	417	47	1,158

VULNERABLE GROUPS		
Pregnant Women	21	1.8%
Breastfeeding Mothers	86	7.4%
Persons with Physical Disabilities	10	0.9%
Persons with Mental Disabilities	0	0.0%
Single Female Headed Households	70	6.0%
Single Male Headed Households	2	0.2%
Older Persons	47	4.1%
Total	236	20.4%

MOBILITY			
Place of Origin of Largest IDP Group	BORNO	MARTE	ALA
Place of Origin of 2nd Largest IDP Group	BORNO	MARTE	KULLI
Area of intended return for Largest IDP Group	Place of origin		
Barriers to return home for Largest IDP Group	Lack of safety		

Type of SMA	Government		Agency Name	SEMA		
SMA Contact Name	SEMA		Phone Number		N/A	
SERVICES						
SHELTER						
% families living outside (r	no shelter)	None	Most needed NFIs		K	itchen sets
% families living in emerge	ency shelter	None	% HHs with mosquito nets			<25%
% families living in makesh	hift shelter	>75%	% HHs with access to safe cooking fa	acilities		<25%
% families living indoors (s	solid walls)	None	% HHs with access to electricity			None
HEALTH						
Location of health facilities	s/services	On-site (<3 km)	Access to health facility/services	Yes		
Health facilities/services p	rovider	NGO	Most prevalent health problems	Malaria		
WASH						
Location of site's main wat	ter source	Off-site (<10 mn)	Total number functioning toilets		0	
Liters of water per person	per day	10 - 15 ltr	Separate male/female toilets		No	
Main problems with drinkir	ng water	None	Separate male/female bathing areas		No	
FOOD						
Access to food		Yes, on site	Frequency of food distribution		Every 2 weeks	
Access to market		Yes	Supplementary feeding for pregnant/	lactant mothers?	Yes	
Most common source for o	btaining food	Cash	Supplementary feeding for children?		Yes	
PROTECTION						
Security provided on-site		Yes	GBV referral mechanism in place		No	
Main security provider		Self organized	Number of women friendly spaces		0	
Most common type of secu	urity incident	None	Number of child friendly spaces		0	
Most common type of GBV	/ incident	None	Most reported problem in receiving s	upport		None
EDUCATION			LIVELIHOOD			
Location of nearest educate	tion facility	Off-site	Number of families with source of inc	ome	50	
% children going to school		<50%	Access to income generating activities	es	Yes	
COMMUNICATION						
Main source for obtaining	information	Local leader/Community leader	Main topic of information requested		[Distribution





WATER BOARD





Site ID	BO_S097
Site Type	Collective Settlement/Centre
Site Classification	Spontaneous
Site Open Date	20-Sep-15
Admin 1	BORNO
Admin 2	MONGUNO
Admin 3	MONGUNO
Latitude	12.684410
Longitude	13.614690

SITE MANAGEMENT AGENCY (SMA)

1467	10096	Round 18
Households (HH)	Individuals	31 August 2017

DEMOCIT	111100					
Age/Sex	<1 year	1-5 years	6-17 years	18-59 years	>60 years	Total
Male	444	752	1,200	2,258	308	4,962
Female	477	773	1,214	2,275	395	5,134
Total	921	1,525	2,414	4,533	703	10,096
VULNERABLE GROUPS						
Pregnant \	Pregnant Women 127 1.3%					

VULNERABLE GROUPS		
Pregnant Women	127	1.3%
Breastfeeding Mothers	955	9.5%
Persons with Physical Disabilities	24	0.2%
Persons with Mental Disabilities	12	0.1%
Single Female Headed Households	721	7.1%
Single Male Headed Households	45	0.4%
Older Persons	703	7.0%
Total	2587	25.6%

MOBILITY			
Place of Origin of Largest IDP Group	BORNO	KUKAWA	KEKENO
Place of Origin of 2nd Largest IDP Group	BORNO	MARTE	MUSUNE
Area of intended return for Largest IDP Group	Place of origin		
Barriers to return home for Largest IDP Group	Lack of safety		

Type of SMA	Governmen	nt	Agency Name		SEMA		
SMA Contact Name	ne SEMA		Phone Number		NULL		
SERVICES							
SHELTER							
% families living out	side (no shelter)	None	Most needed NFIs		K	itchen sets	
% families living in e	emergency shelter	<25%	% HHs with mosquito nets			<75%	
% families living in n	nakeshift shelter	<75%	% HHs with access to safe cooking fa	acilities		None	
% families living inde	oors (solid walls)	<25%	% HHs with access to electricity			<25%	
HEALTH							
Location of health fa	cilities/services	On-site (<3 km)	Access to health facility/services	Yes			
Health facilities/serv	ices provider	INGO	Most prevalent health problems	Cough			
WASH							
Location of site's ma	in water source	On-site (<10 mn)	Total number functioning toilets		0		
Liters of water per p	erson per day	>15 ltr	Separate male/female toilets		Yes		
Main problems with	drinking water	None	Separate male/female bathing areas		Yes		
FOOD							
Access to food		Yes, on site	Frequency of food distribution		Once a month		
Access to market		Yes	Supplementary feeding for pregnant/	lactant mothers?	No		
Most common source	e for obtaining food	Distribution	Supplementary feeding for children?		No		
PROTECTION							
Security provided or	n-site	Yes	GBV referral mechanism in place		Yes		
Main security provid	er	Community Leaders	Number of women friendly spaces		0		
Most common type of	of security incident	None	Number of child friendly spaces		0		
Most common type of	of GBV incident	None	Most reported problem in receiving s	upport		None	
EDUCATION			LIVELIHOOD				
Location of nearest	education facility	On-site	Number of families with source of inc	ome	200		
% children going to	school	<25%	Access to income generating activities	es	Yes		
COMMUNICATION							
Main source for obta	aining information	Friends, neighbors and family	Main topic of information requested		С	Distribution	



GOVERNMENT DAY SECONDARY SCHOOL (GDSS)

Site Profile

Situation in areas of origin





Site ID	BO_S098	
Site Type	Collective Settlement/Centre	
Site Classification	Spontaneous	
Site Open Date	1-Feb-15	
Admin 1	BORNO	
Admin 2	MONGUNO	
Admin 3	MONGUNO	
Latitude	11.673090	
Longitude	13.605360	

Main source for obtaining information

1063	7358	Round 18
Households (HH)	Individuals	31 August 2017

DEMOGRA	APHICS					
Age/Sex	<1 year	1-5 years	6-17 years	18-59 years	>60 years	Total
Male	188	628	893	1,021	95	2,825
Female	231	890	1,214	1,956	242	4,533
Total	419	1,518	2,107	2,977	337	7,358
VULNERA	BLE GROUPS					

VULNERABLE GROUPS		
Pregnant Women	295	4.0%
Breastfeeding Mothers	437	5.9%
Persons with Physical Disabilities	20	0.3%
Persons with Mental Disabilities	0	0.0%
Single Female Headed Households	50	0.7%
Single Male Headed Households	17	0.2%
Older Persons	337	4.6%
Total	1156	15.7%

MOBILITY			
Place of Origin of Largest IDP Group	BORNO	MONGUNO	KAGURAM
Place of Origin of 2nd Largest IDP Group	BORNO	KUKAWA	KEKENO
Area of intended return for Largest IDP Group	Place of origin		
Barriers to return home for Largest IDP Group	Lack of safety		

SITE MANAGEMENT AGENCY (SMA)					
Type of SMA Governme	ent	Agency Name		SEMA	
SMA Contact Name SEMA		Phone Number		NA	
SERVICES					
SHELTER					
% families living outside (no shelter)	None	Most needed NFIs		I	Kitchen sets
% families living in emergency shelter	<25%	% HHs with mosquito nets			<25%
% families living in makeshift shelter	<50%	% HHs with access to safe cooking fa	acilities		<25%
% families living indoors (solid walls)	<50%	% HHs with access to electricity			None
HEALTH					
Location of health facilities/services	On-site (<3 km)	Access to health facility/services	Yes		
Health facilities/services provider	INGO	Most prevalent health problems	Malaria		
WASH					
Location of site's main water source	On-site (<10 mn)	Total number functioning toilets		63	
Liters of water per person per day	10 - 15 ltr	Separate male/female toilets		No	
Main problems with drinking water	None	Separate male/female bathing areas		No	
FOOD					
Access to food	Yes, on site	Frequency of food distribution		Irregular	
Access to market	Yes	Supplementary feeding for pregnant/	actant mothers?	Yes	
Most common source for obtaining food	Distribution	Supplementary feeding for children?		Yes	
PROTECTION					
Security provided on-site	Yes	GBV referral mechanism in place		No	
Main security provider	Local Authorities	Number of women friendly spaces		0	
Most common type of security incident	Theft	Number of child friendly spaces		0	
Most common type of GBV incident	None	Most reported problem in receiving so	upport		None
EDUCATION		LIVELIHOOD			
Location of nearest education facility	On-site	Number of families with source of inc	ome	101	
% children going to school	<75%	Access to income generating activitie	s	Yes	
COMMUNICATION					

Local leader/Community leader

NRC 1 & 2







Site ID	BO_S099
Site Type	Collective Settlement/Centre
Site Classification	Spontaneous
Site Open Date	1-Jun-15
Admin 1	BORNO
Admin 2	MONGUNO
Admin 3	MONGUNO
Latitude	12.666150
Longitude	13.624090

SITE MANAGEMENT AGENCY (SMA)

 421
 3059
 Round 18

 Households (HH)
 Individuals
 31 August 2017

DEMOGRA	APHICS					
Age/Sex	<1 year	1-5 years	6-17 years	18-59 years	>60 years	Total
Male	78	303	413	482	123	1,399
Female	96	369	504	591	100	1,660
Total	174	672	917	1,073	223	3,059

VULNERABLE GROUPS			
Pregnant Women		206	6.7%
Breastfeeding Mothers		204	6.7%
Persons with Physical Disabilities		0	0.0%
Persons with Mental Disabilities		0	0.0%
Single Female Headed Households		221	7.2%
Single Male Headed Households		31	1.0%
Older Persons		223	7.3%
	Total	885	28.9%

MOBILITY			
Place of Origin of Largest IDP Group	BORNO	MONGUNO	NULL
Place of Origin of 2nd Largest IDP Group	NULL	NULL	NULL
Area of intended return for Largest IDP Group	Place of origin		
Barriers to return home for Largest IDP Group	Lack of food		

OTTE INVITATION TO THE TAXABLE PROPERTY.	(Olin t)						
Type of SMA	Government		Ag	Agency Name		SEMA	
SMA Contact Name	SEMA		Ph	one Number		NA	
SERVICES							
SHELTER							
% families living outside (no shelter)		None	Mo	st needed NFIs		M	osquito nets
% families living in emergency shelter	r	None	%	% HHs with mosquito nets			<75%
% families living in makeshift shelter		<75%	%	HHs with access to safe cooking for	acilities		<50%
% families living indoors (solid walls)		<50%	%	HHs with access to electricity			None
HEALTH							
Location of health facilities/services		Off-site (<3 km)	Acc	cess to health facility/services	Yes		
Health facilities/services provider		INGO	Мо	ost prevalent health problems	Malaria		
WASH							
Location of site's main water source		On-site (<10 mn)	Tot	Total number functioning toilets		0	
Liters of water per person per day		>15 ltr	Se	Separate male/female toilets		Yes	
Main problems with drinking water		None	Se	Separate male/female bathing areas		No	
FOOD							
Access to food		Yes, on site	Fre	equency of food distribution		Irregular	
Access to market		Yes	Su	pplementary feeding for pregnant/	lactant mothers?	Yes	
Most common source for obtaining for	bd	Distribution	Su	pplementary feeding for children?		Yes	
PROTECTION							
Security provided on-site		Yes	GB	BV referral mechanism in place		Yes	
Main security provider		Local Authorities	Nu	mber of women friendly spaces		0	
Most common type of security inciden	t	Theft	Nu	mber of child friendly spaces		0	
Most common type of GBV incident		None	Мо	ost reported problem in receiving s	upport		None
EDUCATION			LIV	/ELIHOOD			
Location of nearest education facility		Off-site	Nu	mber of families with source of inc	come	58	
% children going to school		<25%	Acc	cess to income generating activities	es	Yes	
COMMUNICATION							
Main source for obtaining information		Military official	Ma	ain topic of information requested		Safe	ty and Security





GOVERNMENT SEC.SCHOOL NGANZAI

Site Profile





Site ID	BO_S100
Site Type	Collective Settlement/Centre
Site Classification	Spontaneous
Site Open Date	8-Jun-16
Admin 1	BORNO
Admin 2	NGANZAI
Admin 3	GAJIRAM
Latitude	12.476430
Longitude	13.204800

SITE MANAGEMENT AGENCY (SMA)

 17
 99
 Round 18

 Households (HH)
 Individuals
 31 August 2017

DEMOGRAPHICS							
Age/Sex	<1 year	1-5 years	6-17 years	18-59 years	>60 years	Total	
Male	5	6	8	21	7	47	
Female	2	4	11	26	9	52	
Total	7	10	19	47	16	99	

VULNERABLE GROUPS		
Pregnant Women	8	8.1%
Breastfeeding Mothers	12	12.1%
Persons with Physical Disabilities	0	0.0%
Persons with Mental Disabilities	0	0.0%
Single Female Headed Households	5	5.1%
Single Male Headed Households	1	1.0%
Older Persons	16	16.2%
T	otal 42	42.4%

MOBILITY			
Place of Origin of Largest IDP Group	BORNO	MONGUNO	NULL
Place of Origin of 2nd Largest IDP Group	BORNO	NGANZAI	BADU
Area of intended return for Largest IDP Group	Place of origin		
Barriers to return home for Largest IDP Group	Lack of safety		

Type of SMA No	None		Agency Name		NULL	
SMA Contact Name NU	JLL	Phone Number		NULL		
SERVICES						
SHELTER						
% families living outside (no shelter)	None	Most needed NFIs		BI	ankets/Mats	
% families living in emergency shelter	None	% HHs with mosquito nets			<50%	
% families living in makeshift shelter	None	% HHs with access to safe cooking fa	acilities		<25%	
% families living indoors (solid walls)	>75%	% HHs with access to electricity			None	
HEALTH						
Location of health facilities/services	Off-site (>3 km)	Access to health facility/services	Yes			
Health facilities/services provider	NGO	Most prevalent health problems	Cough			
WASH						
Location of site's main water source	On-site (<10 mn)	Total number functioning toilets		0		
Liters of water per person per day	5 - 10 ltr	Separate male/female toilets	Separate male/female toilets			
Main problems with drinking water	None	Separate male/female bathing areas	Separate male/female bathing areas			
FOOD						
Access to food	Yes, on site	Frequency of food distribution		Irregular		
Access to market	Yes	Supplementary feeding for pregnant/	lactant mothers?	No		
Most common source for obtaining food	Cash	Supplementary feeding for children?		No		
PROTECTION						
Security provided on-site	Yes	GBV referral mechanism in place		No		
Main security provider	Police	Number of women friendly spaces		0		
Most common type of security incident	None	Number of child friendly spaces		0		
Most common type of GBV incident	None	Most reported problem in receiving s	upport		None	
EDUCATION		LIVELIHOOD				
Location of nearest education facility	None	Number of families with source of inc	Number of families with source of income			
% children going to school	None	Access to income generating activities	Access to income generating activities			
COMMUNICATION						
Main source for obtaining information	Religious leader	Main topic of information requested		Safe	ty and Security	



Site ID

Site Type Site Classification

Admin 1 Admin 2

Admin 3

Latitude

Longitude

SITE MANAGEMENT AGENCY (SMA)

Main source for obtaining information

Site Open Date

MAGISTRATE

Other relief assistance





BO_S101

Collective Settlement/Centre

Spontaneous

9-May-15 BORNO

KAGA

BENISHEIKH

11.807580

12.498420

 433
 2165
 Round 18

 Households (HH)
 Individuals
 31 August 2017

DEMOGRAPHICS						
Age/Sex	<1 year	1-5 years	6-17 years	18-59 years	>60 years	Total
Male	93	178	327	411	32	1,041
Female	105	201	330	452	36	1,124
Total	198	379	657	863	68	2,165

VULNERABLE GROUPS		
Pregnant Women	78	3.6%
Breastfeeding Mothers	202	9.3%
Persons with Physical Disabilities	0	0.0%
Persons with Mental Disabilities	0	0.0%
Single Female Headed Households	25	1.2%
Single Male Headed Households	10	0.5%
Older Persons	68	3.1%
Tot	al 383	17.7%

MOBILITY							
Place of Origin of Largest IDP Group	BORNO	KAGA	MARGUBA				
Place of Origin of 2nd Largest IDP Group	BORNO	KAGA	BORGOZO				
Area of intended return for Largest IDP Group	Place of origin						
Barriers to return home for Largest IDP Group	Accessibility						

one management action (on	9						/
Type of SMA	None		Agency Name	NULL			
SMA Contact Name	NULL		Phone Number		NULL		
SERVICES							
SHELTER							
% families living outside (no shelter)		None	Most needed NFIs		E	Blankets/Mats	
% families living in emergency shelter		>75%	% HHs with mosquito nets			<75%	
% families living in makeshift shelter		<25%	% HHs with access to safe cooking	facilities		>75%	
% families living indoors (solid walls)		None	% HHs with access to electricity			None	
HEALTH							
Location of health facilities/services		On-site (<3 km)	Access to health facility/services	Access to health facility/services Yes			
Health facilities/services provider		INGO	Most prevalent health problems	Most prevalent health problems Fever			
WASH							
Location of site's main water source		On-site (<10 mn)	Total number functioning toilets	Total number functioning toilets			
Liters of water per person per day		>15 ltr	Separate male/female toilets	Separate male/female toilets			
Main problems with drinking water		None	Separate male/female bathing area	Separate male/female bathing areas			
FOOD							
Access to food		Yes, on site	Frequency of food distribution		Irregular		
Access to market		Yes	Supplementary feeding for pregnar	nt/lactant mothers?	No		
Most common source for obtaining food		Cash	Supplementary feeding for children	1?	No		
PROTECTION							
Security provided on-site		Yes	GBV referral mechanism in place		Yes		
Main security provider		Self organized	Number of women friendly spaces		0		
Most common type of security incident		None	Number of child friendly spaces		0		
Most common type of GBV incident		None	Most reported problem in receiving	support		None	
EDUCATION			LIVELIHOOD				
Location of nearest education facility		On-site	Number of families with source of i	ncome	250		
% children going to school		<75%	Access to income generating activi	Access to income generating activities			

Main topic of information requested

Local leader/Community leader



KADUWA I

Site Profile

Distribution





Site ID	BO_\$102
Site Type	Camp
Site Classification	Spontaneous
Site Open Date	NULL
Admin 1	BORNO
Admin 2	MAIDUGURI M. C.
Admin 3	MAISANDARI
Latitude	11.791130
Longitude	13.131680
Admin 1 Admin 2 Admin 3 Latitude	MAIDUGURI M. C. MAISANDARI 11.791130

SITE MANAGEMENT AGENCY (SMA)

Main source for obtaining information

 53
 253
 Round 18

 Households (HH)
 Individuals
 31 August 2017

DEMOGRAPHICS								
Age/Sex	<1 year	1-5 years	6-17 years	18-59 years	>60 years	Total		
Male	10	18	36	32	6	102		
Female	12	26	64	41	8	151		
Total	22	44	100	73	14	253		

VULNERABLE GROUPS		
Pregnant Women	8	3.2%
Breastfeeding Mothers	39	15.4%
Persons with Physical Disabilities	0	0.0%
Persons with Mental Disabilities	0	0.0%
Single Female Headed Households	45	17.8%
Single Male Headed Households	0	0.0%
Older Persons	14	5.5%
Total	106	41.9%

MOBILITY			
Place of Origin of Largest IDP Group	BORNO	KONDUGA	MASBA / DALWA WEST
Place of Origin of 2nd Largest IDP Group	NULL	NULL	NULL
Area of intended return for Largest IDP Group	Place of origin		
Barriers to return home for Largest IDP Group	Lack of safety		

Type of SMA	None			Agency Name	NULL			
SMA Contact Name	NULL			Phone Number		NULL		
SERVICES								
SHELTER								
% families living out:	side (no shelter)	None		Most needed NFIs		Blankets/Mats		
% families living in e	mergency shelter	>75%		% HHs with mosquito nets			<50%	
% families living in n	nakeshift shelter	<25%		% HHs with access to safe cooking fa	acilities		>75%	
% families living inde	oors (solid walls)	None		% HHs with access to electricity			None	
HEALTH								
Location of health fa	cilities/services	On-site (<3 km)		Access to health facility/services	Yes			
Health facilities/serv	ices provider	INGO		Most prevalent health problems	Malaria			
WASH								
Location of site's ma	in water source	On-site (<10 mn)		Total number functioning toilets		0		
Liters of water per pe	erson per day	10 - 15 ltr		Separate male/female toilets		No		
Main problems with	drinking water	None		Separate male/female bathing areas		No		
FOOD								
Access to food		Yes, on site		Frequency of food distribution		Irregular		
Access to market		Yes		Supplementary feeding for pregnant/l	actant mothers?	No		
Most common source	e for obtaining food	Cash		Supplementary feeding for children?		Yes		
PROTECTION								
Security provided or	n-site	Yes		GBV referral mechanism in place		Yes		
Main security provid	er	Self organized		Number of women friendly spaces		0		
Most common type of	of security incident	None		Number of child friendly spaces		0		
Most common type of	of GBV incident	None		Most reported problem in receiving support			None	
EDUCATION				LIVELIHOOD				
Location of nearest	education facility	Off-site		Number of families with source of inco	ome	0		
% children going to	school	<50%		Access to income generating activitie	s	Yes		
COMMUNICATION								

Main topic of information requested

Local leader/Community leader





KADUWA II

Site Profile

Distribution





Site ID	BO_\$103
Site Type	Collective Settlement/Centre
Site Classification	Spontaneous
Site Open Date	NULL
Admin 1	BORNO
Admin 2	MAIDUGURI M. C.
Admin 3	MAISANDARI
Latitude	11.789750
Longitude	13.132470
Admin 2 Admin 3 Latitude	MAIDUGURI M. C. MAISANDARI 11.789750

SITE MANAGEMENT AGENCY (SMA)

Main source for obtaining information

 43
 253
 Round 18

 Households (HH)
 Individuals
 31 August 2017

DEMOGRAFINGS							
Age/Sex	<1 year	1-5 years	6-17 years	18-59 years	>60 years	Total	
Male	9	26	34	39	5	113	
Female	10	41	40	40	9	140	
Total	19	67	74	79	14	253	
VULNERABLE GROUPS							
Pregnant \	Vomen		11	4.3%			
Breastfeen	ling Mothers			30	11 00/		

VULNERABLE GROUPS		
Pregnant Women	11	4.3%
Breastfeeding Mothers	30	11.9%
Persons with Physical Disabilities	0	0.0%
Persons with Mental Disabilities	1	0.4%
Single Female Headed Households	2	0.8%
Single Male Headed Households	1	0.4%
Older Persons	14	5.5%
Total	59	23.3%

MOBILITY			
Place of Origin of Largest IDP Group	BORNO	KONDUGA	NYALERI/SANDIA/YEJIWA
Place of Origin of 2nd Largest IDP Group	NULL	NULL	NULL
Area of intended return for Largest IDP Group	Place of origin		
Barriers to return home for Largest IDP Group	Lack of safety		

Local leader/Community leader

Type of SMA None		Agency Name		NULL	
SMA Contact Name NULL		Phone Number		NULL	
SERVICES					
SHELTER					
% families living outside (no shelter)	None	Most needed NFIs		M	osquito nets
% families living in emergency shelter	>75%	% HHs with mosquito nets			<75%
% families living in makeshift shelter	<25%	% HHs with access to safe cooking	facilities		<75%
% families living indoors (solid walls)	None	% HHs with access to electricity			None
HEALTH					
Location of health facilities/services	On-site (<3 km)	Access to health facility/services	Yes		
Health facilities/services provider	INGO	Most prevalent health problems	Fever		
WASH					
Location of site's main water source	On-site (<10 mn)	Total number functioning toilets		9	
Liters of water per person per day	>15 ltr	Separate male/female toilets		No	
Main problems with drinking water	None	Separate male/female bathing areas	s	Yes	
FOOD					
Access to food	Yes, on site	Frequency of food distribution		Irregular	
Access to market	Yes	Supplementary feeding for pregnant	t/lactant mothers?	No	
Most common source for obtaining food	Distribution	Supplementary feeding for children?	?	Yes	
PROTECTION					
Security provided on-site	Yes	GBV referral mechanism in place		Yes	
Main security provider	Self organized	Number of women friendly spaces		1	
Most common type of security incident	None	Number of child friendly spaces		1	
Most common type of GBV incident	None	Most reported problem in receiving	support		None
EDUCATION		LIVELIHOOD			
Location of nearest education facility	Off-site	Number of families with source of in	icome	38	
% children going to school	<25%	Access to income generating activiti	ies	Yes	
COMMUNICATION					





ALI DAWARI II

Site Profile

DTMNigeria



Site ID	BO_S104
Site Type	Collective Settlement/Centre
Site Classification	Spontaneous
Site Open Date	NULL
Admin 1	BORNO
Admin 2	MAIDUGURI M. C.
Admin 3	MAISANDARI
Latitude	11.790250
Longitude	13.132920

SITE MANAGEMENT AGENCY (SMA)

% children going to school

Main source for obtaining information

COMMUNICATION

31 158 Round 18
Households (HH) Individuals 31 August 2017

DEMOGRAPHICS							
Age/Sex	<1 year	1-5 years	6-17 years	18-59 years	>60 years	Total	
Male	6	10	22	24	2	64	
Female	10	13	38	28	5	94	
Total	16	23	60	52	7	158	

VULNERABLE GROUPS			
Pregnant Women		10	6.3%
Breastfeeding Mothers		18	11.4%
Persons with Physical Disabilities		0	0.0%
Persons with Mental Disabilities		0	0.0%
Single Female Headed Households		3	1.9%
Single Male Headed Households		0	0.0%
Older Persons		7	4.4%
	Total	38	24.1%

MORILITY			
Place of Origin of Largest IDP Group	BORNO	KONDUGA	MASBA / DALWA WEST
Place of Origin of 2nd Largest IDP Group	BORNO	KONDUGA	KONDUGA
Area of intended return for Largest IDP Group	Place of origin		
Barriers to return home for Largest IDP Group	Lack of safety		

<50%

Friends, neighbors and family

Type of SMA	None		Agency Name		NULL		
SMA Contact Name	N	IULL	Phone Number		NULL		
SERVICES							
SHELTER							
% families living outsid	le (no shelter)	None	Most needed NFIs		N	losquito nets	
% families living in em	ergency shelter	>75%	% HHs with mosquito nets			<75%	
% families living in mal	keshift shelter	<25%	% HHs with access to safe cooking fac	cilities		<75%	
% families living indoor	rs (solid walls)	None	% HHs with access to electricity		None		
HEALTH							
Location of health facil	ities/services	On-site (<3 km)	Access to health facility/services	Yes			
Health facilities/service	es provider	INGO	Most prevalent health problems	Fever			
WASH							
Location of site's main	water source	Off-site (<10 mn)	Total number functioning toilets		1		
Liters of water per pers	son per day	>15 ltr	Separate male/female toilets		Yes		
Main problems with dri	nking water	None	Separate male/female bathing areas		Yes		
FOOD							
Access to food		Yes, on site	Frequency of food distribution		Irregular		
Access to market		No	Supplementary feeding for pregnant/lac	ctant mothers?	No		
Most common source	for obtaining food	Distribution	Supplementary feeding for children?		Yes		
PROTECTION							
Security provided on-s	ite	Yes	GBV referral mechanism in place		Yes		
Main security provider		Self organized	Number of women friendly spaces		0		
Most common type of	security incident	None	Number of child friendly spaces		0		
Most common type of	GBV incident	None	Most reported problem in receiving sup	pport		None	
EDUCATION			LIVELIHOOD				
Location of nearest ed	ucation facility	On-site	Number of families with source of income	me	0		

Access to income generating activities

Main topic of information requested

Yes

Distribution





ALI DAWARI I CAMP

Site Profile

Distribution





36	193	Round 18
Households (HH)	Individuals	31 August 2017

DEMOGRAPHICS						
Age/Sex	<1 year	1-5 years	6-17 years	18-59 years	>60 years	Total
Male	6	25	22	23	6	82
Female	4	31	27	41	8	111
Total	10	56	49	64	14	193

VULNERABLE GROUPS			
Pregnant Women		13	6.7%
Breastfeeding Mothers		12	6.2%
Persons with Physical Disabilities		1	0.5%
Persons with Mental Disabilities		0	0.0%
Single Female Headed Households		12	6.2%
Single Male Headed Households		0	0.0%
Older Persons		14	7.3%
	Total	52	26.9%

Site ID	DO_0100
Site Type	Collective Settlement/Centre
Site Classification	Spontaneous
Site Open Date	NULL
Admin 1	BORNO
Admin 2	MAIDUGURI M. C.
Admin 3	MAISANDARI
Latitude	11.790640
Longitude	13.132810

SITE MANAGEMENT AGENCY (SMA)

Main source for obtaining information

WODILIT			
Place of Origin of Largest IDP Group	BORNO	KONDUGA	KONDUGA
Place of Origin of 2nd Largest IDP Group	NULL	NULL	NULL
Area of intended return for Largest IDP Group	Place of origin		
Barriers to return home for Largest IDP Group	Lack of safety		

Type of SMA	None		Agency Name	NULL				
SMA Contact Name	١	IULL		Phone Number		NULL		
SERVICES								
SHELTER								
% families living outsid	le (no shelter)	None		Most needed NFIs		M	losquito nets	
% families living in em	ergency shelter	>75%		% HHs with mosquito nets			<75%	
% families living in mal	keshift shelter	<25%		% HHs with access to safe cooking fac	cilities		<75%	
% families living indoor	rs (solid walls)	None		% HHs with access to electricity		None		
HEALTH								
Location of health facil	ities/services	On-site (<3 km)		Access to health facility/services	Yes			
Health facilities/service	es provider	INGO		Most prevalent health problems	Fever			
WASH								
Location of site's main	water source	On-site (<10 mn)		Total number functioning toilets		0		
Liters of water per pers	son per day	>15 ltr		Separate male/female toilets		Yes		
Main problems with dri	nking water	None		Separate male/female bathing areas		Yes		
FOOD								
Access to food		Yes, on site		Frequency of food distribution		Irregular		
Access to market		No		Supplementary feeding for pregnant/lad	ctant mothers?	No		
Most common source	for obtaining food	Distribution		Supplementary feeding for children?		Yes		
PROTECTION								
Security provided on-s	ite	Yes		GBV referral mechanism in place		Yes		
Main security provider		Self organized		Number of women friendly spaces		0		
Most common type of	security incident	None		Number of child friendly spaces		0		
Most common type of	GBV incident	None		Most reported problem in receiving support			None	
EDUCATION				LIVELIHOOD				
Location of nearest ed	ucation facility	On-site		Number of families with source of incor	me	24		
% children going to sch	nool	<25%		Access to income generating activities		Yes		
COMMUNICATION								

Friends, neighbors and family



Site ID Site Type

Admin 1

Admin 2

Admin 3

Longitude

Site Classification

Site Open Date

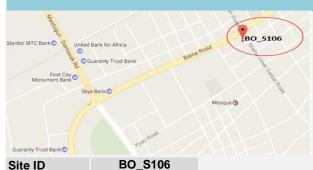


GIDAN MANDARA

Site Profile

Distribution

DTMNigeria



Collective Settlement/Centre Spontaneous

20-Jan-14

BORNO

LAMISULA/JABBA MARI

11.855670

13.150970

SITE MANAGEMENT AGENCY (SMA)

Main source for obtaining information

MAIDUGURI M. C.

39 226 Round 18
Households (HH) Individuals 31 August 2017

DEMOGRAPHICS						
Age/Sex	<1 year	1-5 years	6-17 years	18-59 years	>60 years	Total
Male	9	12	47	29	5	102
Female	12	14	52	39	7	124
Total	21	26	99	68	12	226

VULNERABLE GROUPS		
Pregnant Women	16	7.1%
Breastfeeding Mothers	31	13.7%
Persons with Physical Disabilities	0	0.0%
Persons with Mental Disabilities	0	0.0%
Single Female Headed Households	2	0.9%
Single Male Headed Households	1	0.4%
Older Persons	12	5.3%
To	tal 62	27.4%

MOBILITY			
Place of Origin of Largest IDP Group	BORNO	GWOZA	GWOZA WAKANE / BULABULIN
Place of Origin of 2nd Largest IDP Group	BORNO	MONGUNO	MONGUNO
Area of intended return for Largest IDP Group	Place of origin		
Barriers to return home for Largest IDP Group	Lack of safety		

Type of SMA	None		Agency Name		NULL		
SMA Contact Name	N	IULL	Phone Number		NULL		
SERVICES							
SHELTER							
% families living outside (no she	elter)	None	Most needed NFIs		Blank		
% families living in emergency s	shelter	None	% HHs with mosquito nets		<75%		
% families living in makeshift sh	elter	None	% HHs with access to safe cooking facilities			<25%	
% families living indoors (solid v	valls)	>75%	% HHs with access to electricity			None	
HEALTH							
Location of health facilities/serv	ices	Off-site (<3 km)	Access to health facility/services Yes				
Health facilities/services provide	er	Government	Most prevalent health problems Diarrhea				
WASH							
Location of site's main water so	urce	On-site (<10 mn)	Total number functioning toilets		0		
Liters of water per person per d	ay	10 - 15 ltr	Separate male/female toilets		No		
Main problems with drinking wa	ter	None	Separate male/female bathing areas		No		
FOOD							
Access to food		Yes, on site	Frequency of food distribution		Irregular		
Access to market		Yes	Supplementary feeding for pregnant/la	ctant mothers?	Yes		
Most common source for obtain	ing food	Distribution	Supplementary feeding for children?		Yes		
PROTECTION							
Security provided on-site		Yes	GBV referral mechanism in place		No		
Main security provider		Self organized	Number of women friendly spaces		0		
Most common type of security in	ncident	None	Number of child friendly spaces		0		
Most common type of GBV incid	dent	Domestic violence	Most reported problem in receiving sup	pport	Not enough	assistance for	all entitled
EDUCATION			LIVELIHOOD				
Location of nearest education fa	acility	On-site	Number of families with source of inco	me	6		
% children going to school		<50%	Access to income generating activities		Yes		
COMMUNICATION							

Main topic of information requested

Friends, neighbors and family



Site ID Site Type

Admin 1

Admin 2 Admin 3

Latitude

Site Classification

Site Open Date



BULABULIN GAURA

Site Profile

Distribution

DTMNigeria



BO_S107

Collective Settlement/Centre Spontaneous

NULL

BORNO

MAIDUGURI M. C.

MAISANDARI

11.800400

SITE MANAGEMENT AGENCY (SMA)

Main source for obtaining information

53 302 Round 18
Households (HH) Individuals 31 August 2017

DEMOGRAPHICS						
Age/Sex	<1 year	1-5 years	6-17 years	18-59 years	>60 years	Total
Male	4	25	36	54	3	122
Female	8	42	43	83	4	180
Total	12	67	79	137	7	302

VULNERABLE GROUPS			
Pregnant Women		27	8.9%
Breastfeeding Mothers		33	10.9%
Persons with Physical Disabilities		0	0.0%
Persons with Mental Disabilities		2	0.7%
Single Female Headed Households		3	1.0%
Single Male Headed Households		10	3.3%
Older Persons		7	2.3%
	Total	82	27.2%

Longitude 13.133650			Total 82
MOBILITY			
Place of Origin of Largest IDP Group	BORNO	KONDUGA	MASBA / DALWA WEST
Place of Origin of 2nd Largest IDP Group	NULL	NULL	NULL
Area of intended return for Largest IDP Group	Place of origin		
Barriers to return home for Largest IDP Group	Lack of safety		

Type of SMA	Gove	ernment		Agency Name		NULL		
SMA Contact Name	N	ULL		Phone Number		NULL		
SERVICES								
SHELTER								
% families living outside (no shelter)			Most needed NFIs		N	Mosquito nets		
% families living in emerge	ency shelter	<25%		% HHs with mosquito nets			<25%	
% families living in makesh	nift shelter	>75%		% HHs with access to safe cooking fac	cilities		>75%	
% families living indoors (s	solid walls)	None		% HHs with access to electricity			None	
HEALTH								
Location of health facilities	/services	On-site (<3 km)		Access to health facility/services	Yes			
Health facilities/services pr	rovider	INGO		Most prevalent health problems Malaria				
WASH								
Location of site's main water	er source	Off-site (>10 mn)		Total number functioning toilets		8		
Liters of water per person per day		>15 ltr		Separate male/female toilets		No		
Main problems with drinking	g water	None		Separate male/female bathing areas		Yes		
FOOD								
Access to food		Yes, on site		Frequency of food distribution		Irregular		
Access to market		Yes		Supplementary feeding for pregnant/la	ctant mothers?	No		
Most common source for o	btaining food	Distribution		Supplementary feeding for children?		Yes		
PROTECTION								
Security provided on-site		Yes		GBV referral mechanism in place		No		
Main security provider		Local Authorities		Number of women friendly spaces		0		
Most common type of secu	urity incident	None		Number of child friendly spaces		0		
Most common type of GBV	/ incident	None		Most reported problem in receiving support		None		
EDUCATION				LIVELIHOOD				
Location of nearest educat	tion facility	Off-site		Number of families with source of income		49		
% children going to school		<75%		Access to income generating activities		Yes		
COMMUNICATION								

Local leader/Community leader



Site Type



YAWURI CAMP

Site Profile





Collective Settlement/Centre

159	855	Round 18
Households (HH)	Individuals	31 August 2017

DEMOGRAPHICS						
Age/Sex	<1 year	1-5 years	6-17 years	18-59 years	>60 years	Total
Male	21	85	115	135	34	390
Female	28	103	142	164	28	465
Total	49	188	257	299	62	855

VULNERABLE GROUPS		
Pregnant Women	58	6.8%
Breastfeeding Mothers	74	8.7%
Persons with Physical Disabilities	5	0.6%
Persons with Mental Disabilities	3	0.4%
Single Female Headed Households	16	1.9%
Single Male Headed Households	8	0.9%
Older Persons	62	7.3%
Tot	al 226	26.4%

Site Classification	Spontaneous
Site Open Date	NULL
Admin 1	BORNO
Admin 2	KONDUGA
Admin 3	DALORI / WANORI
Latitude	11.775880
Longitude	13.217180
MOBILITY	

SITE MANAGEMENT AGENCY (SMA)

Place of Origin of Largest IDP Group
BORNO

· · · · · · · · · · · · · · · · · · ·						
Type of SMA	None	Agency Name		NULL		
SMA Contact Name	NULL	Phone Number		NULL		
SERVICES						
SHELTER						
% families living outside (no shelter)	<25%	Most needed NFIs		Mosquito nets		
% families living in emergency shelter	None	% HHs with mosquito nets			<25%	
% families living in makeshift shelter	>75%	% HHs with access to safe cooking fa	% HHs with access to safe cooking facilities		<25%	
% families living indoors (solid walls)	None	% HHs with access to electricity	% HHs with access to electricity		None	
HEALTH						
Location of health facilities/services	Off-site (<3 km)	Access to health facility/services	Access to health facility/services Yes			
Health facilities/services provider	INGO	Most prevalent health problems	Most prevalent health problems Malaria			
WASH						
Location of site's main water source	Off-site (<10 mn)	Total number functioning toilets	Total number functioning toilets			
Liters of water per person per day	10 - 15 ltr	Separate male/female toilets		No		
Main problems with drinking water	None	Separate male/female bathing areas		No		
FOOD						
Access to food	Yes, on site	Frequency of food distribution		Irregular		
Access to market	No	Supplementary feeding for pregnant/la	actant mothers?	Yes		
Most common source for obtaining food	Distribution	Supplementary feeding for children?		Yes		
PROTECTION						
Security provided on-site	Yes	GBV referral mechanism in place	GBV referral mechanism in place			
Main security provider	Self organized	Number of women friendly spaces		0		
Most common type of security incident	None	Number of child friendly spaces		0		
Most common type of GBV incident	None	Most reported problem in receiving su	pport		None	
EDUCATION		LIVELIHOOD				

Main source for obtaining information Local leader/Community leader Main topic of		Main topic of information requested		Distribution	
COMMUNICATION					
% children going to school	<75%	Access to income generating activities	Yes		
Location of nearest education facility	Off-site	Number of families with source of income	0		
EDUCATION		LIVELIHOOD			
Most common type of GBV incident	None	Most reported problem in receiving support		None	
Most common type of security incident	None	Number of child friendly spaces	0		
Main security provider	Self organized	Number of women friendly spaces	0		





BANKI CAMP

Site Profile

DTMNigeria



BO_S110
Collective Settlement/Centre
Spontaneous
25-Sep-15
BORNO
BAMA
KUMSHE /NDUGUNO
11.257550
14.154440

7025 41841 Round 18 Households (HH) Individuals 31 August 2017

DEMOGRAPHICS						
Age/Sex	<1 year	1-5 years	6-17 years	18-59 years	>60 years	Total
Male	929	2,819	5,396	7,213	723	17,080
Female	1,354	3,890	6,596	11,705	1,216	24,761
Total	2,283	6,709	11,992	18,918	1,939	41,841

VULNERABLE GROUPS		
Pregnant Women	1,021	2.4%
Breastfeeding Mothers	4,317	10.3%
Persons with Physical Disabilities	61	0.1%
Persons with Mental Disabilities	3	0.0%
Single Female Headed Households	1,215	2.9%
Single Male Headed Households	60	0.1%
Older Persons	1,939	4.6%
Total	8616	20.6%

MOBILITY Place of Origin of Largest IDP Group BORNO BAMA KUMSHE /NDUGUNO Place of Origin of 2nd Largest IDP Group NULL NULL NULL NULL NULL Area of intended return for Largest IDP Group Barriers to return home for Largest IDP Group Lack of safety

OPERALUS PROPERTY AND A PROPERTY AND						
SITE MANAGEMENT AGENCY (SMA)						
.,,,,,,,,,,,,,,,,,,,,,,,,,,,,,,,,,,,,,,	ernment	Agency Name		SEMA		
SMA Contact Name	EMA	Phone Number		80276198	86	
SERVICES						
SHELTER						
% families living outside (no shelter)	<25%	Most needed NFIs		k	Kitchen sets	
% families living in emergency shelter	<25%	% HHs with mosquito nets			<75%	
% families living in makeshift shelter	None	% HHs with access to safe cooking fac	cilities		None	
% families living indoors (solid walls)	>75%	% HHs with access to electricity			None	
HEALTH						
Location of health facilities/services	On-site (<3 km)	Access to health facility/services	Yes			
Health facilities/services provider	NGO	Most prevalent health problems	Cough			
WASH						
Location of site's main water source	On-site (<10 mn)	Total number functioning toilets		300		
Liters of water per person per day	10 - 15 ltr	Separate male/female toilets		Yes		
Main problems with drinking water	None	Separate male/female bathing areas		No		
FOOD						
Access to food	Yes, on site	Frequency of food distribution		Irregular		
Access to market	Yes	Supplementary feeding for pregnant/la	ctant mothers?	Yes		
Most common source for obtaining food	Distribution	Supplementary feeding for children?		Yes		
PROTECTION						
Security provided on-site	Yes	GBV referral mechanism in place		Yes		
Main security provider	Military	Number of women friendly spaces		0		
Most common type of security incident	None	Number of child friendly spaces		0		
Most common type of GBV incident	None	Most reported problem in receiving sup	pport		None	
EDUCATION		LIVELIHOOD				
Location of nearest education facility	On-site	Number of families with source of inco	me	2782		
% children going to school	<75%	Access to income generating activities	Access to income generating activities			
COMMUNICATION						
Main source for obtaining information	Military official	Main topic of information requested		Situation	n in areas of or	igin



Site Type

Admin 1

Admin 2 Admin 3

Latitude

Longitude

Main source for obtaining information

Site Classification

Site Open Date



GWOZA WAKANE PRI. SCH.

Site Profile

Distribution





Collective Settlement/Centre Spontaneous

20-Aug-16

BORNO

GWOZA

WOZA WAKANE / BULABUL

11.088950

13.687550

197	1086	Round 18
Households (HH)	Individuals	31 August 2017

DEMOGRAPHICS						
Age/Sex	<1 year	1-5 years	6-17 years	18-59 years	>60 years	Total
Male	39	86	164	152	34	475
Female	57	115	169	223	47	611
Total	96	201	333	375	81	1,086

VULNERABLE GROUPS		
Pregnant Women	21	1.9%
Breastfeeding Mothers	104	9.6%
Persons with Physical Disabilities	2	0.2%
Persons with Mental Disabilities	1	0.1%
Single Female Headed Households	46	4.2%
Single Male Headed Households	8	0.7%
Older Persons	81	7.5%
T	otal 263	24.2%

MOBILITY			
Place of Origin of Largest IDP Group	BORNO	GWOZA	DURE / WALA / WARABE
Place of Origin of 2nd Largest IDP Group	BORNO	GWOZA	AMBAGDA/ LIMAN KARA/ NEW SETT
Area of intended return for Largest IDP Group	Place of origin		
Barriers to return home for Largest IDP Group	Lack of safety		

SITE MANAGEMENT AGENCY (SMA)						
Type of SMA	None	Agency Name		NULL		
SMA Contact Name	NULL	Phone Number	Phone Number		NULL	
SERVICES						
SHELTER						
% families living outside (no shelter)	None	Most needed NFIs		M	osquito nets	
% families living in emergency shelter	>75%	% HHs with mosquito nets			<75%	
% families living in makeshift shelter	None	% HHs with access to safe cooking fac	ilities		<75%	
% families living indoors (solid walls)	None	% HHs with access to electricity			None	
HEALTH						
Location of health facilities/services	On-site (<3 km)	Access to health facility/services	Yes			
Health facilities/services provider	NGO	Most prevalent health problems	Most prevalent health problems Malaria			
WASH						
Location of site's main water source	On-site (<10 mn)	Total number functioning toilets		50		
Liters of water per person per day	5 - 10 ltr	Separate male/female toilets	Separate male/female toilets			
Main problems with drinking water	None	Separate male/female bathing areas	Separate male/female bathing areas			
FOOD						
Access to food	Yes, on site	Frequency of food distribution		Once a month		
Access to market	Yes	Supplementary feeding for pregnant/lac	ctant mothers?	Yes		
Most common source for obtaining food	Distribution	Supplementary feeding for children?		Yes		
PROTECTION						
Security provided on-site	Yes	GBV referral mechanism in place		No		
Main security provider	Self organized	Number of women friendly spaces		1		
Most common type of security incident	None	Number of child friendly spaces		1		
Most common type of GBV incident	Domestic violence	Most reported problem in receiving sup	port		None	
EDUCATION		LIVELIHOOD				
Location of nearest education facility	On-site	Number of families with source of incor	ne	0		
% children going to school	<50%	Access to income generating activities		Yes		
COMMUNICATION						

Main topic of information requested

Local leader/Community leader



Site Type Site Classification

Admin 2

Admin 3 Latitude

Longitude

SITE MANAGEMENT AGENCY (SMA)

Main source for obtaining information

Site Open Date



GENERAL HOSPITAL PULKA

Site Profile

Safety and Security

DTMNigeria



Collective Settlement/Centre

Spontaneous

NULL BORNO GWOZA

PULKA/BOKKO

11.225440

13.786370

365	2000	Round 18
Households (HH)	Individuals	31 August 2017

DEMOGRAPHICS						
Age/Sex	<1 year	1-5 years	6-17 years	18-59 years	>60 years	Total
Male	110	180	298	245	33	866
Female	140	210	454	271	59	1,134
Total	250	390	752	516	92	2,000

VULNERABLE GROUPS		
Pregnant Women	50	2.5%
Breastfeeding Mothers	270	13.5%
Persons with Physical Disabilities	0	0.0%
Persons with Mental Disabilities	0	0.0%
Single Female Headed Households	57	2.9%
Single Male Headed Households	4	0.2%
Older Persons	92	4.6%
Total	473	23.7%

MOBILITY			
Place of Origin of Largest IDP Group	BORNO	GWOZA	NGOSHE
Place of Origin of 2nd Largest IDP Group	BORNO	GWOZA	PULKA/BOKKO
Area of intended return for Largest IDP Group	Place of origin		
Barriers to return home for Largest IDP Group	Lack of safety		

Type of SMA INGO		Agency Name		MSF	
SMA Contact Name MSF		Phone Number	ber		
SERVICES					
SHELTER					
% families living outside (no shelter)	<25%	Most needed NFIs		Blankets/Mats	
% families living in emergency shelter	<75%	% HHs with mosquito nets			<25%
% families living in makeshift shelter	<25%	% HHs with access to safe cooking	g facilities		<50%
% families living indoors (solid walls)	None	% HHs with access to electricity			None
HEALTH					
Location of health facilities/services	On-site (<3 km)	Access to health facility/services	Yes		
Health facilities/services provider	NGO	Most prevalent health problems	Malaria		
WASH					
Location of site's main water source	On-site (<10 mn)	Total number functioning toilets	Total number functioning toilets		
Liters of water per person per day	5 - 10 ltr	Separate male/female toilets		No	
Main problems with drinking water	None	Separate male/female bathing are	as	No	
FOOD					
Access to food	Yes, on site	Frequency of food distribution		Once a month	
Access to market	Yes	Supplementary feeding for pregna	nt/lactant mothers?	Yes	
Most common source for obtaining food	Distribution	Supplementary feeding for childre	1?	Yes	
PROTECTION					
Security provided on-site	Yes	GBV referral mechanism in place		No	
Main security provider	Local Authorities	Number of women friendly spaces		0	
Most common type of security incident	None	Number of child friendly spaces		0	
Most common type of GBV incident	Domestic violence	Most reported problem in receiving	support		None
EDUCATION		LIVELIHOOD			
Location of nearest education facility	Off-site	Number of families with source of	ncome	15	
% children going to school	None	Access to income generating active	ities	Yes	
COMMUNICATION					

Main topic of information requested

Local leader/Community leader



Site Type Site Classification

Admin 1

Admin 2 Admin 3

Latitude

Longitude

SITE MANAGEMENT AGENCY (SMA)

Main source for obtaining information

Site Open Date



EL-MISKIN CENTER

Site Profile

DTMNigeria



BO_S113

Collective Settlement/Centre

Spontaneous

NULL BORNO

JERE

OLD MAIDUGURI

11.879480

13.175190

 488
 2732
 Round 18

 Households (HH)
 Individuals
 31 August 2017

DEMOGRAPHICS						
Age/Sex	<1 year	1-5 years	6-17 years	18-59 years	>60 years	Total
Male	53	134	393	500	24	1,104
Female	60	296	538	698	36	1,628
Total	113	430	931	1,198	60	2,732

VULNERABLE GROUPS		
Pregnant Women	86	3.1%
Breastfeeding Mothers	115	4.2%
Persons with Physical Disabilities	8	0.3%
Persons with Mental Disabilities	3	0.1%
Single Female Headed Households	20	0.7%
Single Male Headed Households	15	0.5%
Older Persons	60	2.2%
Tota	307	11.2%

MOBILITY							
Place of Origin of Largest IDP Group	BORNO	DIKWA	NULL				
Place of Origin of 2nd Largest IDP Group	BORNO	MONGUNO	NULL				
Area of intended return for Largest IDP Group	Place of origin						
Barriers to return home for Largest IDP Group	Lack of safety						

Type of SMA Governm	Government		Agency Name		SEMA	
SMA Contact Name N/A	N/A		Phone Number		NULL	
SERVICES						
SHELTER						
% families living outside (no shelter)	None		Most needed NFIs		M	osquito nets
% families living in emergency shelter	<50%		% HHs with mosquito nets			None
% families living in makeshift shelter	<50%		% HHs with access to safe cooking fa-	cilities		<25%
% families living indoors (solid walls)	<25%		% HHs with access to electricity			None
HEALTH						
Location of health facilities/services	On-site (<3 km)		Access to health facility/services	Yes		
Health facilities/services provider	NGO		Most prevalent health problems	Malaria		
WASH						
Location of site's main water source	On-site (<10 mn)		Total number functioning toilets		0	
Liters of water per person per day	>15 ltr		Separate male/female toilets		No	
Main problems with drinking water	None		Separate male/female bathing areas		No	
FOOD						
Access to food	Yes, on site		Frequency of food distribution		Irregular	
Access to market	Yes		Supplementary feeding for pregnant/la	actant mothers?	Yes	
Most common source for obtaining food	Cash		Supplementary feeding for children?		Yes	
PROTECTION						
Security provided on-site	Yes		GBV referral mechanism in place		Yes	
Main security provider	Self organized		Number of women friendly spaces		0	
Most common type of security incident	None		Number of child friendly spaces		0	
Most common type of GBV incident	None		Most reported problem in receiving su	pport		None
EDUCATION			LIVELIHOOD			
Location of nearest education facility	Off-site		Number of families with source of income		0	
% children going to school	<25%		Access to income generating activities	6	Yes	
COMMUNICATION						

Main topic of information requested

Friends, neighbors and family



Site Type

Admin 2

Admin 3

Site Classification

Main source for obtaining information

Site Open Date



BO_S114

Camp

Spontaneous

NULL

BORNO

JERE

OLD MAIDUGURI

OLD MAIDUGURI POLICE STATION CAMP

Persons with Physical Disabilities

Persons with Mental Disabilities

Single Female Headed Households

Single Male Headed Households

Site Profile

0

10

0.0%

1.3%

0.9%

3.3% 13.3%

Other relief assistance

DTMNigeria



142781Round 18Households (HH)Individuals31 August 2017

Age/Sex	<1 year	1-5 years	6-17 years	18-59 years	>60 years	Total	
Male	13	43	121	150	10	337	
Female	19	47	160	202	16	444	
Total	32	90	281	352	26	781	
VULNERABLE GROUPS							
Pregnant \	Vomen		17	2.2%			
Breastfeed	ling Mothers			35	1 5%		

Latitude	11.872330		Older Pers	ons		26
Longitude	13.173550				Total	104
MOBILITY						
Place of Origin of Largest IDP Group		BORNO		MAFA	MA	\'AFA
Place of Origin of 2nd Largest IDP Group		NULL		NULL	NULL	
Area of intended return for Largest IDP Group		Place of origin				
Barriers to return home for Largest IDP Group		Lack of s	afety			

SITE MANAGEMENT AGENCY (SMA)						
Type of SMA	None	Agency Name		NULL		
SMA Contact Name	NULL	Phone Number		NULL		
SERVICES						
SHELTER						
% families living outside (no shelter)	None	Most needed NFIs		В	lankets/Mats	
% families living in emergency shelter	<75%	% HHs with mosquito nets			<50%	
% families living in makeshift shelter	<50%	% HHs with access to safe cooking	g facilities		<75%	
% families living indoors (solid walls)	None	% HHs with access to electricity		None		
HEALTH						
Location of health facilities/services	On-site (<3 km)	Access to health facility/services	Access to health facility/services Yes			
Health facilities/services provider	NGO	Most prevalent health problems	Most prevalent health problems Malaria			
WASH						
Location of site's main water source	On-site (<10 mn)	Total number functioning toilets	Total number functioning toilets			
Liters of water per person per day	>15 ltr	Separate male/female toilets	Separate male/female toilets			
Main problems with drinking water	None	Separate male/female bathing are	Separate male/female bathing areas			
FOOD						
Access to food	Yes, on site	Frequency of food distribution		Irregular		
Access to market	Yes	Supplementary feeding for pregna	ant/lactant mothers?	Yes		
Most common source for obtaining food Cash		Supplementary feeding for children	Supplementary feeding for children?			
PROTECTION						
Security provided on-site	Yes	GBV referral mechanism in place		Yes		
Main as social constitution		Niconalis and Community followed by a series	No contract of contract of the			

. 002			
Access to food	Yes, on site	Frequency of food distribution Irregular	
Access to market	Yes	Supplementary feeding for pregnant/lactant mothers? Yes	
Most common source for obtaining food	Cash	Supplementary feeding for children? Yes	
PROTECTION			
Security provided on-site	Yes	GBV referral mechanism in place Yes	
Main security provider	Self organized	Number of women friendly spaces 0	
Most common type of security incident	None	Number of child friendly spaces 0	
Most common type of GBV incident	None	Most reported problem in receiving support Not enough assistance for all entitle	led
EDUCATION		LIVELIHOOD	
Location of nearest education facility On-site		Number of families with source of income 0	
% children going to school	<50%	Access to income generating activities Yes	
COMMUNICATION			

Main topic of information requested

Friends, neighbors and family



AJIRI

<1 year

8

9

Site Profile

>60 years

19

18-59 years

11

15



Total

64

87



29	151	Round 18
Households (HH)	Individuals	31 August 2017

6-17 years

20

Site ID	BO_S115
Site Type	Collective Settlement/Centre
Site Classification	Spontaneous
Site Open Date	NULL
Admin 1	BORNO
Admin 2	MAIDUGURI M. C.
Admin 3	MAISANDARI
Latitude	11.793690
Longitude	13.133310

MOBILITY

Total	17	23	52	26	33	151			
VULNERABLE GROUPS									
Pregnant Women 2 1.3%									
Breastfeed	ding Mothers			17	11.3%				
Persons w	ith Physical Dis	sabilities		0	0.0%				
Persons w	rith Mental Disa	bilities		0	0.0%				
Single Fer	male Headed He	ouseholds		4	2.6%				
Single Mal	le Headed Hous	seholds	0	0.0%					
Older Pers	sons		33	21.9%					
			Total	56	37.1%				

1-5 years

11

Place of Origin of Largest IDP Group		BORNO		KONDUGA	MASBA / D	ALWA WEST		
Place of Origin of 2nd Largest IDP Group		NULL		NULL	N	ULL		
Area of intended return for Largest IDP Group		Place of origin						
Barriers to return home for Largest IDP Group		Lack of s	afety					
SITE MANAGEMENT AGENCY (SMA)								
Type of SMA	None			Agency Name		NULL		
SMA Contact Name	NULL			Phone Number NULL				
SERVICES								
SHELTER								
% families living outside (no shelter)		None		Most needed NFIs		BI	ankets/Mats	
% families living in emergency shelter		None		% HHs with mosquito nets			<50%	
% families living in makeshift shelter		>75%		% HHs with access to safe cooking facilities			<50%	
% families living indoors (solid walls)		None		% HHs with access to electricity			None	
HEALTH								
Location of health facilities/services		On-site (<3 km)		Access to health facility/services	Yes			
Health facilities/services provider		INGO		Most prevalent health problems	Malaria			
WASH								
Location of site's main water source		Off-site (<10 mn)		Total number functioning toilets		6		
Liters of water per person per day		>15 ltr		Separate male/female toilets		No		
Main problems with drinking water		None		Separate male/female bathing areas		Yes		
FOOD								
Access to food		Yes, on site		Frequency of food distribution		Irregular		
Access to market		Yes		Supplementary feeding for pregnant/la	actant mothers?	No		
Most common source for obtaining food		Distribution		Supplementary feeding for children?		Yes		
PROTECTION								
Security provided on-site		Yes		GBV referral mechanism in place		Yes		
Main security provider		Self organized		Number of women friendly spaces		1		
Most common type of security incident		None		Number of child friendly spaces		1		
Most common type of GBV incident		Domestic violence		Most reported problem in receiving su	pport	Not enough a	ssistance for all entitled	
EDUCATION				LIVELIHOOD				
Location of nearest education facility		Off-site		Number of families with source of inco	ome	26		
% children going to school		<75%		Access to income generating activities	s	Yes		
COMMUNICATION								
Main source for obtaining information		Aid worker		Main topic of information requested		F	egistration	



Site Type Site Classification

Admin 1

Admin 2 Admin 3

Latitude

Longitude

MOBILITY

Place of Origin of Largest IDP Group

Main source for obtaining information

Site Open Date



BO_S116
Collective Settlement/Centre

Spontaneous

NULL BORNO

MAIDUGURI M. C.

MAISANDARI

11.789900

13.134240

AWULAM CAMP

Site Profile

DTMNigeria



BORNO

Local leader/Community leader

28 148 Round 18
Households (HH) Individuals 31 August 2017

DEMOGRAPHICS							
Age/Sex	<1 year	1-5 years	6-17 years	18-59 years	>60 years	Total	
Male	3	17	20	22	0	62	
Female	4	21	23	36	2	86	
Total	7	38	43	58	2	148	

NYALERI/SANDIA/YEJIWA

Distribution

VULNERABLE GROUPS		
Pregnant Women	2	1.4%
Breastfeeding Mothers	7	4.7%
Persons with Physical Disabilities	0	0.0%
Persons with Mental Disabilities	0	0.0%
Single Female Headed Households	3	2.0%
Single Male Headed Households	0	0.0%
Older Persons	2	1.4%
То	tal 14	9.5%

KONDUGA

Place of origin Lack of saf Jone None >75% <25% None	Agency Name Phone Number Most needed NFIs % HHs with mosquito nets % HHs with access to safe cooking % HHs with access to electricity	facilities	NULL NULL	Mosquito nets	
None >75% <25%	Agency Name Phone Number Most needed NFIs HHs with mosquito nets HHs with access to safe cooking	facilities	NULL	Mosquito nets	
None >75% <25%	Most needed NFIs % HHs with mosquito nets % HHs with access to safe cooking	facilities	NULL	Mosquito nets	
None >75% <25%	Most needed NFIs % HHs with mosquito nets % HHs with access to safe cooking	facilities	NULL	Mosquito nets	
None >75% <25%	Most needed NFIs % HHs with mosquito nets % HHs with access to safe cooking	facilities		Mosquito nets	
>75% <25%	% HHs with mosquito nets % HHs with access to safe cooking	facilities	N	•	
>75% <25%	% HHs with mosquito nets % HHs with access to safe cooking	facilities	N	•	
>75% <25%	% HHs with mosquito nets % HHs with access to safe cooking	facilities	N	•	
<25%	% HHs with access to safe cooking	facilities		. 750/	
		facilities		>75%	
None	% HHs with access to electricity			>75%	
		% HHs with access to electricity		None	
On-site (<3 km)	Access to health facility/services	Access to health facility/services Yes			
INGO	Most prevalent health problems Fever				
On-site (<10 mn)	Total number functioning toilets		4		
>15 ltr	Separate male/female toilets		No		
None	Separate male/female bathing areas		No		
Yes, on site	Frequency of food distribution		Irregular		
Yes	Supplementary feeding for pregnar	nt/lactant mothers?	No		
Distribution	Supplementary feeding for children	?	Yes		
Yes	GBV referral mechanism in place		Yes		
Self organized	Number of women friendly spaces		0		
None	Number of child friendly spaces	Number of child friendly spaces			
None	Most reported problem in receiving	support		None	
	LIVELIHOOD				
On-site	Number of families with source of i	ncome	5		
<75%	Access to income generating activi	ties	Yes		
	On-site (<10 mn) >15 ltr None Yes, on site Yes Distribution Yes Self organized None None On-site	On-site (<3 km) INGO Most prevalent health facility/services Most prevalent health problems On-site (<10 mn) >15 ltr Separate male/female toilets None Separate male/female bathing area Yes, on site Yes Supplementary feeding for pregnar Distribution Yes GBV referral mechanism in place Self organized None Number of women friendly spaces None Most reported problem in receiving LIVELIHOOD On-site Number of families with source of in	On-site (<3 km) INGO Access to health facility/services Fever On-site (<10 mn) >15 ltr Separate male/female toilets None Separate male/female bathing areas Yes, on site Yes Supplementary feeding for pregnant/lactant mothers? Distribution Yes GBV referral mechanism in place Self organized None N	On-site (<3 km) INGO Most prevalent health facility/services INGO Most prevalent health problems Fever On-site (<10 mn) Total number functioning toilets 4 Separate male/female toilets No None Separate male/female bathing areas No Yes, on site Frequency of food distribution Irregular Yes Supplementary feeding for pregnant/lactant mothers? No Distribution Supplementary feeding for children? Yes Self organized Number of women friendly spaces None Number of child friendly spaces None Most reported problem in receiving support LIVELIHOOD On-site Number of families with source of income 5	



Site Type Site Classification Site Open Date

Admin 1

Admin 2

Admin 3 Latitude

Longitude

SITE MANAGEMENT AGENCY (SMA)

Main source for obtaining information



YAJIWA CAMP KUSHERI

Site Profile

Registration





BO_ Collective Set

306 59 Round 18 Households (HH) Individuals 31 August 2017

DEMOGRAPHICS						
Age/Sex	<1 year	1-5 years	6-17 years	18-59 years	>60 years	Total
Male	4	25	28	71	2	130
Female	10	35	41	86	4	176
Total	14	60	69	157	6	306

BO_S117
ective Settlement/Centre
Spontaneous
NULL
BORNO
MAIDUGURI M. C.
MAISANDARI
11.788710
13.130640

MOBILITY			
Place of Origin of Largest IDP Group	BORNO	KONDUGA	NYALERI/SANDIA/YEJIWA
Place of Origin of 2nd Largest IDP Group	NULL	NULL	NULL
Area of intended return for Largest IDP Group	Place of origin		
Barriers to return home for Largest IDP Group	Lack of safety		

Type of SMA None	None		NULL		
SMA Contact Name NULL		Phone Number		NULL	
SERVICES					
SHELTER					
% families living outside (no shelter)	None	Most needed NFIs	Most needed NFIs		lankets/Mats
% families living in emergency shelter	>75%	% HHs with mosquito nets			<75%
% families living in makeshift shelter	<25%	% HHs with access to safe cooking fa	acilities		>75%
% families living indoors (solid walls)	None	% HHs with access to electricity			None
HEALTH					
Location of health facilities/services	On-site (<3 km)	Access to health facility/services	Yes		
Health facilities/services provider	INGO	Most prevalent health problems	Most prevalent health problems Malaria		
WASH					
Location of site's main water source	On-site (<10 mn)	Total number functioning toilets		0	
Liters of water per person per day	>15 ltr	Separate male/female toilets		No	
Main problems with drinking water	None	Separate male/female bathing areas		Yes	
FOOD					
Access to food	Yes, on site	Frequency of food distribution		Irregular	
Access to market	Yes	Supplementary feeding for pregnant/	lactant mothers?	No	
Most common source for obtaining food	Distribution	Supplementary feeding for children?		Yes	
PROTECTION					
Security provided on-site	Yes	GBV referral mechanism in place		Yes	
Main security provider	Self organized	Number of women friendly spaces		0	
Most common type of security incident	None	Number of child friendly spaces	Number of child friendly spaces		
Most common type of GBV incident	None	Most reported problem in receiving s	Most reported problem in receiving support		None
EDUCATION		LIVELIHOOD			
Location of nearest education facility	Off-site	Number of families with source of inc	ome	0	
% children going to school	<50%	Access to income generating activities	es	Yes	
COMMUNICATION					

Main topic of information requested

Local leader/Community leader





GIDAN YAN BAMA

Site Profile

Distribution

DTMNigeria



19 113 Round 18
Households (HH) Individuals 31 August 2017

DEMOGRAPHICS							
Age/Sex	<1 year	1-5 years	6-17 years	18-59 years	>60 years	Total	
Male	3	13	15	16	1	48	
Female	5	16	18	24	2	65	
Total	8	29	33	40	3	113	

Site ID	BO_S118
Site Type	Collective Settlement/Centre
Site Classification	Spontaneous
Site Open Date	11-Jul-16
Admin 1	BORNO
Admin 2	JERE
Admin 3	BALE GALTIMARI
Latitude	11.793007
Longitude	13.180680
Site Open Date Admin 1 Admin 2 Admin 3 Latitude	11-Jul-16 BORNO JERE BALE GALTIMARI 11.793007

SITE MANAGEMENT AGENCY (SMA)

Main source for obtaining information

VULNERABLE GROUPS		
Pregnant Women	6	5.3%
Breastfeeding Mothers	9	8.0%
Persons with Physical Disabilities	4	3.5%
Persons with Mental Disabilities	1	0.9%
Single Female Headed Households	0	0.0%
Single Male Headed Households	0	0.0%
Older Persons	3	2.7%
To	tal 23	20.4%

MOBILITY			
Place of Origin of Largest IDP Group	BORNO	BAMA	KASUGULA
Place of Origin of 2nd Largest IDP Group	BORNO	BAMA	KASUGULA
Area of intended return for Largest IDP Group	Place of origin		
Barriers to return home for Largest IDP Group	House damaged/destroyed		

	, ,						
Type of SMA	None		Agency Name		NULL		
SMA Contact Name	NULL		Phone Number		NULL		
SERVICES							
SHELTER							
% families living outs	ide (no shelter)	None	Most needed NFIs		M	osquito nets	
% families living in er	mergency shelter	None	% HHs with mosquito nets			<25%	
% families living in ma	akeshift shelter	>75%	% HHs with access to safe cooking fac-	cilities		<75%	
% families living indo	ors (solid walls)	None	% HHs with access to electricity			None	
HEALTH							
Location of health fac	cilities/services	Off-site (<3 km)	Access to health facility/services	Yes			
Health facilities/service	ces provider	NGO	Most prevalent health problems	Malaria			
WASH							
Location of site's mai	n water source	On-site (<10 mn)	Total number functioning toilets		2		
Liters of water per pe	rson per day	10 - 15 ltr	Separate male/female toilets		No		
Main problems with d	Irinking water	None	Separate male/female bathing areas		No		
FOOD							
Access to food		Yes, off site	Frequency of food distribution		Irregular		
Access to market		Yes	Supplementary feeding for pregnant/la	actant mothers?	Yes		
Most common source	for obtaining food	Cash	Supplementary feeding for children?		Yes		
PROTECTION							
Security provided on-	-site	Yes	GBV referral mechanism in place		No		
Main security provide	er	Self organized	Number of women friendly spaces		0		
Most common type of	f security incident	None	Number of child friendly spaces		0		
Most common type of	f GBV incident	None	Most reported problem in receiving su	pport		None	
EDUCATION			LIVELIHOOD				
Location of nearest e	ducation facility	On-site	Number of families with source of inco	me	0		
% children going to s	chool	<25%	Access to income generating activities	3	Yes		
COMMUNICATION							

Main topic of information requested

Friends, neighbors and family



Site Type

Admin 1

Admin 2

Admin 3 Latitude

Longitude

Site Classification

Site Open Date



KEKENO NON GOVERNMENT IDP CAMP

Site Profile

DTMNigeria



BO_S119

Collective Settlement/Centre

Spontaneous

11-Jul-16 BORNO

JERE

BALE GALTIMARI

11.782427 13.137050

40	189	Round 18
Households (HH)	Individuals	31 August 2017

DEMOGR/	APHICS					
Age/Sex	<1 year	1-5 years	6-17 years	18-59 years	>60 years	Total
Male	11	15	20	32	1	79
Female	16	22	31	33	8	110
Total	27	37	51	65	9	189
WILL NIEDA						

VULNERABLE GROUPS		
Pregnant Women	11	5.8%
Breastfeeding Mothers	26	13.8%
Persons with Physical Disabilities	2	1.1%
Persons with Mental Disabilities	0	0.0%
Single Female Headed Households	0	0.0%
Single Male Headed Households	0	0.0%
Older Persons	9	4.8%
Tota	I 48	25.4%

MOBILITY			
Place of Origin of Largest IDP Group	BORNO	KUKAWA	BAGA
Place of Origin of 2nd Largest IDP Group	BORNO	KUKAWA	KEKENO
Area of intended return for Largest IDP Group	Place of origin		
Barriers to return home for Largest IDP Group	Lack of safety		
SITE MANAGEMENT AGENCY (SMA)			
		A manage Name	NUUL
Type of SMA Non	е	Agency Name	NULL
SMA Contact Name NUL	L	Phone Number	NULL

SMA Contact Name	NULL	Phone Number		NULL	
SERVICES					
SHELTER					
% families living outside (no shelter)	None	Most needed NFIs		M	osquito nets
% families living in emergency shelter	<75%	% HHs with mosquito nets			<25%
% families living in makeshift shelter	None	% HHs with access to safe cooking fa	cilities		<25%
% families living indoors (solid walls)	None	% HHs with access to electricity			None
HEALTH					
Location of health facilities/services	On-site (<3 km)	Access to health facility/services	Yes		
Health facilities/services provider	NGO	Most prevalent health problems	Malaria		
WASH					
Location of site's main water source	Off-site (<10 mn)	Total number functioning toilets		5	
Liters of water per person per day	10 - 15 ltr	Separate male/female toilets		No	
Main problems with drinking water	None	Separate male/female bathing areas		No	
FOOD					
Access to food	Yes, on site	Frequency of food distribution		Irregular	
Access to market	Yes	Supplementary feeding for pregnant/la	actant mothers?	Yes	
Most common source for obtaining food	Cash	Supplementary feeding for children?		Yes	
PROTECTION					
Security provided on-site	Yes	GBV referral mechanism in place		No	
Main security provider	Self organized	Number of women friendly spaces		0	
Most common type of security incident	None	Number of child friendly spaces		0	
Most common type of GBV incident	None	Most reported problem in receiving su	pport		None
EDUCATION		LIVELIHOOD			
Location of nearest education facility	On-site	Number of families with source of inco	ome	0	
% children going to school	<25%	Access to income generating activities	S	Yes	

zocation of moureof saucation lacinity	OII-3ite	Turned or farming that boards of income	U	
% children going to school	<25%	Access to income generating activities	Yes	
COMMUNICATION				
Main source for obtaining information	Friends, neighbors and family	Main topic of information requested	Distribution	



Admin 3

Latitude



GIDAN YAN MANGUNO

<1 year

Single Male Headed Households

Older Persons

1-5 years

Site Profile

>60 years

0.0%

3.2%

18-59 years

0

2

DTM Nigeria

> Total 27 36

> > 63



BALE GALTIMARI

11.806643

8	63	Round 18
Households (HH)	Individuals	31 August 2017

6-17 years

		And Restaurant					
		And Restaurant	Female	3	10	11	
			Total	4	14	21	
	BO_S120		VULNERA	BLE GROUPS			
,	Collective Settlement/Centre		Pregnant V	Vomen			
fication	Spontaneous		Breastfeed	ling Mothers			
Date	05-Jul-14		Persons w	ith Physical Dis	sabilities		
	BORNO		Persons w	ith Mental Disa	bilities		
	JERE		Single Fen	nale Headed H	ouseholds		

Age/Sex

Longitude	13.176457				Total	9	14.3%	
MOBILITY								
Place of Origin of Largest ID	P Group	BORNO		MONGUNO	MON	GUNO		
Place of Origin of 2nd Large	st IDP Group	BORNO		KUKAWA	N	JLL		
Area of intended return for L	Area of intended return for Largest IDP Group Place of origin							
Barriers to return home for L	argest IDP Group	Lack of s	afety					
SITE MANAGEMENT AC	GENCY (SMA)							
Type of SMA	None			Agency Name Phone Number		NULL NULL		
SMA Contact Name	NULL							
SERVICES								
SHELTER								
% families living outside (no	shelter)	None		Most needed NFIs			Mosquito nets	
% families living in emergen	cy shelter	None		% HHs with mosquito nets			<25%	
% families living in makeshif	t shelter	None		% HHs with access to safe cooking fa	cilities		<75%	

SHELTER					
% families living outside (no shelter)	None	Most needed NFIs		M	osquito nets
% families living in emergency shelter	None	% HHs with mosquito nets		<25%	
% families living in makeshift shelter	None	% HHs with access to safe cooking facilities			<75%
% families living indoors (solid walls)	>75%	% HHs with access to electricity			None
HEALTH					
Location of health facilities/services	Off-site (<3 km)	Access to health facility/services	Yes		
Health facilities/services provider	Government	Most prevalent health problems	Malaria		
WASH					
Location of site's main water source	On-site (<10 mn)	Total number functioning toilets		0	
Liters of water per person per day	10 - 15 ltr	Separate male/female toilets		No	
Main problems with drinking water	None	Separate male/female bathing areas		No	
FOOD					
Access to food	Yes, on site	Frequency of food distribution		Irregular	
Access to market	Yes	Supplementary feeding for pregnant/la	actant mothers?	No	
Most common source for obtaining food	Cash	Supplementary feeding for children?		No	
PROTECTION					
Security provided on-site	Yes	GBV referral mechanism in place		No	
Main security provider	Self organized	Number of women friendly spaces		0	
Most common type of security incident	None	Number of child friendly spaces		0	
Most common type of GBV incident	None	Most reported problem in receiving su	pport		None
EDUCATION		LIVELIHOOD			
Location of nearest education facility	Off-site	Number of families with source of inco	ome	0	
% children going to school	<25%	Access to income generating activities	3	Yes	

PROTECTION					
Security provided on-site	Yes	GBV referral mechanism in place	No		
Main security provider	Self organized	Number of women friendly spaces	0		
Most common type of security incident	None	Number of child friendly spaces	0		
Most common type of GBV incident	None	Most reported problem in receiving support		None	
EDUCATION		LIVELIHOOD			
EDUCATION Location of nearest education facility	Off-site	LIVELIHOOD Number of families with source of income	0		
	Off-site <25%		0 Yes		
Location of nearest education facility	21. 21.	Number of families with source of income	0 Yes		



BO_S121
Collective Settlement/Centre

Spontaneous

NULL BORNO

MAIDUGURI M. C.

MAISANDARI

11.794180

13.133370

DALWA

DEMOGRAPHICS
Age/Sex <1 y

Male

<1 year

1-5 years

18

Site Profile

>60 years

13.1%

18-59 years

22



Total

75



Site ID

Site Type Site Classification

Admin 1

Admin 2 Admin 3

Latitude

Longitude

MOBILITY

Site Open Date



37	160	Round 18
Households (HH)	Individuals	31 August 2017

6-17 years

29

Female	7	22	22	31	3	85
Total	11	40	51	53	5	160
VULNERA	BLE GROUPS					
Pregnant \	Nomen			1	0.6%	
Breastfeed	ding Mothers		12	7.5%		
Persons w	ith Physical Dis	sabilities	0	0.0%		
Persons w	ith Mental Disa	bilities		0	0.0%	
Single Fer	nale Headed H	ouseholds		3	1.9%	
Single Mal	e Headed Hous	seholds		0	0.0%	
Older Pers	sons			5	3.1%	

Total

				MONEY O				
Place of Origin of Largest IDP Group		BORNO		KONDUGA MASBA / DAL				
Place of Origin of 2nd Largest IDP Group		NULL		NULL	N	ULL		
Area of intended return for Largest IDP Group		Place of origin						
Barriers to return home for Largest IDP Group		Lack of saf	ety					
SITE MANAGEMENT AGENCY (SMA)								
Type of SMA	None			Agency Name		NULL		
SMA Contact Name	NULL			Phone Number		NULL		
SERVICES								
SHELTER								
% families living outside (no shelter)		None		Most needed NFIs		M	osquito nets	
% families living in emergency shelter		>75%		% HHs with mosquito nets			<75%	
% families living in makeshift shelter		<25%		% HHs with access to safe cooking fa	cilities		>75%	
% families living indoors (solid walls)		None		% HHs with access to electricity			None	
HEALTH								
Location of health facilities/services		On-site (<3 km)		Access to health facility/services	Yes			
Health facilities/services provider		Government		Most prevalent health problems	Malaria			
WASH								
Location of site's main water source		On-site (<10 mn)		Total number functioning toilets		0		
Liters of water per person per day		>15 ltr		Separate male/female toilets		No		
Main problems with drinking water		None		Separate male/female bathing areas		Yes		
FOOD								
Access to food		Yes, on site		Frequency of food distribution		Irregular		
Access to market		Yes		Supplementary feeding for pregnant/la	actant mothers?	No		
Most common source for obtaining food		Distribution		Supplementary feeding for children?		Yes		
PROTECTION								
Security provided on-site		Yes		GBV referral mechanism in place		Yes		
Main security provider		Self organized		Number of women friendly spaces		0		
Most common type of security incident		None		Number of child friendly spaces		0		
Most common type of GBV incident		None		Most reported problem in receiving su	ipport	Not enough a	assistance for a	II entitled
EDUCATION				LIVELIHOOD				
Location of nearest education facility		On-site		Number of families with source of inco	ome	0		
% children going to school		<50%		Access to income generating activities	s	Yes		
COMMUNICATION								
Main source for obtaining information		Local leader/Community leader		Main topic of information requested		F	Registration	





KUSHERI BULAMANI

<1 year

5

4

Site Profile

>60 years

18-59 years

17

20



Total

47

57



18	104	Round 18
Households (HH)	Individuals	31 August 2017

6-17 years

13

	AT .
Site ID	BO_S123
Site Type	Collective Settlement/Centre
Site Classification	Spontaneous
Site Open Date	NULL
Admin 1	BORNO
Admin 2	MAIDUGURI M. C.
Admin 3	MAISANDARI
Latitude	11.790930
Longitude	13.132150

· • • • • • • • • • • • • • • • • • • •		0.	.0
VULNERABLE GROUPS			
Pregnant Women		5	4.8%
Breastfeeding Mothers		20	19.2%
Persons with Physical Disabilities		0	0.0%
Persons with Mental Disabilities		4	3.8%
Single Female Headed Households		10	9.6%
Single Male Headed Households		5	4.8%
Older Persons		10	9.6%
	Total	54	51.9%

1-5 years

10

14

-							
MOBILITY							
Place of Origin of Largest IDP Grou	р	BORNO		KONDUGA	N	ULL	
Place of Origin of 2nd Largest IDP 0	Group	NULL		NULL	N	ULL	
Area of intended return for Largest IDP Group		Place of origin					
Barriers to return home for Largest	larriers to return home for Largest IDP Group Lack of safety						
SITE MANAGEMENT AGENCY (SMA)							
Type of SMA	None	ne		Agency Name		NULL	
SMA Contact Name	NULL			Phone Number		NULL	
SERVICES							
SHELTER							
% families living outside (no shelter)	None		Most needed NFIs Mosquito nets		osquito nets	
% families living in emergency shelt	er	>75%		% HHs with mosquito nets			None

SHELTER		
% families living outside (no shelter)	None	Most needed NFIs Mosquito nets
% families living in emergency shelter	>75%	% HHs with mosquito nets
% families living in makeshift shelter	<25%	% HHs with access to safe cooking facilities >75%
% families living indoors (solid walls)	None	% HHs with access to electricity None
HEALTH		
Location of health facilities/services	On-site (<3 km)	Access to health facility/services Yes
Health facilities/services provider	INGO	Most prevalent health problems Malaria
WASH		
Location of site's main water source	On-site (<10 mn)	Total number functioning toilets 4
Liters of water per person per day	10 - 15 ltr	Separate male/female toilets No
Main problems with drinking water	None	Separate male/female bathing areas No
FOOD		
Access to food	Yes, on site	Frequency of food distribution Irregular
Access to market	Yes	Supplementary feeding for pregnant/lactant mothers?
Most common source for obtaining food	Distribution	Supplementary feeding for children? Yes
PROTECTION		
Security provided on-site	Yes	GBV referral mechanism in place No
Main security provider	Self organized	Number of women friendly spaces 0
Most common type of security incident	None	Number of child friendly spaces 0
Most common type of GBV incident	None	Most reported problem in receiving support None
EDUCATION		LIVELIHOOD
Location of nearest education facility	Off-site	Number of families with source of income 30
% children going to school	<50%	Access to income generating activities Yes

Wost common source for obtaining food	Distribution	Supplementary reeding for children:	res		
PROTECTION					
Security provided on-site	Yes	GBV referral mechanism in place	No		
Main security provider	Self organized	Number of women friendly spaces	0		
Most common type of security incident	None	Number of child friendly spaces	0		
Most common type of GBV incident	None	Most reported problem in receiving support		None	
EDUCATION		LIVELIHOOD			
Location of nearest education facility	Off-site	Number of families with source of income	30		
% children going to school	<50%	Access to income generating activities	Yes		
COMMUNICATION					

COMMUNICATION	
Main source for obtaining information	



Site Type Site Classification

Admin 2

Admin 3 Latitude

Longitude

COMMUNICATION

Main source for obtaining information

Site Open Date



GIDAN BREDI

Site Profile

Distribution

DTMNigeria



Collective Settlement/Centre

Spontaneous

02-Aug-13 BORNO JERE

BALE GALTIMARI

11.804680

13.170328

1556Round 18Households (HH)Individuals31 August 2017

DEMOGRA	APHICS					
Age/Sex	<1 year	1-5 years	6-17 years	18-59 years	>60 years	Total
Male	1	3	7	9	2	22
Female	3	5	10	13	3	34
Total	4	8	17	22	5	56
VULNERA	BLE GROUPS					

VULNERABLE GROUPS		
Pregnant Women	2	3.6%
Breastfeeding Mothers	6	10.7%
Persons with Physical Disabilities	0	0.0%
Persons with Mental Disabilities	0	0.0%
Single Female Headed Households	0	0.0%
Single Male Headed Households	2	3.6%
Older Persons	5	8.9%
Total	15	26.8%

MOBILITY				
Place of Origin of Largest IDP Group	BORNO	KAGA	GUWO	
Place of Origin of 2nd Largest IDP Group	BORNO	BAMA	NULL	
Area of intended return for Largest IDP Group	Place of origin			
Barriers to return home for Largest IDP Group	House damaged/destroyed			

SITE MANAGEMENT AGENCY (SMA)						
Type of SMA Nor	е	Agency Name		NULL		
SMA Contact Name NUI	L	Phone Number		NULL		
SERVICES						
SHELTER						
% families living outside (no shelter)	None	Most needed NFIs		N	losquito nets	
% families living in emergency shelter	>75%	% HHs with mosquito nets			<25%	
% families living in makeshift shelter	<25%	% HHs with access to safe co	ooking facilities		<25%	
% families living indoors (solid walls)	None	% HHs with access to electric	city		None	
HEALTH						
Location of health facilities/services	On-site (<3 km)	Access to health facility/servi	ices Yes			
Health facilities/services provider	Government	Most prevalent health proble	ms Malaria			
WASH						
Location of site's main water source	On-site (<10 mn)	Total number functioning toile	ets	6		
Liters of water per person per day	10 - 15 ltr	Separate male/female toilets	Separate male/female toilets			
Main problems with drinking water	None	Separate male/female bathin	g areas	No		
FOOD						
Access to food	Yes, on site	Frequency of food distribution	n	Irregular		
Access to market	Yes	Supplementary feeding for pr	regnant/lactant mothers?	No		
Most common source for obtaining food	Cash	Supplementary feeding for ch	hildren?	Yes		
PROTECTION						
Security provided on-site	Yes	GBV referral mechanism in p	lace	No		
Main security provider	Self organized	Number of women friendly sp	Number of women friendly spaces			
Most common type of security incident	None	Number of child friendly space	Number of child friendly spaces			
Most common type of GBV incident	None	Most reported problem in rec	Most reported problem in receiving support None			
EDUCATION		LIVELIHOOD				
Location of nearest education facility	Off-site	Number of families with source	ce of income	16		
% children going to school	<25%	Access to income generating	activities	Yes		

Friends, neighbors and family



MOBILITY

Place of Origin of Largest IDP Group

Most common type of GBV incident

Location of nearest education facility

% children going to school



GIDAN MONGORO

<1 year

8

8

Age/Sex

Female

Male

BORNO

Site Profile

>60 years

None

18

Yes

18-59 years

15

22



Total

64

78 142



25	142	Round 18
Households (HH)	Individuals	31 August 2017

6-17 years

20

24

Site ID	BO_S125
Site Type	Camp
Site Classification	Spontaneous
Site Open Date	10-Oct-14
Admin 1	BORNO
Admin 2	JERE
Admin 3	MASHAMARI
Latitude	11.852860
Longitude	13.179870

Total	10	32	77	31	13
VULNERA	BLE GROUPS				
Pregnant V	Vomen			3	2.1%
Breastfeed	ling Mothers	19	13.4%		
Persons w	ith Physical Dis	abilities		2	1.4%
Persons w	ith Mental Disal	oilities		0	0.0%
Single Fen	nale Headed Ho	ouseholds		4	2.8%
Single Mal	e Headed Hous	seholds		0	0.0%
Older Pers	ons			13	9.2%
			Total	41	28.9%

1-5 years

15

17

DIKWA

Most reported problem in receiving support

Number of families with source of income

Access to income generating activities

LIVELIHOOD

Place of Origin of 2nd Largest IDP Group Area of intended return for Largest IDP G		NULL Place of origin		NULL	N	ULL	
Barriers to return home for Largest IDP G	roup	Lack of s	safety				
SITE MANAGEMENT AGENCY (SN	IA)						
Type of SMA	None			Agency Name		NULL	
SMA Contact Name	NULL			Phone Number		NULL	
SERVICES							
SHELTER							
% families living outside (no shelter)		<25%		Most needed NFIs		В	lankets/Mats
% families living in emergency shelter		None		% HHs with mosquito nets			<50%
% families living in makeshift shelter		>75%		% HHs with access to safe cooking fa	cilities		None
% families living indoors (solid walls)		None		% HHs with access to electricity		None	
HEALTH							
Location of health facilities/services		None		Access to health facility/services	No		
Health facilities/services provider		None		Most prevalent health problems	Malaria		
WASH							
Location of site's main water source		Off-site (>10 mn)		Total number functioning toilets		4	
Liters of water per person per day		10 - 15 ltr		Separate male/female toilets		No	
Main problems with drinking water		None		Separate male/female bathing areas		No	
FOOD							
Access to food		Yes, on site		Frequency of food distribution		Irregular	
Access to market		Yes		Supplementary feeding for pregnant/lactant mothers?		No	
Most common source for obtaining food		Cash		Supplementary feeding for children?		No	
PROTECTION							
Security provided on-site		No		GBV referral mechanism in place		No	
Main security provider		None		Number of women friendly spaces		0	
Most common type of security incident		None		Number of child friendly spaces		0	

COMMUNICATION			
Main source for obtaining information	Friends, neighbors and family	Main topic of information requested	Distribution

None

Off-site

None



Site Type Site Classification

Admin 1

Admin 2 Admin 3

Latitude

Longitude

COMMUNICATION

Main source for obtaining information

Site Open Date



ADAM KOLO

Site Profile

DTMNigeria

Abdul Patent Medicine Store

JIDDA

INTERNET CAFE

Market 🔾

BO_S127
Collective Settlement/Centre

Spontaneous

01-Jan-16 BORNO

JERE

MAIMUSARI

11.833520

13.187150

Mosque 3

Journaholds (UU)

158

Round 18

PBO_5127

Households (HH)

31

Individuals

31 August 2017

Situation in areas of origin

DEMOGRAPHICS						
Age/Sex	<1 year	1-5 years	6-17 years	18-59 years	>60 years	Total
Male	7	12	23	22	5	69
Female	9	18	28	26	8	89
Total	16	30	51	48	13	158

VULNERABLE GROUPS		
Pregnant Women	8	5.1%
Breastfeeding Mothers	22	13.9%
Persons with Physical Disabilities	1	0.6%
Persons with Mental Disabilities	0	0.0%
Single Female Headed Households	4	2.5%
Single Male Headed Households	6	3.8%
Older Persons	13	8.2%
Tota	54	34.2%

MOBILITY			
Place of Origin of Largest IDP Group	BORNO	KONDUGA	NULL
Place of Origin of 2nd Largest IDP Group	BORNO	BAMA	NULL
Area of intended return for Largest IDP Group	Place of origin		
Barriers to return home for Largest IDP Group	Lack of safety		

SITE MANAGEMENT AGENCY (SMA)					
Type of SMA None		Agency Name		NULL	
SMA Contact Name NULL		Phone Number		NULL	
SERVICES					
SHELTER					
% families living outside (no shelter)	None	Most needed NFIs		k	Citchen sets
% families living in emergency shelter	<75%	% HHs with mosquito nets			<25%
% families living in makeshift shelter	<25%	% HHs with access to safe cooking fa	cilities		None
% families living indoors (solid walls)	<25%	% HHs with access to electricity			None
HEALTH					
Location of health facilities/services	Off-site (<3 km)	Access to health facility/services	Yes		
Health facilities/services provider	Government	Most prevalent health problems	Malaria		
WASH					
Location of site's main water source	On-site (<10 mn)	Total number functioning toilets		0	
Liters of water per person per day	>15 ltr	Separate male/female toilets		No	
Main problems with drinking water	None	Separate male/female bathing areas		No	
FOOD					
Access to food	Yes, on site	Frequency of food distribution		Irregular	
Access to market	Yes	Supplementary feeding for pregnant/la	actant mothers?	No	
Most common source for obtaining food	Cash	Supplementary feeding for children?		Yes	
PROTECTION					
Security provided on-site	Yes	GBV referral mechanism in place		No	
Main security provider	Local Authorities	Number of women friendly spaces		0	
Most common type of security incident	None	Number of child friendly spaces		0	
Most common type of GBV incident	None	Most reported problem in receiving su	pport		None
EDUCATION		LIVELIHOOD			
Location of nearest education facility	On-site	Number of families with source of inco	ome	0	
% children going to school	<50%	Access to income generating activities	3	Yes	

Main topic of information requested

Friends, neighbors and family





MUNA DA'ALTI 1A

<1 year

16

17

Site Profile

>60 years

10

18

Distribution

18-59 years

104

155

DTM Nigeria

> Total 276

> > 314

590



89	590	Round 18
Households (HH)	Individuals	31 August 2017

6-17 years

79

70

BO_S128
Collective Settlement/Centre
Spontaneous
12-Dec-15
BORNO
JERE
DUSUMAN
11.869170
13.253190

Main source for obtaining information

Total	33	121	149	259	28			
VULNERABLE GROUPS								
Pregnant \	Pregnant Women 15 2.5%							
Breastfeed	ding Mothers			47	8.0%			
Persons w	ith Physical Dis	abilities		2	0.3%			
Persons w	ith Mental Disal	bilities		2	0.3%			
Single Fen	nale Headed Ho		10	1.7%				
Single Male Headed Households				1	0.2%			
Older Pers	sons	28	4.7%					
			Total	105	17.8%			

1-5 years

67

54

MOBILITY						
Place of Origin of Largest IDP Group	BORNO	MA	FA	LOSKURI		
Place of Origin of 2nd Largest IDP Group	BORNO	MA	FA	NULL		
Area of intended return for Largest IDP Group	Place of origin					
Barriers to return home for Largest IDP Group	Lack of sa	afety				
SITE MANAGEMENT AGENCY (SMA)						
Type of SMA No	ne	Agency Name		NULL		
SMA Contact Name NI	ILL	Phone Number		NULL		

SERVICES						
SHELTER						
% families living outside (no shelter)	None	Most needed NFIs		Mosquito nets		
% families living in emergency shelter	<50%	% HHs with mosquito nets			<50%	
% families living in makeshift shelter	<75%	% HHs with access to safe cooking fac	cilities		<25%	
% families living indoors (solid walls)	None	% HHs with access to electricity			None	
HEALTH						
Location of health facilities/services	Off-site (<3 km)	Access to health facility/services	Yes			
Health facilities/services provider	INGO	Most prevalent health problems	Malaria			
WASH						
Location of site's main water source	Off-site (<10 mn)	Total number functioning toilets	Total number functioning toilets			
Liters of water per person per day	10 - 15 ltr	Separate male/female toilets	Separate male/female toilets			
Main problems with drinking water	None	Separate male/female bathing areas	Separate male/female bathing areas			
FOOD						
Access to food	Yes, off site	Frequency of food distribution		Irregular		
Access to market	Yes	Supplementary feeding for pregnant/la	actant mothers?	No		
Most common source for obtaining food	Cash	Supplementary feeding for children?		No		
PROTECTION						
Security provided on-site	Yes	GBV referral mechanism in place		No		
Main security provider	Self organized	Number of women friendly spaces		0		
Most common type of security incident	None	Number of child friendly spaces		0		
Most common type of GBV incident	None	Most reported problem in receiving su	Most reported problem in receiving support		None	
EDUCATION		LIVELIHOOD				
Location of nearest education facility	Off-site	Number of families with source of inco	me	40		
% children going to school	<50%	Access to income generating activities	Yes			

Main topic of information requested

Friends, neighbors and family



Site Type

Admin 2

Admin 3 Latitude

Longitude

Site Classification Site Open Date

SITE MANAGEMENT AGENCY (SMA)



MUNA DA'ALTI 1B

Site Profile





BO_S129 Collective Settlement/Centre

Spontaneous

09-Aug-15 BORNO JERE

DUSUMAN

11.869550 13.253730

23	147	Round 18
Households (HH)	Individuals	31 August 2017

DEMOGRAPHICS							
Age/Sex	<1 year	1-5 years	6-17 years	18-59 years	>60 years	Total	
Male	8	10	13	25	4	60	
Female	6	17	29	29	6	87	
Total	14	27	42	54	10	147	

VULNERABLE GROUPS		
Pregnant Women	3	2.0%
Breastfeeding Mothers	14	9.5%
Persons with Physical Disabilities	0	0.0%
Persons with Mental Disabilities	0	0.0%
Single Female Headed Households	2	1.4%
Single Male Headed Households	1	0.7%
Older Persons	10	6.8%
Tota	30	20.4%

MOBILITY			
Place of Origin of Largest IDP Group	BORNO	MAFA	LIMANTI
Place of Origin of 2nd Largest IDP Group	BORNO	MAFA	NULL
Area of intended return for Largest IDP Group	Place of origin		
Barriers to return home for Largest IDP Group	House damaged/destroyed		

Type of SMA	None			Agency Name		NULL		
SMA Contact Name	NULL			Phone Number		NULL		
SERVICES								
SHELTER								
% families living outsi	ide (no shelter)	None		Most needed NFIs		Buc	ket/Jerry Car	1
% families living in en	nergency shelter	<25%		% HHs with mosquito nets			<25%	
% families living in ma	akeshift shelter	>75%		% HHs with access to safe cooking fac	cilities		None	
% families living indo	ors (solid walls)	None		% HHs with access to electricity			None	
HEALTH								
Location of health fac	cilities/services	On-site (<3 km)		Access to health facility/services	Yes			
Health facilities/service	ces provider	INGO		Most prevalent health problems	Malaria			
WASH	WASH							
Location of site's main water source		Off-site (<10 mn)		Total number functioning toilets		4		
Liters of water per per	rson per day	<5 ltr		Separate male/female toilets		Yes		
Main problems with di	rinking water	None		Separate male/female bathing areas		Yes		
FOOD								
Access to food		Yes, on site		Frequency of food distribution		Once a month		
Access to market		Yes		Supplementary feeding for pregnant/la	actant mothers?	No		
Most common source	for obtaining food	Distribution		Supplementary feeding for children?		No		
PROTECTION								
Security provided on-	site	Yes		GBV referral mechanism in place		No		
Main security provide	r	Self organized		Number of women friendly spaces		0		
Most common type of	security incident	None		Number of child friendly spaces		0		
Most common type of	GBV incident	None		Most reported problem in receiving su	pport	Not enough a	ssistance for a	all entitled
EDUCATION				LIVELIHOOD				
Location of nearest ed	ducation facility	Off-site		Number of families with source of inco	me	9		
% children going to so	chool	<25%		Access to income generating activities		Yes		

PROTECTION				
Security provided on-site	Yes	GBV referral mechanism in place	No	
Main security provider	Self organized	Number of women friendly spaces	0	
Most common type of security incident	None	Number of child friendly spaces	0	
Most common type of GBV incident	None	Most reported problem in receiving support	Not enough assistance for all entitled	
EDUCATION		LIVELIHOOD		
Location of nearest education facility	Off-site	Number of families with source of income	9	
% children going to school	<25%	Access to income generating activities	Yes	
COMMUNICATION				
Main source for obtaining information	Friends, neighbors and family	Main topic of information requested Distribution		



DOGONGIDA CAMP

Site Profile

Distribution





44	348	Round 18
Households (HH)	Individuals	31 August 2017

DEMOGRAPHICS							
Age/Sex	<1 year	1-5 years	6-17 years	18-59 years	>60 years	Total	
Male	9	32	60	45	4	150	
Female	11	36	64	81	6	198	
Total	20	68	124	126	10	348	

Site ID	BO_S130
Site Type	Collective Settlement/Centre
Site Classification	Spontaneous
Site Open Date	09-Sep-14
Admin 1	BORNO
Admin 2	MAIDUGURI M. C.
Admin 3	BOLORI II
Latitude	11.878630
Longitude	13.119270

SITE MANAGEMENT AGENCY (SMA)

Main source for obtaining information

VULNERABLE GROUPS		
Pregnant Women	1	0.3%
Breastfeeding Mothers	15	4.3%
Persons with Physical Disabilities	6	1.7%
Persons with Mental Disabilities	1	0.3%
Single Female Headed Households	1	0.3%
Single Male Headed Households	0	0.0%
Older Persons	10	2.9%
Tota	I 34	9.8%

MOBILITY				
Place of Origin of Largest IDP Group	BORNO	KUKAWA	BAGA	
Place of Origin of 2nd Largest IDP Group	BORNO	BAMA	KASUGULA	
Area of intended return for Largest IDP Group	Place of origin			
Barriers to return home for Largest IDP Group	Lack of safety			

Type of SMA	Individual/Private		Agency Name	Agency Name		NA	
SMA Contact Name	NA		Phone Number		NULL		
SERVICES							
SHELTER							
% families living outside (ne	o shelter)	None	Most needed NFIs		E	Blankets/Mats	
% families living in emerge	ncy shelter	None	% HHs with mosquito nets			<50%	
% families living in makesh	ift shelter	<25%	% HHs with access to safe cooking	ng facilities		None	
% families living indoors (se	olid walls)	>75%	% HHs with access to electricity			None	
HEALTH							
Location of health facilities	/services	On-site (<3 km)	Access to health facility/services	Yes			
Health facilities/services pr	ovider	Government	Most prevalent health problems	Malaria			
WASH							
Location of site's main water	er source	On-site (<10 mn)	Total number functioning toilets		1		
Liters of water per person p	per day	10 - 15 ltr	Separate male/female toilets		No		
Main problems with drinking	g water	None	Separate male/female bathing ar	eas	No		
FOOD							
Access to food		Yes, on site	Frequency of food distribution		Irregular		
Access to market		Yes	Supplementary feeding for pregn	ant/lactant mothers?	No		
Most common source for ol	btaining food	Cash	Supplementary feeding for children	en?	No		
PROTECTION							
Security provided on-site		Yes	GBV referral mechanism in place		Yes		
Main security provider		Self organized	Number of women friendly space	s	0		
Most common type of secu	rity incident	Theft	Number of child friendly spaces		0		
Most common type of GBV	incident	Domestic violence	Most reported problem in receiving	ng support	Not enough	assistance for all	entitled
EDUCATION			LIVELIHOOD				
Location of nearest educati	ion facility	Off-site	Number of families with source of	fincome	44		
% children going to school		<25%	Access to income generating acti	vities	Yes		
COMMUNICATION							

Main topic of information requested

Friends, neighbors and family



LAYIN ELKA

Site Profile

Situation in areas of origin





Site ID	BO_S131
Site Type	Collective Settlement/Centre
Site Classification	Spontaneous
Site Open Date	16-Jul-14
Admin 1	BORNO
Admin 2	JERE
Admin 3	MAIRI
Latitude	11.820090
Longitude	13.189370

Main source for obtaining information

1054Round 18Households (HH)Individuals31 August 2017

DEMOGRAPHICS						
Age/Sex	<1 year	1-5 years	6-17 years	18-59 years	>60 years	Total
Male	4	4	7	6	2	23
Female	5	5	11	9	1	31
Total	9	9	18	15	3	54
VULNERABLE GROUPS						

VULNERABLE GROUPS		
Pregnant Women	2	3.7%
Breastfeeding Mothers	10	18.5%
Persons with Physical Disabilities	0	0.0%
Persons with Mental Disabilities	0	0.0%
Single Female Headed Households	2	3.7%
Single Male Headed Households	2	3.7%
Older Persons	3	5.6%
Total	19	35.2%

MOBILITY			
Place of Origin of Largest IDP Group	BORNO	KONDUGA	SOJIRI/ NGURO - NGURO
Place of Origin of 2nd Largest IDP Group	BORNO	KONDUGA	NULL
Area of intended return for Largest IDP Group	Place of origin		
Barriers to return home for Largest IDP Group	Lack of safety		

SITE MANAGEMENT AGENCY (SMA)						
Type of SMA None	f SMA None		Agency Name		NULL	
SMA Contact Name NULL			Phone Number		NULL	
SERVICES						
SHELTER						
% families living outside (no shelter)	None		Most needed NFIs		Bud	ket/Jerry Can
% families living in emergency shelter	None		% HHs with mosquito nets			<25%
% families living in makeshift shelter	>75%		% HHs with access to safe cooking fac-	cilities		<25%
% families living indoors (solid walls)	None		% HHs with access to electricity	<25%		<25%
HEALTH						
Location of health facilities/services	On-site (<3 km)		Access to health facility/services	Yes		
Health facilities/services provider	Government		Most prevalent health problems	Fever		
WASH						
Location of site's main water source	On-site (<10 mn)		Total number functioning toilets		0	
Liters of water per person per day	>15 ltr		Separate male/female toilets		No	
Main problems with drinking water	None		Separate male/female bathing areas		No	
FOOD						
Access to food	Yes, on site		Frequency of food distribution		Irregular	
Access to market	Yes Supplementary feeding for pregnant/lactant mothers?		actant mothers?	No		
Most common source for obtaining food	Cash		Supplementary feeding for children?			
PROTECTION						
Security provided on-site	d on-site Yes		GBV referral mechanism in place		No	
Main security provider	Local Authorities		Number of women friendly spaces		0	

7100035 10 1000	163, 011 3116	requestoy of rood distribution	inegulai		
Access to market	Yes Supplementary feeding for pregnant/lactant moth		No		
Most common source for obtaining food	Cash	Supplementary feeding for children?			
PROTECTION					
Security provided on-site	Yes	GBV referral mechanism in place	No		
Main security provider	Local Authorities Number of women friendly spaces		0		
Most common type of security incident	None	None Number of child friendly spaces			
Most common type of GBV incident	None	Most reported problem in receiving support		None	
EDUCATION		LIVELIHOOD			
Location of nearest education facility	On-site	Number of families with source of income	0		
% children going to school	<50%	Access to income generating activities	Yes		
COMMUNICATION					

Main topic of information requested

Friends, neighbors and family





SITE MANAGEMENT AGENCY (SMA)

Main source for obtaining information

GSSSS MONGUNO

Site Profile

Distribution

DTMNigeria



5129	27201	Round 18
Households (HH)	Individuals	31 August 2017

DEMOGRAPHICS						
Age/Sex	<1 year	1-5 years	6-17 years	18-59 years	>60 years	Total
Male	936	1,898	3,164	5,483	819	12,300
Female	1,014	2,320	3,866	6,701	1,000	14,901
Total	1,950	4,218	7,030	12,184	1,819	27,201

te ID	BO_S133	VULNERABLE GROUPS
te Type	Collective Settlement/Centre	Pregnant Women
Classification	Spontaneous	Breastfeeding Mothers
Open Date	08-Apr-15	Persons with Physical Disabilities
nin 1	BORNO	Persons with Mental Disabilities
nin 2	MONGUNO	Single Female Headed Households
in 3	MONGUNO	Single Male Headed Households
de	12.680060	Older Persons
ngitude	13.610710	Tota

MOBILITY			
Place of Origin of Largest IDP Group	BORNO	KUKAWA	KEKENO
Place of Origin of 2nd Largest IDP Group	BORNO	MONGUNO	MONGUNO
Area of intended return for Largest IDP Group	Place of origin		
Barriers to return home for Largest IDP Group	Lack of safety		

Type of SMA Governme	Government		Agency Name		SEMA	
SMA Contact Name SEMA	SEMA		Phone Number		80279673	55
SERVICES						
SHELTER						
% families living outside (no shelter)	None		Most needed NFIs		В	lankets/Mats
% families living in emergency shelter	None		% HHs with mosquito nets			<75%
% families living in makeshift shelter	<50%		% HHs with access to safe cooking fa	cilities		<75%
% families living indoors (solid walls)	<75%		% HHs with access to electricity			None
HEALTH						
Location of health facilities/services	On-site (<3 km)		Access to health facility/services	Yes		
Health facilities/services provider	INGO		Most prevalent health problems Malaria			
WASH						
Location of site's main water source	On-site (<10 mn)		Total number functioning toilets		78	
Liters of water per person per day	10 - 15 ltr		Separate male/female toilets		Yes	
Main problems with drinking water	None		Separate male/female bathing areas		Yes	
FOOD						
Access to food	Yes, on site		Frequency of food distribution		Irregular	
Access to market	Yes		Supplementary feeding for pregnant/la	actant mothers?	Yes	
Most common source for obtaining food	Distribution		Supplementary feeding for children?		Yes	
PROTECTION						
Security provided on-site	No		GBV referral mechanism in place		No	
Main security provider	None		Number of women friendly spaces		0	
Most common type of security incident	None		Number of child friendly spaces		0	
Most common type of GBV incident	None		Most reported problem in receiving su	pport		None
EDUCATION			LIVELIHOOD			
Location of nearest education facility	On-site		Number of families with source of inco	ome	2000	
% children going to school	<50%		Access to income generating activities	3	Yes	
COMMUNICATION						

Main topic of information requested

Local leader/Community leader





HAUSARI PRIMARY SCHOOL DAMBOA

Site Profile

DTM Nigeria



Site ID	BO_S134
Site Type	Collective Settlement/Centre
Site Classification	Spontaneous
Site Open Date	21-Jun-16
Admin 1	BORNO
Admin 2	DAMBOA
Admin 3	DAMBOA
Latitude	11.148150
Longitude	12.752350

583 2985 Round 18 Households (HH) Individuals 31 August 2017

DEMOGRAPHICS							
Age/Sex	<1 year	1-5 years	6-17 years	18-59 years	>60 years	Total	
Male	89	217	342	526	42	1,216	
Female	154	314	427	817	57	1,769	
Total	243	531	769	1,343	99	2,985	

VULNERABLE GROUPS		
Pregnant Women	42	1.4%
Breastfeeding Mothers	352	11.8%
Persons with Physical Disabilities	4	0.1%
Persons with Mental Disabilities	1	0.0%
Single Female Headed Households	172	5.8%
Single Male Headed Households	0	0.0%
Older Persons	99	3.3%
Tota	670	22.4%

MOBILITY			
Place of Origin of Largest IDP Group	BORNO	DAMBOA	MULGWAI / KOPCHI
Place of Origin of 2nd Largest IDP Group	BORNO	GWOZA	BITA / IZGE
Area of intended return for Largest IDP Group	Place of origin		
Barriers to return home for Largest IDP Group	Lack of safety		

SITE MANAGEMENT AGENCY (SMA)							
Type of SMA	INGO			Agency Name		NA	
SMA Contact Name	NA			Phone Number		NULL	
SERVICES							
SHELTER							
% families living outside (no shelter)		None		Most needed NFIs		K	itchen sets
% families living in emergency shelter		<25%		% HHs with mosquito nets			<75%
% families living in makeshift shelter		<75%		% HHs with access to safe cooking fa	cilities		<25%
% families living indoors (solid walls)		<25%		% HHs with access to electricity			None
HEALTH							
Location of health facilities/services		On-site (<3 km)		Access to health facility/services	Yes		
Health facilities/services provider		INGO		Most prevalent health problems Diarrhea			
WASH							
Location of site's main water source		On-site (<10 mn)		Total number functioning toilets		52	
Liters of water per person per day		>15 ltr		Separate male/female toilets		Yes	
Main problems with drinking water		Taste		Separate male/female bathing areas		Yes	
FOOD							
Access to food		Yes, on site		Frequency of food distribution		Once a month	
Access to market		Yes		Supplementary feeding for pregnant/la	actant mothers?	Yes	
Most common source for obtaining food		Distribution		Supplementary feeding for children?		Yes	
PROTECTION							
Security provided on-site		Yes		GBV referral mechanism in place		No	
Main security provider		Police		Number of women friendly spaces		0	
Most common type of security incident		None		Number of child friendly spaces		0	
Most common type of GBV incident		None		Most reported problem in receiving support			None
EDUCATION				LIVELIHOOD			
Location of nearest education facility		On-site		Number of families with source of income		25	
% children going to school		<50%		Access to income generating activities		Yes	

EDOCATION		2172211002		
Location of nearest education facility	On-site	Number of families with source of income	25	
% children going to school	<50%	Access to income generating activities	Yes	
COMMUNICATION				
Main source for obtaining information	Local leader/Community leader	Main topic of information requested	Distribution	





INTERNATIONAL SCHOOL CAMP

Site Profile

Distribution

DTM



Site ID	BO_S135
Site Type	Collective Settlement/Centre
Site Classification	Spontaneous
Site Open Date	16-Jan-16
Admin 1	BORNO
Admin 2	NGALA
Admin 3	NGALA WARD
Latitude	12.358970
Longitude	14.169620

8296 32529 Round 18 Households (HH) Individuals 31 August 2017

DEMOGRAPHICS							
Age/Sex	<1 year	1-5 years	6-17 years	18-59 years	>60 years	Total	
Male	1,225	2,685	4,690	6,881	702	16,183	
Female	1,247	2,722	4,753	6,955	669	16,346	
Total	2,472	5,407	9,443	13,836	1,371	32,529	

VULNERABLE GROUPS			
Pregnant Women		184	0.6%
Breastfeeding Mothers		3,072	9.4%
Persons with Physical Disabilities		0	0.0%
Persons with Mental Disabilities		0	0.0%
Single Female Headed Households		2,931	9.0%
Single Male Headed Households		1,811	5.6%
Older Persons		1,371	4.2%
	Total	9369	28.8%

М			

Place of Origin of Largest IDP Group
Place of Origin of 2nd Largest IDP Group
Area of intended return for Largest IDP Group
Barriers to return home for Largest IDP Group

BORNO NGALA WULGO
BORNO NGALA LOGUMANE
Place of origin

Lack of safety

Friends, neighbors and family

		CY (SMA)

Main source for obtaining information

Type of SMA	Government	Agency Name	SEMA
SMA Contact Name	SEMA	Phone Number	NULL

SMA Contact Name	SEMA	Phone Number	Number		NULL		
SERVICES							
SHELTER							
% families living outside (no shelter)	<25%	Most needed NFIs		Plastic sheeting			
% families living in emergency shelter	<25%	% HHs with mosquito nets			<50%		
% families living in makeshift shelter	<50%	% HHs with access to safe cooking fa	cilities		>75%		
% families living indoors (solid walls)	<25%	% HHs with access to electricity			None		
HEALTH							
Location of health facilities/services	On-site (<3 km)	Access to health facility/services	Yes				
Health facilities/services provider	INGO	Most prevalent health problems	Malaria				
WASH							
Location of site's main water source	On-site (<10 mn)	Total number functioning toilets		1215			
Liters of water per person per day	10 - 15 ltr	Separate male/female toilets	Separate male/female toilets				
Main problems with drinking water	Taste	Separate male/female bathing areas	Separate male/female bathing areas				
FOOD							
Access to food	Yes, on site	Frequency of food distribution		Irregular			
Access to market	Yes	Supplementary feeding for pregnant/la	actant mothers?	Yes			
Most common source for obtaining food	Distribution	Supplementary feeding for children?		Yes			
PROTECTION							
Security provided on-site	Yes	GBV referral mechanism in place		Yes			
Main security provider	Military	Number of women friendly spaces		0			
Most common type of security incident	None	Number of child friendly spaces		1			
Most common type of GBV incident	Rape/attempted rape	Most reported problem in receiving su	Most reported problem in receiving support		t respond to the	actual need	
EDUCATION		LIVELIHOOD					
Location of nearest education facility	On-site	Number of families with source of inco	Number of families with source of income				
% children going to school	<50%	Access to income generating activities	Access to income generating activities				
COMMUNICATION							



Site Type Site Classification

Admin 1 Admin 2

Admin 3

Latitude

Longitude

Main source for obtaining information

Site Open Date



KAMCHIJIN PRAYER GROUND

Site Profile

Safety and Security





BO_\$137
Collective Settlement/Centre

Spontaneous

09-Sep-16 BORNO

DIKWA

DIKWA

12.037950

13.921550

453 2673 Round 18
Households (HH) Individuals 31 August 2017

DEMOGRAPHICS							
Age/Sex	<1 year	1-5 years	6-17 years	18-59 years	>60 years	Total	
Male	135	158	452	394	68	1,207	
Female	106	110	510	648	92	1,466	
Total	241	268	962	1,042	160	2,673	

VULNERABLE GROUPS		
Pregnant Women	159	5.9%
Breastfeeding Mothers	267	10.0%
Persons with Physical Disabilities	13	0.5%
Persons with Mental Disabilities	2	0.1%
Single Female Headed Households	27	1.0%
Single Male Headed Households	5	0.2%
Older Persons	160	6.0%
Tota	l 633	23.7%

MOBILITY			
Place of Origin of Largest IDP Group	BORNO	DIKWA	GAJIBO
Place of Origin of 2nd Largest IDP Group	BORNO	DIKWA	NULL
Area of intended return for Largest IDP Group	Place of origin		
Barriers to return home for Largest IDP Group	Lack of safety		

Friends, neighbors and family

SITE MANAGEME	NT AGENCY (SMA)						
Type of SMA	INGO		Agency Name	N	NIGERIAN RED CROSS SOCIETY		
SMA Contact Name	NIGERIAN RED CRO	OSS SOCIETY	Phone Number	NA			
SERVICES							
SHELTER							
% families living outsi	de (no shelter)	None	Most needed NFIs		В	lankets/Mats	
% families living in em	nergency shelter	<75%	% HHs with mosquito nets			<75%	
% families living in ma	keshift shelter	<50%	% HHs with access to safe cooking fac	cilities		<25%	
% families living indoo	ors (solid walls)	None	% HHs with access to electricity			None	
HEALTH							
Location of health faci	ilities/services	On-site (<3 km)	Access to health facility/services	Yes			
Health facilities/service	es provider	INGO	Most prevalent health problems	Diarrhea			
WASH							
Location of site's mair	water source	On-site (<10 mn)	Total number functioning toilets		40		
Liters of water per per	iters of water per person per day		Separate male/female toilets		No		
Main problems with dr	rinking water	None	Separate male/female bathing areas		Yes		
FOOD							
Access to food		Yes, on site	Frequency of food distribution		Once a month		
Access to market		Yes	Supplementary feeding for pregnant/lactant mothers?		No		
Most common source	for obtaining food	Distribution	Supplementary feeding for children?		No		
PROTECTION							
Security provided on-	site	Yes	GBV referral mechanism in place		No		
Main security provider	r	Military	Number of women friendly spaces		0		
Most common type of	security incident	None	Number of child friendly spaces		0		
Most common type of	GBV incident	None	Most reported problem in receiving support Fighting between recipients at dis		stribution points		
EDUCATION			LIVELIHOOD				
Location of nearest ed	ducation facility	On-site	Number of families with source of inco	me	157		
% children going to so	chool	<25%	Access to income generating activities		Yes		
COMMUNICATION							





SANGAYA

Site Profile

DTMNigeria



 3674
 20210
 Round 18

 Households (HH)
 Individuals
 31 August 2017

DEMOGRAPHICS							
Age/Sex	<1 year	1-5 years	6-17 years	18-59 years	>60 years	Total	
Male	764	1,581	3,068	3,719	285	9,417	
Female	650	1,855	3,601	4,365	322	10,793	
Total	1.414	3.436	6.669	8.084	607	20.210	

Site ID	BO_S138
Site Type	Collective Settlement/Centre
Site Classification	Spontaneous
Site Open Date	09-Sep-16
Admin 1	BORNO
Admin 2	DIKWA
Admin 3	DIKWA
Latitude	12.031030
Longitude	13.916370

VULNERABLE GROUPS		
Pregnant Women	257	1.3%
Breastfeeding Mothers	1,574	7.8%
Persons with Physical Disabilities	16	0.1%
Persons with Mental Disabilities	7	0.0%
Single Female Headed Households	32	0.2%
Single Male Headed Households	12	0.1%
Older Persons	607	3.0%
Tota	2505	12.4%

MOBILITY			
Place of Origin of Largest IDP Group	BORNO	DIKWA	MALLAM MAJA
Place of Origin of 2nd Largest IDP Group	BORNO	DIKWA	UFAYE / GUJILE
Area of intended return for Largest IDP Group	Place of origin		
Barriers to return home for Largest IDP Group	Lack of safety		

SITE MANAGEMENT AGENCY (SMA)						
Type of SMA INGO		Agency Name		NA		
SMA Contact Name NA		Phone Number		NA		
SERVICES						
SHELTER						
% families living outside (no shelter)	None	Most needed NFIs		М	osquito nets	
% families living in emergency shelter	<75%	% HHs with mosquito nets			<75%	
% families living in makeshift shelter	<25%	% HHs with access to safe cooking fac-	cilities		<25%	
% families living indoors (solid walls)	<25%	% HHs with access to electricity			None	
HEALTH						
Location of health facilities/services	On-site (<3 km)	Access to health facility/services	Yes			
Health facilities/services provider	NGO	Most prevalent health problems	Diarrhea			
WASH						
Location of site's main water source	On-site (<10 mn)	Total number functioning toilets		185		
Liters of water per person per day	5 - 10 ltr	Separate male/female toilets		No		
Main problems with drinking water	None	Separate male/female bathing areas		Yes		
FOOD						
Access to food	Yes, on site	Frequency of food distribution		Once a month		
Access to market	Yes	Supplementary feeding for pregnant/la	actant mothers?	No		
Most common source for obtaining food	Distribution	Supplementary feeding for children?		No		
PROTECTION						
Security provided on-site	Yes	GBV referral mechanism in place		No		
Main security provider	Military	Number of women friendly spaces		0		
Most common type of security incident	None	Number of child friendly spaces		0		
Most common type of GBV incident	None	Most reported problem in receiving su	pport	Fighting between r	ecipients at dis	tribution points
EDUCATION		LIVELIHOOD				
Location of nearest education facility	On-site	Number of families with source of income		277		
% children going to school	<25%	Access to income generating activities		Yes		

% children going to school	<25%	Access to income generating activities	Yes
COMMUNICATION			
Main source for obtaining information	Local leader/Community leader	Main topic of information requested	Safety and Security





MOHAMMED KYARIMI

Site Profile

DTM



Collective Settlement/Centre

Spontaneous

9-Sep-16

BORNO

DIKWA

DIKWA

12.041897

13.911877

461	2632	Round 18
Households (HH)	Individuals	31 August 2017

DEMOGRAPHICS						
Age/Sex	<1 year	1-5 years	6-17 years	18-59 years	>60 years	Total
Male	41	154	385	486	83	1,149
Female	64	241	484	619	75	1,483
Total	105	395	869	1,105	158	2,632

GAJIBO

NGUDORAM

VULNERABLE GROUPS		
Pregnant Women	102	3.9%
Breastfeeding Mothers	125	4.7%
Persons with Physical Disabilities	11	0.4%
Persons with Mental Disabilities	2	0.1%
Single Female Headed Households	25	0.9%
Single Male Headed Households	6	0.2%
Older Persons	158	6.0%
To	tal 429	16.3%

Longitude						
MORIL ITY						

Site ID

Site Type Site Classification

Admin 1

Admin 2

Admin 3

Latitude

Site Open Date

Place of Origin of Largest IDP Group
BORNO
DIKWA

Place of Origin of 2nd Largest IDP Group
BORNO
DIKWA

Area of intended return for Largest IDP Group
Barriers to return home for Largest IDP Group
Lack of safety

SITE MANAGEMEN	NT AGENCY (SMA)						
Type of SMA	INGO Agency Name		N	NIGERIA RED CROSS SOCIETY			
SMA Contact Name	NIGERIA RED	CROSS SOCIETY	Phone Number		81121168	5	
SERVICES							
SHELTER							
% families living outside	e (no shelter)	None	Most needed NFIs		М	osquito nets	
% families living in eme	ergency shelter	None	% HHs with mosquito nets			<75%	
% families living in mak	ceshift shelter	<75%	% HHs with access to safe cooking fa	cilities		<50%	
% families living indoors	s (solid walls)	<50%	% HHs with access to electricity			None	
HEALTH							
Location of health facilit	ties/services	On-site (<3 km)	Access to health facility/services	Yes			
Health facilities/services	s provider	INGO	Most prevalent health problems	Diarrhea			
WASH							
Location of site's main	water source	On-site (<10 mn)	Total number functioning toilets		4		
Liters of water per pers	on per day	5 - 10 ltr	Separate male/female toilets	Separate male/female toilets			
Main problems with drin	nking water	None	Separate male/female bathing areas		No		
FOOD							
Access to food		Yes, on site	Frequency of food distribution		Once a week		
Access to market		Yes	Supplementary feeding for pregnant/la	actant mothers?	No		
Most common source for	or obtaining food	Distribution	Supplementary feeding for children?		No		
PROTECTION							
Security provided on-sit	te	Yes	GBV referral mechanism in place		No		
Main security provider		Military	Number of women friendly spaces		0		
Most common type of s	security incident	None	Number of child friendly spaces		0		
Most common type of C	GBV incident	None	Most reported problem in receiving support		None		
EDUCATION			LIVELIHOOD				
Location of nearest edu	ucation facility	On-site	Number of families with source of inco	Number of families with source of income			
% children going to sch	nool	<25%	Access to income generating activities		Yes		
COMMUNICATION							
Main source for obtaining	ng information	Local leader/Community leader	Main topic of information requested		Safe	ty and Security	





BULABULIN IDP CAMP

Site Profile

DTM



Site ID	BO_S140
Site Type	Collective Settlement/Centre
Site Classification	Spontaneous
Site Open Date	8-Sep-16
Admin 1	BORNO
Admin 2	DIKWA
Admin 3	DIKWA
Latitude	12.039940
Longitude	13.904730

 161
 886
 Round 18

 Households (HH)
 Individuals
 31 August 2017

DEMOGRAPHICS						
Age/Sex	<1 year	1-5 years	6-17 years	18-59 years	>60 years	Total
Male	38	61	119	158	31	407
Female	32	71	145	194	37	479
Total	70	132	264	352	68	886

VULNERABLE GROUPS			
Pregnant Women		55	6.2%
Breastfeeding Mothers		86	9.7%
Persons with Physical Disabilities		3	0.3%
Persons with Mental Disabilities		2	0.2%
Single Female Headed Households		6	0.7%
Single Male Headed Households		5	0.6%
Older Persons		68	7.7%
Т	otal	225	25.4%

Place of Origin of Largest IDP Grou
Place of Origin of 2nd Largest IDP

Place of Origin of 2nd Largest IDP Group Area of intended return for Largest IDP Group Barriers to return home for Largest IDP Group

BORNO	DIKWA	DIKWA
BORNO	DIKWA	BOBOSHE
Diana of aniala		

Lack of safety

NAGEMEN	

Type of SMA	INGO	Agency Name	ICRC
SMA Contact Name	ICRC	Phone Number	N/A

J	_	к	٧	ц	٠	ᆮ	J

MOBILITY

% families living outside (no shelter)	None	Most needed NFIs	Blankets/Mats
% families living in emergency shelter	None	% HHs with mosquito nets	<25%
% families living in makeshift shelter	<25%	% HHs with access to safe cooking facilities	None
% families living indoors (solid walls)	>75%	% HHs with access to electricity	None

HEALTH

Location of health facilities/services	On-site (<3 km)	Access to health facility/services	Yes
Health facilities/services provider	NGO	Most prevalent health problems	Diarrhea

NASH

Location of site's main water source	On-site (<10 mn)	Total number functioning toilets	15
Liters of water per person per day	5 - 10 ltr	Separate male/female toilets	No
Main problems with drinking water	None	Separate male/female bathing areas	No

FOOD

Access to food	Yes, on site	Frequency of food distribution	Once a week
Access to market	Yes	Supplementary feeding for pregnant/lactant mothers?	No
Most common source for obtaining food	Dietribution	Supplementary feeding for children?	No

PROTECTION

Security provided on-site	Yes	GBV referral mechanism in place	No
Main security provider	Military	Number of women friendly spaces	0
Most common type of security incident	None	Number of child friendly spaces	0
Most common type of GBV incident	None	Most reported problem in receiving support	Fighting between recipients at distribution points

EDUCATION

Location of nearest education facility	On-site	Number of families with source of income	100
% children going to school	<75%	Access to income generating activities	Yes

COMMUNICATION

Main source for obtaining information

Local leader/Community leader

Main topic of information requested

Safety and Security

LIVELIHOOD





AGRIC IDP CAMP

Site Profile

DTM



Site ID	BO_S142
Site Type	Collective Settlement/Centre
Site Classification	Spontaneous
Site Open Date	1-Sep-16
Admin 1	BORNO
Admin 2	DIKWA
Admin 3	DIKWA
Latitude	12.036295
Longitude	13.902323

2669 13895 Round 18 Households (HH) Individuals 31 August 2017

DEMOGRAPHICS						
Age/Sex	<1 year	1-5 years	6-17 years	18-59 years	>60 years	Total
Male	449	1,087	2,173	2,557	196	6,462
Female	384	1,275	2,551	3,001	222	7,433
Total	833	2,362	4,724	5,558	418	13,895

VULNERABLE GROUPS		
Pregnant Women	215	1.5%
Breastfeeding Mothers	899	6.5%
Persons with Physical Disabilities	5	0.0%
Persons with Mental Disabilities	2	0.0%
Single Female Headed Households	28	0.2%
Single Male Headed Households	17	0.1%
Older Persons	418	3.0%
Tot	tal 1584	11.4%

MORITITA			
Place of Origin of Largest IDP Group	BORNO	DIKWA	UFAYE / GUJILE
Place of Origin of 2nd Largest IDP Group	BORNO	MARTE	ALA
Area of intended return for Largest IDP Group	Place of origin		
Barriers to return home for Largest IDP Group	Lack of safety		

SITE MANAGEMENT	AGENCY (SMA)						
Type of SMA		INGO	Agency Name	NIGERIAN RED CROSS SO		SS SOCIETY	•
SMA Contact Name	NIGERIAN RE	D CROSS SOCIETY	Phone Number	811211085			
SERVICES							
SHELTER							
% families living outside ((no shelter)	None	Most needed NFIs		M	osquito nets	
% families living in emerg	jency shelter	<50%	% HHs with mosquito nets			<75%	
% families living in makes	shift shelter	<50%	% HHs with access to safe cooking fa	cilities		<50%	
% families living indoors	(solid walls)	<25%	% HHs with access to electricity			None	
HEALTH							
Location of health facilitie	s/services	On-site (<3 km)	Access to health facility/services	Yes			
Health facilities/services	provider	NGO	Most prevalent health problems	Malaria			
WASH							
Location of site's main wa	ater source	On-site (<10 mn)	Total number functioning toilets		95		
Liters of water per person	n per day	5 - 10 ltr	Separate male/female toilets		No		
Main problems with drink	ing water	None	Separate male/female bathing areas		No		
FOOD							
Access to food		Yes, on site	Frequency of food distribution		Once a month		
Access to market		Yes	Supplementary feeding for pregnant/lactant mothers?		No		
Most common source for	obtaining food	Distribution	Supplementary feeding for children?		No		
PROTECTION							
Security provided on-site		Yes	GBV referral mechanism in place		No		
Main security provider		Military	Number of women friendly spaces		0		
Most common type of see	curity incident	None	Number of child friendly spaces		0		
Most common type of GE	3V incident	None	Most reported problem in receiving support Fighting between recipients at distribution p		stribution points		
EDUCATION			LIVELIHOOD				
Location of nearest educa-	ation facility	On-site	Number of families with source of inco	me	199		
% children going to school	ol	<50%	Access to income generating activities	3	Yes		
COMMUNICATION							
Main source for obtaining	information	Local leader/Community leader	Main topic of information requested		Safe	ty and Securi	ty





MOTOR PARK IDP CAMP

Site Profile

DTM



DIKWA

12.037360

13.910363

Site ID	BO_S143
Site Type	Collective Settlement/Centre
Site Classification	Spontaneous
Site Open Date	9-Sep-16
Admin 1	BORNO
Admin 2	DIKWA

 507
 2866
 Round 18

 Households (HH)
 Individuals
 31 August 2017

DEMOGRAPHICS						
Age/Sex	<1 year	1-5 years	6-17 years	18-59 years	>60 years	Total
Male	108	222	417	552	53	1,352
Female	93	207	500	651	63	1,514
Total	201	429	917	1,203	116	2,866

VULNERABLE GROUPS		
Pregnant Women	243	8.5%
Breastfeeding Mothers	220	7.7%
Persons with Physical Disabilities	5	0.2%
Persons with Mental Disabilities	2	0.1%
Single Female Headed Households	87	3.0%
Single Male Headed Households	15	0.5%
Older Persons	116	4.0%
Tota	688	24.0%

Longitude
MOBILITY

Admin 3

Latitude

Place of Origin of Largest IDP Group
Place of Origin of 2nd Largest IDP Group
Area of intended return for Largest IDP Group
Barriers to return home for Largest IDP Group

BORNO DIKWA GAJIBO
BORNO DIKWA NGUDORAM
Place of origin

- -

SITE MANAGEMENT AGENCY (SMA)	
------------------------------	--

Type of SMA	None	Agency Name	NULL
SMA Contact Name	NULL	Phone Number	NULL

SERVICES
CHELTED

% families living outside (no shelter)	<25%	Most needed NFIs	Mosquito nets
% families living in emergency shelter	None	% HHs with mosquito nets	<75%
% families living in makeshift shelter	>75%	% HHs with access to safe cooking facilities	<25%
% families living indoors (solid walls)	None	% HHs with access to electricity	None

HEALTH

Location of health facilities/services	On-site (<3 km)	Access to health facility/services	Yes
Health facilities/services provider	NGO	Most prevalent health problems	Cough

On-site

<50%

Lack of safety

WASH

Location of site's main water source	On-site (<10 mn)	Total number functioning toilets	7
Liters of water per person per day	10 - 15 ltr	Separate male/female toilets	No
Main problems with drinking water	None	Separate male/female bathing areas	No

FOOD

Access to food	Yes, on site	Frequency of food distribution	Once a month
Access to market	Yes	Supplementary feeding for pregnant/lactant mothers?	No
Most common source for obtaining food	Distribution	Supplementary feeding for children?	No

PROTECTION

EDUCATION		LIVELIHOOD	LIVELIHOOD			
Most common type of GBV incident	None	Most reported problem in receiving support		None		
Most common type of security incident	None	Number of child friendly spaces	0			
Main security provider	Self organized	Number of women friendly spaces	0			
Security provided on-site	Yes	GBV referral mechanism in place	No			

Number of families with source of income

Access to income generating activities

453

Yes

% children going to school COMMUNICATION

Location of nearest education facility

Main source for obtaining information	Local leader/Community leader	Main topic of information requested	Safety and Security





MAFA PRIMARY SCHOOL CAMP

Site Profile

DTM



Site ID	BO_S144
Site Type	Collective Settlement/Centre
Site Classification	Spontaneous
Site Open Date	9-Apr-16
Admin 1	BORNO
Admin 2	MAFA
Admin 3	MAFA
Latitude	11.924460
Longitude	13.598350

783	1697	Round 18
Households (HH)	Individuals	31 August 2017

DEMOGRAPHICS						
Age/Sex	<1 year	1-5 years	6-17 years	18-59 years	>60 years	Total
Male	33	167	234	267	74	775
Female	41	205	287	328	61	922
Total	74	372	521	595	135	1,697

GAWA

MA'AFA

Distribution

VULNERABLE GROUPS			
Pregnant Women		67	3.9%
Breastfeeding Mothers		133	7.8%
Persons with Physical Disabilities		12	0.7%
Persons with Mental Disabilities		0	0.0%
Single Female Headed Households		111	6.5%
Single Male Headed Households		74	4.4%
Older Persons		135	8.0%
To	otal	532	31.3%

Place of Origin of Largest IDP Group
Place of Origin of 2nd Largest IDP Group

MOBILITY

COMMUNICATION

Main source for obtaining information

BORNO
BORNO
Place of origin
Lack of safety

Friends, neighbors and family

Place of Origin of 2nd Largest IDP Group

Area of intended return for Largest IDP Group

Barriers to return home for Largest IDP Group

SITE MANAGEMENT AGENCY (SMA)							
Type of SMA	INGO		Agency Name		DANISH		
SMA Contact Name	DANISH		Phone Number		NULL		
SERVICES	SERVICES						
SHELTER							
% families living outside (no shelter)	None		Most needed NFIs		M	losquito nets	
% families living in emergency shelter	<25%		% HHs with mosquito nets			<25%	
% families living in makeshift shelter	<25%		% HHs with access to safe cooking facilities		<25%		
% families living indoors (solid walls)	<75%		% HHs with access to electricity		None		
HEALTH							
Location of health facilities/services	On-site (<3 km)		Access to health facility/services	Yes			
Health facilities/services provider	INGO		Most prevalent health problems	Malaria			
WASH							
Location of site's main water source	On-site (<10 mn)		Total number functioning toilets		5		
Liters of water per person per day	10 - 15 ltr		Separate male/female toilets		Yes		
Main problems with drinking water	None		Separate male/female bathing areas		Yes		
FOOD							
Access to food	Yes, on site		Frequency of food distribution		Irregular		
Access to market	Yes		Supplementary feeding for pregnant/lactant mothers?		Yes		
Most common source for obtaining food	Cash		Supplementary feeding for children?		Yes		

MAFA

MAFA

PROTECTION GBV referral mechanism in place Security provided on-site Yes No Main security provider Number of women friendly spaces 0 Police Most common type of security incident Number of child friendly spaces None Most common type of GBV incident Most reported problem in receiving support None None **EDUCATION** LIVELIHOOD Location of nearest education facility Number of families with source of income 2 On-site % children going to school <75% Access to income generating activities Yes





MUNA DA'ALTI 2A

Site Profile

DTM





Site ID	BO_S145
Site Type	Collective Settlement/Centre
Site Classification	Spontaneous
Site Open Date	1-Jan-15
Admin 1	BORNO
Admin 2	JERE
Admin 3	DUSUMAN
Latitude	11.868520
Longitude	13.252250

962 6583 Round 18 Households (HH) Individuals 31 August 2017

DEMOGRAPHICS						
Age/Sex	<1 year	1-5 years	6-17 years	18-59 years	>60 years	Total
Male	314	508	1,016	868	148	2,854
Female	426	929	1,146	983	245	3,729
Total	740	1,437	2,162	1,851	393	6,583

MUJIGINE DIKWA

VULNERABLE GROUPS		
Pregnant Women	100	1.5%
Breastfeeding Mothers	783	11.9%
Persons with Physical Disabilities	40	0.6%
Persons with Mental Disabilities	10	0.2%
Single Female Headed Households	242	3.7%
Single Male Headed Households	12	0.2%
Older Persons	393	6.0%
Total	1580	24.0%

WOBILITY		
Place of Origin of Largest IDP Group	BORNO	MAFA
Place of Origin of 2nd Largest IDP Group	BORNO	DIKWA

Area of intended return for Largest IDP Group

Barriers to return home for Largest IDP Group

Lack of food

SITE MANAGEMENT AGENCY (SMA)						
Type of SMA	None	Agency Name	NULL			
SMA Contact Name	NULL	Phone Number		NULL		
SERVICES						
SHELTER						
% families living outside (no shelter)	None	Most needed NFIs		Blankets/Mats		
% families living in emergency shelter	<25%	% HHs with mosquito nets			<50%	
% families living in makeshift shelter	>75%	% HHs with access to safe cooking fa	cilities		<25%	
% families living indoors (solid walls)	None	% HHs with access to electricity			None	
HEALTH						
Location of health facilities/services	Off-site (<3 km)	Access to health facility/services	Yes			
Health facilities/services provider	INGO	Most prevalent health problems	Malaria			
WASH						
Location of site's main water source	On-site (<10 mn)	Total number functioning toilets		34		
Liters of water per person per day	<5 ltr	Separate male/female toilets		Yes		
Main problems with drinking water	None	Separate male/female bathing areas	Separate male/female bathing areas			
FOOD						
Access to food	Yes, on site	Frequency of food distribution		Once a month		
Access to market	Yes	Supplementary feeding for pregnant/la	actant mothers?	Yes		
Most common source for obtaining food	Distribution	Supplementary feeding for children?		Yes		
PROTECTION						
Security provided on-site	Yes	GBV referral mechanism in place		No		
Main security provider	Self organized	Number of women friendly spaces		0		
Most common type of security incident	None	Number of child friendly spaces		0		
Most common type of GBV incident	None	Most reported problem in receiving su	pport		None	
EDUCATION		LIVELIHOOD				
Location of nearest education facility	Off-site	Number of families with source of inco	ome	400		
% children going to school	<25%	Access to income generating activities	Yes			
COMMUNICATION						
Main source for obtaining information	Friends, neighbors and family	Main topic of information requested	information requested Distribution			





MUNA DA`ALTI 2B

Site Profile

Distribution

DTM



Site ID	BO_S146
Site Type	Collective Settlement/Centre
Site Classification	Spontaneous
Site Open Date	20-Aug-14
Admin 1	BORNO
Admin 2	JERE
Admin 3	DUSUMAN
Latitude	11.867400
Longitude	13.250570

75 408 Round 18 Households (HH) Individuals 31 August 2017

DEMOGRAPHICS						
Age/Sex	<1 year	1-5 years	6-17 years	18-59 years	>60 years	Total
Male	8	32	73	78	12	203
Female	10	34	65	74	22	205
Total	18	66	138	152	34	408
VUI NERAI	BLE GROUPS					

VULNERABLE GROUPS		
Pregnant Women	13	3.2%
Breastfeeding Mothers	29	7.1%
Persons with Physical Disabilities	10	2.5%
Persons with Mental Disabilities	5	1.2%
Single Female Headed Households	21	5.1%
Single Male Headed Households	5	1.2%
Older Persons	34	8.3%
Tota	l 117	28.7%

MOBILITY

 Place of Origin of Largest IDP Group
 BORNO
 JERE
 DUSUMAN

 Place of Origin of 2nd Largest IDP Group
 BORNO
 KONDUGA
 KAWURI

 Area of intended return for Largest IDP Group
 Place of origin

 Barriers to return home for Largest IDP Group
 House damaged/destroyed

Local leader/Community leader

SITE MANAGEMENT AGENCY	(SMA)

Main source for obtaining information

Type of SMA	None	Agency Name	NULL
SMA Contact Name	NULL	Phone Number	NULL

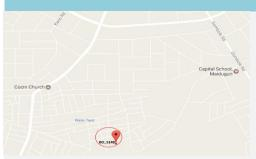
SIVIA CONTACT NAME	NOLL	Thoric Humbon	Tione Number				
SERVICES							
SHELTER							
% families living outside (no shelter)	None	Most needed NFIs			BI	Blankets/Mats	
% families living in emergency shelter	<25%	% HHs with mosquito ne	ets		None		
% families living in makeshift shelter	<75%	% HHs with access to s	afe cooking fac	ilities	None		
% families living indoors (solid walls)	<25%	% HHs with access to e	electricity		None		
HEALTH							
Location of health facilities/services	Off-site (<3 km)	Access to health facility/	/services	Yes			
Health facilities/services provider	INGO	Most prevalent health pr	roblems	Malaria			
WASH							
Location of site's main water source	On-site (<10 mn)	Total number functioning	g toilets		16		
Liters of water per person per day	10 - 15 ltr	Separate male/female to	Separate male/female toilets		Yes		
Main problems with drinking water	None	Separate male/female b	Separate male/female bathing areas		Yes		
FOOD							
Access to food	Yes, on site	Frequency of food distril	bution		Once a month		
Access to market	Yes	Supplementary feeding	for pregnant/lac	ctant mothers?	No		
Most common source for obtaining food	Cash	Supplementary feeding	for children?		No		
PROTECTION							
Security provided on-site	Yes	GBV referral mechanism	n in place		No		
Main security provider	Self organized	Number of women friend	dly spaces		0		
Most common type of security incident	None	Number of child friendly	spaces		0		
Most common type of GBV incident	None	Most reported problem i	Most reported problem in receiving support			None	
EDUCATION		LIVELIHOOD					
Location of nearest education facility	On-site	Number of families with	source of incor	me	20		
% children going to school	<50%	Access to income gener	Access to income generating activities Yes				
COMMUNICATION							

ABULAM Site Profile



Nigeria

Access to services



Site ID	BO_S148
Site Type	Collective Settlement/Centre
Site Classification	Spontaneous
Site Open Date	NULL
Admin 1	BORNO
Admin 2	MAIDUGURI M. C.
Admin 3	MAISANDARI
Latitude	11.791650
Longitude	13.151400

25	125	Round 18
Inuseholds (HH)	Individuals	31 August 2017

DEMOGR <i>A</i>	APHICS					
Age/Sex	<1 year	1-5 years	6-17 years	18-59 years	>60 years	Total
Male	6	10	15	15	4	50
Female	10	13	25	22	5	75
Total	16	23	40	37	9	125
VULNERA	BLE GROUPS					
Pregnant V	Vomen			10	8.0%	
D	: NA-41			00	00.00/	

VULNERABLE GROUPS		
Pregnant Women	10	8.0%
Breastfeeding Mothers	26	20.8%
Persons with Physical Disabilities	0	0.0%
Persons with Mental Disabilities	0	0.0%
Single Female Headed Households	3	2.4%
Single Male Headed Households	0	0.0%
Older Persons	9	7.2%
Tot	al 48	38.4%

Place of Origin of Largest IDP Group
Place of Origin of 2nd Largest IDP Group
Area of intended return for Largest IDP Group
Barriers to return home for Largest IDP Group

BORNO	KONDUGA	MASBA / DALWA WEST
NULL	NULL	NULL
Place of origin		

Lack of safety

Local leader/Community leader

	AGENCY	

Main source for obtaining information

Type of SMA	None	Agency Name	NULL
SMA Contact Name	NULL	Phone Number	NULL

SMA Contact Name	NULL	Phone Number	NULL			
SERVICES						
SHELTER						
% families living outside (no shelter)	None	Most needed NFIs		Mosquito nets		
% families living in emergency shelter	<25%	% HHs with mosquito nets		<		
% families living in makeshift shelter	>75%	% HHs with access to safe cooking fa	cilities	lities <50%		
% families living indoors (solid walls)	None	% HHs with access to electricity		None		
HEALTH						
Location of health facilities/services	On-site (<3 km)	Access to health facility/services	Yes			
Health facilities/services provider	INGO	Most prevalent health problems	Fever			
WASH						
Location of site's main water source	On-site (<10 mn)	Total number functioning toilets		4		
Liters of water per person per day	>15 ltr	Separate male/female toilets		No		
Main problems with drinking water	None	Separate male/female bathing areas	Separate male/female bathing areas			
FOOD						
Access to food	Yes, on site	Frequency of food distribution		Irregular		
Access to market	Yes	Supplementary feeding for pregnant/la	actant mothers?	No		
Most common source for obtaining food	Distribution	Supplementary feeding for children?		Yes		
PROTECTION						
Security provided on-site	Yes	GBV referral mechanism in place		Yes		
Main security provider	Self organized	Number of women friendly spaces		0		
Most common type of security incident	None	Number of child friendly spaces	Number of child friendly spaces			
Most common type of GBV incident	None	Most reported problem in receiving su	Most reported problem in receiving support		port None	
EDUCATION		LIVELIHOOD				
Location of nearest education facility	Off-site	Number of families with source of inco	Number of families with source of income			
% children going to school	<75%	Access to income generating activities	Access to income generating activities			
COMMUNICATION				·		





CUSTOM HOUSE



DTM



Site ID	BO_S151
Site Type	Collective Settlement/Centre
Site Classification	Spontaneous
Site Open Date	10-May-16
Admin 1	BORNO
Admin 2	JERE
Admin 3	DUSUMAN
Latitude	11.881710
Longitude	13.282390

1005 5871 Round 18 Households (HH) Individuals 31 August 2017

DEMOGRAPHICS							
Age/Sex	<1 year	1-5 years	6-17 years	18-59 years	>60 years	Total	
Male	124	565	1,001	1,008	157	2,855	
Female	152	577	1,027	1,067	193	3,016	
Total	276	1,142	2,028	2,075	350	5,871	
VIII NERA	VIII NERABI E GROUPS						

VULNERABLE GROUPS		
Pregnant Women	140	2.4%
Breastfeeding Mothers	330	5.6%
Persons with Physical Disabilities	30	0.5%
Persons with Mental Disabilities	20	0.3%
Single Female Headed Households	10	0.2%
Single Male Headed Households	0	0.0%
Older Persons	350	6.0%
Total	880	15.0%

MOBILITY

Place of Origin of Largest IDP Group
Place of Origin of 2nd Largest IDP Group
Area of intended return for Largest IDP Group
Barriers to return home for Largest IDP Group

BORNO MAFA MUJIGINE BORNO MAFA MA'AFA

Place of origin

House damaged/destroyed

	AGENCY (SM/	

Type of SMA	INGO	Agency Name	IOM
SMA Contact Name	IOM	Phone Number	7063898571

SERVICES						
SHELTER						
% families living outside (no shelter)	None	Most needed NFIs	Most needed NFIs		Kitchen sets	
% families living in emergency shelter	<75%	% HHs with mosquito nets		<75%		
% families living in makeshift shelter	None	% HHs with access to safe cooking fa	cilities	<25%		
% families living indoors (solid walls)	<50%	% HHs with access to electricity		None		
HEALTH						
Location of health facilities/services	On-site (<3 km)	Access to health facility/services	Yes			
Health facilities/services provider	INGO	Most prevalent health problems	Malaria			
WASH						
Location of site's main water source	On-site (<10 mn)	Total number functioning toilets	Total number functioning toilets			
Liters of water per person per day	10 - 15 ltr	Separate male/female toilets	Separate male/female toilets			
Main problems with drinking water	None	Separate male/female bathing areas	Separate male/female bathing areas			
FOOD						
Access to food	Yes, on site	Frequency of food distribution	Frequency of food distribution			
Access to market	Yes	Supplementary feeding for pregnant/la	Supplementary feeding for pregnant/lactant mothers?			
Most common source for obtaining food	Distribution	Supplementary feeding for children?	Supplementary feeding for children?			
PROTECTION						
Security provided on-site	Yes	GBV referral mechanism in place		No		
Main security provider	Military	Number of women friendly spaces		0		
Most common type of security incident	None	Number of child friendly spaces		0		
Most common type of GBV incident	None	Most reported problem in receiving su	Most reported problem in receiving support		None	
EDUCATION		LIVELIHOOD				
Location of nearest education facility	On-site	Number of families with source of inco	Number of families with source of income			
% children going to school	<75%	Access to income generating activities	S	Yes		
COMMUNICATION						
Main source for obtaining information	Local leader/Community leader	Main topic of information requested		1	Distribution	





GASARWA PRI SCHOOL

Site Profile

DTM



Site ID	BO_S152
Site Type	Collective Settlement/Centre
Site Classification	Spontaneous
Site Open Date	12-Feb-16
Admin 1	BORNO
Admin 2	NGANZAI
Admin 3	JIGALTA
Latitude	12.370790
Longitude	13.198390

332 1613 Round 18 Individuals 31 August 2017 Households (HH)

DEMOGRAPHICS						
Age/Sex	<1 year	1-5 years	6-17 years	18-59 years	>60 years	Total
Male	72	120	220	297	50	759
Female	57	138	264	348	47	854
Total	129	258	484	645	97	1,613

VULNERABLE GROUPS		
Pregnant Women	11	0.7%
Breastfeeding Mothers	169	10.5%
Persons with Physical Disabilities	9	0.6%
Persons with Mental Disabilities	2	0.1%
Single Female Headed Households	17	1.1%
Single Male Headed Households	5	0.3%
Older Persons	97	6.0%
То	tal 310	19.2%

MODILITI	
Place of Origin of Largest	

IDP Group Place of Origin of 2nd Largest IDP Group Area of intended return for Largest IDP Group Barriers to return home for Largest IDP Group

BORNO	MONGUNO	MONGUNO
BORNO	MONGUNO	WULO
Place of origin		

Lack of safety

AGEMENT	

Type of SMA	None	Agency Name	NULL
SMA Contact Name	NULL	Phone Number	NULL

SERVICES	,
SHELTER	

% families living outside (no shelter)	None	Most needed NFIs	Bucket/Jerry Can
% families living in emergency shelter	None	% HHs with mosquito nets	<75%
% families living in makeshift shelter	<75%	% HHs with access to safe cooking facilities	<50%
% families living indoors (solid walls)	<50%	% HHs with access to electricity	None

HEALTH

Location of health facilities/services	Off-site (<3 km)	Access to health facility/services	Yes
Health facilities/services provider	INGO	Most prevalent health problems	RTI

None

None

WASH

Location of site's main water source	Off-site (<10 mn)	Total number functioning toilets	0
Liters of water per person per day	10 - 15 ltr	Separate male/female toilets	No
Main problems with drinking water	None	Separate male/female bathing areas	No

FOOD

Access to food	Yes, on site	Frequency of food distribution	Irregular
Access to market	Yes	Supplementary feeding for pregnant/lactant mothers?	No
Most common source for obtaining food	0	Cumplementary feeding for children?	NI-

PROTECTION

FDUCATION		LIVELIHOOD		
Most common type of GBV incident	None	Most reported problem in receiving support	None	
Most common type of security incident	None	Number of child friendly spaces	0	
Main security provider	Self organized	Number of women friendly spaces	0	
Security provided on-site	Yes	GBV referral mechanism in place	No	

Number of families with source of income

Access to income generating activities

199

Yes

% children going to school COMMUNICATION

Location of nearest education facility

Main source for obtaining information	Local leader/Community leader	Main topic of information requested	Safety and Security





GASARWA CAMP

Site Profile

DTM



Site ID	BO_S153
Site Type	Collective Settlement/Centre
Site Classification	Spontaneous
Site Open Date	NULL
Admin 1	BORNO
Admin 2	NGANZAI
Admin 3	JIGALTA
Latitude	12.371360
Longitude	13.200670

652 3331 Round 18 Households (HH) Individuals 31 August 2017

DEMOGRA	APHICS					
Age/Sex	<1 year	1-5 years	6-17 years	18-59 years	>60 years	Total
Male	154	205	407	721	76	1,563
Female	103	232	439	881	113	1,768
Total	257	437	846	1,602	189	3,331

VULNERABLE GROUPS			
Pregnant Women		142	4.3%
Breastfeeding Mothers		284	8.5%
Persons with Physical Disabilities		7	0.2%
Persons with Mental Disabilities		5	0.2%
Single Female Headed Households		29	0.9%
Single Male Headed Households		5	0.2%
Older Persons		189	5.7%
T	otal	661	19.8%

М			

Place of Origin of Largest IDP Group Place of Origin of 2nd Largest IDP Group Area of intended return for Largest IDP Group Barriers to return home for Largest IDP Group

BORNO MONGUNO KUMALIA BORNO MONGUNO WULO Place of origin

Lack of safety

CITE I	MANIAC	CMCNT	ACEN	CY (SMA)

Type of SMA None Agency Name NULL NULL Phone Number NULL SMA Contact Name

J	드	к	٧	ц	9	٥	J

Location of health facilities/sorvices	Makila allaia	Access to health facility/convices	
HEALTH			
% families living indoors (solid walls)	None	% HHs with access to electricity	None
% families living in makeshift shelter	<75%	% HHs with access to safe cooking facilities	<50%
% families living in emergency shelter	<50%	% HHs with mosquito nets	<75%
% families living outside (no shelter)	None	Most needed NFIs	Blankets/Mats
*=:=:			

			•
Health facilities/services provider	NGO	Most prevalent health problems	Cough

None

None

Location of site's main water source	Off-site (<10 mn)	Total number functioning toilets	0
Liters of water per person per day	10 - 15 ltr	Separate male/female toilets	No
Main problems with drinking water	None	Separate male/female bathing areas	No

FOOD

Access to 1000	Yes, off site	Frequency or rood distribution	irregular
Access to market	Yes	Supplementary feeding for pregnant/lactant mothers?	No
Most common source for obtaining food	Cash	Supplementary feeding for children?	No

PROTECTION

EDUCATION		LIVELIHOOD			
Most common type of GBV incident	None	Most reported problem in receiving support		None	
Most common type of security incident	None	Number of child friendly spaces	0		
Main security provider	Self organized	Number of women friendly spaces	0		
Security provided on-site	Yes	GBV referral mechanism in place	No		

Number of families with source of income

Access to income generating activities

219

Yes

% children going to school COMMUNICATION

Location of nearest education facility

Main source for obtaining information	Local leader/Community leader	Main topic of information requested	Safety and Security





BURIMARI CAMP

Site Profile

DTM



Site ID	BO_S154
Site Type	Collective Settlement/Centre
Site Classification	Spontaneous
Site Open Date	11-Nov-16
Admin 1	BORNO
Admin 2	NGANZAI
Admin 3	JIGALTA
Latitude	12.341870
Longitude	13.181790

2811 616 Round 18 Households (HH) Individuals 31 August 2017

DEMOGRAPHICS						
Age/Sex	<1 year	1-5 years	6-17 years	18-59 years	>60 years	Total
Male	125	215	390	512	83	1,325
Female	103	235	455	612	81	1,486
Total	228	450	845	1.124	164	2.811

VULNERABLE GROUPS			
Pregnant Women		171	6.1%
Breastfeeding Mothers		255	9.1%
Persons with Physical Disabilities		5	0.2%
Persons with Mental Disabilities		9	0.3%
Single Female Headed Households		23	0.8%
Single Male Headed Households		9	0.3%
Older Persons		164	5.8%
T	otal	636	22.6%

MOBILITY

Place of Origin of Largest IDP Group Place of Origin of 2nd Largest IDP Group Area of intended return for Largest IDP Group Barriers to return home for Largest IDP Group

BORNO MONGUNO WULO BORNO NGANZAI ALARGE Place of origin

SITE MANAGEMENT AGENCY (SMA)

Type of SMA None Agency Name NULL SMA Contact Name NULL NULL Phone Number

Lack of safety

SERVICES						
SHELTER						
% families living outside (no shelter)	None	Most needed NFIs Kitchen sets				
% families living in emergency shelter	<50%	% HHs with mosquito nets <75%				
% families living in makeshift shelter	<50%	% HHs with access to safe cooking facilities <50%				
% families living indoors (solid walls)	<25%	% HHs with access to electricity None				
HEALTH						
Location of health facilities/services	None	Access to health facility/services No				
Health facilities/services provider	None	Most prevalent health problems Diarrhea				
WASH						
Location of site's main water source	On-site (<10 mn)	Total number functioning toilets 0				
Liters of water per person per day	10 - 15 ltr	Separate male/female toilets No				
Main problems with drinking water	None	Separate male/female bathing areas No				

EDUCATION		LIVELIHOOD			
Most common type of GBV incident	None	Most reported problem in receiving support	Most reported problem in receiving support Not enough assistance for all entitled		
Most common type of security incident	None	Number of child friendly spaces	0		
Main security provider	Self organized	Number of women friendly spaces	0		
Security provided on-site	Yes	GBV referral mechanism in place	No		
PROTECTION					
Most common source for obtaining food	Cultivated	Supplementary feeding for children?	No		
Access to market	Yes	Yes Supplementary feeding for pregnant/lactant mothers?			
Access to food	No	Frequency of food distribution	Never		
FOOD					
Main problems with drinking water	None	Separate male/female bathing areas	No		
Liters of water per person per day	10 - 15 ltr	Separate male/female toilets	No		
Location of site's main water source	On-site (<10 mn) I otal number functioning toilets		0		

ocation of nearest education facility	None	Number of familie

Lo ies with source of income 175 % children going to school Access to income generating activities Yes None

COMMUNICATION

Main source for obtaining information Local leader/Community leader Main topic of information requested Safety and Security

2.3%

0.0%

4.1%

18.7%

0

41

Nigeria



Site ID	BO_S155
Site Type	Camp
Site Classification	Spontaneous
Site Open Date	NULL
Admin 1	BORNO
Admin 2	MAIDUGURI M. C.
Admin 3	MAISANDARI
Latitude	11.132610
Longitude	13.792640

Barriers to return home for Largest IDP Group

51	219	Round 18
Households (HH)	Individuals	31 August 2017

DEMOGRAPHICS						
Age/Sex	<1 year	1-5 years	6-17 years	18-59 years	>60 years	Total
Male	2	29	16	45	3	95
Female	3	30	20	65	6	124
Total	5	59	36	110	9	219
VULNERABLE GROUPS						
Pregnant V	Vomen			3	1.4%	
Breastfeeding Mothers 24 11.0%						
Persons w	ith Physical Disa	abilities		0	0.0%	
Persons w	ith Mental Disah	ilities		0	0.0%	

Total

MOBILITY			
Place of Origin of Largest IDP Group	BORNO	KONDUGA	MASBA / DALWA WEST
Place of Origin of 2nd Largest IDP Group	NULL	NULL	NULL
Area of intended return for Largest IDP Group	Place of origin		

Lack of safety

Older Persons

SITE MANAGEMENT A	SITE MANAGEMENT AGENCY (SMA)						
Type of SMA	None	Agency Name	NULL				
SMA Contact Name	NULL	Phone Number	NULL				

Single Female Headed Households

Single Male Headed Households

SMA Contact Name	NULL Phone Number		NULL			
SERVICES						
SHELTER						
% families living outside (no shelter)	None	Most needed NFIs	Most needed NFIs		Blankets/Mats	
% families living in emergency shelter	>75%	% HHs with mosquito nets			<75%	
% families living in makeshift shelter	<25%	% HHs with access to safe cooking fa	cilities		<75%	
% families living indoors (solid walls)	None	% HHs with access to electricity			None	
HEALTH						
Location of health facilities/services	On-site (<3 km)	Access to health facility/services	Yes			
Health facilities/services provider	INGO	Most prevalent health problems	Cough			
WASH						
Location of site's main water source	Off-site (<10 mn)	Total number functioning toilets	Total number functioning toilets			
Liters of water per person per day	>15 ltr	Separate male/female toilets	Separate male/female toilets			
Main problems with drinking water	None	Separate male/female bathing areas	Separate male/female bathing areas			
FOOD						
Access to food	Yes, on site	Frequency of food distribution		Irregular		
Access to market	Yes	Supplementary feeding for pregnant/la	actant mothers?	No		
Most common source for obtaining food	Distribution	Supplementary feeding for children?		Yes		
PROTECTION						
Security provided on-site	Yes	GBV referral mechanism in place		Yes		
Main security provider	Self organized	Number of women friendly spaces		0		
Most common type of security incident	None	Number of child friendly spaces		0		
Most common type of GBV incident	None	Most reported problem in receiving su	Most reported problem in receiving support		assistance for a	all entitled
EDUCATION		LIVELIHOOD				
Location of nearest education facility	Off-site	Number of families with source of inco	ome	0		
% children going to school	>75%	Access to income generating activities	5	Yes		
COMMUNICATION						
Main source for obtaining information	Local leader/Community leader	Main topic of information requested		Distribution		





DALA STANDARD

Site Profile

How to contact aid providers

DTM



Site ID	BO_S157			
Site Type	Collective Settlement/Centr			
Site Classification	Spontaneous			
Site Open Date	1-Jan-15			
Admin 1	BORNO			
Admin 2	MAIDUGURI M. C.			
Admin 3	BOLORI II			
Latitude	11.880720			
Longitude	13.119060			

11 88 Round 18 Households (HH) Individuals 31 August 2017

DEMOGRAPHICS						
Age/Sex	<1 year	1-5 years	6-17 years	18-59 years	>60 years	Total
Male	5	5	14	12	4	40
Female	4	6	21	14	3	48
Total	9	11	35	26	7	88
WILL NED A DUE OR OUD C						

VULNERABLE GROUPS		
Pregnant Women	1	1.1%
Breastfeeding Mothers	6	6.8%
Persons with Physical Disabilities	1	1.1%
Persons with Mental Disabilities	1	1.1%
Single Female Headed Households	2	2.3%
Single Male Headed Households	0	0.0%
Older Persons	7	8.0%
To	tal 18	20.5%

Place of Origin of Largest IDP Group
Place of Origin of 2nd Largest IDP Group
Area of intended return for Largest IDP Group

Barriers to return home for Largest IDP Group

MOBILITY

COMMUNICATION

Main source for obtaining information

Friends, neighbors and family

BORNO GUZAMALA **GUDUMBALI EAST** BORNO BAMA SHEHURI / HAUSARI / MAIRI Place of origin Lack of safety

SITE MANAGEMENT AGENCY (SMA)						
Type of SMA	None	Agency Name	NULL			
SMA Contact Name	NULL	Phone Number	NULL			
SERVICES						

Type of SMA	None	Agency Name		NULL		
SMA Contact Name	NULL	Phone Number		NULL		
SERVICES						
SHELTER						
% families living outside (no shelter)	None	Most needed NFIs		В	ankets/Mats	
% families living in emergency shelter	None	% HHs with mosquito nets			>75%	
% families living in makeshift shelter	<25%	% HHs with access to safe cooking fa	cilities		None	
% families living indoors (solid walls)	>75%	% HHs with access to electricity			None	
HEALTH						
Location of health facilities/services	Off-site (>3 km)	Access to health facility/services	Yes			
Health facilities/services provider	Government	Most prevalent health problems	Cough			
WASH						
Location of site's main water source	Off-site (>10 mn)	Total number functioning toilets		1		
Liters of water per person per day	10 - 15 ltr	Separate male/female toilets		No		
Main problems with drinking water	None	Separate male/female bathing areas		No		
FOOD						
Access to food	Yes, on site	Frequency of food distribution		Irregular		
Access to market	Yes	Supplementary feeding for pregnant/la	actant mothers?	No		
Most common source for obtaining food	Cash	Supplementary feeding for children?		No		
PROTECTION						
Security provided on-site	Yes	GBV referral mechanism in place		Yes		
Main security provider	Military	Number of women friendly spaces		0		
Most common type of security incident	None	Number of child friendly spaces	Number of child friendly spaces			
Most common type of GBV incident	Domestic violence	Most reported problem in receiving su	Most reported problem in receiving support		re given huma	nitarian assistand
EDUCATION		LIVELIHOOD				
Location of nearest education facility	Off-site	Number of families with source of inco	ome	11		
% children going to school	<25%	Access to income generating activities	S	Yes		





MUSARI CAMP

Site Profile

DTM Nigeria



Site ID	BO_S159
Site Type	Collective Settlement/Centre
Site Classification	Spontaneous
Site Open Date	3-Aug-14
Admin 1	BORNO
Admin 2	JERE
Admin 3	DUSUMAN
Latitude	11.879570
Longitude	13.260280

231 1129 Round 18 Households (HH) Individuals 31 August 2017

DEMOGRAPHICS						
Age/Sex	<1 year	1-5 years	6-17 years	18-59 years	>60 years	Total
Male	25	90	113	250	32	510
Female	24	111	140	306	38	619
Total	49	201	253	556	70	1,129
VULNERABLE GROUPS						

VULNERABLE GROUPS			
Pregnant Women		30	2.7%
Breastfeeding Mothers		64	5.7%
Persons with Physical Disabilities		1	0.1%
Persons with Mental Disabilities		10	0.9%
Single Female Headed Households		20	1.8%
Single Male Headed Households		5	0.4%
Older Persons		70	6.2%
	Total	200	17.7%

MOBILITY

Place of Origin of Largest IDP Group
BORNO
BORNO
BORNO
DIKWA

Place of Origin of 2nd Largest IDP Group
BORNO
DIKWA

Place of intended return for Largest IDP Group
Barriers to return home for Largest IDP Group
House damaged/destroyed

				۰
CITE	MANIAC	ACEN	CY (SMA)	

Type of SMA	None	Agency Name	NULL
SMA Contact Name	NULL	Phone Number	NULL

SERVICES						
SHELTER						
% families living outside (no shelter)	None	Most needed NFIs	Most needed NFIs		Bucket/Jerry Can	
% families living in emergency shelter	<50%	% HHs with mosquito nets			<25%	
% families living in makeshift shelter	<75%	% HHs with access to safe cooking fa	cilities		<25%	
% families living indoors (solid walls)	None	% HHs with access to electricity			None	
HEALTH						
Location of health facilities/services	Off-site (<3 km)	Access to health facility/services	Yes			
Health facilities/services provider	INGO	Most prevalent health problems	Malaria			
WASH						
Location of site's main water source	On-site (<10 mn)	Total number functioning toilets	Total number functioning toilets			
Liters of water per person per day	5 - 10 ltr	Separate male/female toilets	Separate male/female toilets			
Main problems with drinking water	None	Separate male/female bathing areas	Separate male/female bathing areas			
FOOD						
Access to food	Yes, on site	Frequency of food distribution		Irregular		
Access to market	Yes	Supplementary feeding for pregnant/la	actant mothers?	Yes		
Most common source for obtaining food	Cash	Supplementary feeding for children?		Yes		
PROTECTION						
Security provided on-site	Yes	GBV referral mechanism in place		No		
Main security provider	Self organized	Number of women friendly spaces		0		
Most common type of security incident	None	Number of child friendly spaces		0		
Most common type of GBV incident	None	Most reported problem in receiving su	pport		None	
EDUCATION		LIVELIHOOD				
Location of nearest education facility	On-site	Number of families with source of inco	Number of families with source of income			
% children going to school	<50%	Access to income generating activities	Access to income generating activities			
COMMUNICATION						
Main source for obtaining information	Local leader/Community leader	Main topic of information requested		Distribution		



NRC CAMP





Site ID	BO_S160
Site Type	Camp
Site Classification	Spontaneous
Site Open Date	2-Dec-16
Admin 1	BORNO
Admin 2	KAGA
Admin 3	BENISHEIKH
Latitude	11.816430
Longitude	12.494040

569 2844 Round 18 Households (HH) Individuals 31 August 2017

DEMOGRAPHICS						
Age/Sex	<1 year	1-5 years	6-17 years	18-59 years	>60 years	Total
Male	105	190	645	313	50	1,303
Female	110	199	665	512	55	1,541
Total	215	389	1,310	825	105	2,844

VULNERABLE GROUPS			
Pregnant Women		61	2.1%
Breastfeeding Mothers		242	8.5%
Persons with Physical Disabilities		2	0.1%
Persons with Mental Disabilities		5	0.2%
Single Female Headed Households		21	0.7%
Single Male Headed Households		10	0.4%
Older Persons		105	3.7%
	Total	446	15.7%

MOBILITY

Place of Origin of Largest IDP Group
Place of Origin of 2nd Largest IDP Group
Area of intended return for Largest IDP Group
Barriers to return home for Largest IDP Group

BORNO KAGA BORGOZO
BORNO KAGA SHETTIMARI
Place of origin

Lack of safety

CITE	MANIAC	ACEN	CY (SMA	11

Type of SMA	None	Agency Name	NULL
SMA Contact Name	NULL	Phone Number	NULL

SERVICES SERVICES							
SHELTER							
% families living outside (no shelter)	None	Most needed NFIs Blankets/Mats					
% families living in emergency shelter	>75%	% HHs with mosquito nets <50%					
% families living in makeshift shelter	<25%	% HHs with access to safe cooking facilities >75%					
% families living indoors (solid walls)	None	% HHs with access to electricity None					
HEALTH							
Location of health facilities/services	Off-site (<3 km)	Access to health facility/services Yes					
Health facilities/services provider	INGO	Most prevalent health problems Fever					
WASH							
Location of site's main water source	On-site (<10 mn)	Total number functioning toilets 0					
Liters of water per person per day	>15 ltr	Separate male/female toilets No					
Main problems with drinking water	None	Separate male/female bathing areas No					
FOOD							
Access to food	Yes, on site	Frequency of food distribution Irregular					
Access to market	Yes	Supplementary feeding for pregnant/lactant mothers?					
Most common source for obtaining food	Cash	Supplementary feeding for children?					
PROTECTION							

Access to food	Yes, on site	Frequency of food distribution	Irregular		
Access to market	Yes	Supplementary feeding for pregnant/lactant mothers?	No		
Most common source for obtaining food	Cash	Supplementary feeding for children?	No		
PROTECTION					
Security provided on-site	Yes	GBV referral mechanism in place	Yes		
Main security provider	Self organized	Number of women friendly spaces	0		
Most common type of security incident	None	Number of child friendly spaces	0		
Most common type of GBV incident	None	Most reported problem in receiving support		None	
EDUCATION		LIVELIHOOD			
Location of nearest education facility	Off-site	Number of families with source of income	0		
% children going to school	<50%	Access to income generating activities	Yes		

^	_		81	-	ш	^	A	-	$\overline{}$	•
								TI		

Main source for obtaining information Local leader/Community leader Main topic of information requested Other relief assistance





LOW COST 2

Site Profile

DTM



Site ID	BO_S161
Site Type	Camp
Site Classification	Spontaneous
Site Open Date	20-Nov-16
Admin 1	BORNO
Admin 2	KAGA
Admin 3	BENISHEIKH
Latitude	11.800910
Longitude	12.494780

208 1042 Round 18 Households (HH) Individuals 31 August 2017

DEMOGRAPHICS							
Age/Sex	<1 year	1-5 years	6-17 years	18-59 years	>60 years	Total	
Male	41	95	152	210	11	509	
Female	45	100	158	215	15	533	
Total	86	195	310	425	26	1,042	

VULNERABLE GROUPS		
Pregnant Women	48	4.6%
Breastfeeding Mothers	92	8.8%
Persons with Physical Disabilities	0	0.0%
Persons with Mental Disabilities	0	0.0%
Single Female Headed Households	10	1.0%
Single Male Headed Households	5	0.5%
Older Persons	26	2.5%
Tot	al 181	17.4%

MORILITY			
Place of Origin of Largest IDP Group	BORNO	KAGA	NULL
Place of Origin of 2nd Largest IDP Group BORNO		KAGA	NULL
Area of intended return for Largest IDP Group	Place of origin		
Barriers to return home for Largest IDP Group	Lack of safety		

SITE MANAGEMEN	IT AGENCT (SMA)						
Type of SMA	N	None	Agency Name	NULL			
SMA Contact Name	N	NULL	Phone Number	NULL			
SERVICES SERVICES							
SHELTER	SHELTER						
% families living outside	e (no shelter)	None	Most needed NFIs	Blankets/Mats			
% families living in eme	ergency shelter	>75%	% HHs with mosquito nets	<50%			
% families living in mak	eshift shelter	<25%	% HHs with access to safe cooking	g facilities >75%			
% families living indoors	s (solid walls)	None	% HHs with access to electricity	None			

% families living outside (no shelter)	None	Most needed NFIs	Most needed NFIs		Blankets/Mats	
% families living in emergency shelter	>75%	% HHs with mosquito nets	% HHs with mosquito nets		<50%	
% families living in makeshift shelter	<25%	% HHs with access to safe cooking fa	% HHs with access to safe cooking facilities		>75%	
% families living indoors (solid walls)	None	% HHs with access to electricity		None		
HEALTH						
Location of health facilities/services	Off-site (<3 km)	Access to health facility/services	Yes			
Health facilities/services provider	INGO	Most prevalent health problems	Most prevalent health problems Fever			
WASH						
Location of site's main water source	On-site (<10 mn)	Total number functioning toilets	Total number functioning toilets			
Liters of water per person per day	>15 ltr	Separate male/female toilets	Separate male/female toilets			
Main problems with drinking water	None	Separate male/female bathing areas	Separate male/female bathing areas			
FOOD						
Access to food	Yes, on site	Frequency of food distribution	Frequency of food distribution			
Access to market	Yes	Supplementary feeding for pregnant/la	ctant mothers?	No		
Most common source for obtaining food	Cash	Supplementary feeding for children?		No		
PROTECTION						
Security provided on-site	Yes	GBV referral mechanism in place		Yes		
Main security provider	Self organized	Number of women friendly spaces		0		
Most common type of security incident	None	Number of child friendly spaces		0		
Most common type of GBV incident	None	Most reported problem in receiving su	pport		None	
EDUCATION		LIVELIHOOD				
Location of nearest education facility	Off-site	Number of families with source of inco	me	0		
% children going to school	<75%	Access to income generating activities	Access to income generating activities			

% children going to school	<75%	Access to income generating activities	Yes
COMMUNICATION			
Main source for obtaining information	Local leader/Community leader	Main topic of information requested	Other relief assistance





AISHA BUHARI CAMP

Site Profile

DTM

Nigeria



BO_S162
Camp
Spontaneous
10-Dec-16
BORNO
KAGA
BENISHEIKH
11.812530
12.499440

588 2938 Round 18 Households (HH) Individuals 31 August 2017

DEMOGRAPHICS						
Age/Sex	<1 year	1-5 years	6-17 years	18-59 years	>60 years	Total
Male	62	217	600	544	22	1,445
Female	63	225	610	568	27	1,493
Total	125	442	1,210	1,112	49	2,938

VULNERABLE GROUPS			
Pregnant Women		45	1.5%
Breastfeeding Mothers		210	7.1%
Persons with Physical Disabilities		2	0.1%
Persons with Mental Disabilities		5	0.2%
Single Female Headed Households		21	0.7%
Single Male Headed Households		10	0.3%
Older Persons		49	1.7%
To	otal	342	11.6%

MOBILITY			
Place of Origin of Largest IDP Group	BORNO	KAGA	NULL
Place of Origin of 2nd Largest IDP Group	BORNO	KAGA	BORGOZO
Area of intended return for Largest IDP Group	Place of origin		

Barriers to return home for Largest IDP Group

Lack of safety

SITE MANAGEMENT AGENCY (SMA)

Type of SMA	None	Agency Name		NULL	
SMA Contact Name	NULL	Phone Number		NULL	
SERVICES					
SHELTER					
% families living outside (no shelter)	None	Most needed NFIs		M	osquito nets
% families living in emergency shelter	>75%	% HHs with mosquito nets			<25%
% families living in makeshift shelter	<25%	% HHs with access to safe cooking fac	cilities		<75%
% families living indoors (solid walls)	None	% HHs with access to electricity			None
HEALTH					
Location of health facilities/services	On-site (<3 km)	Access to health facility/services	Yes		
Health facilities/services provider	INGO	Most prevalent health problems	Malaria		
WASH					
Location of site's main water source	Off-site (>10 mn)	Total number functioning toilets		0	
Liters of water per person per day	>15 ltr	Separate male/female toilets	Separate male/female toilets		
Main problems with drinking water	None	Separate male/female bathing areas		No	
FOOD					
Access to food	Yes, on site	Frequency of food distribution		Irregular	
Access to market	Yes	Supplementary feeding for pregnant/la	ctant mothers?	No	
Most common source for obtaining food	Cash	Supplementary feeding for children?		No	
PROTECTION					
Security provided on-site	Yes	GBV referral mechanism in place		Yes	
Main security provider	Self organized	Number of women friendly spaces		0	
Most common type of security incident	None	Number of child friendly spaces		0	
Most common type of GBV incident	None	Most reported problem in receiving sup	pport	Not enough a	assistance for all entitled
EDUCATION		LIVELIHOOD			
Location of nearest education facility	On-site	Number of families with source of inco	Number of families with source of income		
% children going to school	<75%	Access to income generating activities	Access to income generating activities		
COMMUNICATION					
Main source for obtaining information	Friends, neighbors and family	Main topic of information requested		Situation	n in areas of origin





ALHAJI MUSTAPHA BABAGANA HOUSE

Site Profile

DTM

Nigeria



BO_S163
Collective Settlement/Centre
Spontaneous
2-May-14
BORNO
JERE
MASHAMARI
11.856640
13.194270

 43
 295
 Round 18

 Households (HH)
 Individuals
 31 August 2017

DEMOGRAPHICS							
Age/Sex	<1 year	1-5 years	6-17 years	18-59 years	>60 years	Total	
Male	9	32	49	25	14	129	
Female	10	37	53	51	15	166	
Total	19	69	102	76	29	295	
VULNERABLE GROUPS							
Pregnant Women 12 4.1%							

VULNERABLE GROUPS		
Pregnant Women	12	2 4.1%
Breastfeeding Mothers	2.	7.1%
Persons with Physical Disabilities	0	0.0%
Persons with Mental Disabilities	1	0.3%
Single Female Headed Households	7	2.4%
Single Male Headed Households	7	2.4%
Older Persons	29	9.8%
	Total 7	7 26.1%

M			

Place of Origin of Largest IDP Group
Place of Origin of 2nd Largest IDP Group
Area of intended return for Largest IDP Group
Barriers to return home for Largest IDP Group

BORNO	KONDUGA	KELUMIRI / NGALBI AMARI / YALE
BORNO	DIKWA	DIKWA
Place of origin		
Lack of safety		

		CY (SMA)

 Type of SMA
 None
 Agency Name
 NULL

 SMA Contact Name
 NULL
 Phone Number
 NULL

SERVICES						
SHELTER						
% families living outside (no shelter)	None	Most needed NFIs			Kitchen sets	
% families living in emergency shelter	None	% HHs with mosquito nets			None	
% families living in makeshift shelter	<50%	% HHs with access to safe cooking fa	cilities		<25%	
% families living indoors (solid walls)	<75%	% HHs with access to electricity			None	
HEALTH						
Location of health facilities/services	Off-site (<3 km)	Access to health facility/services	Yes			
Health facilities/services provider	Government	Most prevalent health problems	Malaria			
WASH						
Location of site's main water source	Off-site (<10 mn)	Total number functioning toilets		12		
Liters of water per person per day	10 - 15 ltr	Separate male/female toilets	Separate male/female toilets			
Main problems with drinking water	None	Separate male/female bathing areas	Separate male/female bathing areas			
FOOD						
Access to food	Yes, off site	Frequency of food distribution		Irregular		
Access to market	Yes	Supplementary feeding for pregnant/la	actant mothers?	No		
Most common source for obtaining food	Cash	Supplementary feeding for children?		No		
PROTECTION						
Security provided on-site	No	GBV referral mechanism in place	GBV referral mechanism in place			
Main security provider	None	Number of women friendly spaces	Number of women friendly spaces			
Most common type of security incident	None	Number of child friendly spaces		0		
Most common type of GBV incident	None	Most reported problem in receiving su	ipport		None	
EDUCATION		LIVELIHOOD				

Number of families with source of income

Access to income generating activities

10

Yes

COMMUNICATION

% children going to school

Location of nearest education facility

Main source for obtaining information Local leader/Community leader Main topic of information requested Distribution

Off-site

<50%

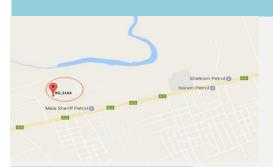




BAKURA AHMED HOUSE

Site Profile

DTM



Site ID	BO_S164
Site Type	Collective Settlement/Centre
Site Classification	Spontaneous
Site Open Date	10-Feb-16
Admin 1	BORNO
Admin 2	JERE
Admin 3	MASHAMARI
Latitude	11.851776
Longitude	13.195390

6 40 Round 18 Households (HH) Individuals 31 August 2017

DEMOGRAPHICS						
Age/Sex	<1 year	1-5 years	6-17 years	18-59 years	>60 years	Total
Male	0	5	6	4	0	15
Female	1	6	9	6	3	25
Total	1	11	15	10	3	40

DIKWA

Situation in areas of origin

VULNERABLE GROUPS		
Pregnant Women	1	2.5%
Breastfeeding Mothers	2	5.0%
Persons with Physical Disabilities	2	5.0%
Persons with Mental Disabilities	0	0.0%
Single Female Headed Households	2	5.0%
Single Male Headed Households	0	0.0%
Older Persons	3	7.5%
Т	otal 10	25.0%

MOBILITY

BORNO DIKWA Place of Origin of Largest IDP Group BORNO MARTE ALLA LAWANTI Place of Origin of 2nd Largest IDP Group Place of origin Area of intended return for Largest IDP Group House damaged/destroyed Barriers to return home for Largest IDP Group

Friends, neighbors and family

SITE MANAGEMENT AGENCY ((SMA)	١
OITE MANAGEMENT AGENCY	CITIE	/

Main source for obtaining information

Type of SMA	Individual/Private	Agency Name	N/A
SMA Contact Name	N/A	Phone Number	NULL

SIVIA CONTact Name	N/A	r none namber	Flione Number		NOLL		
SERVICES							
SHELTER							
% families living outside (no shelter)	None	Most needed NFIs		ŀ	Kitchen sets		
% families living in emergency shelter	None	% HHs with mosquito nets			<25%		
% families living in makeshift shelter	None	% HHs with access to safe cooking f	acilities		<25%		
% families living indoors (solid walls)	>75%	% HHs with access to electricity			None		
HEALTH							
Location of health facilities/services	On-site (>3 km)	Access to health facility/services	Yes				
Health facilities/services provider	INGO	Most prevalent health problems	Malaria				
WASH							
Location of site's main water source	Off-site (<10 mn)	Total number functioning toilets		2			
Liters of water per person per day	5 - 10 ltr	Separate male/female toilets		No			
Main problems with drinking water	None	Separate male/female bathing areas	Separate male/female bathing areas				
FOOD							
Access to food	Yes, off site	Frequency of food distribution	Frequency of food distribution				
Access to market	Yes	Supplementary feeding for pregnant/	lactant mothers?	No			
Most common source for obtaining food	Cash	Supplementary feeding for children?		No			
PROTECTION							
Security provided on-site	Yes	GBV referral mechanism in place		No			
Main security provider	Local Authorities	Number of women friendly spaces		0			
Most common type of security incident	None	Number of child friendly spaces	Number of child friendly spaces				
Most common type of GBV incident	None	Most reported problem in receiving s	Most reported problem in receiving support		None		
EDUCATION		LIVELIHOOD					
Location of nearest education facility	Off-site	Number of families with source of inc	come	2			
% children going to school	<50%	Access to income generating activities	Access to income generating activities Yes				
COMMUNICATION							





ALHAJI ADAMS HOUSE

Site Profile

DTM



Site ID	BO_S165
Site Type	Collective Settlement/Centre
Site Classification	Spontaneous
Site Open Date	12-Dec-15
Admin 1	BORNO
Admin 2	JERE
Admin 3	MASHAMARI
Latitude	11.844940
Longitude	13.186260

11 71 Round 18 Households (HH) Individuals 31 August 2017

DEMOGRA	APHICS					
Age/Sex	<1 year	1-5 years	6-17 years	18-59 years	>60 years	Total
Male	3	5	12	10	2	32
Female	2	7	15	13	2	39
Total	5	12	27	23	4	71
VULNERA	BLE GROUPS					
Pregnant V	Vomen			1	1.4%	

VULNERABLE GROUPS		
Pregnant Women	1	1.4%
Breastfeeding Mothers	8	11.3%
Persons with Physical Disabilities	2	2.8%
Persons with Mental Disabilities	1	1.4%
Single Female Headed Households	2	2.8%
Single Male Headed Households	0	0.0%
Older Persons	4	5.6%
Т	otal 18	25.4%

MOBILITY

Place of Origin of Largest IDP Group
Place of Origin of 2nd Largest IDP Group
Area of intended return for Largest IDP Group
Barriers to return home for Largest IDP Group

BORNO MAFA LOSKURI
BORNO MAFA TAMSU NGAMDUA
Place of origin

Lack of safety

OUTE MAN	LAGENENIT	A OFNOV	(OBLA)
SILE MAN	VAGEMENT	AGENCY	(SMA)

Type of SMA	None	Agency Name	NULL
SMA Contact Name	NULL	Phone Number	NULL

SERVICE	3
SHELTER	

% families living indoors (solid walls)	None	% HHs with access to electricity	<25%
% families living in makeshift shelter	>75%	% HHs with access to safe cooking facilities	<25%
% families living in emergency shelter	None	% HHs with mosquito nets	None
% families living outside (no shelter)	None	Most needed NFIs	Mosquito nets

.....

Location of health facilities/services	Off-site (<3 km)	Access to health facility/services	Yes
Health facilities/services provider	Government	Most prevalent health problems	Malaria

Off-site

<25%

NASH

Location of site's main water source	On-site (<10 mn)	Total number functioning toilets	1
Liters of water per person per day	5 - 10 ltr	Separate male/female toilets	No
Main problems with drinking water	None	Separate male/female bathing areas	No

FOOD

Access to food	Yes, on site	Frequency of food distribution	Irregular
Access to market	Yes	Supplementary feeding for pregnant/lactant mothers?	No
Most common source for obtaining food	Cash	Supplementary feeding for children?	No

PROTECTION

EDUCATION		LIVELIHOOD		
Most common type of GBV incident	None	Most reported problem in receiving support		None
Most common type of security incident	None	Number of child friendly spaces	0	
Main security provider	None	Number of women friendly spaces	0	
Security provided on-site	No	GBV referral mechanism in place	No	

Number of families with source of income

Access to income generating activities

8

Yes

COMMUNICATION

% children going to school

Location of nearest education facility

Main source for obtaining information	Local leader/Community leader	Main topic of information requested	Distribution





BAMODU HOUSE

Site Profile

DTM



	B0_5166	Sandas Pharmacy 🛈	
	18072166	M.M Ali Oil O Oando Station O	
		(5)	
	Juci Pharmacy ①		
Kashim II	rahim Rd		
eal Impact Pharmacy (1)			
eal Impact Pharmacy (1) Rossishim Brahim Rd			
enim ibrain		Dikwa Low Cost	0
Mammy Market			

Site ID	BO_S166
Site Type	Collective Settlement/Centre
Site Classification	Spontaneous
Site Open Date	15-Dec-15
Admin 1	BORNO
Admin 2	JERE
Admin 3	MASHAMARI
Latitude	11.852580
Longitude	13.181140

21	131	Round 18
Anuseholds (HH)	Individuals	31 August 201

DEMOGRA	APHICS					
Age/Sex	<1 year	1-5 years	6-17 years	18-59 years	>60 years	Total
Male	4	16	23	12	3	58
Female	4	18	24	23	4	73
Total	8	34	47	35	7	131
VULNERA	BLE GROUPS					

VULNERABLE GROUPS		
Pregnant Women	4	3.1%
Breastfeeding Mothers	12	9.2%
Persons with Physical Disabilities	0	0.0%
Persons with Mental Disabilities	0	0.0%
Single Female Headed Households	7	5.3%
Single Male Headed Households	0	0.0%
Older Persons	7	5.3%
Total	30	22.9%

MOBILITY

Place of Origin of Largest IDP Group Place of Origin of 2nd Largest IDP Group Area of intended return for Largest IDP Group Barriers to return home for Largest IDP Group

BORNO MARTE KULLI NULL NULL NULL Place of origin

SITE MANAGEMENT AGENCY (SMA)

Type of SMA Individual/Private Agency Name N/A SMA Contact Name N/A Phone Number N/A

כ	_	ĸ	V١	U	_	3

SHELTER			
% families living outside (no shelter)	None	Most needed NFIs	Kitchen sets
% families living in emergency shelter	<25%	% HHs with mosquito nets	<25%
% families living in makeshift shelter	>75%	% HHs with access to safe cooking facilities	<25%
% families living indoors (solid walls)	None	% HHs with access to electricity	None
HEALTH			
Location of health facilities/services	Off-site (<3 km)	Access to health facility/services Yes	

Health facilities/services provider Most prevalent health problems Government Malaria WASH

Location of site's main water source Total number functioning toilets Off-site (<10 mn) 2 Liters of water per person per day 5 - 10 ltr Separate male/female toilets No Main problems with drinking water Separate male/female bathing areas None No

Lack of safety

FOOD

Frequency of food distribution Access to food Yes, off site Irregular Access to market Yes Supplementary feeding for pregnant/lactant mothers? No Most common source for obtaining food Supplementary feeding for children? Cash No

PROTECTION

Security provided on-site GBV referral mechanism in place Yes Nο Main security provider Self organized Number of women friendly spaces 0 Number of child friendly spaces Most common type of security incident None Most reported problem in receiving support Most common type of GBV incident None None LIVELIHOOD

EDUCATION

Location of nearest education facility Number of families with source of income Off-site 10 % children going to school <50% Access to income generating activities Yes

COMMUNICATION

Main source for obtaining information Local leader/Community leader Main topic of information requested Distribution





RED-BRICKS (IDP) CAMP

Site Profile

Not enough assistance for all entitled

DTM

Nigeria



Site ID	BO_S167
Site Type	Camp
Site Classification	Spontaneous
Site Open Date	21-Jan-16
Admin 1	BORNO
Admin 2	CHIBOK
Admin 3	CHIBOK GARU
Latitude	10.878080
Longitude	12.859620

 53
 280
 Round 18

 Households (HH)
 Individuals
 31 August 2017

DEMOGR/	APHICS					
Age/Sex	<1 year	1-5 years	6-17 years	18-59 years	>60 years	Total
Male	4	25	49	59	2	139
Female	8	27	39	65	2	141
Total	12	52	88	124	4	280

WILLIAM DE CONCURS			
VULNERABLE GROUPS			
Pregnant Women		10	3.6%
Breastfeeding Mothers		14	5.0%
Persons with Physical Disabilities		1	0.4%
Persons with Mental Disabilities		0	0.0%
Single Female Headed Households		3	1.1%
Single Male Headed Households		0	0.0%
Older Persons		4	1.4%
	Total	32	11.4%

M			

Place of Origin of Largest IDP Group
Place of Origin of 2nd Largest IDP Group
Area of intended return for Largest IDP Group
Barriers to return home for Largest IDP Group

BORNO DAMBOA KAFA / MAFI BORNO CHIBOK KUBURMBULA

Most reported problem in receiving support

Place of origin

Accessibility

SITE MANAGEMENT AGENCY (SMA	١
SITE MANAGEMENT AGENCY		,

 Type of SMA
 INGO
 Agency Name
 OXFAM

 SMA Contact Name
 OXFAM
 Phone Number
 NULL

SERVICES
SHELTER

% families living outside (no shelter)	None	Most needed NFIs	Blankets/Mats
% families living in emergency shelter	None	% HHs with mosquito nets	>75%
% families living in makeshift shelter	None	% HHs with access to safe cooking facilities	<75%
% families living indoors (solid walls)	>75%	% HHs with access to electricity	None

HEALTH

Location of health facilities/services On-site (<3 km) Access to health facility/services Yes

Health facilities/services provider Government Most prevalent health problems Malaria

None

WASH

 Location of site's main water source
 On-site (<10 mn)</td>
 Total number functioning toilets
 0

 Liters of water per person per day
 5 - 10 ltr
 Separate male/female toilets
 No

 Main problems with drinking water
 Taste
 Separate male/female bathing areas
 No

FOOD

Access to food Yes, off site Frequency of food distribution Irregular

Access to market No Supplementary feeding for pregnant/lactant mothers? Yes

Most common source for obtaining food Cash Supplementary feeding for children? Yes

PROTECTION

 Security provided on-site
 Yes
 GBV referral mechanism in place
 Yes

 Main security provider
 Military
 Number of women friendly spaces
 0

 Most common type of security incident
 None
 Number of child friendly spaces
 0

EDUCATION

Location of nearest education facility

On-site

Number of families with source of income

44

% children going to school

Access to income generating activities

Yes

COMMUNICATION

Most common type of GBV incident

Main source for obtaining information Friends, neighbors and family Main topic of information requested Shelter

LIVELIHOOD





MUNA MOFORO

Site Profile

DTM



Site ID	BO_S168
Site Type	Collective Settlement/Centre
Site Classification	Spontaneous
Site Open Date	20-Jan-16
Admin 1	BORNO
Admin 2	JERE
Admin 3	DUSUMAN
Latitude	11.866880
Longitude	13.245500

388 2455 Round 18 31 August 2017 Households (HH) Individuals

DEMOGRAPHICS							
Age/Sex	<1 year	1-5 years	6-17 years	18-59 years	>60 years	Total	
Male	46	227	428	387	40	1,128	
Female	81	256	478	464	48	1,327	
Total	127	483	906	851	88	2,455	

VULNERABLE GROUPS			
Pregnant Women		57	2.3%
Breastfeeding Mothers		155	6.3%
Persons with Physical Disabilities		2	0.1%
Persons with Mental Disabilities		3	0.1%
Single Female Headed Households		66	2.7%
Single Male Headed Households		12	0.5%
Older Persons		88	3.6%
	Total	383	15.6%

		IT۱	

Place of Origin of Largest IDP Group Place of Origin of 2nd Largest IDP Group Area of intended return for Largest IDP Group Barriers to return home for Largest IDP Group BORNO MARTE ALLA LAWANTI BORNO MARTE ALLA LAWANTI

Place of origin

Lack of safety

AGEMENT	

Type of SMA None Agency Name NULL SMA Contact Name NULL Phone Number NULL

3I	-17	VIC	,E3
SH	IFL	TF	R

% families living indoors (solid walls)	None	% HHs with access to electricity	None
% families living in makeshift shelter	<50%	% HHs with access to safe cooking facilities	None
% families living in emergency shelter	<75%	% HHs with mosquito nets	<75%
% families living outside (no shelter)	None	Most needed NFIs	Blankets/Mats

HEALTH

Location of health facilities/services On-site (<3 km) Access to health facility/services Yes Health facilities/services provider NGO Most prevalent health problems Malaria

WASH

Location of site's main water source Total number functioning toilets On-site (<10 mn) 4 Liters of water per person per day 5 - 10 ltr Separate male/female toilets No Main problems with drinking water Separate male/female bathing areas Taste No

FOOD

Frequency of food distribution Access to food Yes, on site Irregular Access to market Yes Supplementary feeding for pregnant/lactant mothers? Yes Most common source for obtaining food Supplementary feeding for children? Cash Yes

PROTECTION

Security provided on-site GBV referral mechanism in place Yes No Main security provider Self organized Number of women friendly spaces 0 Number of child friendly spaces Most common type of security incident None Most reported problem in receiving support Most common type of GBV incident None None **EDUCATION** LIVELIHOOD

Location of nearest education facility Off-site Number of families with source of income 200 % children going to school <25% Access to income generating activities Yes

COMMUNICATION

Main source for obtaining information Friends, neighbors and family Main topic of information requested Distribution





BAGA PRIMARY SCHOOL

Site Profile

DTM

Nigeria



Site ID	BO_S169
Site Type	Camp
Site Classification	Spontaneous
Site Open Date	25-Dec-15
Admin 1	BORNO
Admin 2	KUKAWA
Admin 3	BAGA
Latitude	13.094630
Longitude	13.820430

181 998 Round 18 Households (HH) Individuals 31 August 2017

DEMOGRAPHICS						
Age/Sex	<1 year	1-5 years	6-17 years	18-59 years	>60 years	Total
Male	20	62	157	203	26	468
Female	22	87	172	215	34	530
Total	42	149	329	418	60	998

VULNERABLE GROUPS			
Pregnant Women		26	2.6%
Breastfeeding Mothers		39	3.9%
Persons with Physical Disabilities		2	0.2%
Persons with Mental Disabilities		3	0.3%
Single Female Headed Households		22	2.2%
Single Male Headed Households		7	0.7%
Older Persons		60	6.0%
Т	otal	159	15.9%

М			

Place of Origin of Largest IDP Group
Place of Origin of 2nd Largest IDP Group
Area of intended return for Largest IDP Group
Barriers to return home for Largest IDP Group

BORNO	KUKAWA	NULL
BORNO	KUKAWA	NULL
Place of origin		

Accessibility

CITI	- 144 A B	IACEMI	ENT AG	CMMS

Type of SMA	None	Agency Name	NULL
SMA Contact Name	NI II I	Phone Number	NI II I

כ	_	ĸ	V١	U	_	3

0.1=1.1.			
% families living outside (no shelter)	None	Most needed NFIs	Mosquito nets
% families living in emergency shelter	None	% HHs with mosquito nets	None
% families living in makeshift shelter	<25%	% HHs with access to safe cooking facilities	<25%
% families living indoors (solid walls)	>75%	% HHs with access to electricity	>75%

HEALTH

Location of health facilities/services	Off-site (<3 km)	Access to health facility/services	Yes
Health facilities/services provider	NGO	Most prevalent health problems	Malaria

On-site

<25%

WASH

Location of site's main water source	On-site (<10 mn)	Total number functioning toilets	0
Liters of water per person per day	<5 ltr	Separate male/female toilets	No
Main problems with drinking water	Taste	Separate male/female bathing areas	No

FOOD

Access to food	Yes, on site	Frequency of food distribution	Everyday
Access to market	Yes	Supplementary feeding for pregnant/lactant mothers?	No
Most samman source for obtaining food	01	Cumplementary feeding for shildren?	

PROTECTION

EDUCATION		LIVELIHOOD		
Most common type of GBV incident	None	Most reported problem in receiving support		None
Most common type of security incident	None	Number of child friendly spaces	0	
Main security provider	Military	Number of women friendly spaces	0	
Security provided on-site	Yes	GBV referral mechanism in place	No	

Number of families with source of income

Access to income generating activities

0

Yes

% children going to school

Location of nearest education facility

COMMUNICATION			
Main source for obtaining information	Military official	Main topic of information requested	Distribution





QUARTERS CAMP

Site Profile

Other relief assistance

DTM



Site ID	BO_S170
Site Type	Camp
Site Classification	Spontaneous
Site Open Date	25-Dec-16
Admin 1	BORNO
Admin 2	KUKAWA
Admin 3	KAUWA
Latitude	12.940123
Longitude	13.674508

 21
 105
 Round 18

 Households (HH)
 Individuals
 31 August 2017

DEMOGRAPHICS						
Age/Sex	<1 year	1-5 years	6-17 years	18-59 years	>60 years	Total
Male	3	8	15	20	2	48
Female	4	10	23	18	2	57
Total	7	18	38	38	4	105

VULNERABLE GROUPS		
Pregnant Women	5	4.8%
Breastfeeding Mothers	7	6.7%
Persons with Physical Disabilities	0	0.0%
Persons with Mental Disabilities	1	1.0%
Single Female Headed Households	0	0.0%
Single Male Headed Households	0	0.0%
Older Persons	4	3.8%
To	tal 17	16.2%

Place of Origin of Largest IDP Group
Place of Origin of 2nd Largest IDP Group
Area of intended return for Largest IDP Group
Barriers to return home for Largest IDP Group

MOBILITY

BORNO KUKAWA NULL
BORNO KUKAWA NULL
Place of origin

Accessibility

Friends, neighbors and family

		CY (SMA)

Main source for obtaining information

Type of SMA	None	Agency Name	NULL
SMA Contact Name	NULL	Phone Number	NULL

SMA Contact Name	NULL	Phone Number	NULL			
SERVICES						
SHELTER						
% families living outside (no shelter)	None	Most needed NFIs		Kitchen sets		
% families living in emergency shelter	<75%	% HHs with mosquito nets			<25%	
% families living in makeshift shelter	None	% HHs with access to safe cooking fa	cilities		<25%	
% families living indoors (solid walls)	<50%	% HHs with access to electricity			None	
HEALTH						
Location of health facilities/services	None	Access to health facility/services	No			
Health facilities/services provider	None	Most prevalent health problems	Fever			
WASH						
Location of site's main water source	Off-site (<10 mn)	Total number functioning toilets		0		
Liters of water per person per day	>15 ltr	Separate male/female toilets	Separate male/female toilets			
Main problems with drinking water	None	Separate male/female bathing areas	Separate male/female bathing areas			
FOOD						
Access to food	Yes, on site	Frequency of food distribution		Irregular		
Access to market	Yes	Supplementary feeding for pregnant/la	ctant mothers?	No		
Most common source for obtaining food	Cash	Supplementary feeding for children?		No		
PROTECTION						
Security provided on-site	Yes	GBV referral mechanism in place		No		
Main security provider	Self organized	Number of women friendly spaces		0		
Most common type of security incident	None	Number of child friendly spaces	Number of child friendly spaces			
Most common type of GBV incident	None	Most reported problem in receiving su	Most reported problem in receiving support		None	
EDUCATION		LIVELIHOOD				
Location of nearest education facility	None	Number of families with source of inco	Number of families with source of income			
% children going to school	None	Access to income generating activities	Access to income generating activities			
COMMUNICATION				Yes		





JUNIOR PRIMARY SCHOOL

Site Profile

Other relief assistance

DTM



Site ID	BO_S171
Site Type	Camp
Site Classification	Spontaneous
Site Open Date	25-Dec-15
Admin 1	BORNO
Admin 2	KUKAWA
Admin 3	KAUWA
Latitude	12.925030
Longitude	13.566680

16 75 Round 18 Households (HH) Individuals 31 August 2017

DEMOGRAPHICS					
<1 year	1-5 years	6-17 years	18-59 years	>60 years	Total
2	6	9	17	1	35
3	10	15	10	2	40
5	16	24	27	3	75
		<1 year 1-5 years 2 6 3 10	<1 year	<1 year 1-5 years 6-17 years 18-59 years 2 6 9 17 3 10 15 10	<1 year 1-5 years 6-17 years 18-59 years >60 years 2 6 9 17 1 3 10 15 10 2

VULNERABLE GROUPS		
Pregnant Women	3	4.0%
Breastfeeding Mothers	7	9.3%
Persons with Physical Disabilities	1	1.3%
Persons with Mental Disabilities	2	2.7%
Single Female Headed Households	0	0.0%
Single Male Headed Households	0	0.0%
Older Persons	3	4.0%
Т	otal 16	21.3%

10		

Place of Origin of Largest IDP Group
Place of Origin of 2nd Largest IDP Group
Area of intended return for Largest IDP Group
Barriers to return home for Largest IDP Group

BORNO KUKAWA BUNDUR
BORNO KUKAWA NULL
Place of origin
Accessibility

SITE MANAGEMENT AGENCY (SMA)

Main source for obtaining information

 Type of SMA
 None
 Agency Name
 NULL

 SMA Contact Name
 NULL
 Phone Number
 NULL

10 22			
None	Most needed NFIs Kitchen sets		
None	% HHs with mosquito nets		
<50%	% HHs with access to safe cooking facilities <25%		
<75%	% HHs with access to electricity None		
None	Access to health facility/services No		
None	Most prevalent health problems Fever		
Off-site (>10 mn)	Total number functioning toilets 0		
>15 ltr	Separate male/female toilets No		
None	Separate male/female bathing areas		
Yes, on site	Frequency of food distribution Irregular		
Yes	Supplementary feeding for pregnant/lactant mothers?		
Cash	Supplementary feeding for children?		
Yes	GBV referral mechanism in place No		
Self organized	Number of women friendly spaces 0		
None	Number of child friendly spaces 0		
None	Most reported problem in receiving support		
	LIVELIHOOD		
On-site	Number of families with source of income 0		
	Access to income generating activities Yes		
	None <50% <75% None None Off-site (>10 mn) >15 ltr None Yes, on site Yes Cash Yes Self organized None None		

Main topic of information requested

Military official







Site ID	BO_S172
Site Type	Camp
Site Classification	Spontaneous
Site Open Date	NULL
Admin 1	BORNO
Admin 2	KONDUGA
Admin 3	DALORI / WANORI
Latitude	11.770330
Longitude	13.225750

 132
 779
 Round 18

 Households (HH)
 Individuals
 31 August 2017

DEMOGRAPHICS						
Age/Sex	<1 year	1-5 years	6-17 years	18-59 years	>60 years	Total
Male	20	77	105	123	31	356
Female	24	94	128	150	27	423
Total	44	171	233	273	58	779

VULNERABLE GROUPS			
Pregnant Women		52	6.7%
Breastfeeding Mothers		67	8.6%
Persons with Physical Disabilities		12	1.5%
Persons with Mental Disabilities		11	1.4%
Single Female Headed Households		23	3.0%
Single Male Headed Households		18	2.3%
Older Persons		58	7.4%
To	otal	241	30.9%

Largest IDP Group	BORNO	BAMA	KASUGULA
2nd Largest IDP Group	BORNO	KONDUGA	AUNO / CHABBOL
eturn for Largest IDP Group	Place of origin		
nome for Largest IDP Group	Lack of safety		
	2nd Largest IDP Group eturn for Largest IDP Group	2nd Largest IDP Group BORNO eturn for Largest IDP Group Place of origin	2nd Largest IDP Group BORNO KONDUGA eturn for Largest IDP Group Place of origin

SITE MANAGEMENT AGENCY (SMA)						
Type of SMA	None	Agency Name NULL				
SMA Contact Name	NULL	Phone Number NULL				
SERVICES						
SHELTER						
% families living outside (no shelter)	None	Most needed NFIs Blankets/Mats				
% families living in emergency shelter	None	% HHs with mosquito nets <25%				
% families living in makeshift shelter	>75%	% HHs with access to safe cooking facilities <25%				
% families living indoors (solid walls)	None	% HHs with access to electricity None				
HEALTH						
Location of health facilities/services	On-site (<3 km)	Access to health facility/services Yes				
Health facilities/services provider	INGO	Most prevalent health problems Cough				
WASH						
Location of site's main water source	Off-site (<10 mn)	Total number functioning toilets 0				
Liters of water per person per day	10 - 15 ltr	Separate male/female toilets No				
Main problems with drinking water	Suspended solids	Separate male/female bathing areas No				
FOOD						
Access to food	Yes, on site	Frequency of food distribution Irregular				
Access to market	Yes	Supplementary feeding for pregnant/lactant mothers? Yes				
Most common source for obtaining food	Distribution	Supplementary feeding for children? Yes				
PROTECTION						
Security provided on-site	Yes	GBV referral mechanism in place				
Main security provider	Self organized	Number of women friendly spaces 0				
Most common type of security incident	None	Number of child friendly spaces 0				
Most common type of GBV incident	None	Most reported problem in receiving support None				
EDUCATION		LIVELIHOOD				
Location of nearest education facility	Off-site	Number of families with source of income 0				

% children going to school <75%		Access to income generating activities	Yes
COMMUNICATION			
Main source for obtaining information	Local leader/Community leader	Main topic of information requested	Situation in areas of origin





RANN IDP SITE



DTM



Site ID	BO_S173
Site Type	Collective Settlement/Centre
Site Classification	Spontaneous
Site Open Date	4-Apr-16
Admin 1	BORNO
Admin 2	KALA BALGE
Admin 3	RANN "A"
Latitude	12.269170
Longitudo	14.463830

 8317
 49469
 Round 18

 Households (HH)
 Individuals
 31 August 2017

DEMOGRAPHICS						
Age/Sex	<1 year	1-5 years	6-17 years	18-59 years	>60 years	Total
Male	2,226	3,784	6,233	8,459	1,905	22,607
Female	2,721	4,626	7,618	10,339	1,558	26,862
Total	4,947	8,410	13,851	18,798	3,463	49,469

VULNERABLE GROUPS			
Pregnant Women		2,714	5.5%
Breastfeeding Mothers		5,011	10.1%
Persons with Physical Disabilities		3	0.0%
Persons with Mental Disabilities		2	0.0%
Single Female Headed Households		2,216	4.5%
Single Male Headed Households		185	0.4%
Older Persons		3,463	7.0%
To	otal	13594	27.5%

M			

Place of Origin of Largest IDP Group
Place of Origin of 2nd Largest IDP Group
Area of intended return for Largest IDP Group
Barriers to return home for Largest IDP Group

BORNO KALA BALGE RANN "B"/DAIMA
BORNO KALA BALGE KALA
Place of origin

SITE MANAGEMENT AGENCY (SMA)	١
	· · · · · · · · · · · · · · · · · · ·	

Type of SMA	Armed Forces	Agency Name	NIGERIAN ARMY
SMA Contact Name	NIGERIAN ARMY	Phone Number	N/A

Lack of safety

SMA Contact Name NIGE	ERIAN ARMY	Phone Number	N/A			
SERVICES						
SHELTER						
% families living outside (no shelter)	<25%	Most needed NFIs		Mosquito nets		
% families living in emergency shelter	<25%	% HHs with mosquito nets			<50%	
% families living in makeshift shelter	<50%	% HHs with access to safe cooking fa	acilities		None	
% families living indoors (solid walls)	<25%	% HHs with access to electricity			None	
HEALTH						
Location of health facilities/services	On-site (<3 km)	Access to health facility/services	Yes			
Health facilities/services provider	NGO	Most prevalent health problems	Malaria			
WASH						
Location of site's main water source	On-site (<10 mn)	Total number functioning toilets		280		
Liters of water per person per day	10 - 15 ltr	Separate male/female toilets		No		
Main problems with drinking water	None	Separate male/female bathing areas		No		
FOOD						
Access to food	Yes, on site	Frequency of food distribution		Once a month		
Access to market	Yes	Supplementary feeding for pregnant/la	actant mothers?	No		
Most common source for obtaining food	Distribution	Supplementary feeding for children?		Yes		
PROTECTION						
Security provided on-site	Yes	GBV referral mechanism in place		Yes		
Main security provider	Military	Number of women friendly spaces		0		
Most common type of security incident	None	Number of child friendly spaces		0		
Most common type of GBV incident	None	Most reported problem in receiving su	upport	Assistance did no	ot respond to th	e actual need
EDUCATION		LIVELIHOOD				
Location of nearest education facility	On-site	Number of families with source of income		8310		
% children going to school	<50%	Access to income generating activities		Yes		
COMMUNICATION						
Main source for obtaining information	Friends, neighbors and family	Main topic of information requested Distribut		Distribution		

BO_S176 Camp

Spontaneous

28-Dec-16

BORNO

DAMBOA DAMBOA

11.167810

12.762230

ABORI

Distribution





 864
 3093
 Round 18

 Households (HH)
 Individuals
 31 August 2017

DEMOGRAPHICS						
Age/Sex	<1 year	1-5 years	6-17 years	18-59 years	>60 years	Total
Male	42	176	421	647	23	1,309
Female	51	202	572	912	47	1,784
Total	93	378	993	1,559	70	3,093

VULNERABLE GROUPS			
Pregnant Women		42	1.4%
Breastfeeding Mothers		152	4.9%
Persons with Physical Disabilities		1	0.0%
Persons with Mental Disabilities		1	0.0%
Single Female Headed Households		271	8.8%
Single Male Headed Households		2	0.1%
Older Persons		70	2.3%
To	otal	539	17.4%

MOBILITY
Place of Origin of Largest IDP Group
Place of Origin of 2nd Largest IDP Group
Area of intended return for Largest IDP Group
Barriers to return home for Largest IDP Group

Site ID

Site Type Site Classification

Admin 1

Admin 2

Admin 3 Latitude

Longitude

Site Open Date

BORNO DAMBOA KAFA / MAFI
BORNO KONDUGA NULL
Place of origin

Lack of safety

Local leader/Community leader

SITE	MANAGE	MENT A	GENCY	(SMA)
OI I E I		WIENT A	OLIVOI	(Civilary

Main source for obtaining information

Type of SMA	INGO	Agency Name	N/A
SMA Contact Name	N/A	Phone Number	NULL

SMA Contact Name	N/A	Phone Number	NULL			
SERVICES						
SHELTER						
% families living outside (no shelter)	None	Most needed NFIs		K	litchen sets	
% families living in emergency shelter	<50%	% HHs with mosquito nets		<75%		
% families living in makeshift shelter	<75%	% HHs with access to safe cooking fac-	cilities	<25%		
% families living indoors (solid walls)	None	% HHs with access to electricity			None	
HEALTH						
Location of health facilities/services	On-site (<3 km)	Access to health facility/services	Yes			
Health facilities/services provider	INGO	Most prevalent health problems	Diarrhea			
WASH						
Location of site's main water source	On-site (<10 mn)	Total number functioning toilets		66		
Liters of water per person per day	>15 ltr	Separate male/female toilets		Yes		
Main problems with drinking water	Taste	Separate male/female bathing areas		Yes		
FOOD						
Access to food	Yes, on site	Frequency of food distribution		Once a month		
Access to market	Yes	Supplementary feeding for pregnant/la	ctant mothers?	Yes		
Most common source for obtaining food	Distribution	Supplementary feeding for children?		Yes		
PROTECTION						
Security provided on-site	Yes	GBV referral mechanism in place		No		
Main security provider	Military	Number of women friendly spaces		0		
Most common type of security incident	None	Number of child friendly spaces		0		
Most common type of GBV incident	None	Most reported problem in receiving su	Most reported problem in receiving support		None	
EDUCATION		LIVELIHOOD				
Location of nearest education facility	Off-site	Number of families with source of inco	Number of families with source of income			
% children going to school	<25%	Access to income generating activities	Access to income generating activities			



Site ID

Site Type Site Classification

Admin 1 Admin 2

Admin 3

Site Open Date



VERTINARY



DTM



BO_S177
Collective Settlement/Centre

Spontaneous NULL

BORNO

MONGUNO MONGUNO

1605	9623	Round 18
Households (HH)	Individuals	31 August 2017

DEMOGRAPHICS							
Age/Sex	<1 year	1-5 years	6-17 years	18-59 years	>60 years	Total	
Male	477	805	1,283	1,803	408	4,776	
Female	485	831	1,315	1,854	362	4,847	
Total	962	1,636	2,598	3,657	770	9,623	
VULNERABLE GROUPS							

WULO

NULL

VULNERABLE GROUPS		
Pregnant Women	417	4.3%
Breastfeeding Mothers	987	10.3%
Persons with Physical Disabilities	35	0.4%
Persons with Mental Disabilities	5	0.1%
Single Female Headed Households	304	3.2%
Single Male Headed Households	6	0.1%
Older Persons	770	8.0%
To	otal 2524	26.2%

Latitude	12.667010			
Longitude	13.607010			
MODILITY				
MOBILITY				
Place of Origin of Largest IDP Group				

BORNO MONGUNO

NULL NULL

Place of origin

Lack of safety

Barriers to return home for Largest IDP Group
SITE MANAGEMENT AGENCY (SMA)

Area of intended return for Largest IDP Group

Place of Origin of 2nd Largest IDP Group

Type of SMA	None	Agency Name	NULL
SMA Contact Name	NULL	Phone Number	NULL

SMA Contact Name	NULL	Phone Number		NULL		
SERVICES						
SHELTER						
% families living outside (no shelter)	<25%	Most needed NFIs		N.	losquito nets	
% families living in emergency shelter	<25%	% HHs with mosquito nets			<25%	
% families living in makeshift shelter	<50%	% HHs with access to safe cooking fa	cilities	<25%		
% families living indoors (solid walls)	<25%	% HHs with access to electricity		None		
HEALTH						
Location of health facilities/services	On-site (<3 km)	Access to health facility/services	Yes			
Health facilities/services provider	INGO	Most prevalent health problems	Malaria			
WASH						
Location of site's main water source	Off-site (<10 mn)	Total number functioning toilets		0		
Liters of water per person per day	10 - 15 ltr	Separate male/female toilets		No		
Main problems with drinking water	None	Separate male/female bathing areas		No		
FOOD						
Access to food	Yes, off site	Frequency of food distribution		Irregular		
Access to market	Yes	Supplementary feeding for pregnant/la	actant mothers?	No		
Most common source for obtaining food	Cash	Supplementary feeding for children?		No		
PROTECTION						
Security provided on-site	Yes	GBV referral mechanism in place		No		
Main security provider	Local Authorities	Number of women friendly spaces		0		
Most common type of security incident	Theft	Number of child friendly spaces		0		
Most common type of GBV incident	None	Most reported problem in receiving su	ipport		None	
EDUCATION		LIVELIHOOD				
Location of nearest education facility	Off-site	Number of families with source of inco	ome	200		
% children going to school	None	Access to income generating activities		Yes		
COMMUNICATION						
Main source for obtaining information	Friends, neighbors and family	Main topic of information requested			Distribution	





EL MISKIN TRANSIT CAMP

Site Profile

DTM



Transitional Centre

Spontaneous NULL

BORNO JERE

OLD MAIDUGURI

11.882850

13.176950

441	2472	Round 18
Households (HH)	Individuals	31 August 2017

DEMOGRAPHICS						
Age/Sex	<1 year	1-5 years	6-17 years	18-59 years	>60 years	Total
Male	60	210	391	410	40	1,111
Female	88	309	425	480	59	1,361
Total	148	519	816	890	99	2,472

VULNERABLE GROUPS		
Pregnant Women	74	3.0%
Breastfeeding Mothers	156	6.3%
Persons with Physical Disabilities	8	0.3%
Persons with Mental Disabilities	0	0.0%
Single Female Headed Households	30	1.2%
Single Male Headed Households	15	0.6%
Older Persons	99	4.0%
Tot	al 382	15.5%

Longitude		
MOR	II ITV	

Site Type Site Classification

Admin 2

Admin 3 Latitude

Site Open Date Admin 1

Place of Origin of Largest IDP Group
Place of Origin of 2nd Largest IDP Group
Area of intended return for Largest IDP Group
Barriers to return home for Largest IDP Group

BORNO MAFA MAFA
BORNO DIKWA DIKWA
Place of origin

Lack of safety

None

Friends, neighbors and family

CITE	RANKIA	CEMENT	LACEN	ICY (SMA)	

% children going to school

Main source for obtaining information

COMMUNICATION

 Type of SMA
 Government
 Agency Name
 SEMA

 SMA Contact Name
 NULL
 Phone Number
 NULL

SERVICES						
SHELTER						
% families living outside (no shelter)	None	Most needed NFIs	Most needed NFIs		Blankets/Mats	
% families living in emergency shelter	None	% HHs with mosquito nets		None		
% families living in makeshift shelter	>75%	% HHs with access to safe cooking fa	cilities	<75%		
% families living indoors (solid walls)	<25%	% HHs with access to electricity		None		
HEALTH						
Location of health facilities/services	On-site (<3 km)	Access to health facility/services	Yes			
Health facilities/services provider	INGO	Most prevalent health problems	Malaria			
WASH						
Location of site's main water source	Off-site (<10 mn)	Total number functioning toilets	Total number functioning toilets			
Liters of water per person per day	>15 ltr	Separate male/female toilets	Separate male/female toilets			
Main problems with drinking water	None	Separate male/female bathing areas	Separate male/female bathing areas			
FOOD						
Access to food	Yes, on site	Frequency of food distribution		Irregular		
Access to market	Yes	Supplementary feeding for pregnant/la	Supplementary feeding for pregnant/lactant mothers?			
Most common source for obtaining food	Cash	Supplementary feeding for children?		Yes		
PROTECTION						
Security provided on-site	Yes	GBV referral mechanism in place	GBV referral mechanism in place			
Main security provider	Self organized	Number of women friendly spaces	Number of women friendly spaces			
Most common type of security incident	None	Number of child friendly spaces	Number of child friendly spaces			
Most common type of GBV incident	None	Most reported problem in receiving su	Most reported problem in receiving support None			
EDUCATION		LIVELIHOOD				
Location of nearest education facility	Off-site	Number of families with source of inco	Number of families with source of income			

Access to income generating activities

Main topic of information requested

Yes

Distribution





NGUD/ KHADDAMARI

Site Profile

Situation in areas of origin

DTM



Camp

Spontaneous

20-Jan-15

BORNO JERE

NGUDAA/ADDAMARI

11.948970

13.222140

15	82	Round 18
Households (HH)	Individuals	31 August 2017

DEMOGRAPHICS						
Age/Sex	<1 year	1-5 years	6-17 years	18-59 years	>60 years	Total
Male	6	5	9	12	4	36
Female	8	7	12	15	4	46
Total	14	12	21	27	8	82

	_	
VULNERABLE GROUPS		
Pregnant Women	4	4.9%
Breastfeeding Mothers	16	19.5%
Persons with Physical Disabilities	0	0.0%
Persons with Mental Disabilities	0	0.0%
Single Female Headed Households	7	8.5%
Single Male Headed Households	0	0.0%
Older Persons	8	9.8%
To	tal 35	42.7%

Longitude			
MORILITY			

Site Type Site Classification

Admin 1

Admin 2

Admin 3

Latitude

Site Open Date

Place of Origin of Largest IDP Group
Place of Origin of 2nd Largest IDP Group
Area of intended return for Largest IDP Group
Barriers to return home for Largest IDP Group

BORNO	JERE	TUBA
BORNO	JERE	NGUDAA/ADDAMARI
Place of origin		
Lack of safety		

Main source for obtaining information

Local leader/Community leader

 Type of SMA
 None
 Agency Name
 NULL

 SMA Contact Name
 NULL
 Phone Number
 NULL

SMA Contact Name	NULL	Phone Number		NULL		
SERVICES						
SHELTER						
% families living outside (no shelter)	None	Most needed NFIs		Kitchen sets		
% families living in emergency shelter	>75%	% HHs with mosquito nets			<25%	
% families living in makeshift shelter	<25%	% HHs with access to safe cooking fa	acilities		<25%	
% families living indoors (solid walls)	None	% HHs with access to electricity			None	
HEALTH						
Location of health facilities/services	Off-site (>3 km)	Access to health facility/services	Yes			
Health facilities/services provider	INGO	Most prevalent health problems	Malaria			
WASH						
Location of site's main water source	On-site (<10 mn)	Total number functioning toilets	Total number functioning toilets			
Liters of water per person per day	10 - 15 ltr	Separate male/female toilets		No		
Main problems with drinking water	None	Separate male/female bathing areas	Separate male/female bathing areas			
FOOD						
Access to food	Yes, on site	Frequency of food distribution		Irregular		
Access to market	No	Supplementary feeding for pregnant/l	actant mothers?	No		
Most common source for obtaining food	Distribution	Supplementary feeding for children?		No		
PROTECTION						
Security provided on-site	Yes	GBV referral mechanism in place		No		
Main security provider	Police	Number of women friendly spaces		0		
Most common type of security incident	None	Number of child friendly spaces	Number of child friendly spaces			
Most common type of GBV incident	None	Most reported problem in receiving so	Most reported problem in receiving support		None	
EDUCATION		LIVELIHOOD				
Location of nearest education facility	On-site	Number of families with source of income		10		
% children going to school	<25%	Access to income generating activities		Yes		
COMMUNICATION						



Site ID

Site Type Site Classification

Admin 2

Admin 3

Latitude

Longitude

Site Open Date Admin 1



DILLE PRIMARY SCHOOL

Site Profile

DTM



BO_\$180
Transitional Centre

Spontaneous 8-Jan-15

BORNO ASKIRA / UBA

DILLE / HUYUM

10.750160

13.224280

 160
 960
 Round 18

 Households (HH)
 Individuals
 31 August 2017

DEMOGRAPHICS						
Age/Sex	<1 year	1-5 years	6-17 years	18-59 years	>60 years	Total
Male	4	142	150	164	6	466
Female	8	153	157	167	9	494
Total	12	295	307	331	15	960

VULNERABLE GROUPS		
Pregnant Women	12	1.3%
Breastfeeding Mothers	12	1.3%
Persons with Physical Disabilities	0	0.0%
Persons with Mental Disabilities	0	0.0%
Single Female Headed Households	0	0.0%
Single Male Headed Households	0	0.0%
Older Persons	15	1.6%
Tot	al 39	4.1%

MOBILITY			
Place of Origin of Largest IDP Group	BORNO	ASKIRA / UBA	KOPA / MULTHAFU
Place of Origin of 2nd Largest IDP Group	NULL	NULL	NULL
Area of intended return for Largest IDP Group	Place of origin		
Barriers to return home for Largest IDP Group	Lack of safety		

SITE MANAGEMENT AGENCY (SMA	N)					
Type of SMA	None	Agency Name	NULL			
SMA Contact Name	NULL	Phone Number	NULL			
SERVICES						
SHELTER						
% families living outside (no shelter)	None	Most needed NFIs		ŀ	Kitchen sets	
% families living in emergency shelter	None	% HHs with mosquito nets			<25%	
% families living in makeshift shelter	None	% HHs with access to safe cooking fa	cilities		<25%	
% families living indoors (solid walls)	>75%	% HHs with access to electricity			None	
HEALTH						
Location of health facilities/services	On-site (<3 km)	Access to health facility/services	Yes			
Health facilities/services provider	Local clinic	Most prevalent health problems	Malaria			
WASH						
ocation of site's main water source	On-site (<10 mn)	Total number functioning toilets	Total number functioning toilets			
iters of water per person per day	>15 ltr	Separate male/female toilets		No		
Main problems with drinking water	Taste	Separate male/female bathing areas	Separate male/female bathing areas			
FOOD						
Access to food	No	Frequency of food distribution		Never		
Access to market	Yes	Supplementary feeding for pregnant/la	actant mothers?	No		
Most common source for obtaining food	Cultivated	Supplementary feeding for children?		No		
PROTECTION						
Security provided on-site	Yes	GBV referral mechanism in place		No		
Main security provider	Military	Number of women friendly spaces		0		
Most common type of security incident	None	Number of child friendly spaces		0		
Most common type of GBV incident	None	Most reported problem in receiving support None				
EDUCATION		LIVELIHOOD				
Location of nearest education facility	On-site	Number of families with source of income		69		
% children going to school	<50%	Access to income generating activities		Yes		
COMMUNICATION						
Main source for obtaining information	Friends, neighbors and family	Main topic of information requested		Situatio	n in areas of ori	gin



Site ID

Site Type Site Classification

Admin 1

Admin 2

Admin 3 Latitude

Longitude

Site Open Date



VOCATIONAL TRAINING CENTRE

Site Profile

DTM



BO_S181
Collective Settlement/Centre

Spontaneous

8-Aug-14

BORNO

ASKIRA / UBA LASSA

> 10.692920 13.269570

Photo Studio

435	2610	Round 18
Households (HH)	Individuals	31 August 2017

DEMOGRAPHICS						
Age/Sex	<1 year	1-5 years	6-17 years	18-59 years	>60 years	Total
Male	12	123	693	441	12	1,281
Female	14	142	705	452	16	1,329
Total	26	265	1,398	893	28	2,610

VULNERABLE GROUPS			
Pregnant Women		23	0.9%
Breastfeeding Mothers		26	1.0%
Persons with Physical Disabilities		0	0.0%
Persons with Mental Disabilities		0	0.0%
Single Female Headed Households		0	0.0%
Single Male Headed Households		0	0.0%
Older Persons		28	1.1%
	Total	77	3.0%

	MOBILITY
F	Place of Origin of Largest IDP Group
F	Place of Origin of 2nd Largest IDP Grou

Area of intended return for Largest IDP Group Barriers to return home for Largest IDP Group

BORNO	ASKIRA / UBA	KOPA / MULTHAFU
NULL	NULL	NULL
Place of origin		

Lack of safety

CITE	MANIAC	EMENT	ACEN	CV/S	- M A A A

Type of SMA	None	Agency Name	NULL
SMA Contact Name	NULL	Phone Number	NULL

SMA Contact Name	NULL	Phone Number		NULL	NULL	
SERVICES						
SHELTER						
% families living outside (no shelter)	None	Most needed NFIs		В	lankets/Mats	
% families living in emergency shelter	None	% HHs with mosquito nets			<25%	
% families living in makeshift shelter	None	% HHs with access to safe cooking fa	cilities		<25%	
% families living indoors (solid walls)	>75%	% HHs with access to electricity			None	
HEALTH						
Location of health facilities/services	Off-site (<3 km)	Access to health facility/services	Yes			
Health facilities/services provider	Government	Most prevalent health problems	Malaria			
WASH						
Location of site's main water source	On-site (<10 mn)	Total number functioning toilets		10		
Liters of water per person per day	>15 ltr	Separate male/female toilets		No		
Main problems with drinking water	Taste	Separate male/female bathing areas		No		
FOOD						
Access to food	No	Frequency of food distribution		Never		
Access to market	Yes	Supplementary feeding for pregnant/la	actant mothers?	No		
Most common source for obtaining food	Cultivated	Supplementary feeding for children?		No		
PROTECTION						
Security provided on-site	Yes	GBV referral mechanism in place		No		
Main security provider	Community Leaders	Number of women friendly spaces		0		
Most common type of security incident	None	Number of child friendly spaces		0		
Most common type of GBV incident	None	Most reported problem in receiving support			None	
EDUCATION		LIVELIHOOD				
Location of nearest education facility	Off-site	Number of families with source of income		502		
% children going to school	<50%	Access to income generating activities	s	Yes		
COMMUNICATION						
Main source for obtaining information	Friends, neighbors and family	Main topic of information requested		Situatio	n in areas of origin	i





SHEHURI CAMP

Site Profile

DTM



567	3122	Round 18
Households (HH)	Individuals	31 August 2017

DEMOGRAPHICS						
Age/Sex	<1 year	1-5 years	6-17 years	18-59 years	>60 years	Total
Male	85	244	488	575	58	1,450
Female	73	287	573	674	65	1,672
Total	158	531	1,061	1,249	123	3,122

VULNERABLE GROUPS			
Pregnant Women		69	2.2%
Breastfeeding Mothers		172	5.5%
Persons with Physical Disabilities		15	0.5%
Persons with Mental Disabilities		2	0.1%
Single Female Headed Households		25	0.8%
Single Male Headed Households		9	0.3%
Older Persons		123	3.9%
Т	Total	415	13.3%

Site ID	BO_S182
Site Type	Collective Settlement/Centre
Site Classification	Spontaneous
Site Open Date	9-Sep-15
Admin 1	BORNO
Admin 2	DIKWA
Admin 3	DIKWA
Latitude	12.040360
Longitude	13.919770

SITE MANAGEMENT AGENCY (SMA)

MOBILITY

Place of Origin of Largest IDP Group BORNO DIKWA GAJIBO

Place of Origin of 2nd Largest IDP Group BORNO DIKWA DIKWA

Area of intended return for Largest IDP Group

Barriers to return home for Largest IDP Group

Lack of safety

Type of SMA		INGO	Agency Name	ICRC/UNICEF			
SMA Contact Name	ICRO	C/UNICEF	Phone Number	NA			
SERVICES							
SHELTER							
% families living outs	ide (no shelter)	None	Most needed NFIs		BI	ankets/Mats	
% families living in er	mergency shelter	<25%	% HHs with mosquito nets			<75%	
% families living in m	akeshift shelter	<75%	% HHs with access to safe cooking fa	cilities		<50%	
% families living indo	ors (solid walls)	<25%	% HHs with access to electricity			None	
HEALTH							
Location of health fac	cilities/services	On-site (<3 km)	Access to health facility/services	Yes			
Health facilities/servi	ces provider	INGO	Most prevalent health problems	Diarrhea			
WASH							
Location of site's mai	in water source	On-site (<10 mn)	Total number functioning toilets		25		
Liters of water per pe	erson per day	5 - 10 ltr	Separate male/female toilets		No		
Main problems with o	drinking water	None	Separate male/female bathing areas		No		
FOOD							
Access to food		Yes, on site	Frequency of food distribution		Once a week		
Access to market		Yes	Supplementary feeding for pregnant/la	ctant mothers?	No		
Most common source	e for obtaining food	Distribution	Supplementary feeding for children?		No		
PROTECTION							
Security provided on-	-site	Yes	GBV referral mechanism in place		No		
Main security provide	er	Military	Number of women friendly spaces		0		
Most common type of	of security incident	None	Number of child friendly spaces		0		
Most common type of	of GBV incident	None	Most reported problem in receiving su	pport	Fighting between r	ecipients at di	stribution points
EDUCATION			LIVELIHOOD				
Location of nearest e	education facility	On-site	Number of families with source of inco	me	277		
% children going to s	chool	<25%	Access to income generating activities		Yes		
COMMUNICATION							
Main source for obtain	ining information	Local leader/Community leader	Main topic of information requested		Safe	ty and Securi	ity



KULAGARU

Site Profile

DTM Nigeria



Site ID	BO_S183
Site Type	Collective Settlement/Centre
Site Classification	Spontaneous
Site Open Date	11-Sep-16
Admin 1	BORNO
Admin 2	DIKWA
Admin 3	DIKWA
Latitude	12.029860
Longitude	13.917250

1468 7341 Round 18 Households (HH) Individuals 31 August 2017

DEMOGRAPHICS						
Age/Sex	<1 year	1-5 years	6-17 years	18-59 years	>60 years	Total
Male	186	498	1,138	1,232	129	3,183
Female	254	603	1,285	1,851	165	4,158
Total	440	1,101	2,423	3,083	294	7,341

VULNERABLE GROUPS		
Pregnant Women	275	3.7%
Breastfeeding Mothers	498	6.8%
Persons with Physical Disabilities	9	0.1%
Persons with Mental Disabilities	11	0.1%
Single Female Headed Households	25	0.3%
Single Male Headed Households	29	0.4%
Older Persons	294	4.0%
Tota	1141	15.5%

MOBILITY

Place of Origin of Largest IDP Group
Place of Origin of 2nd Largest IDP Group
Area of intended return for Largest IDP Group
Barriers to return home for Largest IDP Group

BORNO DIKWA MALLAM MAJA BORNO DIKWA UFAYE / GUJILE

Place of origin

Lack of safety

SITE MANAGEMENT AGENCY (SMA)	
------------------------------	--

Type of SMA INGO Agency Name NIGERIAN RED CROSS SOCIETY

SMA Contact Name NIGERIAN RED CROSS SOCIETY Phone Number 811211685

SHELTER ***Families living outside (no shelter)	SMA Contact Name NIGERIAN	RED CROSS SOCIETY	Phone Number 811211685		35		
% families living outside (no shelter) None Most needed NFIs Mosquito nets 475% % families living in emergency shelter None % HHs with access to safe cooking facilities 425% % families living in emergency shelter % families living in emergency shelter 450% % HHs with access to safe cooking facilities 425% % HHs with access to leactricity None HEALTH Location of health facilities/services On-site (<3 km) Access to health facility/services Yes Health facilities/services provider INGO Most prevalent health problems Malaria WASH Liters of water per person per day Separate male/female toilets No Main problems with drinking water None Separate male/female toilets No Main problems with drinking water FOOD Access to food Yes, on site Frequency of food distribution Supplementary feeding for pregnant/lactant mothers? No Most common source for obtaining food Distribution Supplementary feeding for children? No Most common type of security incident None Most common type of GBV incident None Most common type of GBV incident None Most common type of GBV incident None Most reported problem in receiving support None EDUCATION COMMUNICATION	SERVICES						
% families living in emergency shelter % families living in makeshift shelter <50% % families living in makeshift shelter <50% % families living in makeshift shelter <50% % families living indoors (solid walls) <75% % HHs with access to safe cooking facilities <25% % families living indoors (solid walls) <75% % HHs with access to lectricity None ###ALTH Location of health facilities/services On-site (<3 km) Access to health facility/services Yes	SHELTER						
% families living in makeshift shelter <50% % HHs with access to safe cooking facilities <25% % families living indoors (solid walls) <75% % HHs with access to electricity None HEALTH Location of health facilities/services On-site (<3 km) Access to health facility/services Yes Health facilities/services provider INGO Most prevalent health problems Malaria WASH Location of site's main water source On-site (<10 mn) Total number functioning toilets 185 No Liters of water per person per day 5 - 10 ltr Separate male/female bathing areas Yes FOOD Access to food Yes, on site Frequency of food distribution Once a month Access to market Yes Supplementary feeding for pregnant/lactant mothers? No Most common source for obtaining food Distribution Supplementary feeding for children? No PROTECTION Security provided on-site Yes GBV referral mechanism in place No Main security provider Military None Most common type of security incident None Most reported problem incidenty Security incident None Most reported problem incidenty Security incident None Mo	% families living outside (no shelter)	None	Most needed NFIs		M	losquito nets	
% families living indoors (solid walls) ##EALTH	% families living in emergency shelter	None	% HHs with mosquito nets			<75%	
HEALTH Location of health facilities/services	% families living in makeshift shelter	<50%	% HHs with access to safe cooking fa	acilities		<25%	
Location of health facilities/services	% families living indoors (solid walls)	<75%	% HHs with access to electricity			None	
Health facilities/services provider INGO Most prevalent health problems Malaria WASH Location of site's main water source On-site (<10 mn) Total number functioning toilets 185 Liters of water per person per day 5 - 10 ltr Separate male/female toilets No Main problems with drinking water None Separate male/female bathing areas Yes FOOD Access to food Yes, on site Frequency of food distribution Once a month Access to market Yes Supplementary feeding for pregnant/lactant mothers? No Most common source for obtaining food Distribution Supplementary feeding for children? No PROTECTION Security provided on-site Yes GBV referral mechanism in place No Most common type of security incident None Number of women friendly spaces 0 Most common type of SeV incident None Most reported problem in receiving support None EDUCATION LIVELIHOOD COMMUNICATION	HEALTH						
WASH Location of site's main water source On-site (<10 mn) Total number functioning toilets 185 Liters of water per person per day 5 - 10 ltr Separate male/female toilets No Main problems with drinking water None Separate male/female bathing areas Yes FOOD Access to food Yes, on site Frequency of food distribution Once a month Access to market Yes Supplementary feeding for pregnant/lactant mothers? No Most common source for obtaining food Distribution Supplementary feeding for children? No PROTECTION Security provided on-site Yes GBV referral mechanism in place No Main security provider Military Number of women friendly spaces 0 Most common type of security incident None Most common type of GBV incident None Most reported problem in receiving support None EDUCATION LIVELIHOOD Location of nearest education facility On-site Number of families with source of income 521 % children going to school COMMUNICATION	Location of health facilities/services	On-site (<3 km)	Access to health facility/services	Yes			
Location of site's main water source On-site (<10 mn) Total number functioning toilets 185 Liters of water per person per day Separate male/female toilets No Main problems with drinking water None Separate male/female bathing areas Yes FOOD Access to food Yes, on site Frequency of food distribution Once a month Access to market Yes Supplementary feeding for pregnant/lactant mothers? No Most common source for obtaining food Distribution Supplementary feeding for children? No PROTECTION Security provided on-site Yes GBV referral mechanism in place No Main security provider Military Number of women friendly spaces O Most common type of security incident None Most common type of GBV incident None Most reported problem in receiving support None EDUCATION LIVELIHOOD Communication Communication Ves Communication	Health facilities/services provider	INGO	Most prevalent health problems	Malaria			
Liters of water per person per day Separate male/female toilets No Main problems with drinking water None Separate male/female bathing areas Yes FOOD Access to food Yes, on site Yes Supplementary feeding for pregnant/lactant mothers? No Most common source for obtaining food Distribution Supplementary feeding for children? No PROTECTION Security provided on-site Yes GBV referral mechanism in place No Most common type of security incident None Most common type of GBV incident None Most reported problem in receiving support None EDUCATION LIVELIHOOD Number of families with source of income 521 Access to income generating activities Yes COMMUNICATION	WASH						
Main problems with drinking water None Separate male/female bathing areas Yes FOOD Access to food Yes, on site Frequency of food distribution Once a month Access to market Yes Supplementary feeding for pregnant/lactant mothers? No Most common source for obtaining food Distribution Supplementary feeding for children? No PROTECTION Security provided on-site Yes GBV referral mechanism in place No Main security provider Military Number of women friendly spaces 0 Most common type of security incident None Number of child friendly spaces 0 Most common type of GBV incident None Most reported problem in receiving support None EDUCATION LIVELIHOOD Location of nearest education facility On-site Number of families with source of income 521 % children going to school <50% Access to income generating activities Yes COMMUNICATION	Location of site's main water source	On-site (<10 mn)	Total number functioning toilets		185		
FOOD Access to food Yes, on site Frequency of food distribution Once a month Access to market Yes Supplementary feeding for pregnant/lactant mothers? No Most common source for obtaining food Distribution Supplementary feeding for children? No PROTECTION Security provided on-site Yes GBV referral mechanism in place No Main security provider Military Number of women friendly spaces 0 Most common type of security incident None Number of child friendly spaces 0 Most common type of GBV incident None Most reported problem in receiving support None EDUCATION LIVELIHOOD Number of families with source of income 521 % children going to school <50% Access to income generating activities Yes COMMUNICATION	Liters of water per person per day	5 - 10 ltr	Separate male/female toilets		No		
Access to food Yes, on site Frequency of food distribution Once a month Access to market Yes Supplementary feeding for pregnant/lactant mothers? No Most common source for obtaining food Distribution Supplementary feeding for children? No PROTECTION Security provided on-site Yes GBV referral mechanism in place No Main security provider Military Number of women friendly spaces 0 Most common type of security incident None Number of child friendly spaces 0 Most common type of GBV incident None Most reported problem in receiving support None EDUCATION LIVELIHOOD Location of nearest education facility On-site Number of families with source of income 521 % children going to school <50% Access to income generating activities Yes COMMUNICATION	Main problems with drinking water	None	Separate male/female bathing areas		Yes		
Access to market Yes Supplementary feeding for pregnant/lactant mothers? No Most common source for obtaining food Distribution Supplementary feeding for children? No PROTECTION Security provided on-site Yes GBV referral mechanism in place No Main security provider Military Number of women friendly spaces 0 Most common type of security incident None Number of child friendly spaces 0 Most common type of GBV incident None Most reported problem in receiving support None EDUCATION Livelihood Location of nearest education facility On-site Access to income generating activities Yes COMMUNICATION	FOOD						
Most common source for obtaining food Distribution Supplementary feeding for children? No PROTECTION Security provided on-site Yes GBV referral mechanism in place No Main security provider Military Number of women friendly spaces 0 Most common type of security incident None Number of child friendly spaces 0 Most common type of GBV incident None Most reported problem in receiving support None EDUCATION LIVELIHOOD Location of nearest education facility On-site Number of families with source of income 521 % children going to school <50% Access to income generating activities Yes COMMUNICATION	Access to food	Yes, on site	Frequency of food distribution		Once a month		
PROTECTION Security provided on-site Yes GBV referral mechanism in place No Main security provider Military Number of women friendly spaces 0 Most common type of security incident None Number of child friendly spaces 0 Most common type of GBV incident None Most reported problem in receiving support None EDUCATION LIVELIHOOD Location of nearest education facility On-site Number of families with source of income 521 % children going to school <50% Access to income generating activities Yes COMMUNICATION	Access to market	Yes	Supplementary feeding for pregnant/lactant mothers?		No		
Security provided on-site Yes GBV referral mechanism in place No Main security provider Military Number of women friendly spaces 0 Most common type of security incident None Most reported problem in receiving support None EDUCATION LIVELIHOOD Location of nearest education facility On-site Number of families with source of income 521 % children going to school COMMUNICATION	Most common source for obtaining food	Distribution	Supplementary feeding for children?		No		
Main security provider Military Mumber of women friendly spaces 0 Most common type of security incident None Most common type of GBV incident None Most reported problem in receiving support None EDUCATION LIVELIHOOD Location of nearest education facility On-site Number of families with source of income 521 % children going to school COMMUNICATION	PROTECTION						
Most common type of security incident None Number of child friendly spaces 0 Most common type of GBV incident None Most reported problem in receiving support None EDUCATION LIVELIHOOD Location of nearest education facility On-site Number of families with source of income 521 % children going to school <50% Access to income generating activities Yes COMMUNICATION	Security provided on-site	Yes	GBV referral mechanism in place		No		
Most common type of GBV incident None Most reported problem in receiving support None LIVELIHOOD Location of nearest education facility On-site Number of families with source of income 521 % children going to school COMMUNICATION	Main security provider	Military	Number of women friendly spaces		0		
EDUCATION LiveLihood Location of nearest education facility On-site Number of families with source of income 521 % children going to school COMMUNICATION	Most common type of security incident	None	Number of child friendly spaces		0		
Location of nearest education facility On-site Number of families with source of income 521 % children going to school Access to income generating activities Yes COMMUNICATION	Most common type of GBV incident	None	Most reported problem in receiving support		None		
% children going to school <50% Access to income generating activities Yes COMMUNICATION	EDUCATION		LIVELIHOOD				
COMMUNICATION	Location of nearest education facility	On-site	Number of families with source of income		521		
	% children going to school	<50%	Access to income generating activities Yes				
Main source for obtaining information Local leader/Community leader Main topic of information requested Safety and Security	COMMUNICATION						
	Main source for obtaining information	Local leader/Community leader	Main topic of information requested		Safe	ety and Security	





BAKKASI CAMP

Site Profile

Safety and Security

DTM



Collective Settlement/Centre

423	2125	Round 18
Households (HH)	Individuals	31 August 2017

DEMOGRAPHICS						
Age/Sex	<1 year	1-5 years	6-17 years	18-59 years	>60 years	Total
Male	79	191	295	375	39	979
Female	65	224	354	458	45	1,146
Total	144	415	649	833	84	2,125

VULNERABLE GROUPS		
Pregnant Women	102	4.8%
Breastfeeding Mothers	164	7.7%
Persons with Physical Disabilities	5	0.2%
Persons with Mental Disabilities	2	0.1%
Single Female Headed Households	25	1.2%
Single Male Headed Households	5	0.2%
Older Persons	84	4.0%
Tota	al 387	18.2%

Site Classification	Spontaneous
Site Open Date	11-Nov-16
Admin 1	BORNO
Admin 2	NGANZAI
Admin 3	GAJIRAM
Latitude	12.479090
Longitude	13.207200

MOBILITY

Site Type

Place of Origin of Largest IDP Group
Place of Origin of 2nd Largest IDP Group
Area of intended return for Largest IDP Group
Barriers to return home for Largest IDP Group

BORNO	MONGUNO	SURE
BORNO	NGANZAI	GAJIRAM
Place of origin		

Lack of safety

Traditional Leader

SITE MANAGEMENT AGENCY (SMA)	١
OITE MANAGEMENT AGENCY		/

Main source for obtaining information

Type of SMA	None	Agency Name	NULL
SMA Contact Name	NULL	Phone Number	NULL

SIMA Contact Name	NOLL	Flione Number		NULL		
SERVICES						
SHELTER						
% families living outside (no shelter)	None	Most needed NFIs		В	Blankets/Mats	
% families living in emergency shelter	<75%	% HHs with mosquito nets			<75%	
% families living in makeshift shelter	<25%	% HHs with access to safe cooking fa	acilities		<50%	
% families living indoors (solid walls)	<25%	% HHs with access to electricity			None	
HEALTH						
Location of health facilities/services	Off-site (<3 km)	Access to health facility/services	Yes			
Health facilities/services provider	NGO	Most prevalent health problems	Malaria			
WASH						
Location of site's main water source	Off-site (>10 mn)	Total number functioning toilets	Total number functioning toilets			
Liters of water per person per day	5 - 10 ltr	Separate male/female toilets	Separate male/female toilets			
Main problems with drinking water	None	Separate male/female bathing areas	Separate male/female bathing areas			
FOOD						
Access to food	Yes, on site	Frequency of food distribution	Frequency of food distribution			
Access to market	Yes	Supplementary feeding for pregnant/l	actant mothers?	No		
Most common source for obtaining food	Cash	Supplementary feeding for children?		No		
PROTECTION						
Security provided on-site	Yes	GBV referral mechanism in place		No		
Main security provider	Self organized	Number of women friendly spaces		0		
Most common type of security incident	None	Number of child friendly spaces		0		
Most common type of GBV incident	None	Most reported problem in receiving si	upport	Not enough	assistance for all e	entitled
EDUCATION		LIVELIHOOD				
Location of nearest education facility	None	Number of families with source of inc	ome	217		
% children going to school	None	Access to income generating activities	Access to income generating activities			
COMMUNICATION						





BEHIND SECRETARIAT

Site Profile

DTM



Spontaneous 12-Dec-16

> BORNO NGANZAI

GAJIRAM

12.291460

13.123540

52	279	Round 18
Households (HH)	Individuals	31 August 2017

DEMOGRAPHICS						
Age/Sex	<1 year	1-5 years	6-17 years	18-59 years	>60 years	Total
Male	13	24	38	50	7	132
Female	10	20	47	62	8	147
Total	23	44	85	112	15	279

VULNERABLE GROUPS		
Pregnant Women	21	7.5%
Breastfeeding Mothers	32	11.5%
Persons with Physical Disabilities	1	0.4%
Persons with Mental Disabilities	4	1.4%
Single Female Headed Households	7	2.5%
Single Male Headed Households	2	0.7%
Older Persons	15	5.4%
Т	otal 82	29.4%

Longitude					
MC	BII	ITV			

Site Classification

Site Open Date Admin 1

Admin 2

Admin 3

Latitude

Place of Origin of Largest IDP Group
Place of Origin of 2nd Largest IDP Group
Area of intended return for Largest IDP Group
Barriers to return home for Largest IDP Group

BORNO MONGUNO SURE
BORNO NGANZAI GAJIRAM
Place of origin

Lack of safety

CITE	MANIAC	ACEN	CY (SMA	11

 Type of SMA
 None
 Agency Name
 NULL

 SMA Contact Name
 NULL
 Phone Number
 NULL

SERVICES	,
SHELTER	

% families living outside (no shelter)	None	Most needed NFIs	Mosquito nets
% families living in emergency shelter	None	% HHs with mosquito nets	<50%
% families living in makeshift shelter	>75%	% HHs with access to safe cooking facilities	<50%
% families living indoors (solid walls)	<25%	% HHs with access to electricity	None

HEALTH

Location of health facilities/services	Off-site (<3 km)	Access to health facility/services	Yes
Health facilities/services provider	NGO	Most prevalent health problems	Malaria

None

None

WASH

Location of site's main water source	On-site (<10 mn)	Total number functioning toilets	0
Liters of water per person per day	5 - 10 ltr	Separate male/female toilets	No
Main problems with drinking water	None	Separate male/female bathing areas	No

FOOD

Access to 1000	Yes, on site	riequency of food distribution	irregular
Access to market	Yes	Supplementary feeding for pregnant/lactant mothers?	No
Most common source for obtaining food	Cash	Supplementary feeding for children?	No

PROTECTION

EDUCATION		LIVELIHOOD		
Most common type of GBV incident	None	Most reported problem in receiving support	None	
Most common type of security incident	None	Number of child friendly spaces	0	
Main security provider	Self organized	Number of women friendly spaces	0	
Security provided on-site	Yes	GBV referral mechanism in place	No	

Number of families with source of income

Access to income generating activities

39

Yes

COMMUNICATION

% children going to school

Location of nearest education facility

Main source for obtaining information	Local leader/Community leader	Main topic of information requested	Safety and Security





JIGALTA LAWANTI

Site Profile

Safety and Security

DTM Nineria



Site ID	BO_S186
Site Type	Collective Settlement/Centre
Site Classification	Spontaneous
Site Open Date	11-Dec-16
Admin 1	BORNO
Admin 2	NGANZAI
Admin 3	JIGALTA
Latitude	12.361470
Longitude	13.193890

19 104 Round 18 Households (HH) Individuals 31 August 2017

DEMOGRAPHICS						
Age/Sex	<1 year	1-5 years	6-17 years	18-59 years	>60 years	Total
Male	6	9	13	19	2	49
Female	5	8	17	22	3	55
Total	11	17	30	41	5	104

VULNERABLE GROUPS		
Pregnant Women	8	7.7%
Breastfeeding Mothers	15	14.4%
Persons with Physical Disabilities	0	0.0%
Persons with Mental Disabilities	1	1.0%
Single Female Headed Households	2	1.9%
Single Male Headed Households	1	1.0%
Older Persons	5	4.8%
Total	32	30.8%

М			

Place of Origin of Largest IDP Group
Place of Origin of 2nd Largest IDP Group
Area of intended return for Largest IDP Group
Barriers to return home for Largest IDP Group

 BORNO
 MONGUNO
 ZULUM

 BORNO
 MONGUNO
 ZULUM

 Place of origin

Lack of safety

Local leader/Community leader

SITE	MANAGE	MENTAC	SENCY	SMAL
		MENT A		

Main source for obtaining information

Type of SMA	None	Agency Name	NULL
SMA Contact Name	NULL	Phone Number	NULL

SMA Contact Name	NULL	Phone Number		NULL		
SERVICES						
SHELTER						
% families living outside (no shelter)	None	Most needed NFIs		В	lankets/Mats	
% families living in emergency shelter	None	% HHs with mosquito nets			<50%	
% families living in makeshift shelter	>75%	% HHs with access to safe cooking fa	cilities		None	
% families living indoors (solid walls)	None	% HHs with access to electricity			None	
HEALTH						
Location of health facilities/services	None	Access to health facility/services	No			
Health facilities/services provider	None	Most prevalent health problems	RTI			
WASH						
Location of site's main water source	Off-site (<10 mn)	Total number functioning toilets		0		
Liters of water per person per day	5 - 10 ltr	Separate male/female toilets		No		
Main problems with drinking water	None	Separate male/female bathing areas		No		
FOOD						
Access to food	No	Frequency of food distribution		Never		
Access to market	No	Supplementary feeding for pregnant/la	actant mothers?	No		
Most common source for obtaining food	Cultivated	Supplementary feeding for children?		No		
PROTECTION						
Security provided on-site	Yes	GBV referral mechanism in place		No		
Main security provider	Self organized	Number of women friendly spaces		0		
Most common type of security incident	None	Number of child friendly spaces		0		
Most common type of GBV incident	None	Most reported problem in receiving support			None	
EDUCATION		LIVELIHOOD				
Location of nearest education facility	None	Number of families with source of income		12		
% children going to school	None	 Access to income generating activities Yes				
COMMUNICATION						



Site ID

Site Type Site Classification

Admin 1

Admin 2

Admin 3 Latitude

Longitude

Site Open Date



BO_S187

Collective Settlement/Centre

Spontaneous

4-Oct-14

BORNO

MAIDUGURI M. C. BOLORI II

11.873160

13.140440

SITE MANAGEMENT AGENCY (SMA)

BENI FARIN GIDA

Site Profile

DTM



 19
 104
 Round 18

 Households (HH)
 Individuals
 31 August 2017

DEMOGRAPHICS						
Age/Sex	<1 year	1-5 years	6-17 years	18-59 years	>60 years	Total
Male	7	12	16	13	2	50
Female	10	9	18	11	6	54
Total	17	21	34	24	8	104

VULNERABLE GROUPS		
Pregnant Women	4	3.8%
Breastfeeding Mothers	8	7.7%
Persons with Physical Disabilities	0	0.0%
Persons with Mental Disabilities	0	0.0%
Single Female Headed Households	6	5.8%
Single Male Headed Households	3	2.9%
Older Persons	8	7.7%
Total	29	27.9%

MOBILITY			
Place of Origin of Largest IDP Group	BORNO	MARTE	MARTE
Place of Origin of 2nd Largest IDP Group	BORNO	BAMA	KASUGULA
Area of intended return for Largest IDP Group	Place of origin		
Barriers to return home for Largest IDP Group	Lack of safety		

Type of SMA None		Agency Name	ne		NULL		
SMA Contact Name	NULL	Phone Number		NULL			
SERVICES							
SHELTER							
% families living outside (no shelter)	None	Most needed NFIs		В	lankets/Mats		
% families living in emergency shelter	None	% HHs with mosquito nets			<75%		
% families living in makeshift shelter	None	% HHs with access to safe cooking fa	cilities		None		
% families living indoors (solid walls)	>75%	% HHs with access to electricity			None		
HEALTH							
Location of health facilities/services	Off-site (>3 km)	Access to health facility/services	Yes				
Health facilities/services provider	Government	Most prevalent health problems	Cough				
WASH							
Location of site's main water source	On-site (<10 mn)	Total number functioning toilets		2			
Liters of water per person per day	10 - 15 ltr	Separate male/female toilets		No			
Main problems with drinking water	None	Separate male/female bathing areas		No			
FOOD							
Access to food	Yes, on site	Frequency of food distribution		Irregular			
Access to market	Yes	Supplementary feeding for pregnant/la	actant mothers?	No			
Most common source for obtaining food	Cash	Supplementary feeding for children?		Yes			
PROTECTION							
Security provided on-site	Yes	GBV referral mechanism in place		Yes			
Main security provider	Police	Number of women friendly spaces		0			
Most common type of security incident	None	Number of child friendly spaces		0			
Most common type of GBV incident	Domestic violence	Most reported problem in receiving su			are given huma	nitarian assistanc	
EDUCATION		LIVELIHOOD					
Location of nearest education facility	Off-site	Number of families with source of inco	Number of families with source of income				
% children going to school	<25%	Access to income generating activities	Access to income generating activities				
COMMUNICATION							
Main source for obtaining information	Local leader/Community leader	Main topic of information requested	Main topic of information requested Access to services			s	





KARANTINA

Site Profile

How to get information

DTM



Collective Settlement/Centre

Spontaneous 4-Oct-14

BORNO MAIDUGURI M. C.

BOLORI II

11.87386013.139880

SITE MANAGEMENT AGENCY (SMA)

Main source for obtaining information

12	74	Round 18
Households (HH)	Individuals	31 August 2017

DEMOGRAPHICS						
Age/Sex	<1 year	1-5 years	6-17 years	18-59 years	>60 years	Total
Male	5	6	10	12	1	34
Female	5	7	16	12	0	40
Total	10	13	26	24	1	74

VULNERABLE GROUPS		
Pregnant Women	1	1.4%
Breastfeeding Mothers	10	13.5%
Persons with Physical Disabilities	0	0.0%
Persons with Mental Disabilities	0	0.0%
Single Female Headed Households	0	0.0%
Single Male Headed Households	0	0.0%
Older Persons	1	1.4%
Tota	l 12	16.2%

Longitude MOBILITY

Site Type Site Classification

Admin 2

Admin 3 Latitude

Site Open Date Admin 1

Place of Origin of Largest IDP Group
BORNO
BAMA
SHEHURI / HAUSARI / MAIRI
Place of Origin of 2nd Largest IDP Group
NULL
NULL
NULL
NULL
NULL
Area of intended return for Largest IDP Group
Barriers to return home for Largest IDP Group
Lack of safety

Local leader/Community leader

Type of SMA	None			Agency Name		NULL		
SMA Contact Name		NULL		Phone Number	e Number		NULL	
SERVICES								
SHELTER								
% families living outs	ide (no shelter)	None		Most needed NFIs		В	lankets/Mats	
% families living in er	mergency shelter	None		% HHs with mosquito nets			>75%	
% families living in m	akeshift shelter	None		% HHs with access to safe cooking fa	cilities		None	
% families living indo	ors (solid walls)	>75%		% HHs with access to electricity			None	
HEALTH	HEALTH							
Location of health fac	cilities/services	Off-site (<3 km)		Access to health facility/services	Yes			
Health facilities/servio	ces provider	Government		Most prevalent health problems	Malaria			
WASH	WASH							
Location of site's mai	in water source	Off-site (<10 mn)		Total number functioning toilets		3		
Liters of water per pe	erson per day	10 - 15 ltr		Separate male/female toilets		No		
Main problems with d	Irinking water	None		Separate male/female bathing areas		No		
FOOD								
Access to food		Yes, on site		Frequency of food distribution		Irregular		
Access to market		Yes		Supplementary feeding for pregnant/la	actant mothers?	Yes		
Most common source	e for obtaining food	Cash		Supplementary feeding for children?		Yes		
PROTECTION								
Security provided on-	-site	Yes		GBV referral mechanism in place		No		
Main security provide	er	Police		Number of women friendly spaces		0		
Most common type o	f security incident	None		Number of child friendly spaces		0		
Most common type o	f GBV incident	None		Most reported problem in receiving su	pport		None	
EDUCATION				LIVELIHOOD				
Location of nearest e	ducation facility	Off-site		Number of families with source of income		13		
% children going to s	chool	<75%		Access to income generating activities	5	Yes		
COMMUNICATION								





ADMIN BLOCK

Site Profile

Nο

DTM



Camp

Spontaneous

2-Aug-16 **BORNO**

MAGUMERI

GAJI GANNA I

12.258370

13.106680

233	1258	Round 18
Households (HH)	Individuals	31 August 201

DEMOGRAPHICS						
Age/Sex	<1 year	1-5 years	6-17 years	18-59 years	>60 years	Total
Male	28	108	201	250	28	615
Female	26	110	238	240	29	643
Total	54	218	439	490	57	1,258

VULNERABLE GROUPS		
Pregnant Women	43	3.4%
Breastfeeding Mothers	63	5.0%
Persons with Physical Disabilities	5	0.4%
Persons with Mental Disabilities	0	0.0%
Single Female Headed Households	37	2.9%
Single Male Headed Households	18	1.4%
Older Persons	57	4.5%
To	tal 223	17.7%

М	o	ВΙ	LI.	Т١	1	
	_					

Site ID

Site Type Site Classification

Admin 1

Admin 2

Admin 3 Latitude

Longitude

Site Open Date

Place of Origin of Largest IDP Group Place of Origin of 2nd Largest IDP Group Area of intended return for Largest IDP Group Barriers to return home for Largest IDP Group

BORNO MONGUNO MOFIO BORNO MONGUNO SURE Place of origin

Lack of safety

SITE	MANAGEN	MENT AGE	MCY	SMAL
	HAIVA CEI	HEIVI ACE	1401	

Type of SMA None Agency Name NULL SMA Contact Name NULL Phone Number NULL

SHELTER	
% families living outside (no shelter)	None
% families living in emergency shelter	>75%

% families living outside (no shelter)	None	Most needed NFIs	Kitchen sets
% families living in emergency shelter	>75%	% HHs with mosquito nets	<25%
% families living in makeshift shelter	<25%	% HHs with access to safe cooking facilities	None
% families living indoors (solid walls)	None	% HHs with access to electricity	None

HEALTH

SERVICES

Location of health facilities/services On-site (<3 km) Access to health facility/services Yes Health facilities/services provider INGO Most prevalent health problems Cough

Yes

WASH

Location of site's main water source Total number functioning toilets On-site (<10 mn) 10 Liters of water per person per day 10 - 15 ltr Separate male/female toilets No Main problems with drinking water Odor/smell Separate male/female bathing areas No

FOOD

Frequency of food distribution Access to food Yes, on site Irregular Access to market Yes Supplementary feeding for pregnant/lactant mothers? Yes Most common source for obtaining food Distribution Supplementary feeding for children? Yes

PROTECTION

Security provided on-site

Main security provider Self organized Number of women friendly spaces 0 Number of child friendly spaces Most common type of security incident None Most reported problem in receiving support Most common type of GBV incident None None **EDUCATION** LIVELIHOOD

GBV referral mechanism in place

Location of nearest education facility Number of families with source of income 10 Off-site % children going to school Access to income generating activities None Yes

COMMUNICATION

Main source for obtaining information Military official Main topic of information requested Other relief assistance





CENTRAL PRIMARY SCHOOL

Site Profile

DTM



Collective Settlement/Centre

Spontaneous 11-Sep-16

BORNO MAGUMERI

GAJI GANNA I

12.251080

13.103780

104	521	Round 18
Households (HH)	Individuals	31 August 2017

DEMOGRAPHICS						
Age/Sex	<1 year	1-5 years	6-17 years	18-59 years	>60 years	Total
Male	20	60	47	94	4	225
Female	31	91	66	107	1	296
Total	51	151	113	201	5	521

VULNERABLE GROUPS		
Pregnant Women	30	5.8%
Breastfeeding Mothers	65	12.5%
Persons with Physical Disabilities	2	0.4%
Persons with Mental Disabilities	0	0.0%
Single Female Headed Households	0	0.0%
Single Male Headed Households	0	0.0%
Older Persons	5	1.0%
Total	102	19.6%

Longitude						
MOBILITY						

Site Type Site Classification

Admin 2

Admin 3

Latitude

Site Open Date Admin 1

Place of Origin of Largest IDP Group
BORNO
NGANZAI
MIYE

Place of Origin of 2nd Largest IDP Group
BORNO
MONGUNO
DAMAKULI

Area of intended return for Largest IDP Group
Barriers to return home for Largest IDP Group
Accessibility

CITE	MANIA	CEMENT	AGENCY	/CM/A\

Type of SMA	None	Agency Name	NULL
SMA Contact Name	NULL	Phone Number	NULL

OWN Contact Hame		1 Hono Hambon				
SERVICES						
SHELTER						
% families living outside (no shelter)	None	Most needed NFIs		Bu	Bucket/Jerry Can	
% families living in emergency shelter	None	% HHs with mosquito nets			<25%	
% families living in makeshift shelter	<50%	% HHs with access to safe cooking fa	cilities		None	
% families living indoors (solid walls)	<75%	% HHs with access to electricity			None	
HEALTH						
Location of health facilities/services	Off-site (<3 km)	Access to health facility/services	Yes			
Health facilities/services provider	INGO	Most prevalent health problems	Skin disease			
WASH						
Location of site's main water source	Off-site (<10 mn)	Total number functioning toilets		5		
Liters of water per person per day	10 - 15 ltr	Separate male/female toilets		No		
Main problems with drinking water	Odor/smell	Separate male/female bathing areas		No		
FOOD						
Access to food	Yes, on site	Frequency of food distribution		Irregular		
Access to market	Yes	Supplementary feeding for pregnant/la	Supplementary feeding for pregnant/lactant mothers?			
Most common source for obtaining food	Distribution	Supplementary feeding for children?		Yes		
PROTECTION						
Security provided on-site	Yes	GBV referral mechanism in place		No		
Main security provider	Self organized	Number of women friendly spaces		0		
Most common type of security incident	None	Number of child friendly spaces		0		
Most common type of GBV incident	None	Most reported problem in receiving su	ipport		None	
EDUCATION		LIVELIHOOD				
Location of nearest education facility	None	Number of families with source of inco	ome	5		
% children going to school	None	Access to income generating activities	Access to income generating activities			
COMMUNICATION						
Main source for obtaining information	Military official	Main topic of information requested		Other	relief assistand	ce





GGSS QUARTERS

Site Profile

DTM



1211 224 Round 18 Households (HH) Individuals 31 August 2017

DEMOGRAPHICS						
Age/Sex	<1 year	1-5 years	6-17 years	18-59 years	>60 years	Total
Male	52	180	221	242	33	728
Female	57	123	126	158	19	483
Total	109	303	347	400	52	1,211

MOFIO

VULNERABLE GROUPS			
Pregnant Women		32	2.6%
Breastfeeding Mothers		138	11.4%
Persons with Physical Disabilities		8	0.7%
Persons with Mental Disabilities		0	0.0%
Single Female Headed Households		21	1.7%
Single Male Headed Households		3	0.2%
Older Persons		52	4.3%
To	otal	254	21.0%

Site Type	Collective Settlement/Centre
Site Classification	Spontaneous
Site Open Date	21-Aug-16
Admin 1	BORNO
Admin 2	MAGUMERI
Admin 3	GAJI GANNA I
Latitude	12.253950
Longitude	13.099070

MOBILITY

BORNO MONGUNO Place of Origin of Largest IDP Group BORNO MARTE MARTE Place of Origin of 2nd Largest IDP Group Place of origin Area of intended return for Largest IDP Group Lack of safety Barriers to return home for Largest IDP Group

SITE MANAGEMENT AGENCY (SMA)

Type of SMA None Agency Name NULL SMA Contact Name NULL Phone Number NULL

SIMA Contact Name	NOLL Frione Number		NULL				
SERVICES							
SHELTER							
% families living outside (no shelter)	None	Most needed NFIs	Most needed NFIs		Kitchen sets		
% families living in emergency shelter	None	% HHs with mosquito nets	% HHs with mosquito nets		None		
% families living in makeshift shelter	<50%	% HHs with access to safe cooking fa	% HHs with access to safe cooking facilities		None		
% families living indoors (solid walls)	<75%	% HHs with access to electricity	% HHs with access to electricity		None		
HEALTH							
Location of health facilities/services	On-site (<3 km)	Access to health facility/services	Yes				
Health facilities/services provider	INGO	Most prevalent health problems	Cough				
WASH							
Location of site's main water source	On-site (<10 mn)	Total number functioning toilets	Total number functioning toilets				
Liters of water per person per day	10 - 15 ltr	Separate male/female toilets	Separate male/female toilets				
Main problems with drinking water	Odor/smell	Separate male/female bathing areas	Separate male/female bathing areas				
FOOD							
Access to food	Yes, on site	Frequency of food distribution	Frequency of food distribution				
Access to market	Yes	Supplementary feeding for pregnant/l	Supplementary feeding for pregnant/lactant mothers?				
Most common source for obtaining food	Distribution	Supplementary feeding for children?	Supplementary feeding for children?				
PROTECTION							
Security provided on-site	Yes	GBV referral mechanism in place	GBV referral mechanism in place				
Main security provider	Self organized	Number of women friendly spaces	Number of women friendly spaces				
Most common type of security incident	None	Number of child friendly spaces	Number of child friendly spaces				
Most common type of GBV incident	None	Most reported problem in receiving si	Most reported problem in receiving support		None		
EDUCATION		LIVELIHOOD					
Location of nearest education facility	On-site	Number of families with source of inc	Number of families with source of income				
% children going to school	<25%	Access to income generating activities	Access to income generating activities				
COMMUNICATION							
Main source for obtaining information	Military official	Main topic of information requested	Main topic of information requested		Other relief assistance		



Maiduguri-Potiskum Road

Site ID

Site Type Site Classification

Admin 2

Admin 3 Latitude

Longitude

Site Open Date Admin 1



BO_S193

Collective Settlement/Centre

Spontaneous 16-Jan-17

> BORNO KAGA

BENISHEIKH

11.810690

12.484830

SITE MANAGEMENT AGENCY (SMA)

Main source for obtaining information

Friends, neighbors and family

FULATARI LAMIDO CAMP

Site Profile

Situation in areas of origin

DTM



 109
 547
 Round 18

 Households (HH)
 Individuals
 31 August 2017

DEMOGRA	APHICS					
Age/Sex	<1 year	1-5 years	6-17 years	18-59 years	>60 years	Total
Male	23	48	81	111	10	273
Female	15	55	84	109	11	274
Total	38	103	165	220	21	547

VULNERABLE GROUPS		
Pregnant Women	13	2.4%
Breastfeeding Mothers	43	7.9%
Persons with Physical Disabilities	0	0.0%
Persons with Mental Disabilities	0	0.0%
Single Female Headed Households	13	2.4%
Single Male Headed Households	9	1.6%
Older Persons	21	3.8%
Tot	al 99	18.1%

MOBILITY			
Place of Origin of Largest IDP Group	BORNO	KAGA	BENISHEIKH
Place of Origin of 2nd Largest IDP Group	NULL	NULL	NULL
Area of intended return for Largest IDP Group	Place of origin		
Barriers to return home for Largest IDP Group	Lack of safety		

OTTE MANAGEMENT AGENOT (OM)	7					
Type of SMA	None Agency I			NULL	NULL	
SMA Contact Name	NULL	Phone Number			NULL	
SERVICES						
SHELTER						
% families living outside (no shelter)	None	Most needed NFIs		BI	ankets/Mats	
% families living in emergency shelter	>75%	% HHs with mosquito nets			<50%	
% families living in makeshift shelter	<25%	% HHs with access to safe cooking fa	cilities		>75%	
% families living indoors (solid walls)	None	% HHs with access to electricity			None	
HEALTH						
Location of health facilities/services	Off-site (<3 km)	Access to health facility/services	Yes			
Health facilities/services provider	INGO	Most prevalent health problems	Malaria			
WASH						
Location of site's main water source	On-site (<10 mn)	Total number functioning toilets		0		
Liters of water per person per day	10 - 15 ltr	Separate male/female toilets		No		
Main problems with drinking water	None	Separate male/female bathing areas		No		
FOOD						
Access to food	Yes, on site	Frequency of food distribution		Irregular		
Access to market	Yes	Supplementary feeding for pregnant/la	actant mothers?	No		
Most common source for obtaining food	Cash	Supplementary feeding for children?		No		
PROTECTION						
Security provided on-site	Yes	GBV referral mechanism in place		Yes		
Main security provider	Military	Number of women friendly spaces		0		
Most common type of security incident	None	Number of child friendly spaces				
Most common type of GBV incident	None	Most reported problem in receiving su	Most reported problem in receiving support Not enough assistance for all entitled		all entitled	
EDUCATION		LIVELIHOOD				
Location of nearest education facility	Off-site	Number of families with source of inco	Number of families with source of income			
% children going to school	None	Access to income generating activities	3	Yes		
COMMUNICATION						





BO_S195

Collective Settlement/Centre

Spontaneous 1-Apr-16

> BORNO JERE

DUSUMAN

11.869460

13.241080

MUNA KORI BULA YALAYE

Site Profile

Situation in areas of origin

DTM

Nigeria



115	659	Round 18
Households (HH)	Individuals	31 August 2017

DEMOGRA	APHICS					
Age/Sex	<1 year	1-5 years	6-17 years	18-59 years	>60 years	Total
Male	8	52	90	129	14	293
Female	12	63	111	159	21	366
Total	20	115	201	288	35	659

VULNERABLE GROUPS		
Pregnant Women	21	3.2%
Breastfeeding Mothers	66	10.0%
Persons with Physical Disabilities	2	0.3%
Persons with Mental Disabilities	5	0.8%
Single Female Headed Households	20	3.0%
Single Male Headed Households	2	0.3%
Older Persons	35	5.3%
То	tal 151	22.9%

Longitude MOBILITY

Site ID

Site Type Site Classification

Admin 2

Admin 3

Latitude

Site Open Date Admin 1

Place of Origin of Largest IDP Group

BORNO

BAMA

GULUMBA / JUKKURI / BATRA

Place of Origin of 2nd Largest IDP Group

BORNO

NULL

NULL

Area of intended return for Largest IDP Group

Place of origin

Barriers to return home for Largest IDP Group

House damaged/destroyed

Local leader/Community leader

CITI	- 144 A B	IACEMI	ENT AG	CMMA

Main source for obtaining information

Type of SMA	None	Agency Name	NULL
SMA Contact Name	NULL	Phone Number	NULL

SERVICES						
SHELTER						
% families living outside (no shelter)	None	Most needed NFIs	Most needed NFIs		Kitchen sets	
% families living in emergency shelter	<50%	% HHs with mosquito nets			<25%	
% families living in makeshift shelter	<75%	% HHs with access to safe cooking fac	cilities		<25%	
% families living indoors (solid walls)	None	% HHs with access to electricity			None	
HEALTH						
Location of health facilities/services	On-site (<3 km)	Access to health facility/services	Yes			
Health facilities/services provider	INGO	Most prevalent health problems	Malaria			
WASH						
Location of site's main water source	Off-site (<10 mn)	Total number functioning toilets		6		
Liters of water per person per day	5 - 10 ltr	Separate male/female toilets	Separate male/female toilets			
Main problems with drinking water	None	Separate male/female bathing areas		Yes		
FOOD						
Access to food	Yes, on site	Frequency of food distribution		Once a month		
Access to market	Yes	Supplementary feeding for pregnant/lac	ctant mothers?	Yes		
Most common source for obtaining food	Distribution	Supplementary feeding for children?		No		
PROTECTION						
Security provided on-site	Yes	GBV referral mechanism in place		No		
Main security provider	Self organized	Number of women friendly spaces		0		
Most common type of security incident	None	Number of child friendly spaces		0		
Most common type of GBV incident	None	Most reported problem in receiving sup	pport		None	
EDUCATION		LIVELIHOOD				
Location of nearest education facility	On-site	Number of families with source of income 50				
% children going to school	<25%	Access to income generating activities		Yes		
COMMUNICATION						





CUSTOM HOUSE 2

Site Profile

DTM



595 3577 Round 18 Households (HH) Individuals 31 August 2017

DEMOGR/	APHICS					
Age/Sex	<1 year	1-5 years	6-17 years	18-59 years	>60 years	Total
Male	68	358	480	611	96	1,613
Female	79	432	609	726	118	1,964
Total	147	790	1,089	1,337	214	3,577

Site ID	BO_S196
Site Type	Collective Settlement/Centre
Site Classification	Spontaneous
Site Open Date	3-Mar-16
Admin 1	BORNO
Admin 2	JERE
Admin 3	DUSUMAN
Latitude	11.887530
Longitude	13.282340

VULNERABLE GROUPS		
Pregnant Women	73	2.0%
Breastfeeding Mothers	167	4.7%
Persons with Physical Disabilities	10	0.3%
Persons with Mental Disabilities	2	0.1%
Single Female Headed Households	85	2.4%
Single Male Headed Households	10	0.3%
Older Persons	214	6.0%
То	tal 561	15.7%

WORLITT			
Place of Origin of Largest IDP Group	BORNO	MAFA	NULL
Place of Origin of 2nd Largest IDP Group	BORNO	MAFA	NULL
Area of intended return for Largest IDP Group	Place of origin		
Barriers to return home for Largest IDP Group	House damaged/destroyed		

SITE MANAGEMENT AGENCY (SMA)			
Type of SMA	INGO	Agency Name	UNICEF/SEMA
SMA Contact Name	UNICEF/SEMA	Phone Number	9079988272

SMA Contact Name	JNICEF/SEMA	Phone Number	90/99882/2			
SERVICES						
SHELTER						
% families living outside (no shelter)	None	Most needed NFIs		BI	lankets/Mats	
% families living in emergency shelter	None	% HHs with mosquito nets			<75%	
% families living in makeshift shelter	>75%	% HHs with access to safe cooking fa	cilities		None	
% families living indoors (solid walls)	<25%	% HHs with access to electricity			None	
HEALTH						
Location of health facilities/services	On-site (<3 km)	Access to health facility/services	Yes			
Health facilities/services provider	INGO	Most prevalent health problems	Cough			
WASH						
Location of site's main water source	On-site (<10 mn)	Total number functioning toilets		65		
Liters of water per person per day	10 - 15 ltr	Separate male/female toilets	Separate male/female toilets			
Main problems with drinking water	None	Separate male/female bathing areas	Separate male/female bathing areas			
FOOD						
Access to food	Yes, on site	Frequency of food distribution		Once a week		
Access to market	Yes	Supplementary feeding for pregnant/la	actant mothers?	No		
Most common source for obtaining food	Cash	Supplementary feeding for children?		No		
PROTECTION						
Security provided on-site	Yes	GBV referral mechanism in place		No		
Main security provider	Self organized	Number of women friendly spaces		0		
Most common type of security incident	None	Number of child friendly spaces		0		
Most common type of GBV incident	None	Most reported problem in receiving su	pport		None	
EDUCATION		LIVELIHOOD				
Location of nearest education facility	On-site	Number of families with source of inco	ome	52		
% children going to school	<50%	Access to income generating activities	S	Yes		
COMMUNICATION						
Main source for obtaining information	Friends, neighbors and family	Main topic of information requested			Distribution	





ALHAJI ADAM HOUSE 2

Site Profile

Distribution

DTM

lineria



Collective Settlement/Centre

Spontaneous 1-Jan-15

> BORNO JERE

MASHAMARI

11.844180

13.186120

31	161	Round 18
Households (HH)	Individuals	31 August 2017

DEMOGRAPHICS						
Age/Sex	<1 year	1-5 years	6-17 years	18-59 years	>60 years	Total
Male	6	17	29	26	7	85
Female	7	21	26	14	8	76
Total	13	38	55	40	15	161

VULNERABLE GROUPS		
Pregnant Women	2	1.2%
Breastfeeding Mothers	14	8.7%
Persons with Physical Disabilities	1	0.6%
Persons with Mental Disabilities	0	0.0%
Single Female Headed Households	3	1.9%
Single Male Headed Households	0	0.0%
Older Persons	15	9.3%
Tot	al 35	21.7%

Longitude MOBILITY

Site Type Site Classification

Admin 2

Admin 3

Latitude

Site Open Date Admin 1

Place of Origin of Largest IDP Group
Place of Origin of 2nd Largest IDP Group
Area of intended return for Largest IDP Group
Barriers to return home for Largest IDP Group

BORNO MAFA LOSKURI
BORNO MARTE MARTE
Place of origin
Lack of safety

SITE I	MANAGE	MENT A	GENCY	(SMA)	
	MANAGE	WILIT A	OLIVOI		

Main source for obtaining information

Local leader/Community leader

 Type of SMA
 None
 Agency Name
 NULL

 SMA Contact Name
 NULL
 Phone Number
 NULL

SMA Contact Name	NULL	Phone Number	NULL			
SERVICES						
SHELTER						
% families living outside (no shelter)	<25%	Most needed NFIs	Most needed NFIs		lankets/Mats	
% families living in emergency shelter	None	% HHs with mosquito nets			<25%	
% families living in makeshift shelter	>75%	% HHs with access to safe cooking fa	cilities		None	
% families living indoors (solid walls)	None	% HHs with access to electricity			None	
HEALTH						
Location of health facilities/services	Off-site (<3 km)	Access to health facility/services	Yes			
Health facilities/services provider	Government	Most prevalent health problems	Malaria			
WASH						
Location of site's main water source	Off-site (>10 mn)	Total number functioning toilets		2		
Liters of water per person per day	10 - 15 ltr	Separate male/female toilets		No		
Main problems with drinking water	None	Separate male/female bathing areas		No		
FOOD						
Access to food	Yes, off site	Frequency of food distribution		Irregular		
Access to market	Yes	Supplementary feeding for pregnant/la	ctant mothers?	No		
Most common source for obtaining food	Cash	Supplementary feeding for children?		No		
PROTECTION						
Security provided on-site	No	GBV referral mechanism in place		No		
Main security provider	None	Number of women friendly spaces		0		
Most common type of security incident	None	Number of child friendly spaces		0		
Most common type of GBV incident	None	Most reported problem in receiving su	pport	Not enough a	assistance for	all entitled
EDUCATION		LIVELIHOOD				
Location of nearest education facility	On-site	Number of families with source of inco	Number of families with source of income			
% children going to school	<50%	Access to income generating activities	Access to income generating activities			
COMMUNICATION						



Site ID

Site Type Site Classification

Admin 1

Admin 2

Admin 3

Latitude

Longitude

Site Open Date

MUSINE

Site Profile



Nigeria



BO_S198 Camp

Spontaneous

NULL

BORNO MAIDUGURI M. C.

MAISANDARI

11.801600

13.134880

SITE MANAGEMENT AGENCY (SMA)

33	160	Round 18
Households (HH)	Individuals	31 August 2017

DEMOGRAPHICS						
Age/Sex	<1 year	1-5 years	6-17 years	18-59 years	>60 years	Total
Male	9	10	28	17	13	77
Female	10	11	31	20	11	83
Total	19	21	59	37	24	160

VULNERABLE GROUPS		
Pregnant Women	10	6.3%
Breastfeeding Mothers	26	16.3%
Persons with Physical Disabilities	1	0.6%
Persons with Mental Disabilities	0	0.0%
Single Female Headed Households	16	10.0%
Single Male Headed Households	0	0.0%
Older Persons	24	15.0%
То	tal 77	48.1%

MOBILITY			
Place of Origin of Largest IDP Group	BORNO	BAMA	SHEHURI / HAUSARI / MAIRI
Place of Origin of 2nd Largest IDP Group	BORNO	DAMBOA	NULL
	Diago of origin		

Area of intended return for Largest IDP Group

Barriers to return home for Largest IDP Group

Lack of safety

Type of SMA	None	Agency Name		NULL		
SMA Contact Name	NULL	Phone Number		NULL		
SERVICES						
SHELTER						
% families living outside (no shelter)	None	Most needed NFIs		ВІ	lankets/Mats	
% families living in emergency shelter	None	% HHs with mosquito nets			<50%	
% families living in makeshift shelter	>75%	% HHs with access to safe cooking fa	cilities		<75%	
% families living indoors (solid walls)	None	% HHs with access to electricity			None	
HEALTH						
Location of health facilities/services	Off-site (<3 km)	Access to health facility/services	Yes			
Health facilities/services provider	INGO	Most prevalent health problems	Malaria			
WASH						
Location of site's main water source	Off-site (<10 mn)	Total number functioning toilets		8		
Liters of water per person per day	>15 ltr	Separate male/female toilets		No		
Main problems with drinking water	None	Separate male/female bathing areas		No		
FOOD						
Access to food	Yes, on site	Frequency of food distribution		Irregular		
Access to market	No	Supplementary feeding for pregnant/la	actant mothers?	No		
Most common source for obtaining food	Distribution	Supplementary feeding for children?		Yes		
PROTECTION						
Security provided on-site	Yes	GBV referral mechanism in place		Yes		
Main security provider	Self organized	Number of women friendly spaces		0		
Most common type of security incident	None	Number of child friendly spaces		0		
Most common type of GBV incident	None	Most reported problem in receiving su	pport		None	
EDUCATION		LIVELIHOOD				
Location of nearest education facility	Off-site	Number of families with source of income		29		
% children going to school	<50%	Access to income generating activities	5	Yes		
COMMUNICATION						
Main source for obtaining information	Local leader/Community leader	Main topic of information requested		F	Registration	



KURU CAMP

Site Profile



Nigeria



 50
 240
 Round 18

 Households (HH)
 Individuals
 31 August 2017

DEMOGRAPHICS						
Age/Sex	<1 year	1-5 years	6-17 years	18-59 years	>60 years	Total
Male	3	24	48	22	12	109
Female	6	23	57	29	16	131
Total	9	47	105	51	28	240

VULNERABLE GROUPS			
Pregnant Women		7	2.9%
Breastfeeding Mothers		14	5.8%
Persons with Physical Disabilities		0	0.0%
Persons with Mental Disabilities		0	0.0%
Single Female Headed Households		14	5.8%
Single Male Headed Households		2	0.8%
Older Persons		28	11.7%
	Total	65	27.1%

Site ID	BO_S199
Site Type	Collective Settlement/Centre
Site Classification	Spontaneous
Site Open Date	NULL
Admin 1	BORNO
Admin 2	MAIDUGURI M. C.
Admin 3	MAISANDARI
Latitude	11.799390
Longitude	13.136170

MOBILITY

Place of Origin of Largest IDP Group
Place of Origin of 2nd Largest IDP Group
Area of intended return for Largest IDP Group
Barriers to return home for Largest IDP Group

BORNO KONDUGA NYALERI/SANDIA/YEJIWA
BORNO NULL NULL
Place of origin

Lack of safety

SITE MANAGEMENT AGENCY	(SMA)

 Type of SMA
 None
 Agency Name
 NULL

 SMA Contact Name
 NULL
 Phone Number
 NULL

SERVICES						
SHELTER						
% families living outside (no shelter)	None	Most needed NFIs		Mosquito nets		
% families living in emergency shelter	<25%	% HHs with mosquito nets			<75%	
% families living in makeshift shelter	<75%	% HHs with access to safe cooking fa	cilities		<75%	
% families living indoors (solid walls)	<25%	% HHs with access to electricity			<50%	
HEALTH						
Location of health facilities/services	On-site (<3 km)	Access to health facility/services	Yes			
Health facilities/services provider	INGO	Most prevalent health problems	Fever			
WASH						
Location of site's main water source	Off-site (<10 mn)	Total number functioning toilets	Total number functioning toilets			
Liters of water per person per day	>15 ltr	Separate male/female toilets	Separate male/female toilets			
Main problems with drinking water	None	Separate male/female bathing areas	Separate male/female bathing areas			
FOOD						
Access to food	Yes, on site	Frequency of food distribution		Irregular		
Access to market	No	Supplementary feeding for pregnant/la	actant mothers?	No		
Most common source for obtaining food	Distribution	Supplementary feeding for children?		Yes		
PROTECTION						
Security provided on-site	Yes	GBV referral mechanism in place		Yes		
Main security provider	Self organized	Number of women friendly spaces	Number of women friendly spaces			
Most common type of security incident	None	Number of child friendly spaces		0		
Most common type of GBV incident	None	Most reported problem in receiving su	pport		None	
EDUCATION		LIVELIHOOD				

COMMUNICATION	

Location of nearest education facility

% children going to school

Main source for obtaining information Friends, neighbors and family Main topic of information requested Distribution

On-site <25%

Number of families with source of income

Access to income generating activities

49

Yes

SHUWARI

Site Profile

DTM



Collective Settlement/Centre

Spontaneous NULL

BORNO

KONDUGA DALORI / WANORI

11.780660

13.214560

64	327	Round 18
Households (HH)	Individuals	31 August 2017

DEMOGRAPHICS						
Age/Sex	<1 year	1-5 years	6-17 years	18-59 years	>60 years	Total
Male	8	32	44	51	13	148
Female	11	40	54	63	11	179
Total	19	72	98	114	24	327

NULL

NULL

VULNERABLE GROUPS		
Pregnant Women	22	6.7%
Breastfeeding Mothers	28	8.6%
Persons with Physical Disabilities	6	1.8%
Persons with Mental Disabilities	7	2.1%
Single Female Headed Households	13	4.0%
Single Male Headed Households	7	2.1%
Older Persons	24	7.3%
Tota	107	32.7%

Longitude
MOBILITY

Site Type Site Classification

Admin 1 Admin 2

Admin 3

Latitude

Site Open Date

Place of Origin of Largest IDP Group

Place of Origin of 2nd Largest IDP Group

Area of intended return for Largest IDP Group

Barriers to return home for Largest IDP Group

Lack of safety

				۰
CITE	MANIAC	ACEN	CY (SMA)	

Type of SMA	None	Agency Name	NULL
SMA Contact Name	NULL	Phone Number	NULL

BAMA

NULL

SERVICES						
SHELTER						
% families living outside (no shelter)	None	Most needed NFIs	Most needed NFIs		Blankets/Mats	
% families living in emergency shelter	None	% HHs with mosquito nets			<25%	
% families living in makeshift shelter	>75%	% HHs with access to safe cooking fa	cilities		<25%	
% families living indoors (solid walls)	None	% HHs with access to electricity			None	
HEALTH						
Location of health facilities/services	On-site (<3 km)	Access to health facility/services	Yes			
Health facilities/services provider	INGO	Most prevalent health problems	Cough			
WASH						
Location of site's main water source	Off-site (<10 mn)	Total number functioning toilets		0		
Liters of water per person per day	10 - 15 ltr	Separate male/female toilets		No		
Main problems with drinking water	None	Separate male/female bathing areas		No		
FOOD						
Access to food	No	Frequency of food distribution		Never		
Access to market	No	Supplementary feeding for pregnant/la	actant mothers?	No		
Most common source for obtaining food	Cultivated	Supplementary feeding for children?		No		
PROTECTION						
Security provided on-site	Yes	GBV referral mechanism in place		No		
Main security provider	Self organized	Number of women friendly spaces		0		
Most common type of security incident	None	Number of child friendly spaces		0		
Most common type of GBV incident	None	Most reported problem in receiving su	pport		None	
EDUCATION		LIVELIHOOD				
Location of nearest education facility	Off-site	Number of families with source of inco	ome	0		
% children going to school	<25%	Access to income generating activities	S	Yes		
COMMUNICATION						
Main source for obtaining information	Friends, neighbors and family	Main topic of information requested		Saf	ety and Security	



SITE MANAGEMENT AGENCY (SMA)

% children going to school

Main source for obtaining information

COMMUNICATION

DALORIMA

Site Profile

DTM



84	450	Round 18
Households (HH)	Individuals	31 August 2017

DEMOGRAPHICS						
Age/Sex	<1 year	1-5 years	6-17 years	18-59 years	>60 years	Total
Male	12	44	61	71	18	206
Female	13	55	74	86	16	244
Total	25	99	135	157	34	450

Site ID	BO_S201
Site Type	Collective Settlement/Centre
Site Classification	Spontaneous
Site Open Date	NULL
Admin 1	BORNO
Admin 2	KONDUGA
Admin 3	DALORI / WANORI
Latitude	11.748000
Longitude	13.263390

MORILITY			
Place of Origin of Largest IDP Group	BORNO	JERE	DALA LAWANTI
Place of Origin of 2nd Largest IDP Group	BORNO	KONDUGA	DALORI / WANORI
Area of intended return for Largest IDP Group	return for Largest IDP Group Place of origin		
Barriers to return home for Largest IDP Group	Lack of safety		

<50%

Friends, neighbors and family

Type of SMA	f SMA None			NULL		
SMA Contact Name	NULL	Phone Number		NULL		
SERVICES						
SHELTER						
% families living outside (no shelter)	None	Most needed NFIs		1	Mosquito nets	
% families living in emergency shelter	None	% HHs with mosquito nets			<25%	
% families living in makeshift shelter	>75%	% HHs with access to safe cooking	facilities		<25%	
% families living indoors (solid walls)	<25%	% HHs with access to electricity			<25%	
HEALTH						
Location of health facilities/services	On-site (<3 km)	Access to health facility/services	Yes			
Health facilities/services provider	INGO	Most prevalent health problems	Cough			
WASH						
Location of site's main water source	Off-site (<10 mn)	Total number functioning toilets		0		
Liters of water per person per day	10 - 15 ltr	Separate male/female toilets	Separate male/female toilets			
Main problems with drinking water	None	Separate male/female bathing area	Separate male/female bathing areas			
FOOD						
Access to food	Yes, on site	Frequency of food distribution		Irregular		
Access to market	No	Supplementary feeding for pregnan	/lactant mothers?	Yes		
Most common source for obtaining food	Distribution	Supplementary feeding for children		Yes		
PROTECTION						
Security provided on-site	Yes	GBV referral mechanism in place		No		
Main security provider	Self organized	Number of women friendly spaces	Number of women friendly spaces			
Most common type of security incident	None	Number of child friendly spaces	Number of child friendly spaces			
Most common type of GBV incident	None	Most reported problem in receiving	Most reported problem in receiving support		None	
EDUCATION		LIVELIHOOD				
Location of nearest education facility	Off-site	Number of families with source of in	come	0		

Access to income generating activities

Main topic of information requested

Yes

Distribution



FANNAMARI

Site Profile

DTM



 123
 634
 Round 18

 Households (HH)
 Individuals
 31 August 2017

DEMOGRAPHICS						
Age/Sex	<1 year	1-5 years	6-17 years	18-59 years	>60 years	Total
Male	16	63	86	99	25	289
Female	20	76	104	122	23	345
Total	36	139	190	221	48	634

Site ID	BO_S202
Site Type	Collective Settlement/Centre
Site Classification	Spontaneous
Site Open Date	7-Jul-16
Admin 1	BORNO
Admin 2	KONDUGA
Admin 3	DALORI / WANORI
Latitude	11.749040
Longitude	13.259890

VULNERABLE GROUPS		
Pregnant Women	43	6.8%
Breastfeeding Mothers	55	8.7%
Persons with Physical Disabilities	4	0.6%
Persons with Mental Disabilities	3	0.5%
Single Female Headed Households	21	3.3%
Single Male Headed Households	9	1.4%
Older Persons	48	7.6%
Total	183	28.9%

Place of Origin of Largest IDP Group
Place of Origin of 2nd Largest IDP Group
Area of intended return for Largest IDP Group
Barriers to return home for Largest IDP Group

BORNO JERE ALAU

NULL NULL NULL

Place of origin

Lack of safety

SITE MANAGEMENT AGENCY (SMA)		
Type of SMA	No	10

 Type of SMA
 None
 Agency Name
 NULL

 SMA Contact Name
 NULL
 Phone Number
 NULL

SERVICES
SHELTER

MOBILITY

% families living outside (no shelter)	None	Most needed NFIs	Mosquito nets
% families living in emergency shelter	None	% HHs with mosquito nets	<25%
% families living in makeshift shelter	>75%	% HHs with access to safe cooking facilities	<25%
% families living indoors (solid walls)	None	% HHs with access to electricity	None

HEALTH

Location of health facilities/services	On-site (<3 km)	Access to health facility/services	Yes
Health facilities/services provider	INGO	Most prevalent health problems	Malaria

Off-site

WASH

Location of site's main water source	Off-site (<10 mn)	Total number functioning toilets	0
Liters of water per person per day	10 - 15 ltr	Separate male/female toilets	No
Main problems with drinking water	Taste	Separate male/female bathing areas	No

FOOD

Access to food	Yes, on site	Frequency of food distribution	Irregular
Access to market	Yes	Supplementary feeding for pregnant/lactant mothers?	Yes
Most common source for obtaining food	Distribution	Supplementary feeding for children?	Yes

PROTECTION

EDUCATION		LIVELIHOOD			
Most common type of GBV incident	None	Most reported problem in receiving support		None	
Most common type of security incident	None	Number of child friendly spaces	0		
Main security provider	Self organized	Number of women friendly spaces	0		
Security provided on-site	Yes	GBV referral mechanism in place	No		

Number of families with source of income

Access to income generating activities

20

Yes

COMMUNICATION

% children going to school

Location of nearest education facility

Main source for obtaining information	Local leader/Community leader	Main topic of information requested	Situation in areas of origin



FULATARI CAMP

Site Profile

Distribution

DTM



Collective Settlement/Centre

Planned

NULL

BORNO

MONGUNO MONGUNO

11.675350

13.601720

185	580	Round 18
Households (HH)	Individuals	31 August 2017

DEMOGRAPHICS						
Age/Sex	<1 year	1-5 years	6-17 years	18-59 years	>60 years	Total
Male	16	39	89	118	10	272
Female	19	48	102	126	13	308
Total	35	87	191	244	23	580

VULNERABLE GROUPS		
Pregnant Women	30	5.2%
Breastfeeding Mothers	37	6.4%
Persons with Physical Disabilities	9	1.6%
Persons with Mental Disabilities	2	0.3%
Single Female Headed Households	15	2.6%
Single Male Headed Households	7	1.2%
Older Persons	23	4.0%
То	tal 123	21.2%

Longitude MOBILITY

Site Type Site Classification

Admin 1

Admin 2

Admin 3

Latitude

Site Open Date

Place of Origin of Largest IDP Group
BORNO
KUKAWA
NULL
Place of Origin of 2nd Largest IDP Group
BORNO
MARTE
KIRENOWA
Area of intended return for Largest IDP Group
Barriers to return home for Largest IDP Group
Lack of safety

Local leader/Community leader

CITE	MANIA	CEMENT	AGENCY	/CM/A\

Main source for obtaining information

Type of SMA	None	Agency Name	NULL
SMA Contact Name	NULL	Phone Number	NULL

Second Color Seco	SMA Contact Name	NULL	Phone Number		NULL		
Most needed NFIs Mosquito nets Most needed NFIs Mosquito nets Mosquito nets Mosquito nets Mosquito nets Mosquito nets Access to safe cooking facilities Access to safe social facilities/services Yes Most prevalent health facility/services Yes Most prevalent health facility/services Yes Most prevalent health problems Malaria Access to safe social facilities/services Access to facilities/services provider None Access to food Yes, on site Frequency of food distribution Irregular Access to market Yes Supplementary feeding for pregnant/lactant mothers? Yes Access to market Yes Supplementary feeding for children? Yes PROTECTION Security provided on-site Yes GBV referral mechanism in place No Most common type of security incident None Most reported problem in receiving support None Most common type of GBV incident None Most reported problem in receiving support None EDUCATION LiveLIHOOD Access to income generating activities Yes	SERVICES						
% families living in emergency shelter >75% % HHIs with mosquito nets <25% % families living in makeshift shelter None % HHIs with access to safe cooking facilities 225% % families living in makeshift shelter None % HHIs with access to safe cooking facilities 225% % families living indoors (solid walls) None % HHIs with access to electricity None HHIS with access to electricity None HHIS with access to lectricity None HHIS with access to electricity None HHIS with access to electricity None HHIS with access to electricity None HHIS with access to lectricity None HIS with access to electricity None HIS with access t	SHELTER						
% families living in makeshift shetter None % HHs with access to safe cooking facilities < 25% % families living indoors (solid walls) None % HHs with access to electricity None #EALTH ### Cocation of health facilities/services On-site (<3 km) Access to health facility/services Yes Health facilities/services provider INGO Most prevalent health problems Malaria ### Malaria ### Malaria ### Most Pervalent health problems Malaria ### Most Health facilities/services provider None Total number functioning toilets 0 ### Cocation of site's main water source Off-site (<10 mn) Total number functioning toilets 0 ### Cocation of site's main water source None Separate male/female toilets No No Main problems with drinking water None Separate male/female bathing areas No Health facility/services Yes Supplementary feeding for pregnant/lactant mothers? Yes Supplementary feeding for pregnant/lactant mothers? Yes Supplementary feeding for children? Yes Supplementary feeding for children? Yes Supplementary feeding for children? Yes PROTECTION #### Security provided on-site Yes GBV referral mechanism in place No Most common type of security incident None Number of women friendly spaces 0 #### Most common type of SeV incident None Most reported problem in receiving support None #### EDUCATION #### LIVELIHOOD #### LIVELIHOOD #### Cocation of nearest education facility Off-site Number of families with source of income 10 #### Cocation of nearest education facility Off-site Number of families with source of income 10 #### Cocation of the supplementary facilities Access to income generating activities Yes	% families living outside (no shelter)	None	Most needed NFIs		N	losquito nets	
Mone Well-string indoors (solid walls) None Wester of water person provider INGO Most prevalent health problems Malaria NAXSH Location of site's main water source Off-site (<10 mn) Total number functioning toilets 0 Liters of water per person per day 5 - 10 ltr Separate male/female toilets No Main problems with drinking water None Separate male/female bathing areas No Melaria Prevalent problems with drinking water None Separate male/female bathing areas No Melaria Prevalent problems with drinking water None Separate male/female toilets No Melaria Prevalent problems with drinking water None Separate male/female bathing areas No Melaria Prevalent	% families living in emergency shelter	>75%	% HHs with mosquito nets			<25%	
HEALTH Location of health facilities/services	% families living in makeshift shelter	None	% HHs with access to safe cooking fa	cilities		<25%	
Access to health facilities/services	% families living indoors (solid walls)	None	% HHs with access to electricity			None	
Health facilities/services provider INGO Most prevalent health problems Malaria WASH Location of site's main water source Off-site (<10 mn) Total number functioning toilets 0 Liters of water per person per day 5 - 10 ltr Separate male/female toilets No Main problems with drinking water None Separate male/female bathing areas No FOOD Access to food Yes, on site Frequency of food distribution Irregular Yes Supplementary feeding for pregnant/lactant mothers? Yes Supplementary feeding for rehildren? Yes Supplementary feeding for children? Yes Supplementary fee	HEALTH						
Access to food Yes, on site Yes Supplementary feeding for pregnant/lactant mothers? Yes Supplementary feeding for children? Yes Self organized Number of child friendly spaces O Most common type of Security incident None None None None None None None None	Location of health facilities/services	On-site (<3 km)	Access to health facility/services	Yes			
Liters of water per person per day Access to food Access to food Access to market Access to food Access to food Access to food Access to food Access to market Access to food Access to market Access to food Access to market Access to m	Health facilities/services provider	INGO	Most prevalent health problems	Malaria			
Liters of water per person per day 5 - 10 ltr Separate male/female toilets No Main problems with drinking water None Separate male/female bathing areas No No Recess to food Access to food Access to market Yes Supplementary feeding for pregnant/lactant mothers? Yes Most common source for obtaining food Distribution Supplementary feeding for children? Yes CBV referral mechanism in place No Main security provider Self organized Number of women friendly spaces O Most common type of security incident None None Number of child friendly spaces O Most common type of GBV incident None Most reported problem in receiving support None EDUCATION LIVELIHOOD Number of families with source of income 10 Ke children going to school 25% Access to income generating activities Yes	WASH						
Main problems with drinking water None Separate male/female bathing areas No Access to food Yes, on site Frequency of food distribution Irregular Yes Supplementary feeding for pregnant/lactant mothers? Yes Supplementary feeding for children? Yes Supplementary feeding for children? Yes Supplementary feeding for children? Yes Security provided on-site Yes GBV referral mechanism in place No Main security provider Self organized Number of women friendly spaces 0 Wost common type of security incident None Number of child friendly spaces 0 Most common type of GBV incident None Most reported problem in receiving support None EDUCATION LIVELIHOOD Ko children going to school < 25% Access to income generating activities Yes	Location of site's main water source	Off-site (<10 mn)	Total number functioning toilets		0		
FOOD Access to food Yes, on site Yes Supplementary feeding for pregnant/lactant mothers? Yes Most common source for obtaining food Distribution Supplementary feeding for children? Yes PROTECTION Security provided on-site Yes GBV referral mechanism in place No Main security provider Self organized Number of women friendly spaces O Most common type of security incident None Most reported problem in receiving support None EDUCATION LIVELIHOOD Location of nearest education facility Off-site Number of families with source of income 10 Access to income generating activities Yes	Liters of water per person per day	5 - 10 ltr	Separate male/female toilets	Separate male/female toilets			
Access to food Yes, on site Frequency of food distribution Irregular Yes Supplementary feeding for pregnant/lactant mothers? Yes Most common source for obtaining food Distribution Supplementary feeding for children? Yes PROTECTION Security provided on-site Yes GBV referral mechanism in place No Main security provider Self organized Number of women friendly spaces 0 Most common type of security incident None Number of child friendly spaces 0 Most reported problem in receiving support None EDUCATION LIVELIHOOD Location of nearest education facility Off-site Number of families with source of income 10 Access to income generating activities Yes	Main problems with drinking water	None	Separate male/female bathing areas	Separate male/female bathing areas			
Access to market Yes Supplementary feeding for pregnant/lactant mothers? Yes Most common source for obtaining food Distribution Supplementary feeding for children? Yes PROTECTION Security provided on-site Yes GBV referral mechanism in place No Main security provider Self organized Number of women friendly spaces O Most common type of security incident None Number of child friendly spaces O Most reported problem in receiving support None EDUCATION LIVELIHOOD Location of nearest education facility Off-site Number of families with source of income Off-site Off-site Number of families with source of income Off-site	FOOD						
Most common source for obtaining food Distribution Supplementary feeding for children? Yes PROTECTION Security provided on-site Yes GBV referral mechanism in place No Main security provider Self organized Number of women friendly spaces 0 Most common type of security incident None Number of child friendly spaces 0 Most reported problem in receiving support None EDUCATION LIVELIHOOD Location of nearest education facility Off-site Number of families with source of income 10 % children going to school <25% Access to income generating activities Yes	Access to food	Yes, on site	Frequency of food distribution		Irregular		
PROTECTION Security provided on-site Yes GBV referral mechanism in place No Main security provider Self organized Number of women friendly spaces O Most common type of security incident None Number of child friendly spaces O Most reported problem in receiving support None EDUCATION LIVELIHOOD Location of nearest education facility Off-site Number of families with source of income 10 Access to income generating activities Yes	Access to market	Yes	Supplementary feeding for pregnant/la	actant mothers?	Yes		
Geverity provided on-site Yes GBV referral mechanism in place No Main security provider Self organized Number of women friendly spaces 0 Most common type of security incident None Number of child friendly spaces 0 Most common type of GBV incident None Most reported problem in receiving support None EDUCATION LIVELIHOOD Location of nearest education facility Off-site Number of families with source of income 10 % children going to school	Most common source for obtaining food	Distribution	Supplementary feeding for children?		Yes		
Main security provider Self organized Number of women friendly spaces O Number of child friendly spaces O None Most common type of Security incident None Most reported problem in receiving support None EDUCATION LIVELIHOOD Location of nearest education facility Off-site Number of families with source of income Access to income generating activities Yes	PROTECTION						
Most common type of security incident None Number of child friendly spaces Most reported problem in receiving support None EDUCATION LIVELIHOOD Location of nearest education facility Off-site Number of families with source of income 10 4 children going to school Access to income generating activities Yes	Security provided on-site	Yes	GBV referral mechanism in place		No		
Most common type of GBV incident None Most reported problem in receiving support None LIVELIHOOD Location of nearest education facility Off-site Number of families with source of income 4 children going to school Access to income generating activities Yes	Main security provider	Self organized	Number of women friendly spaces		0		
LIVELIHOOD Location of nearest education facility Off-site Number of families with source of income 10 4 children going to school Access to income generating activities Yes	Most common type of security incident	None	Number of child friendly spaces	Number of child friendly spaces			
Location of nearest education facility Off-site Number of families with source of income 10 4 children going to school Access to income generating activities Yes	Most common type of GBV incident	None	Most reported problem in receiving su	Most reported problem in receiving support		None	
% children going to school <25% Access to income generating activities Yes	EDUCATION		LIVELIHOOD				
, ,	Location of nearest education facility	Off-site	Number of families with source of inco	Number of families with source of income			
	% children going to school	<25%	Access to income generating activitie	s	Yes		
COMMUNICATION	COMMUNICATION						



Site ID

Site Type



GOVERNMENT GIRLS' SECONDARY SCHOOL

Site Profile

DTM



Collective Settlement/Centre

1222	4327	Round 18
Households (HH)	zlauhivihnl	31 August 201

DEMOGRAPHICS						
Age/Sex	<1 year	1-5 years	6-17 years	18-59 years	>60 years	Total
Male	145	395	623	727	187	2,077
Female	158	428	675	787	202	2,250
Total	303	823	1,298	1,514	389	4,327

VULNERABLE GROUPS			
Pregnant Women		281	6.5%
Breastfeeding Mothers		451	10.4%
Persons with Physical Disabilities		0	0.0%
Persons with Mental Disabilities		0	0.0%
Single Female Headed Households		324	7.5%
Single Male Headed Households		414	9.6%
Older Persons		389	9.0%
To	otal	1859	43.0%

Site Classification	Spontaneous
Site Open Date	NULL
Admin 1	BORNO
Admin 2	MAFA
Admin 3	MAFA
Latitude	11.920330
Longitude	13.591530
MOBILITY	

SITE MANAGEMENT AGENCY (SMA)

MORILITY			
Place of Origin of Largest IDP Group	BORNO	MAFA	MA'AFA
Place of Origin of 2nd Largest IDP Group	NULL	NULL	NULL
Area of intended return for Largest IDP Group	Place of origin		
Barriers to return home for Largest IDP Group	Lack of safety		

Type of SMA		INGO	Agency Name		N/A		
SMA Contact Name		N/A	Phone Number	Phone Number		NULL	
SERVICES							
SHELTER							
% families living outsi	ide (no shelter)	None	Most needed NFIs		Buc	cket/Jerry Car	١
% families living in em	nergency shelter	<75%	% HHs with mosquito nets			<25%	
% families living in ma	akeshift shelter	<25%	% HHs with access to safe cooking fa	cilities		<25%	
% families living indoo	ors (solid walls)	<25%	% HHs with access to electricity			None	
HEALTH							
Location of health fac	ilities/services	On-site (<3 km)	Access to health facility/services	Yes			
Health facilities/service	ces provider	INGO	Most prevalent health problems	Malaria			
WASH							
Location of site's main	n water source	On-site (<10 mn)	Total number functioning toilets		33		
Liters of water per pe	rson per day	10 - 15 ltr	Separate male/female toilets		No		
Main problems with d	rinking water	None	Separate male/female bathing areas	Separate male/female bathing areas			
FOOD							
Access to food		Yes, on site	Frequency of food distribution		Irregular		
Access to market		Yes	Supplementary feeding for pregnant/la	actant mothers?	Yes		
Most common source	e for obtaining food	Cash	Supplementary feeding for children?		Yes		
PROTECTION							
Security provided on-	site	Yes	GBV referral mechanism in place		No		
Main security provide	г	Military	Number of women friendly spaces		0		
Most common type of	f security incident	None	Number of child friendly spaces		0		
Most common type of	f GBV incident	None	Most reported problem in receiving su	ipport		None	
EDUCATION			LIVELIHOOD				
Location of nearest ed	ducation facility	On-site	Number of families with source of inco	Number of families with source of income			
% children going to so	chool	<50%	Access to income generating activities	s	Yes		
COMMUNICATION							
Main source for obtain	ning information	Friends, neighbors and family	Main topic of information requested		I	Distribution	

AJARI



Safety and Security

DTM

Nigeria



BO_S205 Camp

Spontaneous

9-Sep-16

BORNO

DIKWA DIKWA

12.031240

13.920950

332 1888 Round 18 Households (HH) Individuals 31 August 2017

DEMOGRAPHICS						
Age/Sex	<1 year	1-5 years	6-17 years	18-59 years	>60 years	Total
Male	56	148	296	347	22	869
Female	66	173	346	408	26	1,019
Total	122	321	642	755	48	1,888

VULNERABLE GROUPS		
Pregnant Women	57	3.0%
Breastfeeding Mothers	175	9.3%
Persons with Physical Disabilities	5	0.3%
Persons with Mental Disabilities	3	0.2%
Single Female Headed Households	21	1.1%
Single Male Headed Households	9	0.5%
Older Persons	48	2.5%
Total	318	16.8%

Longitude MOBILITY

Site ID

Site Type Site Classification

Admin 1

Admin 2

Admin 3

Latitude

Site Open Date

Place of Origin of Largest IDP Group
Place of Origin of 2nd Largest IDP Group
Area of intended return for Largest IDP Group
Barriers to return home for Largest IDP Group

BORNO DIKWA UFAYE / GUJILE
BORNO DIKWA NULL
Place of origin
Lack of safety

SITE MA	NAGEME	NT AGEN	CY	(SMA)	ı

Main source for obtaining information

Local leader/Community leader

Type of SMA	None	Agency Name	NULL
SMA Contact Name	NULL	Phone Number	NULL

SMA Contact Name	NULL	Phone Number		NULL		
SERVICES						
SHELTER						
% families living outside (no shelter)	None	Most needed NFIs		BI	ankets/Mats	
% families living in emergency shelter	None	% HHs with mosquito nets			<75%	
% families living in makeshift shelter	<75%	% HHs with access to safe cooking fa	cilities		<25%	
% families living indoors (solid walls)	<50%	% HHs with access to electricity			None	
HEALTH						
Location of health facilities/services	On-site (<3 km)	Access to health facility/services	Yes			
Health facilities/services provider	NGO	Most prevalent health problems	Diarrhea			
WASH						
Location of site's main water source	On-site (<10 mn)	Total number functioning toilets		0		
Liters of water per person per day	5 - 10 ltr	Separate male/female toilets	Separate male/female toilets			
Main problems with drinking water	None	Separate male/female bathing areas	Separate male/female bathing areas			
FOOD						
Access to food	Yes, on site	Frequency of food distribution		Once a month		
Access to market	Yes	Supplementary feeding for pregnant/la	ctant mothers?	No		
Most common source for obtaining food	Distribution	Supplementary feeding for children?		No		
PROTECTION						
Security provided on-site	Yes	GBV referral mechanism in place		No		
Main security provider	Military	Number of women friendly spaces		0		
Most common type of security incident	None	Number of child friendly spaces		0		
Most common type of GBV incident	None	Most reported problem in receiving support		Fighting between r	ecipients at dis	stribution points
EDUCATION		LIVELIHOOD				
Location of nearest education facility	Off-site	Number of families with source of inco	Number of families with source of income			
% children going to school	<50%	Access to income generating activities	Access to income generating activities			
COMMUNICATION						



MALAYI CAMP

Site Profile

DTM



Collective Settlement/Centre

66 332 Round 18 Households (HH) Individuals 31 August 2017

DEMOGRAPHICS						
Age/Sex	<1 year	1-5 years	6-17 years	18-59 years	>60 years	Total
Male	11	20	23	78	12	144
Female	14	28	36	95	15	188
Total	25	48	59	173	27	332

VULNERABLE GROUPS		
Pregnant Women	7	2.1%
Breastfeeding Mothers	30	9.0%
Persons with Physical Disabilities	2	0.6%
Persons with Mental Disabilities	0	0.0%
Single Female Headed Households	1	0.3%
Single Male Headed Households	0	0.0%
Older Persons	27	8.1%
То	tal 67	20.2%

Site Classification	Spontaneous
Site Open Date	4-Feb-17
Admin 1	BORNO
Admin 2	MAGUMERI
Admin 3	GAJI GANNA I
Latitude	12.251380
Longitude	13.102080
MOBILITY	

Site Type

Place of Origin of Largest IDP Group Place of Origin of 2nd Largest IDP Group Area of intended return for Largest IDP Group Barriers to return home for Largest IDP Group **BORNO** MAGUMERI GAJI GANNA I BORNO MAGUMERI GAJI GANNA I

Place of origin Lack of safety

SITE MANAGEMENT AGENCY (

Type of SMA None Agency Name NULL SMA Contact Name NULL Phone Number NULL

SMA Contact Name	NULL	Phone Number		NULL		
SERVICES						
SHELTER						
% families living outside (no shelter)	None	Most needed NFIs			Kitchen sets	
% families living in emergency shelter	None	% HHs with mosquito nets			<25%	
% families living in makeshift shelter	>75%	% HHs with access to safe cooking f	acilities		None	
% families living indoors (solid walls)	None	% HHs with access to electricity			None	
HEALTH						
Location of health facilities/services	Off-site (<3 km)	Access to health facility/services	Yes			
Health facilities/services provider	INGO	Most prevalent health problems	Skin disease			
WASH						
Location of site's main water source	Off-site (>10 mn)	Total number functioning toilets		0		
Liters of water per person per day	10 - 15 ltr	Separate male/female toilets	Separate male/female toilets			
Main problems with drinking water	Odor/smell	Separate male/female bathing areas	Separate male/female bathing areas			
FOOD						
Access to food	Yes, on site	Frequency of food distribution	Frequency of food distribution			
Access to market	Yes	Supplementary feeding for pregnant/	Supplementary feeding for pregnant/lactant mothers?			
Most common source for obtaining food	Distribution	Supplementary feeding for children?		Yes		
PROTECTION						
Security provided on-site	Yes	GBV referral mechanism in place		No		
Main security provider	Self organized	Number of women friendly spaces		0		
Most common type of security incident	None	Number of child friendly spaces		0		
Most common type of GBV incident	None	Most reported problem in receiving s	Most reported problem in receiving support		None	
EDUCATION		LIVELIHOOD				
Location of nearest education facility	None	Number of families with source of inc	Number of families with source of income			
% children going to school	None	Access to income generating activities	Access to income generating activities			
COMMUNICATION						
Main source for obtaining information	Military official	Main topic of information requested			Distribution	





UMBAZAH ROCK SIDE CAMP

Site Profile

Safety and Security

DTM



Site ID	BO_S207
Site Type	Camp
Site Classification	Spontaneous
Site Open Date	1-Mar-17
Admin 1	BORNO
Admin 2	GWOZA
Admin 3	PULKA/BOKKO
Latitude	11.232090
Longitude	13.783690

502 3024 Round 18 Households (HH) Individuals 31 August 2017

DEMOGRAPHICS						
Age/Sex	<1 year	1-5 years	6-17 years	18-59 years	>60 years	Total
Male	55	296	517	228	26	1,122
Female	75	319	695	625	188	1,902
Total	130	615	1,212	853	214	3,024

VULNERABLE GROUPS		
Pregnant Women	29	1.0%
Breastfeeding Mothers	200	6.6%
Persons with Physical Disabilities	0	0.0%
Persons with Mental Disabilities	0	0.0%
Single Female Headed Households	40	1.3%
Single Male Headed Households	2	0.1%
Older Persons	214	7.1%
Total	485	16.0%

MOBILITY

Place of Origin of Largest IDP Group
Place of Origin of 2nd Largest IDP Group
Area of intended return for Largest IDP Group
Barriers to return home for Largest IDP Group

BORNO GWOZA NGOSHE
BORNO BAMA DIPCHARI / JERE / DAR-JAMAL / KO
Place of origin
Lack of safety

SITE MANAGEMENT AGENCY (SMA)

Main source for obtaining information

Local leader/Community leader

Type of SMA	INGO	Agency Name	IOM
SMA Contact Name	IOM	Phone Number	N/A

SIVIA CONTACT Name	IOW	Thore Number		14/73		
SERVICES						
SHELTER						
% families living outside (no shelter)	None	Most needed NFIs		Mosquito nets		
% families living in emergency shelter	>75%	% HHs with mosquito nets			<75%	
% families living in makeshift shelter	None	% HHs with access to safe cooking fa	cilities		<25%	
% families living indoors (solid walls)	None	% HHs with access to electricity			None	
HEALTH						
Location of health facilities/services	On-site (<3 km)	Access to health facility/services	Yes			
Health facilities/services provider	NGO	Most prevalent health problems	Malaria			
WASH						
Location of site's main water source	On-site (<10 mn)	Total number functioning toilets		10		
Liters of water per person per day	5 - 10 ltr	Separate male/female toilets		No		
Main problems with drinking water	None	Separate male/female bathing areas		No		
FOOD						
Access to food	Yes, on site	Frequency of food distribution		Once a month		
Access to market	Yes	Supplementary feeding for pregnant/la	actant mothers?	Yes		
Most common source for obtaining food	Distribution	Supplementary feeding for children?		Yes		
PROTECTION						
Security provided on-site	Yes	GBV referral mechanism in place		No		
Main security provider	Self organized	Number of women friendly spaces		0		
Most common type of security incident	None	Number of child friendly spaces		0		
Most common type of GBV incident	Domestic violence	Most reported problem in receiving support			None	
EDUCATION		LIVELIHOOD				
Location of nearest education facility	Off-site	Number of families with source of income		21		
% children going to school	<25%	Access to income generating activities	s	Yes		
COMMUNICATION						



SITE MANAGEMENT AGENCY (SMA)

Location of nearest education facility

Main source for obtaining information

% children going to school

COMMUNICATION



ABBA KURA HASSAN

Site Profile

DTM



100	733	Round 18
Households (HH)	Individuals	31 August 2017

DEMOGRAPHICS						
Age/Sex	<1 year	1-5 years	6-17 years	18-59 years	>60 years	Total
Male	9	62	124	116	17	328
Female	11	75	158	138	23	405
Total	20	137	282	254	40	733

Site ID	BO_S209
Site Type	Collective Settlement/Centre
Site Classification	Spontaneous
Site Open Date	10-Nov-15
Admin 1	BORNO
Admin 2	JERE
Admin 3	DUSUMAN
Latitude	11.869620
Longitude	13.254970

WOBILITY			
Place of Origin of Largest IDP Group	BORNO	MARTE	ALLA LAWANTI
Place of Origin of 2nd Largest IDP Group	BORNO	MARTE	NJINE
Area of intended return for Largest IDP Group	Place of origin		
Barriers to return home for Largest IDP Group	Lack of safety		

Off-site

<25%

Local leader/Community leader

Type of SMA		None		Agency Name			NULL	
SMA Contact Name		NULL		Phone Number		NULL		
SERVICES								
SHELTER								
% families living outs	6 families living outside (no shelter) None Most needed NFIs		В	lankets/Mats				
% families living in er	mergency shelter	None		% HHs with mosquito nets			<25%	
% families living in m	nakeshift shelter	>75%		% HHs with access to safe cooking fac-	cilities		<25%	
% families living indo	oors (solid walls)	<25%		% HHs with access to electricity			None	
HEALTH								
Location of health fac	cilities/services	Off-site (<3 km)		Access to health facility/services	Yes			
Health facilities/servi	ces provider	INGO		Most prevalent health problems	Malaria			
WASH								
Location of site's ma	in water source	On-site (<10 mn)		Total number functioning toilets		4		
Liters of water per pe	erson per day	10 - 15 ltr		Separate male/female toilets		No		
Main problems with o	drinking water	None		Separate male/female bathing areas		No		
FOOD								
Access to food		No		Frequency of food distribution		Never		
Access to market		Yes		Supplementary feeding for pregnant/la	ctant mothers?	No		
Most common source	e for obtaining food	Cultivated		Supplementary feeding for children?		No		
PROTECTION								
Security provided on	-site	Yes		GBV referral mechanism in place		No		
Main security provide	er	Self organized		Number of women friendly spaces		0		
Most common type of	of security incident	None		Number of child friendly spaces		0		
Most common type of	of GBV incident	None		Most reported problem in receiving su	pport		None	
EDUCATION			LIVELIHOOD					

Number of families with source of income

Access to income generating activities

Main topic of information requested

30

Yes

Distribution





BAJAURO CAMP

Site Profile

Distribution

DTM



BO_S210

Camp

Spontaneous

15-Nov-16

BORNO JERE

DUSUMAN

11.866770

13.239190

 96
 486
 Round 18

 Households (HH)
 Individuals
 31 August 2017

DEMOGRA						
Age/Sex	<1 year	1-5 years	6-17 years	18-59 years	>60 years	Total
Male	10	35	62	103	8	218
Female	13	45	78	120	12	268
Total	23	80	140	223	20	486

VULNERABLE GROUPS		
Pregnant Women	11	2.3%
Breastfeeding Mothers	41	8.4%
Persons with Physical Disabilities	1	0.2%
Persons with Mental Disabilities	1	0.2%
Single Female Headed Households	10	2.1%
Single Male Headed Households	0	0.0%
Older Persons	20	4.1%
Total	84	17.3%

Longitude MOBILITY

COMMUNICATION

Main source for obtaining information

Site ID

Site Type Site Classification

Admin 1

Admin 2

Admin 3 Latitude

Site Open Date

Place of Origin of Largest IDP Group BORNO BAMA GULUMBA / JUKKURI / BATRA
Place of Origin of 2nd Largest IDP Group BORNO BAMA GULUMBA / JUKKURI / BATRA

Area of intended return for Largest IDP Group Place of origin

Barriers to return home for Largest IDP Group House damaged/destroyed

SITE I	MANAGE	MENT AC	FNCY	SMA	١
	MANAGE	MEN A			/

Type of SMA	None	Agency Name	NULL
SMA Contact Name	NULL	Phone Number	NULL

SERVICES					
SHELTER					
% families living outside (no shelter)	None	Most needed NFIs	PI	astic sheeting	
% families living in emergency shelter	None	% HHs with mosquito nets		<25%	
% families living in makeshift shelter	>75%	% HHs with access to safe cooking facilities		None	
% families living indoors (solid walls)	None	% HHs with access to electricity		None	
HEALTH					
Location of health facilities/services	Off-site (<3 km)	Access to health facility/services Yes			
Health facilities/services provider	INGO	Most prevalent health problems Diarrhea			
WASH					
Location of site's main water source	Off-site (>10 mn)	Total number functioning toilets	0		
Liters of water per person per day	10 - 15 ltr	Separate male/female toilets	No		
Main problems with drinking water	None	Separate male/female bathing areas	No		
FOOD					
Access to food	Yes, off site	Frequency of food distribution	Irregular		
Access to market	Yes	Supplementary feeding for pregnant/lactant mothers	No No		
Most common source for obtaining food	Cash	Supplementary feeding for children?	No		
PROTECTION					
Security provided on-site	Yes	GBV referral mechanism in place	No		
Main security provider	Self organized	Number of women friendly spaces	0		
Most common type of security incident	None	Number of child friendly spaces	0		
Most common type of GBV incident	None	Most reported problem in receiving support		None	
EDUCATION	DUCATION				
Location of nearest education facility	Off-site	Number of families with source of income	50		
% children going to school	<50%	Access to income generating activities	Yes		

Main topic of information requested

Military official





ALHAJI ALI KAKA

Site Profile

Distribution

DTM

Muna Garage Maidugur-Dikwa Road

Maidugur-Dikwa Road

Maidugur-Dikwa Road

Maidugur-Dikwa Road

BO_S211
Collective Settlement/Centre

Spontaneous

10-Dec-15

BORNO JERE

DUSUMAN

11.869980

13.256700

65	420	Round 18
Households (HH)	Individuals	31 August 2017

DEMOGRAPHICS						
Age/Sex	<1 year	1-5 years	6-17 years	18-59 years	>60 years	Total
Male	12	32	55	65	4	168
Female	13	50	83	98	8	252
Total	25	82	138	163	12	420

VULNERABLE GROUPS			
Pregnant Women		25	6.0%
Breastfeeding Mothers		35	8.3%
Persons with Physical Disabilities		5	1.2%
Persons with Mental Disabilities		3	0.7%
Single Female Headed Households		15	3.6%
Single Male Headed Households		5	1.2%
Older Persons		12	2.9%
To	otal	100	23.8%

Longitude MOBILITY

COMMUNICATION

Main source for obtaining information

Site ID

Site Type Site Classification

Admin 1

Admin 2

Admin 3 Latitude

Site Open Date

Place of Origin of Largest IDP Group
Place of Origin of 2nd Largest IDP Group
Area of intended return for Largest IDP Group
Barriers to return home for Largest IDP Group

 BORNO
 MAFA
 MUJIGINE

 NULL
 NULL
 NULL

 Place of origin
 NULL
 NULL

SITE MANAGEMENT AGENCY (SMA)

 Type of SMA
 None
 Agency Name
 NULL

 SMA Contact Name
 NULL
 Phone Number
 NULL

Lack of food

Local leader/Community leader

SERVICES						
SHELTER						
% families living outside (no shelter)	None	Most needed NFIs		Blankets/Mats		
% families living in emergency shelter	None	% HHs with mosquito nets			<25%	
% families living in makeshift shelter	>75%	% HHs with access to safe cooking fa	% HHs with access to safe cooking facilities		<25%	
% families living indoors (solid walls)	None	% HHs with access to electricity	% HHs with access to electricity		None	
HEALTH						
Location of health facilities/services	Off-site (<3 km)	Access to health facility/services Yes				
Health facilities/services provider	INGO	Most prevalent health problems Malaria				
WASH						
Location of site's main water source	Off-site (>10 mn)	Total number functioning toilets	Total number functioning toilets			
iters of water per person per day	10 - 15 ltr	Separate male/female toilets		Yes		
Main problems with drinking water	None	Separate male/female bathing areas	Separate male/female bathing areas			
FOOD						
Access to food	Yes, off site	Frequency of food distribution		Irregular		
Access to market	Yes	Supplementary feeding for pregnant/la	actant mothers?	No		
Most common source for obtaining food	Cash	Supplementary feeding for children?		No		
PROTECTION						
Security provided on-site	Yes	GBV referral mechanism in place		No		
Main security provider	Self organized	Number of women friendly spaces		0		
Most common type of security incident	None	Number of child friendly spaces	Number of child friendly spaces			
Most common type of GBV incident	None	Most reported problem in receiving su	pport	Not enough a	assistance for a	all entitled
EDUCATION		LIVELIHOOD				
ocation of nearest education facility	Off-site	Number of families with source of inco	ome	30		
% children going to school	<25%	Access to income generating activities		Yes		



Site ID

Site Type Site Classification

Admin 2

Admin 3 Latitude

Longitude

Site Open Date Admin 1



BO_S212

Collective Settlement/Centre

Spontaneous 10-Feb-17

> BORNO JERE

GONGULONG

11.91952013.193930

KESSA KURA

Site Profile

DTM

BO_5212

BO_S212

 330
 1840
 Round 18

 Households (HH)
 Individuals
 31 August 2017

DEMOGRAPHICS							
Age/Sex	<1 year	1-5 years	6-17 years	18-59 years	>60 years	Total	
Male	37	185	259	294	52	827	
Female	46	227	316	360	64	1,013	
Total	83	412	575	654	116	1.840	

VULNERABLE GROUPS		
Pregnant Women	75	4.1%
Breastfeeding Mothers	120	6.5%
Persons with Physical Disabilities	14	0.8%
Persons with Mental Disabilities	2	0.1%
Single Female Headed Households	16	0.9%
Single Male Headed Households	13	0.7%
Older Persons	116	6.3%
Total	356	19.3%

MOBILITY			
Place of Origin of Largest IDP Group	BORNO	JERE	NULL
Place of Origin of 2nd Largest IDP Group	BORNO	JERE	NULL
Area of intended return for Largest IDP Group	Place of origin		
Barriers to return home for Largest IDP Group	Lack of safety		

SITE MANAGEMENT AGENCY (SMA)					
Type of SMA	None	Agency Name		NULL		
SMA Contact Name	NULL	Phone Number		NULL		
SERVICES						
SHELTER						
% families living outside (no shelter)	<25%	Most needed NFIs		ŀ	Kitchen sets	
% families living in emergency shelter	<25%	% HHs with mosquito nets			<25%	
% families living in makeshift shelter	<75%	% HHs with access to safe cooking fa	cilities		<25%	
% families living indoors (solid walls)	None	% HHs with access to electricity			None	
HEALTH						
Location of health facilities/services	Off-site (<3 km)	Access to health facility/services	Yes			
Health facilities/services provider	NGO	Most prevalent health problems	Malaria			
WASH						
Location of site's main water source	Off-site (<10 mn)	Total number functioning toilets	Total number functioning toilets			
Liters of water per person per day	10 - 15 ltr	Separate male/female toilets		No		
Main problems with drinking water	None	Separate male/female bathing areas	Separate male/female bathing areas			
FOOD						
Access to food	Yes, on site	Frequency of food distribution		Irregular		
Access to market	Yes	Supplementary feeding for pregnant/la	actant mothers?	No		
Most common source for obtaining food	Distribution	Supplementary feeding for children?		Yes		
PROTECTION						
Security provided on-site	Yes	GBV referral mechanism in place		No		
Main security provider	Military	Number of women friendly spaces		0		
Most common type of security incident	None	Number of child friendly spaces		0		
Most common type of GBV incident	None	Most reported problem in receiving su	ipport		None	
EDUCATION		LIVELIHOOD				
Location of nearest education facility	On-site	Number of families with source of inco	ome	11		
% children going to school	<50%	Access to income generating activities	Access to income generating activities			
COMMUNICATION						
Main source for obtaining information	Local leader/Community leader	Main topic of information requested		Situation in areas of origin		



Site ID Site Type

Admin 1

Admin 2

Admin 3

Latitude

Longitude

Site Classification

Site Open Date



GIDAN MANGORO NEW

Site Profile

Distribution

DTM



BO_S213

Camp

Spontaneous

10-Aug-14

BORNO JERE

MASHAMARI

11.852860

13.179860

 53
 329
 Round 18

 Households (HH)
 Individuals
 31 August 2017

DEMOGRAPHICS						
Age/Sex	<1 year	1-5 years	6-17 years	18-59 years	>60 years	Total
Male	4	27	48	62	6	147
Female	6	34	59	76	7	182
Total	10	61	107	138	13	329

VULNERABLE GROUPS		
Pregnant Women	10	3.0%
Breastfeeding Mothers	19	5.8%
Persons with Physical Disabilities	4	1.2%
Persons with Mental Disabilities	5	1.5%
Single Female Headed Households	0	0.0%
Single Male Headed Households	1	0.3%
Older Persons	13	4.0%
To	otal 52	15.8%

MOBILITY
Place of Origin of Largest IDP Group
Place of Origin of 2nd Largest IDP Group
Area of intended return for Largest IDP Group

BORNO KONDUGA MAIRAMRI / YELERI / BAZAMRI
BORNO DIKWA BOBOSHE
Place of origin

Lack of safety

Friends, neighbors and family

Barriers to return home for Largest IDP Group
SITE MANAGEMENT AGENCY (SMA)

Main source for obtaining information

Type of SMA	None	Agency Name	NULL
SMA Contact Name	NULL	Phone Number	NULL

SMA Contact Name	NULL	Phone Number	NULL				
SERVICES							
SHELTER							
% families living outside (no shelter)	None	Most needed NFIs		Kitc		Kitchen sets	
% families living in emergency shelter	<25%	% HHs with mosquito nets			None		
% families living in makeshift shelter	<75%	% HHs with access to safe cooking facilities			None		
% families living indoors (solid walls)	<25%	% HHs with access to electricity			None		
HEALTH							
Location of health facilities/services	None	Access to health facility/services	Access to health facility/services No				
Health facilities/services provider	None	Most prevalent health problems	Malaria				
WASH							
Location of site's main water source	On-site (<10 mn)	Total number functioning toilets		0			
Liters of water per person per day	10 - 15 ltr	Separate male/female toilets		No			
Main problems with drinking water	Taste	Separate male/female bathing areas		No			
FOOD							
Access to food	Yes, off site	Frequency of food distribution		Irregular			
Access to market	Yes	Supplementary feeding for pregnant/la	actant mothers?	No			
Most common source for obtaining food	Cash	Supplementary feeding for children?		No			
PROTECTION							
Security provided on-site	Yes	GBV referral mechanism in place		No			
Main security provider	Self organized	Number of women friendly spaces		0			
Most common type of security incident	None	Number of child friendly spaces		0			
Most common type of GBV incident	None	Most reported problem in receiving su	pport		None		
EDUCATION		LIVELIHOOD					
Location of nearest education facility	Off-site	Number of families with source of inco	Number of families with source of income				
% children going to school	<25%	Access to income generating activities		Yes			
COMMUNICATION							





MALA SHERIFF CONSTRUCTION COMPANY

Site Profile

DTM



BO S214

Collective Settlement/Centre

Spontaneous

12-Jan-15

BORNO JERE

MASHAMARI

11.858040

13.199840

 58
 415
 Round 18

 Households (HH)
 Individuals
 31 August 2017

DEMOGRAPHICS						
Age/Sex	<1 year	1-5 years	6-17 years	18-59 years	>60 years	Total
Male	3	37	67	74	16	197
Female	6	32	70	91	19	218
Total	9	69	137	165	35	415

VULNERABLE GROUPS		
Pregnant Women	6	1.4%
Breastfeeding Mothers	17	4.1%
Persons with Physical Disabilities	0	0.0%
Persons with Mental Disabilities	1	0.2%
Single Female Headed Households	35	8.4%
Single Male Headed Households	0	0.0%
Older Persons	35	8.4%
Tota	l 94	22.7%

L	on	git	u	de	
_	_	_	_	_	_
N		D		т	v

Site ID

Site Type Site Classification

Admin 1

Admin 2

Admin 3

Latitude

Site Open Date

Place of Origin of Largest IDP Group
Place of Origin of 2nd Largest IDP Group
Area of intended return for Largest IDP Group
Barriers to return home for Largest IDP Group

BORNO DIKWA DIKWA
BORNO NGALA NULL
Place of origin

Lack of safety

SITE I	MANAG	EMENT	AGEN	CY (SMA)	

Type of SMA	None	Agency Name	NULL
SMA Contact Name	NULL	Phone Number	NULL

כ	_	ĸ	V١	U	_	3

0.1=1.1.			
% families living outside (no shelter)	None	Most needed NFIs	Blankets/Mats
% families living in emergency shelter	None	% HHs with mosquito nets	<25%
% families living in makeshift shelter	<75%	% HHs with access to safe cooking facilities	<25%
% families living indoors (solid walls)	<50%	% HHs with access to electricity	<25%

HEALTH

Location of health facilities/services	Off-site (<3 km)	Access to health facility/services	Yes
Health facilities/services provider	Government	Most prevalent health problems	Malaria

Off-site

<50%

WASH

Location of site's main water source	Off-site (<10 mn)	Total number functioning toilets	2
Liters of water per person per day	10 - 15 ltr	Separate male/female toilets	No
Main problems with drinking water	None	Separate male/female bathing areas	No

FOOD

Access to 1000	Yes, on site	riequency of rood distribution	irregular
Access to market	Yes	Supplementary feeding for pregnant/lactant mothers?	No
Most common source for obtaining food	Cash	Supplementary feeding for children?	No

PROTECTION

EDUCATION		LIVELIHOOD		
Most common type of GBV incident	None	Most reported problem in receiving support		None
Most common type of security incident	None	Number of child friendly spaces	0	
Main security provider	None	Number of women friendly spaces	0	
Security provided on-site	No	GBV referral mechanism in place	No	

Number of families with source of income

Access to income generating activities

20

Yes

% children going to school COMMUNICATION

Location of nearest education facility

Main source for obtaining information	Friends, neighbors and family	Main topic of information requested	Distribution



Site Classification

Site Open Date Admin 1

Admin 2

Admin 3 Latitude

Longitude

Location of nearest education facility

Main source for obtaining information

% children going to school

COMMUNICATION



Spontaneous 12-Dec-15

> BORNO JERE

MASHAMARI

11.858720

13.199240

ALHAJI BASHIR LIMAN HOUSE

DEMOGRAPHICS

Site Profile

DTM

Chad Basin Development
Authority Borno State
Insha Allahu Oil 🕲

© Gamaye Petrol

Off-site <25%

Friends, neighbors and family

16	122	Round 18
Households (HH)	Individuals	31 August 2017

BO_S215	ram Petrol 10	Age/Se	<1 year	1-5 years	6-17 years	18-59 years	>60 years	Total
		Male	3	12	13	17	9	54
		Female	5	15	16	21	11	68
		Total	8	27	29	38	20	122
Site ID	BO_S215	VULNERABLE GROUPS						
Site Type	Camp	Pregnant Women 7 5.7%			5.7%			

VULNERABLE GROUPS		
Pregnant Women	7	5.7%
Breastfeeding Mothers	12	9.8%
Persons with Physical Disabilities	1	0.8%
Persons with Mental Disabilities	1	0.8%
Single Female Headed Households	3	2.5%
Single Male Headed Households	1	0.8%
Older Persons	20	16.4%
Total	45	36.9%

MOBILITY			
Place of Origin of Largest IDP Group	BORNO	KONDUGA	KONDUGA
Place of Origin of 2nd Largest IDP Group	BORNO	JERE	NULL
Area of intended return for Largest IDP Group	Place of origin		
Barriers to return home for Largest IDP Group	House damaged/destroyed		

SITE MANAGEMENT AGENCY (SM	MA)					
Type of SMA	None	Agency Name		NULL		
SMA Contact Name	NULL	Phone Number		NULL		
SERVICES						
SHELTER						
% families living outside (no shelter)	None	Most needed NFIs			Kitchen sets	
% families living in emergency shelter	None	% HHs with mosquito nets			<25%	
% families living in makeshift shelter	None	% HHs with access to safe cooking	facilities		<25%	
% families living indoors (solid walls)	<50%	% HHs with access to electricity			<75%	
HEALTH						
Location of health facilities/services	Off-site (<3 km)	Access to health facility/services	Yes			
Health facilities/services provider	Government	Most prevalent health problems	Malaria			
WASH						
Location of site's main water source	On-site (<10 mn)	Total number functioning toilets		6		
Liters of water per person per day	10 - 15 ltr	Separate male/female toilets		Yes		
Main problems with drinking water	None	Separate male/female bathing area	s	Yes		
FOOD						
Access to food	Yes, on site	Frequency of food distribution		Irregular		
Access to market	Yes	Supplementary feeding for pregnan	t/lactant mothers?	No		
Most common source for obtaining food	Cash	Supplementary feeding for children	?	No		
PROTECTION						
Security provided on-site	Yes	GBV referral mechanism in place	GBV referral mechanism in place			
Main security provider	Self organized	Number of women friendly spaces		0		
Most common type of security incident	None	Number of child friendly spaces		0		
Most common type of GBV incident	None	Most reported problem in receiving	support		None	
EDUCATION		LIVELIHOOD				

Number of families with source of income

Access to income generating activities

Main topic of information requested

5

Yes

Situation in areas of origin





SHEHU MUSTA II

Site Profile

DTM



1144	6865	Round 18
Households (HH)	Individuals	31 August 2017

DEMOGRAPHICS						
Age/Sex	<1 year	1-5 years	6-17 years	18-59 years	>60 years	Total
Male	202	600	824	1,267	160	3,053
Female	141	704	1,236	1,548	183	3,812
Total	343	1,304	2,060	2,815	343	6,865

NGUDORAM

MULIYE / JEMURI

VULNERABLE GROUPS		
Pregnant Women	298	4.3%
Breastfeeding Mothers	400	5.8%
Persons with Physical Disabilities	200	2.9%
Persons with Mental Disabilities	3	0.0%
Single Female Headed Households	27	0.4%
Single Male Headed Households	5	0.1%
Older Persons	343	5.0%
Tot	al 1276	18.6%

DIKWA

DIKWA

Site ID	BO_S216
Site Type	Camp
Site Classification	Spontaneous
Site Open Date	3-Mar-17
Admin 1	BORNO
Admin 2	DIKWA
Admin 3	DIKWA
Latitude	12.047400
Longitude	13.923220

MOBILITY

Place of Origin of Largest IDP Group

BORNO

Place of Origin of 2nd Largest IDP Group

BORNO

Area of intended return for Largest IDP Group

Barriers to return home for Largest IDP Group

Lack of safety

SITE MANAGEM	SITE MANAGEMENT AGENCY (SMA)						
Type of SMA	INGO		Agency Name	Agency Name		NIGERIAN RED CROSS SOCIETY	
SMA Contact Name	SMA Contact Name NIGERIAN RED CROSS SOCIETY		Phone Number		81121168	5	
SERVICES							
SHELTER							
% families living outs	side (no shelter)	None	Most needed NFIs		k	Citchen sets	
% families living in e	mergency shelter	<25%	% HHs with mosquito nets			<75%	
% families living in m	nakeshift shelter	>75%	% HHs with access to safe cooking fa	acilities		<25%	
% families living indo	oors (solid walls)	None	% HHs with access to electricity			None	
HEALTH							
Location of health fac	cilities/services	On-site (<3 km)	Access to health facility/services	Yes			
Health facilities/servi	ices provider	INGO	Most prevalent health problems	Diarrhea			
WASH							
Location of site's ma	in water source	On-site (<10 mn)	Total number functioning toilets	Total number functioning toilets			
Liters of water per pe	erson per day	10 - 15 ltr	Separate male/female toilets	Separate male/female toilets			
Main problems with o	drinking water	None	Separate male/female bathing areas		Yes		
FOOD							
Access to food		Yes, on site	Frequency of food distribution		Once a month		
Access to market		Yes	Supplementary feeding for pregnant/le	actant mothers?	No		
Most common sourc	e for obtaining food	Distribution	Supplementary feeding for children?		No		
PROTECTION							
Security provided on	-site	Yes	GBV referral mechanism in place		No		
Main security provide	er	Military	Number of women friendly spaces		0		
Most common type of	mon type of security incident None Number of child friendly spaces		0				
Most common type of	of GBV incident	None	None Most reported problem in receiving support		Fighting between r	ecipients at dis	stribution points
EDUCATION			LIVELIHOOD				
Location of nearest e	education facility	Off-site	Number of families with source of ince	Number of families with source of income			
% children going to s	school	<25%	Access to income generating activitie	s	Yes		
COMMUNICATION							
Main source for obta	ining information	Local leader/Community leader	Main topic of information requested		Safe	ty and Securi	ty






TEN HOUSING QUARTERS

38

Site Profile

DTM

Round 18



195 31 August 2017 Households (HH) Individuals

DEMOGRAPHICS						
Age/Sex	<1 year	1-5 years	6-17 years	18-59 years	>60 years	Total
Male	3	19	31	39	2	94
Female	4	13	36	44	4	101
Total	7	32	67	83	6	105

VULNERABLE GROUPS		
Pregnant Women	6	3.1%
Breastfeeding Mothers	9	4.6%
Persons with Physical Disabilities	0	0.0%
Persons with Mental Disabilities	6	3.1%
Single Female Headed Households	2	1.0%
Single Male Headed Households	0	0.0%
Older Persons	6	3.1%
Total	29	14 9%

Site ID	BO_5217
Site Type	Camp
Site Classification	Planned
Site Open Date	1-Mar-17
Admin 1	BORNO
Admin 2	CHIBOK
Admin 3	CHIBOK LIKAMA
Latitude	10.880090
Longitude	12.844960

MOBILITY BORNO CHIBOK KUBURMBULA Place of Origin of Largest IDP Group BORNO DAMBOA GUMSURI/MISAKURBUDU Place of Origin of 2nd Largest IDP Group

Place of origin Area of intended return for Largest IDP Group Accessibility Barriers to return home for Largest IDP Group

SITE MANAGEME	NT AGENCY (SMA)		
Type of SMA	Government	Agency Name	CHIBOK LGA
SMA Contact Name	CHIBOK LGA	Phone Number	NULL
SERVICES			

SMA Contact Name	CHIBOK LGA	Phone Number		NULL	
SERVICES					
SHELTER					
% families living outside (no shelter)	None	Most needed NFIs		BI	ankets/Mats
% families living in emergency shelter	None	% HHs with mosquito nets			>75%
% families living in makeshift shelter	None	% HHs with access to safe cooking fa	cilities		<75%
% families living indoors (solid walls)	>75%	% HHs with access to electricity			None
HEALTH					
Location of health facilities/services	On-site (<3 km)	Access to health facility/services	Yes		
Health facilities/services provider	Government	Most prevalent health problems	Malaria		
WASH					
Location of site's main water source	On-site (<10 mn)	Total number functioning toilets		0	
Liters of water per person per day	10 - 15 ltr	Separate male/female toilets		No	
Main problems with drinking water	Taste	Separate male/female bathing areas		No	
FOOD					
Access to food	No	Frequency of food distribution		Never	
Access to market	No	Supplementary feeding for pregnant/la	actant mothers?	Yes	
Most common source for obtaining food	Cultivated	Supplementary feeding for children?		Yes	
PROTECTION					
Security provided on-site	Yes	GBV referral mechanism in place		Yes	
Main security provider	Military	Number of women friendly spaces		0	
Most common type of security incident	None	Number of child friendly spaces		0	
Most common type of GBV incident	None	Most reported problem in receiving su	pport	Not enough a	assistance for all entitled
EDUCATION		LIVELIHOOD			
Location of nearest education facility	On-site	Number of families with source of inco	ome	0	
% children going to school	<75%	Access to income generating activities	3	Yes	
COMMUNICATION					
Main source for obtaining information	Friends, neighbors and family	Main topic of information requested			Shelter





MOBILE CLINIC

Site Profile

DTM

ambos Viewing Centre



Damboa Fertilizer Store TV Viewing Centre

Site ID	BO_S218
Site Type	Camp
Site Classification	Spontaneous
Site Open Date	12-Dec-16
Admin 1	BORNO
Admin 2	DAMBOA
Admin 3	DAMBOA
Latitude	11.159770
Longitude	12.758330

 17
 68
 Round 18

 Households (HH)
 Individuels
 31 August 2017

DEMOGRAPHICS						
Age/Sex	<1 year	1-5 years	6-17 years	18-59 years	>60 years	Total
Male	2	4	7	16	1	30
Female	3	7	7	19	2	38
Total	5	11	14	35	3	68

VULNERABLE GROUPS			
Pregnant Women		2	2.9%
Breastfeeding Mothers		8	11.8%
Persons with Physical Disabilities		0	0.0%
Persons with Mental Disabilities		0	0.0%
Single Female Headed Households		1	1.5%
Single Male Headed Households		0	0.0%
Older Persons		3	4.4%
	Total	14	20.6%

10		

Place of Origin of Largest IDP Group
Place of Origin of 2nd Largest IDP Group
Area of intended return for Largest IDP Group
Barriers to return home for Largest IDP Group

BORNO DAMBOA WAWA / KOREDE
BORNO DAMBOA BEGO/YERWA/NGURNA
Place of origin

Lack of safety

SITE MANAGEMENT AGENCY (SMA)	١
	· · · · · · · · · · · · · · · · · · ·	

Type of SMA	None	Agency Name	NULL
SMA Contact Name	NULL	Phone Number	NULL

J	_	к	٧	Ц	J	_	J

% families living indoors (solid walls)	None	% HHs with access to electricity	None
% families living in makeshift shelter	>75%	% HHs with access to safe cooking facilities	<25%
% families living in emergency shelter	<25%	% HHs with mosquito nets	<75%
% families living outside (no shelter)	None	Most needed NFIs	Kitchen sets

HEALTH

Location of health facilities/services	On-site (<3 km)	Access to health facility/services	Yes
Health facilities/services provider	INGO	Most prevalent health problems	Diarrhea

On-site

<25%

WASH

Location of site's main water source	On-site (<10 mn)	Total number functioning toilets	5
Liters of water per person per day	5 - 10 ltr	Separate male/female toilets	No
Main problems with drinking water	Taste	Separate male/female bathing areas	No

FOOD

Access to food	Yes, on site	Frequency of food distribution	Once a month
Access to market	Yes	Supplementary feeding for pregnant/lactant mothers?	Yes
Most common source for obtaining food	Distribution	Supplementary feeding for children?	Yes

PROTECTION

EDUCATION		LIVELIHOOD			
Most common type of GBV incident None		Most reported problem in receiving support		None	
Most common type of security incident	None	Number of child friendly spaces	0		
Main security provider	Military	Number of women friendly spaces	0		
Security provided on-site	Yes	GBV referral mechanism in place	No		

Number of families with source of income

Access to income generating activities

2

Yes

% children going to school COMMUNICATION

Location of nearest education facility

Main source for obtaining information	Local leader/Community leader	Main topic of information requested	Distribution



SSS QUARTERS

DTM



BO_S219

Camp

Spontaneous 10-Oct-16

> BORNO DAMBOA

> DAMBOA

11.169690 12.765360

113	567	Round 18
Households (HH)	Individuals	31 August 2017

DEMOGRAPHICS						
Age/Sex	<1 year	1-5 years	6-17 years	18-59 years	>60 years	Total
Male	21	32	61	121	5	240
Female	37	46	70	167	7	327
Total	58	78	131	288	12	567

AZUR/MULTE/FORFOR

WAWA / KOREDE

Yes

VULNERABLE GROUPS		
Pregnant Women	21	3.7%
Breastfeeding Mothers	62	10.9%
Persons with Physical Disabilities	0	0.0%
Persons with Mental Disabilities	0	0.0%
Single Female Headed Households	6	1.1%
Single Male Headed Households	0	0.0%
Older Persons	12	2.1%
Total	101	17.8%

Longitude
MOBILITY

Site ID

Site Type

Admin 2

Admin 3 Latitude

Site Classification

Site Open Date Admin 1

BORNO DAMBOA Place of Origin of Largest IDP Group **BORNO** DAMBOA Place of Origin of 2nd Largest IDP Group Place of origin Area of intended return for Largest IDP Group Lack of safety Barriers to return home for Largest IDP Group

SITE MANAGEMENT AGENCY (S	MA)
---------------------------	-----

Type of SMA	Armed Forces		Agency Name			N/A		
SMA Contact Name	e N/A		Phone Number	Phone Number		N/A		
SERVICES								
SHELTER								
% families living outs	ide (no shelter)	None	Most needed NFIs				Soap	
% families living in er	nergency shelter	<75%	% HHs with mosquito n	ets			>75%	
% families living in m	akeshift shelter	<25%	% HHs with access to s	afe cooking fa	cilities		<25%	
% families living indo	ors (solid walls)	<25%	% HHs with access to e	electricity			None	
HEALTH								
Location of health fac	cilities/services	On-site (<3 km)	Access to health facility	/services	Yes			
Health facilities/service	ces provider	INGO	Most prevalent health p	roblems	Fever			
WASH								
Location of site's mai	n water source	On-site (<10 mn)	Total number functioning	g toilets		27		
Liters of water per pe	erson per day	>15 ltr	Separate male/female t	oilets		Yes		
Main problems with d	Irinking water	Odor/smell	Separate male/female t	athing areas		Yes		
FOOD								
Access to food		Yes, on site	Frequency of food distri	bution		Once a month		
Access to market		Yes	Supplementary feeding	for pregnant/la	actant mothers?	Yes		
Most common source	e for obtaining food	Distribution	Supplementary feeding	Supplementary feeding for children?		Yes		

Security provided on-site	Yes	GBV referral mechanism in place	No		
Main security provider	Self organized	Number of women friendly spaces	0		
Most common type of security incident	None	Number of child friendly spaces	0		
Most common type of GBV incident	None	Most reported problem in receiving support		None	
EDUCATION		LIVELIHOOD			
Location of nearest education facility	On-site	Number of families with source of income	21		

Access to income generating activities

COMMUNICATION

% children going to school

Main source for obtaining information Local leader/Community leader Main topic of information requested Distribution

<50%





ESTATE CAMP

Site Profile

DTM

Damboa Viewing Centre

 34
 119
 Round 18

 Households (HH)
 Individuals
 31 August 2017



DEMOGRA	APHICS					
Age/Sex	<1 year	1-5 years	6-17 years	18-59 years	>60 years	Total
Male	4	5	10	32	2	53
Female	5	6	13	40	2	66
Total	9	11	23	72	4	119

Site ID	BO_S220
Site Type	Camp
Site Classification	Spontaneous
Site Open Date	8-Jul-16
Admin 1	BORNO
Admin 2	DAMBOA
Admin 3	DAMBOA
Latitude	11.146460
Longitude	12.756080

VULNERABLE GROUPS		
Pregnant Women	4	3.4%
Breastfeeding Mothers	9	7.6%
Persons with Physical Disabilities	0	0.0%
Persons with Mental Disabilities	0	0.0%
Single Female Headed Households	4	3.4%
Single Male Headed Households	0	0.0%
Older Persons	4	3.4%
То	otal 21	17.6%

Place	e of Origin of Largest IDP Group
Place	e of Origin of 2nd Largest IDP Group
Area	of intended return for Largest IDP Group
Barri	ers to return home for Largest IDP Group

MOBILITY

BORNO DAMBOA WAWA / KOREDE
BORNO DAMBOA AJIGN (A)
Place of origin

SHE MANAGEMENT AGENCY (SMA)				
Type of SMA	None	Agency Name	NULL	
SMA Contact Name	NULL	Phone Number	NULL	

Lack of safety

SMA Contact Name	NULL	Phone Number		NULL		
SERVICES						
SHELTER						
% families living outside (no shelter)	None	Most needed NFIs			Hygiene kits	
% families living in emergency shelter	>75%	% HHs with mosquito nets		<75%		
% families living in makeshift shelter	None	% HHs with access to safe cooking f	acilities	<25%		
% families living indoors (solid walls)	<25%	% HHs with access to electricity		None		
HEALTH						
Location of health facilities/services	On-site (<3 km)	Access to health facility/services	Yes			
Health facilities/services provider	INGO	Most prevalent health problems	Diarrhea			
WASH						
Location of site's main water source	On-site (<10 mn)	Total number functioning toilets		3		
Liters of water per person per day	10 - 15 ltr	Separate male/female toilets	Separate male/female toilets			
Main problems with drinking water	Odor/smell	Separate male/female bathing areas		No		
FOOD						
Access to food	Yes, on site	Frequency of food distribution	Frequency of food distribution			
Access to market	Yes	Supplementary feeding for pregnant/	Supplementary feeding for pregnant/lactant mothers?			
Most common source for obtaining food	Distribution	Supplementary feeding for children?		Yes		
PROTECTION						
Security provided on-site	Yes	GBV referral mechanism in place		No		
Main security provider	Self organized	Number of women friendly spaces		0		
Most common type of security incident	None	Number of child friendly spaces		0		
Most common type of GBV incident	None	Most reported problem in receiving s	upport	Not enough	assistance for a	all entitled
EDUCATION		LIVELIHOOD				
Location of nearest education facility	On-site	Number of families with source of inc	ome	12		
% children going to school	<25%	Access to income generating activities	es	Yes		
COMMUNICATION						
Main source for obtaining information	Local leader/Community leader	Main topic of information requested			Distribution	



Damboa Viewing Centre 🔾



OLD SECRETARIAT CAMP

Site Profile

DTM

Total

98

130

228



42

228

Round 18

Households (HH)

Individuals

31 August 2017

None

0

Yes

Site ID	BO_S221
Site Type	Camp
Site Classification	Spontaneous
Site Open Date	11-Aug-16

BORNO DAMBOA

DAMBOA

11.162530

12.759700

DEMOGRAPHICS Age/Sex <1 year 1-5 years 6-17 years 18-59 years >60 years Male 17 27 46 2 22 Female 8 39 58 3 39 104 Total 66

VULNERABLE GROUPS		
Pregnant Women	4	1.8%
Breastfeeding Mothers	18	7.9%
Persons with Physical Disabilities	0	0.0%
Persons with Mental Disabilities	0	0.0%
Single Female Headed Households	2	0.9%
Single Male Headed Households	0	0.0%
Older Persons	5	2.2%
To	otal 29	12.7%

Longitude MOBILITY

Admin 1

Admin 2

Admin 3 Latitude

Place of Origin of Largest IDP Group
Place of Origin of 2nd Largest IDP Group
Area of intended return for Largest IDP Group
Barriers to return home for Largest IDP Group

BORNO DAMBOA WAWA / KOREDE
BORNO KONDUGA NYALERI/SANDIA/YEJIWA
Place of origin

Lack of safety

SITE MANAGEMENT AGENCY (SMA	١
SITE MANAGEMENT AGENCY		,

Type of SMA	INGO	Agency Name	N/A
SMA Contact Name	N/A	Phone Number	NULL

SERVICES		
SHELTER		
% families living outside (no shelter)	None	Most needed NFIs Blankets/Mats
% families living in emergency shelter	<25%	% HHs with mosquito nets <75%
% families living in makeshift shelter	<75%	% HHs with access to safe cooking facilities <25%
% families living indoors (solid walls)	<25%	% HHs with access to electricity None
HEALTH		
Location of health facilities/services	On-site (<3 km)	Access to health facility/services Yes
Health facilities/services provider	INGO	Most prevalent health problems Diarrhea
WASH		
Location of site's main water source	On-site (<10 mn)	Total number functioning toilets 0
Liters of water per person per day	10 - 15 ltr	Separate male/female toilets Yes
Main problems with drinking water	Taste	Separate male/female bathing areas Yes
FOOD		
Access to food	Yes, on site	Frequency of food distribution Once a month
Access to market	Yes	Supplementary feeding for pregnant/lactant mothers? Yes
Most common source for obtaining food	Distribution	Supplementary feeding for children?
PROTECTION		
Security provided on-site	Yes	GBV referral mechanism in place
Main security provider	Military	Number of women friendly spaces 0
Most common type of security incident	None	Number of child friendly spaces 0

LIVELIHOOD

Most reported problem in receiving support

Number of families with source of income

Access to income generating activities

CORRECTION
COMMUNICATION

% children going to school

EDUCATION

Most common type of GBV incident

Location of nearest education facility

Main source for obtaining information Local leader/Community leader Main topic of information requested Distribution

None

On-site

<25%





BO_S222

Camp

Spontaneous 10-Dec-15

> BORNO DAMBOA

> DAMBOA

11.164640 12.758850

UPPER COURT

Site Profile

DTM

285 54 Round 18 Households (HH) Individuals 31 August 2017

DEMOGRAPHICS						
Age/Sex	<1 year	1-5 years	6-17 years	18-59 years	>60 years	Total
Male	7	13	41	66	2	129
Female	9	17	52	75	3	156
Total	16	30	93	141	5	285

VULNERABLE GROUPS		
Pregnant Women	7	2.5%
Breastfeeding Mothers	24	8.4%
Persons with Physical Disabilities	0	0.0%
Persons with Mental Disabilities	2	0.7%
Single Female Headed Households	2	0.7%
Single Male Headed Households	0	0.0%
Older Persons	5	1.8%
Tot	al 40	14.0%

INIC	ВІ	ч	ч	

Site ID Site Type

Admin 2

Admin 3 Latitude

Longitude

Site Classification

Site Open Date Admin 1

Place of Origin of Largest IDP Group Place of Origin of 2nd Largest IDP Group Area of intended return for Largest IDP Group Barriers to return home for Largest IDP Group

BORNO KONDUGA NYALERI/SANDIA/YEJIWA BORNO DAMBOA WAWA / KOREDE Place of origin

Lack of safety

CITE	MANIAC	EMENT	ACEN	CV/S	- M A A A

Type of SMA INGO Agency Name N/A SMA Contact Name N/A NULL Phone Number

SERVICES	,
SHELTER	

% families living outside (no shelter)	None	Most needed NFIs	Blankets/Mats
% families living in emergency shelter	<50%	% HHs with mosquito nets	<75%
% families living in makeshift shelter	<75%	% HHs with access to safe cooking facilities	<25%
% families living indoors (solid walls)	None	% HHs with access to electricity	None

HEALTH

Location of health facilities/services	On-site (<3 km)	Access to health facility/services	Yes
Health facilities/services provider	INGO	Most prevalent health problems	Diarrhea

WASH

Location of site's main water source	On-site (<10 mn)	Total number functioning toilets	0
Liters of water per person per day	>15 ltr	Separate male/female toilets	Yes
Main problems with drinking water	Taste	Separate male/female bathing areas	Yes

FOOD

Access to food	Yes, on site	Frequency of food distribution	Once a month
Access to market	Yes	Supplementary feeding for pregnant/lactant mothers?	Yes
Most common source for obtaining food	Distribution	Supplementary feeding for children?	Voc

PROTECTION

EDUCATION		LIVELIHOOD		
Most common type of GBV incident	None	Most reported problem in receiving support		None
Most common type of security incident	None	Number of child friendly spaces	0	
Main security provider	Military	Number of women friendly spaces	0	
Security provided on-site	Yes	GBV referral mechanism in place	No	

Location of nearest education facility	On-site	Number of families with source of income	10
% children going to school	<25%	Access to income generating activities	Yes

COMMUNICATION

Main source for obtaining information Local leader/Community leader Main topic of information requested Distribution



Site ID

Site Type Site Classification

Admin 1

Admin 2

Admin 3

Latitude

Site Open Date



POLICE BARACK

Site Profile

DTM



BO_S223 Camp

Spontaneous

2-Sep-16

BORNO

DAMBOA DAMBOA

11.164370

26	135	Round 18
Households (HH)	Individuals	31 August 2017

DEMOGRAPHICS						
Age/Sex	<1 year	1-5 years	6-17 years	18-59 years	>60 years	Total
Male	3	8	14	33	1	59
Female	4	12	18	40	2	76
Total	7	20	32	73	3	135

	_	
VULNERABLE GROUPS		
Pregnant Women	4	3.0%
Breastfeeding Mothers	14	10.4%
Persons with Physical Disabilities	0	0.0%
Persons with Mental Disabilities	0	0.0%
Single Female Headed Households	3	2.2%
Single Male Headed Households	0	0.0%
Older Persons	3	2.2%
To	otal 24	17.8%

Longitude	12.761100
MOBILITY	
Place of Origin of Large	est IDP Group
Place of Origin of 2nd L	argest IDP Group
Area of intended return	for Largest IDP Group

BORNO DAMBOA GUMSURI/MISAKURBUDU
BORNO DAMBOA AJIGN (A)
Place of origin

Lack of safety

Barriers to return home for Largest IDP Group
SITE MANAGEMENT AGENCY (SMA)

Type of SMA	INGO	Agency Name	N/A
SMA Contact Name	N/A	Phone Number	NULL

SERVICES						
SHELTER						
% families living outside (no shelter)	None	Most needed NFIs	Most needed NFIs		Hygiene kits	
% families living in emergency shelter	<50%	% HHs with mosquito nets			>75%	
% families living in makeshift shelter	None	% HHs with access to safe cooking fa	cilities	<25%		
% families living indoors (solid walls)	<75%	% HHs with access to electricity		None		
HEALTH						
Location of health facilities/services	On-site (<3 km)	Access to health facility/services	Yes			
Health facilities/services provider	INGO	Most prevalent health problems	Diarrhea			
WASH						
Location of site's main water source	On-site (<10 mn)	Total number functioning toilets		15		
Liters of water per person per day	5 - 10 ltr	Separate male/female toilets	Separate male/female toilets			
Main problems with drinking water	Odor/smell	Separate male/female bathing areas	Separate male/female bathing areas			
FOOD						
Access to food	Yes, on site	Frequency of food distribution		Irregular		
Access to market	Yes	Supplementary feeding for pregnant/lactant mothers?		Yes		
Most common source for obtaining food	Distribution	Supplementary feeding for children?	Supplementary feeding for children?			
PROTECTION						
Security provided on-site	Yes	GBV referral mechanism in place		No		
Main security provider	Military	Number of women friendly spaces		0		
Most common type of security incident	None	Number of child friendly spaces		0		
Most common type of GBV incident	None	Most reported problem in receiving su	pport		None	
EDUCATION		LIVELIHOOD				
Location of nearest education facility	On-site	Number of families with source of inco	Number of families with source of income			
% children going to school	<25%	Access to income generating activities	Access to income generating activities			
COMMUNICATION						
Main source for obtaining information	Local leader/Community leader	Main topic of information requested			Distribution	





CAMP 2 (WEGE)

Site Profile

DTM



Site ID	BO_S224
Site Type	Camp
Site Classification	Spontaneous
Site Open Date	15-Sep-16
Admin 1	BORNO
Admin 2	GWOZA
Admin 3	PULKA/BOKKO
Latitude	11.225350
Longitude	13.786060

500 2849 Round 18 Households (HH) Individuals 31 August 2017

DEMOGRAPHICS						
Age/Sex	<1 year	1-5 years	6-17 years	18-59 years	>60 years	Total
Male	128	274	330	219	15	966
Female	137	366	797	488	95	1,883
Total	265	640	1,127	707	110	2,849

VULNERABLE GROUPS		
Pregnant Women	38	1.3%
Breastfeeding Mothers	0	0.0%
Persons with Physical Disabilities	0	0.0%
Persons with Mental Disabilities	0	0.0%
Single Female Headed Households	45	1.6%
Single Male Headed Households	5	0.2%
Older Persons	110	3.9%
Tota	1 198	6.9%

MOBILITY

Place of Origin of Largest IDP Group
Place of Origin of 2nd Largest IDP Group
Area of intended return for Largest IDP Group
Barriers to return home for Largest IDP Group

BORNO GWOZA NGOSHE
BORNO GWOZA KIRAWA/JIMINI
Place of origin

Lack of safety

CITE	MANIAC	EMENT	ACEN	CV/S	- M A A A

 Type of SMA
 INGO
 Agency Name
 IOM

 SMA Contact Name
 IOM
 Phone Number
 NA

SERVICES
SHELTED

% families living outside (no shelter)	None	Most needed NFIs	Blankets/Mats
% families living in emergency shelter	>75%	% HHs with mosquito nets	<75%
% families living in makeshift shelter	<25%	% HHs with access to safe cooking facilities	<25%
% families living indoors (solid walls)	None	% HHs with access to electricity	None

HEALTH

Location of health facilities/services	On-site (<3 km)	Access to health facility/services	Yes
Health facilities/services provider	Government	Most prevalent health problems	Malaria

Off-site <25%

WASH

Location of site's main water source	On-site (<10 mn)	Total number functioning toilets	10
Liters of water per person per day	5 - 10 ltr	Separate male/female toilets	No
Main problems with drinking water	None	Separate male/female bathing areas	No

FOOD

Access to lood	res, on site	riequency of food distribution	irregular
Access to market	Yes	Supplementary feeding for pregnant/lactant mothers?	Yes
Most common source for obtaining food	Distribution	Supplementary feeding for children?	Yes

PROTECTION

EDUCATION		LIVELIHOOD	
Most common type of GBV incident	Domestic violence	Most reported problem in receiving support	None
Most common type of security incident	None	Number of child friendly spaces	0
Main security provider	Self organized	Number of women friendly spaces	0
Security provided on-site	Yes	GBV referral mechanism in place	Yes

Number of families with source of income

Access to income generating activities

20

Yes

% children going to school COMMUNICATION

Location of nearest education facility

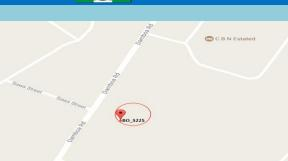
Main source for obtaining information	Local leader/Community leader	Main topic of information requested	Safety and Security



AJIRI II

Site Profile

DTM



BO_S225

Camp

Spontaneous 1-Feb-16

BORNO MAIDUGURI M. C.

MAISANDARI

11.791310

13.127500

SITE MANAGEMENT AGENCY (SMA)

Main source for obtaining information

% children going to school

COMMUNICATION

73	237	Round 18
Households (HH)	Individuals	31 August 2017

DEMOGR/	APHICS					
Age/Sex	<1 year	1-5 years	6-17 years	18-59 years	>60 years	Total
Male	10	17	31	32	7	97
Female	11	30	46	44	9	140
Total	21	47	77	76	16	237

	_	
VULNERABLE GROUPS		
Pregnant Women	16	6.8%
Breastfeeding Mothers	29	12.2%
Persons with Physical Disabilities	0	0.0%
Persons with Mental Disabilities	2	0.8%
Single Female Headed Households	12	5.1%
Single Male Headed Households	0	0.0%
Older Persons	16	6.8%
Tot	al 75	31.6%

Longitude
MOBILITY

Site ID Site Type

Admin 2

Admin 3

Latitude

Site Classification

Site Open Date Admin 1

BORNO KONDUGA MASBA / DALWA WEST Place of Origin of Largest IDP Group BORNO KONDUGA NYALERI/SANDIA/YEJIWA Place of Origin of 2nd Largest IDP Group Place of origin Area of intended return for Largest IDP Group Lack of safety Barriers to return home for Largest IDP Group

<50%

Friends, neighbors and family

Type of SMA	Individ	lual/Private	Agency Name		N/A		
SMA Contact Name		N/A	Phone Number		NULL		
SERVICES							
SHELTER							
% families living outs	ide (no shelter)	None	Most needed NFIs		В	lankets/Mats	
% families living in er	mergency shelter	<25%	% HHs with mosquito nets			<25%	
% families living in m	akeshift shelter	<75%	% HHs with access to safe cooking fa	cilities		<50%	
% families living indo	ors (solid walls)	<25%	% HHs with access to electricity			None	
HEALTH							
Location of health fac	cilities/services	Off-site (<3 km)	Access to health facility/services	Yes			
Health facilities/service	ces provider	INGO	Most prevalent health problems	Fever			
WASH							
Location of site's mai	in water source	On-site (<10 mn)	Total number functioning toilets		3		
Liters of water per pe	erson per day	>15 ltr	Separate male/female toilets		No		
Main problems with d	Irinking water	None	Separate male/female bathing areas		Yes		
FOOD							
Access to food		Yes, on site	Frequency of food distribution		Irregular		
Access to market		No	Supplementary feeding for pregnant/la	ctant mothers?	No		
Most common source	e for obtaining food	Distribution	Supplementary feeding for children?		No		
PROTECTION							
Security provided on-	-site	Yes	GBV referral mechanism in place		Yes		
Main security provide	er	Self organized	Number of women friendly spaces		0		
Most common type o	f security incident	None	Number of child friendly spaces		0		
Most common type o	f GBV incident	None	Most reported problem in receiving su	pport		None	
EDUCATION			LIVELIHOOD				
ocation of nearest education facility Off-site		Off-site	Number of families with source of income		35		

Access to income generating activities

Main topic of information requested

Yes

Distribution



Site ID

Site Type Site Classification

Admin 2

Admin 3

Latitude

Longitude

Site Open Date Admin 1



BO_S226
Collective Settlement/Centre

Spontaneous 2-Feb-17

BORNO

JERE NGUDAA/ADDAMARI

11.946680

13.221990

SITE MANAGEMENT AGENCY (SMA)

KHADDAMARI QTRS.

Site Profile

DTM

Nigeria



 351
 1874
 Round 18

 Households (HH)
 Individuals
 31 August 2017

	DEMOGRA	APHICS					
	Age/Sex	<1 year	1-5 years	6-17 years	18-59 years	>60 years	Total
man	Male	36	180	270	287	70	843
	Female	45	221	330	350	85	1,031
	Total	81	401	600	637	155	1 874

	_	
VULNERABLE GROUPS		
Pregnant Women	23	1.2%
Breastfeeding Mothers	90	4.8%
Persons with Physical Disabilities	12	0.6%
Persons with Mental Disabilities	0	0.0%
Single Female Headed Households	18	1.0%
Single Male Headed Households	17	0.9%
Older Persons	155	8.3%
To	otal 315	16.8%

MOBILITY			
Place of Origin of Largest IDP Group	BORNO	JERE	NGUDAA/ADDAMARI
Place of Origin of 2nd Largest IDP Group	BORNO	MAFA	NULL
Area of intended return for Largest IDP Group	Place of origin		
Barriers to return home for Largest IDP Group	Lack of safety		

Type of SMA	None None		Agency Name		NULL		
SMA Contact Name		NULL	Phone Number		NULL		
SERVICES							
SHELTER							
% families living outsid	de (no shelter)	<25%	Most needed NFIs		k	Citchen sets	
% families living in em	ergency shelter	None	% HHs with mosquito nets			<25%	
% families living in ma	keshift shelter	<75%	% HHs with access to safe cooking fa	cilities		<25%	
% families living indoo	rs (solid walls)	<25%	% HHs with access to electricity			None	
HEALTH							
Location of health faci	lities/services	Off-site (>3 km)	Access to health facility/services	Yes			
Health facilities/service	es provider	NGO	Most prevalent health problems	Malaria			
WASH							
Location of site's main	water source	Off-site (<10 mn)	Total number functioning toilets		0		
Liters of water per per	son per day	5 - 10 ltr	Separate male/female toilets		No		
Main problems with dr	inking water	None	Separate male/female bathing areas		No		
FOOD							
Access to food		Yes, on site	Frequency of food distribution		Irregular		
Access to market		No	Supplementary feeding for pregnant/la	ctant mothers?	No		
Most common source	for obtaining food	Distribution	Supplementary feeding for children?		Yes		
PROTECTION							
Security provided on-s	site	Yes	GBV referral mechanism in place		No		
Main security provider		Police	Number of women friendly spaces		0		
Most common type of	security incident	None	Number of child friendly spaces		0		
Most common type of	GBV incident	None	Most reported problem in receiving su	pport		None	
EDUCATION			LIVELIHOOD				
Location of nearest ed	lucation facility	Off-site	Number of families with source of inco	me	0		
% children going to so	hool	<25%	Access to income generating activities		No		
COMMUNICATION							
Main source for obtain	ing information	Local leader/Community leader	Main topic of information requested		1	Distribution	



Site Type Site Classification

Admin 1

Admin 2

Admin 3 Latitude

Longitude

Site Open Date



POLICE DOKI

Site Profile

Safety and Security

DTM



Camp

Spontaneous

NULL

BORNO

DAMBOA DAMBOA

11.15776012.758270

SITE MANAGEMENT AGENCY (SMA)

Main source for obtaining information

Local leader/Community leader

13	43	Round 18
Households (HH)	Individuals	31 August 2017

DEMOGRAPHICS						
Age/Sex	<1 year	1-5 years	6-17 years	18-59 years	>60 years	Total
Male	1	2	3	12	1	19
Female	1	3	4	15	1	24
Total	2	5	7	27	2	43

VULNERABLE GROUPS		
Pregnant Women	2	4.7%
Breastfeeding Mothers	4	9.3%
Persons with Physical Disabilities	0	0.0%
Persons with Mental Disabilities	0	0.0%
Single Female Headed Households	1	2.3%
Single Male Headed Households	0	0.0%
Older Persons	2	4.7%
To	tal 9	20.9%

MOBILITY			
Place of Origin of Largest IDP Group	BORNO	KONDUGA	NULL
Place of Origin of 2nd Largest IDP Group	BORNO	KONDUGA	NULL
Area of intended return for Largest IDP Group	Place of origin		
Barriers to return home for Largest IDP Group	Lack of safety		

Type of SMA	None	Agency Name	NULL			
SMA Contact Name	NULL	Phone Number	NI		NULL	
SERVICES						
SHELTER						
% families living outside (no shelter)	None	Most needed NFIs	Most needed NFIs		lygiene kits	
% families living in emergency shelter	None	% HHs with mosquito nets			<75%	
% families living in makeshift shelter	>75%	% HHs with access to safe cooking fa	cilities		<25%	
% families living indoors (solid walls)	None	% HHs with access to electricity			None	
HEALTH						
Location of health facilities/services	Off-site (<3 km)	Access to health facility/services	Yes			
Health facilities/services provider	INGO	Most prevalent health problems	Diarrhea			
WASH						
Location of site's main water source	On-site (<10 mn)	Total number functioning toilets		2		
Liters of water per person per day	10 - 15 ltr	Separate male/female toilets	Separate male/female toilets			
Main problems with drinking water	Taste	Separate male/female bathing areas		No		
FOOD						
Access to food	Yes, on site	Frequency of food distribution		Once a month		
Access to market	Yes	Supplementary feeding for pregnant/la	actant mothers?	Yes		
Most common source for obtaining food	Distribution	Supplementary feeding for children?		Yes		
PROTECTION						
Security provided on-site	Yes	GBV referral mechanism in place		No		
Main security provider	Self organized	Number of women friendly spaces		0		
Most common type of security incident	None	Number of child friendly spaces		0		
Most common type of GBV incident	None	Most reported problem in receiving su	pport		None	
EDUCATION		LIVELIHOOD				
Location of nearest education facility	On-site	Number of families with source of inco	Number of families with source of income			
% children going to school	<25%	Access to income generating activities	5	Yes		
COMMUNICATION						





BUKARTI CAMP

Site Profile

DTM





Camp

Planned 4-Apr-17

BORNO NGANZAI

GAJIRAM

12.494480 13.205680

40	198	Round 18
Households (HH)	Individuals	31 August 2017

DEMOGRAPHICS						
Age/Sex	<1 year	1-5 years	6-17 years	18-59 years	>60 years	Total
Male	9	13	29	37	5	93
Female	7	16	34	45	3	105
Total	16	29	63	82	8	198

VULNERABLE GROUPS			
Pregnant Women		23	11.6%
Breastfeeding Mothers		21	10.6%
Persons with Physical Disabilities		1	0.5%
Persons with Mental Disabilities		1	0.5%
Single Female Headed Households		8	4.0%
Single Male Headed Households		3	1.5%
Older Persons		8	4.0%
	Total	65	32.8%

Longitude
MOBILITY

Site ID

Site Type Site Classification

Admin 2

Admin 3 Latitude

Site Open Date Admin 1

Place of Origin of Largest IDP Group
Place of Origin of 2nd Largest IDP Group
Area of intended return for Largest IDP Group
Barriers to return home for Largest IDP Group

BORNO MONGUNO SURE
BORNO NGANZAI SUGUNDURE
Place of origin

Lack of safety

	AGENCY	

 Type of SMA
 None
 Agency Name
 NULL

 SMA Contact Name
 NULL
 Phone Number
 NULL

SMA Contact Name	NULL	Phone Number		NULL		
SERVICES						
SHELTER						
% families living outside (no shelter)	None	Most needed NFIs		Bu	cket/Jerry Can	
% families living in emergency shelter	>75%	% HHs with mosquito nets			>75%	
% families living in makeshift shelter	None	% HHs with access to safe cooking facilities <50%				
% families living indoors (solid walls)	None	% HHs with access to electricity None				
HEALTH						
Location of health facilities/services	Off-site (<3 km)	Access to health facility/services	Yes			
Health facilities/services provider	NGO	Most prevalent health problems	RTI			
WASH						
Location of site's main water source	Off-site (>10 mn)	Total number functioning toilets		0		
Liters of water per person per day	10 - 15 ltr	Separate male/female toilets		No		
Main problems with drinking water	None	Separate male/female bathing areas		No		
FOOD						
Access to food	Yes, on site	Frequency of food distribution		Irregular		
Access to market	Yes	Supplementary feeding for pregnant/la	actant mothers?	No		
Most common source for obtaining food	Cash	Supplementary feeding for children?		No		
PROTECTION						
Security provided on-site	Yes	GBV referral mechanism in place		No		
Main security provider	Self organized	Number of women friendly spaces		0		
Most common type of security incident	None	Number of child friendly spaces		0		
Most common type of GBV incident	None	Most reported problem in receiving support		Not enough	assistance for all	entitled
EDUCATION		LIVELIHOOD				
Location of nearest education facility	None	Number of families with source of inco	ome	0		
% children going to school	None	Access to income generating activities	5	Yes		
COMMUNICATION						
Main source for obtaining information	Local leader/Community leader	Main topic of information requested		Safe	ety and Security	





BOLORIN BURIN

Site Profile

Situation in areas of origin

DTM





 82
 346
 Round 18

 Households (HH)
 Individuals
 31 August 2017

DEMOGRAPHICS						
Age/Sex	<1 year	1-5 years	6-17 years	18-59 years	>60 years	Total
Male	5	11	30	45	51	142
Female	7	14	45	68	70	204
Total	12	25	75	113	121	346

Site ID	BO_S229
Site Type	Collective Settlement/Centre
Site Classification	Spontaneous
Site Open Date	19-Oct-14
Admin 1	BORNO
Admin 2	JERE
Admin 3	DUSUMAN
Latitude	11.865650
Longitude	13.232520

VULNERABLE GROUPS		
Pregnant Women	16	4.6%
Breastfeeding Mothers	0	0.0%
Persons with Physical Disabilities	4	1.2%
Persons with Mental Disabilities	2	0.6%
Single Female Headed Households	12	3.5%
Single Male Headed Households	6	1.7%
Older Persons	121	35.0%
Total	161	46.5%

MOBILITY

Place of Origin of Largest IDP Group
Place of Origin of 2nd Largest IDP Group
Area of intended return for Largest IDP Group
Barriers to return home for Largest IDP Group

BORNO MAFA LIMANTI
BORNO BAMA NULL
Place of origin
Lack of safety

SITE MANAGEMENT AGENCY (SMA)

 Type of SMA
 None
 Agency Name
 NULL

 SMA Contact Name
 NULL
 Phone Number
 NULL

J	_	к	٧	Ц	J	_	J

COMMUNICATION

Main source for obtaining information

SHELTER						
% families living outside (no shelter)	None	Most needed NFIs	Most needed NFIs		Blankets/Mats	
% families living in emergency shelter	<75%	% HHs with mosquito nets			<50%	
% families living in makeshift shelter	<50%	% HHs with access to safe cooking fac	ilities		None	
% families living indoors (solid walls)	None	% HHs with access to electricity			None	
HEALTH						
Location of health facilities/services	On-site (>3 km)	Access to health facility/services	Yes			
Health facilities/services provider	INGO	Most prevalent health problems	Malaria			
WASH						
Location of site's main water source	On-site (<10 mn)	Total number functioning toilets	Total number functioning toilets			
Liters of water per person per day	5 - 10 ltr	Separate male/female toilets	Separate male/female toilets			
Main problems with drinking water	None	Separate male/female bathing areas	Separate male/female bathing areas			
FOOD						
Access to food	Yes, off site	Frequency of food distribution	Frequency of food distribution			
Access to market	Yes	Supplementary feeding for pregnant/lac	tant mothers?	No		
Most common source for obtaining food	Distribution	Supplementary feeding for children?		No		
PROTECTION						
Security provided on-site	No	GBV referral mechanism in place		No		
Main security provider	None	Number of women friendly spaces		0		
Most common type of security incident	None	Number of child friendly spaces		0		
Most common type of GBV incident	None	Most reported problem in receiving sup	port		None	
EDUCATION		LIVELIHOOD				
Location of nearest education facility	None	Number of families with source of incon	ne	45		
% children going to school	None	Access to income generating activities		Yes		

Main topic of information requested

Friends, neighbors and family





STADIUM CAMP

Site Profile

Distribution

DTM



Camp

Spontaneous

23-May-17

BORNO

MONGUNO MONGUNO

12.665667

13.626802

829	3611	Round 18
Households (HH)	Individuals	31 August 2017

DEMOGRAPHICS						
Age/Sex	<1 year	1-5 years	6-17 years	18-59 years	>60 years	Total
Male	68	256	354	849	99	1,626
Female	82	312	433	1,037	121	1,985
Total	150	568	787	1,886	220	3,611

VULNERABLE GROUPS		
Pregnant Women	220	6.1%
Breastfeeding Mothers	200	5.5%
Persons with Physical Disabilities	30	0.8%
Persons with Mental Disabilities	20	0.6%
Single Female Headed Households	120	3.3%
Single Male Headed Households	15	0.4%
Older Persons	220	6.1%
Tot	al 825	22.8%

Longitude							
MOBILITY							

Site Type Site Classification

Admin 1

Admin 2

Admin 3

Latitude

Site Open Date

Place of Origin of Largest IDP Group BORNO MARTE NULL

Place of Origin of 2nd Largest IDP Group BORNO MARTE NULL

Area of intended return for Largest IDP Group Place of origin

Barriers to return home for Largest IDP Group House damaged/destroyed

Local leader/Community leader

SITE	MANAG	EMENT	AGENO	CY (SM.	Δ)
V			, to Elit	, (Oim	

Main source for obtaining information

Type of SMA	None	Agency Name	NULL
SMA Contact Name	NULL	Phone Number	NULL

SERVICES						
SHELTER						
% families living outside (no shelter)	None	Most needed NFIs		Pla	astic sheeting	
% families living in emergency shelter	>75%	% HHs with mosquito nets			<25%	
% families living in makeshift shelter	<25%	% HHs with access to safe cooking fac	cilities		<25%	
% families living indoors (solid walls)	None	% HHs with access to electricity			None	
HEALTH						
Location of health facilities/services	Off-site (<3 km)	Access to health facility/services	Yes			
Health facilities/services provider	INGO	Most prevalent health problems	RTI			
WASH						
Location of site's main water source	Off-site (<10 mn)	Total number functioning toilets	Total number functioning toilets			
Liters of water per person per day	<5 ltr	Separate male/female toilets	Separate male/female toilets			
Main problems with drinking water	None	Separate male/female bathing areas		Yes		
FOOD						
Access to food	Yes, off site	Frequency of food distribution	Frequency of food distribution			
Access to market	Yes	Supplementary feeding for pregnant/lac	ctant mothers?	Yes		
Most common source for obtaining food	Cash	Supplementary feeding for children?		Yes		
PROTECTION						
Security provided on-site	Yes	GBV referral mechanism in place		No		
Main security provider	Self organized	Number of women friendly spaces		0		
Most common type of security incident	None	Number of child friendly spaces		0		
Most common type of GBV incident	None	Most reported problem in receiving sup	oport		None	
EDUCATION		LIVELIHOOD				
Location of nearest education facility	Off-site	Number of families with source of income	me	200		
% children going to school	<50%	Access to income generating activities		Yes		





BIAFRA CAMP

Site Profile

DTM

First Bank Maiduguri Monday Market Branch Ahmadu Bello Way

 148
 816
 Round 18

 Households (HH)
 Individuals
 31 August 2017

DEMOGRA	APHICS							
Age/Sex	Age/Sex <1 year							
Male	33	66	125	121	22	367		
Female	40	81	153	148	27	449		
Total	73	147	278	269	49	816		

Site ID	BO_S231
Site Type	Camp
Site Classification	Spontaneous
Site Open Date	17-Feb-16
Admin 1	BORNO
Admin 2	MAIDUGURI M. C.
Admin 3	BULABLIN
Latitude	11.832890
Longitude	13.161050

VULNERABLE GROUPS		
Pregnant Women	52	6.4%
Breastfeeding Mothers	110	13.5%
Persons with Physical Disabilities	0	0.0%
Persons with Mental Disabilities	0	0.0%
Single Female Headed Households	0	0.0%
Single Male Headed Households	0	0.0%
Older Persons	49	6.0%
Total	211	25.9%

MOBILITY

Place of Origin of Largest IDP Group
Place of Origin of 2nd Largest IDP Group
Area of intended return for Largest IDP Group
Barriers to return home for Largest IDP Group

BORNO KONDUGA DAWA EAST / MALARI / KANGAMARI
BORNO KONDUGA DALORI / WANORI
Place of origin
Lack of safety

SITE MANAGEMENT AGENCY (SMA)

 Type of SMA
 None
 Agency Name
 NULL

 SMA Contact Name
 NULL
 Phone Number
 NULL

SERVICES	,
SHELTER	

% families living indoors (solid walls)	None	% HHs with access to electricity	None
% families living in makeshift shelter	<25%	% HHs with access to safe cooking facilities	<75%
% families living in emergency shelter	>75%	% HHs with mosquito nets	<50%
% families living outside (no shelter)	None	Most needed NFIs	Blankets/Mats

HEALTH

Location of health facilities/services	On-site (<3 km)	Access to health facility/services	Yes
Health facilities/services provider	INGO	Most prevalent health problems	Diarrhea

Off-site >75%

WASH

Location of site's main water source	On-site (<10 mn)	Total number functioning toilets	0
Liters of water per person per day	5 - 10 ltr	Separate male/female toilets	Yes
Main problems with drinking water	None	Separate male/female bathing areas	Yes

FOOD

Access to food	Yes, on site	Frequency of food distribution	Irregular
Access to market	Yes	Supplementary feeding for pregnant/lactant mothers?	Yes
Most sommon source for obtaining food	01	Cumplementary feeding for shildren?	

PROTECTION

EDUCATION		LIVELIHOOD	
Most common type of GBV incident	None	Most reported problem in receiving support	Not enough assistance for all entitled
Most common type of security incident	Theft	Number of child friendly spaces	0
Main security provider	Self organized	Number of women friendly spaces	0
Security provided on-site	Yes	GBV referral mechanism in place	Yes

Number of families with source of income

Access to income generating activities

0

No

% children going to school COMMUNICATION

Main source for obtaining information	Local leader/Community leader	Main topic of information requested	Distribution





GONI KYARIMI

Site Profile

DTM



BO_S232

Camp

Spontaneous 15-Feb-17

BORNO MAIDUGURI M. C.

MAISANDARI

11.79684013.112450

17 55 Round 18 Households (HH) Individuals 31 August 2017

9	DEMOGRAPHICS						
	Age/Sex	<1 year	1-5 years	6-17 years	18-59 years	>60 years	Total
Ma	Male	4	5	7	5	4	25
dugun	Female	6	6	8	5	5	30
Num	Total	10	11	15	10	9	55

VULNERABLE GROUPS		
Pregnant Women	4	7.3%
Breastfeeding Mothers	17	30.9%
Persons with Physical Disabilities	0	0.0%
Persons with Mental Disabilities	0	0.0%
Single Female Headed Households	2	3.6%
Single Male Headed Households	0	0.0%
Older Persons	9	16.4%
Total	32	58.2%

Longitude
MOBILITY

Site ID Site Type

Admin 2

Admin 3 Latitude

Site Classification

Site Open Date Admin 1

Place of Origin of Largest IDP Group
Place of Origin of 2nd Largest IDP Group
Area of intended return for Largest IDP Group
Barriers to return home for Largest IDP Group

BORNO	KONDUGA	MASBA / DALWA WEST
BORNO	KONDUGA	KAWURI
Place of origin		

SITE MANAGEMENT AGENCY (SMA)

 Type of SMA
 None
 Agency Name
 NULL

 SMA Contact Name
 NULL
 Phone Number
 NULL

Lack of safety

OWN Contact Hamo	.1022	Thomas rambon		.1022		
SERVICES						
SHELTER						
% families living outside (no shelter)	None	Most needed NFIs		E	Blankets/Mats	
% families living in emergency shelter	>75%	% HHs with mosquito nets			None	
% families living in makeshift shelter	<25%	% HHs with access to safe cooking fa	acilities		>75%	
% families living indoors (solid walls)	None	% HHs with access to electricity			None	
HEALTH						
Location of health facilities/services	On-site (<3 km)	Access to health facility/services	Yes			
Health facilities/services provider	INGO	Most prevalent health problems	Malaria			
WASH						
Location of site's main water source	On-site (<10 mn)	Total number functioning toilets		2		
Liters of water per person per day	10 - 15 ltr	Separate male/female toilets		No		
Main problems with drinking water	None	Separate male/female bathing areas		No		
FOOD						
Access to food	Yes, off site	Frequency of food distribution		Irregular		
Access to market	Yes	Supplementary feeding for pregnant/la	Supplementary feeding for pregnant/lactant mothers?			
Most common source for obtaining food	Cash	Supplementary feeding for children?	Supplementary feeding for children?			
PROTECTION						
Security provided on-site	Yes	GBV referral mechanism in place		No		
Main security provider	Self organized	Number of women friendly spaces		0		
Most common type of security incident	None	Number of child friendly spaces		0		
Most common type of GBV incident	None	Most reported problem in receiving su	Most reported problem in receiving support		None	
EDUCATION		LIVELIHOOD				
Location of nearest education facility	On-site	Number of families with source of inco	ome	12		
% children going to school	<75%	Access to income generating activities	Access to income generating activities			
COMMUNICATION						
Main source for obtaining information	Local leader/Community leader	Main topic of information requested			Distribution	





GOMBOLE SITE 2

Site Profile

Distribution

DTM



10	46	Round 18
Households (HH)	Individuals	31 August 2017

DEMOGRAPHICS						
Age/Sex	<1 year	1-5 years	6-17 years	18-59 years	>60 years	Total
Male	2	4	5	6	0	17
Female	3	7	8	9	2	29
Total	5	11	13	15	2	46

VULNERABLE GROUPS		
Pregnant Women	3	6.5%
Breastfeeding Mothers	4	8.7%
Persons with Physical Disabilities	0	0.0%
Persons with Mental Disabilities	0	0.0%
Single Female Headed Households	0	0.0%
Single Male Headed Households	0	0.0%
Older Persons	2	4.3%
Tot	al 9	19.6%

L	on	git	u	de	
_	_	_	_	_	_
N		D		т	v

PROTECTION

Main source for obtaining information

Site ID Site Type

Admin 2

Admin 3

Latitude

Site Classification

Site Open Date Admin 1

BORNO KONDUGA SOJIRI/ NGURO - NGURO Place of Origin of Largest IDP Group **BORNO** KONDUGA SOJIRI/ NGURO - NGURO Place of Origin of 2nd Largest IDP Group

Place of origin Area of intended return for Largest IDP Group

BO_S233

Camp

Spontaneous NULL

> BORNO JERE

BALE GALTIMARI

11.793370

13.171820

Barriers to return home for Largest IDP Group House damaged/destroyed

SITE MANAGEMENT AGENCY (S	MAA
SITE MANAGEMENT AGENCY (3	IVI A

Type of SMA	None	Agency Name	NULL
SMA Contact Name	NULL	Phone Number	NULL

SERVICES				
SHELTER				
% families living outside (no shelter)	None	Most needed NFIs	Mosquito nets	
% families living in emergency shelter	None	% HHs with mosquito nets	None	
% families living in makeshift shelter	>75%	% HHs with access to safe cooking facilities	<50%	
% families living indoors (solid walls)	None	% HHs with access to electricity	None	

HEALTH			
Location of health facilities/services	On-site (<3 km)	Access to health facility/services	Yes
Health facilities/services provider	Government	Most prevalent health problems	Malaria

Friends, neighbors and family

WASH			
Location of site's main water source	On-site (<10 mn)	Total number functioning toilets	6
Liters of water per person per day	10 - 15 ltr	Separate male/female toilets	No

Main problems with drinking water	None	Separate male/female bathing areas	No
FOOD			
Access to food	Yes, on site	Frequency of food distribution	Irregular
Access to market	Yes	Supplementary feeding for pregnant/lactant mothers?	Yes
Most common source for obtaining food	Cash	Supplementary feeding for children?	Yes

Main security provider Military Number of women friendly spaces 0 Most common type of security incident None Number of child friendly spaces 0 Most common type of GBV incident None Most reported problem in receiving support Not enough EDUCATION LIVELIHOOD	
Most common type of security incident None Number of child friendly spaces 0	
	assistance for all entitled
Main security provider Military Number of women friendly spaces 0	
Security provided on-site Yes GBV referral mechanism in place No	

EDUCATION		LIVELIHOOD		
Location of nearest education facility	On-site	Number of families with source of income	0	
% children going to school	>75%	Access to income generating activities	Yes	
COMMUNICATION				

Main topic of information requested





GONGULONG CAMP

Site Profile

DTM



73 446 Round 18 Households (HH) Individuals 31 August 2017

DEMOGRA	APHICS					
Age/Sex	<1 year	1-5 years	6-17 years	18-59 years	>60 years	Total
Male	9	35	62	79	16	201
Female	11	43	75	97	19	245
Total	20	78	137	176	35	446
VUI NERA	BLE GROUPS					

Site ID	BO_S234
Site Type	Camp
Site Classification	Spontaneous
Site Open Date	NULL
Admin 1	BORNO
Admin 2	JERE
Admin 3	GONGULONG
Latitude	11.923440
Longitude	13.188080

Iotai	20	10	107	170	33			
VULNERABLE GROUPS								
Pregnant W	omen			16	3.6%			
Breastfeedi	ng Mothers			41	9.2%			
Persons wit	h Physical Disa	5	1.1%					
Persons wit	h Mental Disab	0	0.0%					
Single Female Headed Households				13	2.9%			
Single Male Headed Households				12	2.7%			
Older Perso	ons			35	7.8%			
			Total	122	27.4%			

MOBILITY

Place of Origin of Largest IDP Group Place of Origin of 2nd Largest IDP Group Area of intended return for Largest IDP Group Barriers to return home for Largest IDP Group

BORNO	MAFA	MASU
NULL	NULL	NULL
Place of origin		
Lack of safety		

				۰
CITE	MANIAC	ACEN	CY (SMA)	

Type of SMA	None	Agency Name	NULL
SMA Contact Name	NULL	Phone Number	NULL

J	_	к	٧	ц	٠	ᆮ	J

OLITAIOLO			
SHELTER			
% families living outside (no shelter)	<25%	Most needed NFIs Blankets/Mats	
% families living in emergency shelter	None	% HHs with mosquito nets <25%	
% families living in makeshift shelter	>75%	% HHs with access to safe cooking facilities <25%	
% families living indoors (solid walls)	None	% HHs with access to electricity None	
HEALTH			
Location of health facilities/services	Off-site (>3 km)	Access to health facility/services Yes	
Health facilities/services provider	Government	Most prevalent health problems Malaria	
WASH			
Location of site's main water source	Off-site (<10 mn)	Total number functioning toilets 4	
Liters of water per person per day	5 - 10 ltr	Separate male/female toilets No	
Main problems with drinking water	None	Separate male/female bathing areas No	

FOOD

Access to food	Yes, off site	Frequency of food distribution	Irregular
Access to market	Yes	Supplementary feeding for pregnant/lactant mothers?	No
Most common source for obtaining food	Cash	Supplementary feeding for children?	No

PROTECTION

EDUCATION		I NEI WOOD		
Most common type of GBV incident	None	Most reported problem in receiving support	Not enough assistance for	all entitled
Most common type of security incident	None	Number of child friendly spaces	0	
Main security provider	Self organized	Number of women friendly spaces	0	
Security provided on-site	Yes	GBV referral mechanism in place	Yes	

% children going to school	<50%	Access to income generating activities	Yes
Location of nearest education facility	Off-site	number of families with source of income	30

COMMUNICATION

Main source for obtaining information Local leader/Community leader Main topic of information requested Distribution



ALHAJI TAR 1

Site Profile

DTM





18	112	Round 18
Households (HH)	Individuals	31 August 2017

DEMOGRAPHICS						
Age/Sex	<1 year	1-5 years	6-17 years	18-59 years	>60 years	Total
Male	3	9	16	20	2	50
Female	4	11	19	25	3	62
Total	7	20	35	45	5	112

Site ID	BO_S235
Site Type	Collective Settlement/Centre
Site Classification	Spontaneous
Site Open Date	11-Aug-15
Admin 1	BORNO
Admin 2	JERE
Admin 3	MASHAMARI
Latitude	11.858660
Longitude	13.215390

M			

Place of Origin of Largest IDP Group
BORNO
NGALA
NULL
Place of Origin of 2nd Largest IDP Group
BORNO
MARTE
MUSUNE
Area of intended return for Largest IDP Group
Barriers to return home for Largest IDP Group
Lack of safety

SITE MA	NAGEME	NT AGEN	CY	(SMA)	ı

Type of SMA	None	Agency Name	NULL
SMA Contact Name	NULL	Phone Number	NULL

SIMA Contact Name	NULL	Priorie Number		NOLL		
SERVICES						
SHELTER						
% families living outside (no shelter)	None	Most needed NFIs		Kitchen sets		
% families living in emergency shelter	None	% HHs with mosquito nets			<25%	
% families living in makeshift shelter	<75%	% HHs with access to safe cooking fa	cilities		None	
% families living indoors (solid walls)	<50%	% HHs with access to electricity			None	
HEALTH						
Location of health facilities/services	Off-site (<3 km)	Access to health facility/services	Yes			
Health facilities/services provider	Government	Most prevalent health problems	Malaria			
WASH						
Location of site's main water source	Off-site (<10 mn)	Total number functioning toilets	Total number functioning toilets			
Liters of water per person per day	10 - 15 ltr	Separate male/female toilets	Separate male/female toilets			
Main problems with drinking water	None	Separate male/female bathing areas	Separate male/female bathing areas			
FOOD						
Access to food	Yes, off site	Frequency of food distribution		Irregular		
Access to market	Yes	Supplementary feeding for pregnant/la	actant mothers?	No		
Most common source for obtaining food	Cash	Supplementary feeding for children?		No		
PROTECTION						
Security provided on-site	Yes	GBV referral mechanism in place		No		
Main security provider	Self organized	Number of women friendly spaces		0		
Most common type of security incident	None	Number of child friendly spaces		0		
Most common type of GBV incident	None	Most reported problem in receiving su	pport		None	
EDUCATION		LIVELIHOOD				
Location of nearest education facility	Off-site	Number of families with source of inco	ome	7		
% children going to school	<25%	Access to income generating activities	S	Yes		
COMMUNICATION						
Main source for obtaining information	Local leader/Community leader	Main topic of information requested			Distribution	



ALHAJI TAR 2

Site Profile

DTM Nigeria



BO_S236
Collective Settlement/Centre

Spontaneous 16-Aug-14

> BORNO JERE

MASHAMARI

11.857650

13.215430

32	198	Round 18
Households (HH)	Individuals	31 August 2017

DEMOGR/	APHICS					
Age/Sex	<1 year	1-5 years	6-17 years	18-59 years	>60 years	Total
Male	5	16	28	36	3	88
Female	5	20	35	45	5	110
Total	10	36	63	81	8	198

VULNERABLE GROUPS		
Pregnant Women	5	2.5%
Breastfeeding Mothers	15	7.6%
Persons with Physical Disabilities	1	0.5%
Persons with Mental Disabilities	1	0.5%
Single Female Headed Households	2	1.0%
Single Male Headed Households	0	0.0%
Older Persons	8	4.0%
То	tal 32	16.2%

Longitude							
MOBILITY							

Site ID

Site Type Site Classification

Admin 2

Admin 3

Latitude

Site Open Date Admin 1

Place of Origin of Largest IDP Group
BORNO
BORNO
MARTE
NJINE
Place of Origin of 2nd Largest IDP Group
BORNO
MARTE
NJINE
Area of intended return for Largest IDP Group
Place of origin
Barriers to return home for Largest IDP Group
Lack of safety

				۰
CITE	MANIAC	ACEN	CY (SMA)	

Type of SMA	None	Agency Name	NULL
SMA Contact Name	NULL	Phone Number	NULL

SIVIA Contact Name	NULL	Priorie Number		NULL		
SERVICES						
SHELTER						
% families living outside (no shelter)	<25%	Most needed NFIs		E	Blankets/Mats	
% families living in emergency shelter	<25%	% HHs with mosquito nets			<50%	
% families living in makeshift shelter	<75%	% HHs with access to safe cooking fa	cilities		None	
% families living indoors (solid walls)	None	% HHs with access to electricity			None	
HEALTH						
Location of health facilities/services	Off-site (<3 km)	Access to health facility/services	Yes			
Health facilities/services provider	Government	Most prevalent health problems	Malaria			
WASH						
Location of site's main water source	Off-site (>10 mn)	Total number functioning toilets		5		
Liters of water per person per day	10 - 15 ltr	Separate male/female toilets		No		
Main problems with drinking water	None	Separate male/female bathing areas		No		
FOOD						
Access to food	Yes, off site	Frequency of food distribution		Irregular		
Access to market	Yes	Supplementary feeding for pregnant/la	actant mothers?	No		
Most common source for obtaining food	Cash	Supplementary feeding for children?	Supplementary feeding for children?			
PROTECTION						
Security provided on-site	Yes	GBV referral mechanism in place		No		
Main security provider	Self organized	Number of women friendly spaces		0		
Most common type of security incident	None	Number of child friendly spaces		0		
Most common type of GBV incident	None	Most reported problem in receiving su	Most reported problem in receiving support		None	
EDUCATION		LIVELIHOOD				
Location of nearest education facility	Off-site	Number of families with source of inco	ome	7		
% children going to school	<25%	Access to income generating activities	s	Yes		
COMMUNICATION						
Main source for obtaining information	Local leader/Community leader	Main topic of information requested			Distribution	

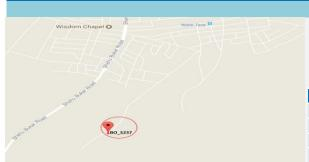




ANGUWAN BABA ALI

Site Profile

DTM



BO_S237 Camp

Spontaneous

11-Apr-17

BORNO

JERE BALE GALTIMARI

11.779190

13.140500

10	60	Round 18
Households (HH)	Individuals	31 August 2017

DEMOGRAPHICS						
Age/Sex	<1 year	1-5 years	6-17 years	18-59 years	>60 years	Total
Male	2	5	6	8	1	22
Female	4	8	11	12	3	38
Total	6	13	17	20	4	60

VULNERABLE GROUPS		
Pregnant Women	4	6.7%
Breastfeeding Mothers	6	10.0%
Persons with Physical Disabilities	0	0.0%
Persons with Mental Disabilities	0	0.0%
Single Female Headed Households	9	15.0%
Single Male Headed Households	0	0.0%
Older Persons	4	6.7%
To	tal 23	38.3%

Longitude		
MORIL ITY		

Site ID

Site Type Site Classification

Admin 1

Admin 2

Admin 3 Latitude

Site Open Date

Place of Origin of Largest IDP Group
Place of Origin of 2nd Largest IDP Group
Area of intended return for Largest IDP Group
Barriers to return home for Largest IDP Group

BORNO	GWOZA	ASHIGASHIYA
BORNO	KONDUGA	DAWA EAST / MALARI / KANGAMARI
Place of origin		
Lack of safety		

				۰
CITE	MANIAC	ACEN	CY (SMA)	

Type of SMA	INGO	Agency Name	N/A
SMA Contact Name	N/A	Phone Number	NULL

SERVICES						
SHELTER						
% families living outside (no shelter)	None	Most needed NFIs		В	Blankets/Mats	
% families living in emergency shelter	>75%	% HHs with mosquito nets			<25%	
% families living in makeshift shelter	None	% HHs with access to safe cooking fa	cilities		<25%	
% families living indoors (solid walls)	None	% HHs with access to electricity		None		
HEALTH						
Location of health facilities/services	Off-site (<3 km)	Access to health facility/services	Yes			
Health facilities/services provider	INGO	Most prevalent health problems	Malnutrition			
WASH						
Location of site's main water source	Off-site (<10 mn)	Total number functioning toilets	Total number functioning toilets			
Liters of water per person per day	5 - 10 ltr	Separate male/female toilets		No		
Main problems with drinking water	None	Separate male/female bathing areas	Separate male/female bathing areas			
FOOD						
Access to food	Yes, on site	Frequency of food distribution		Irregular		
Access to market	Yes	Supplementary feeding for pregnant/la	actant mothers?	Yes		
Most common source for obtaining food	Cash	Supplementary feeding for children?	Supplementary feeding for children?			
PROTECTION						
Security provided on-site	Yes	GBV referral mechanism in place		No		
Main security provider	Military	Number of women friendly spaces		0		
Most common type of security incident	None	Number of child friendly spaces		0		
Most common type of GBV incident	None	Most reported problem in receiving su	ipport		None	
EDUCATION		LIVELIHOOD				
Location of nearest education facility	Off-site	Number of families with source of inco	Number of families with source of income			
% children going to school	None	Access to income generating activities	Access to income generating activities			
COMMUNICATION						
Main source for obtaining information	Friends, neighbors and family	Main topic of information requested			Distribution	





BO_S238 Camp

Spontaneous

10-Jan-16 BORNO

JERE

DUSUMAN

11.866050

13.250290

MUNA MALLAM KORI

Site Profile

Not enough assistance for all entitled

DTM Nigeria



 45
 270
 Round 18

 Households (HH)
 Individuals
 31 August 2017

DEMOGRAPHICS						
Age/Sex	<1 year	1-5 years	6-17 years	18-59 years	>60 years	Total
Male	3	23	40	52	4	122
Female	3	27	49	63	6	148
Total	6	50	89	115	10	270

VULNERABLE GROUPS		
Pregnant Women	7	2.6%
Breastfeeding Mothers	15	5.6%
Persons with Physical Disabilities	3	1.1%
Persons with Mental Disabilities	2	0.7%
Single Female Headed Households	7	2.6%
Single Male Headed Households	1	0.4%
Older Persons	10	3.7%
Tota	l 45	16.7%

Longitude MOBILITY

Site ID

Site Type Site Classification

Admin 1

Admin 2

Admin 3 Latitude

Site Open Date

Place of Origin of Largest IDP Group
Place of Origin of 2nd Largest IDP Group
Area of intended return for Largest IDP Group
Barriers to return home for Largest IDP Group

BORNO DIKWA MULIYE / JEMURI
BORNO MAFA LOSKURI
Place of origin

SITE MANAGEMENT AGENCY (SMA)

 Type of SMA
 None
 Agency Name
 NULL

 SMA Contact Name
 NULL
 Phone Number
 NULL

SERVICES
SHELTER

% families living outside (no shelter)	None	Most needed NFIs	Blankets/Mats
% families living in emergency shelter	<25%	% HHs with mosquito nets	<25%
% families living in makeshift shelter	<75%	% HHs with access to safe cooking facilities	<25%
% families living indoors (solid walls)	<25%	% HHs with access to electricity	None

HEALTH

Location of health facilities/services Off-site (<3 km) Access to health facility/services Yes

Health facilities/services provider NGO Most prevalent health problems Malaria

Lack of safety

WASH

 Location of site's main water source
 Off-site (<10 mn)</td>
 Total number functioning toilets
 34

 Liters of water per person per day
 10 - 15 ltr
 Separate male/female toilets
 Yes

 Main problems with drinking water
 None
 Separate male/female bathing areas
 Yes

FOOD

Access to food Yes, on site Frequency of food distribution Once a month

Access to market Yes Supplementary feeding for pregnant/lactant mothers? No

Most common source for obtaining food Distribution Supplementary feeding for children? No

PROTECTION

 Security provided on-site
 Yes
 GBV referral mechanism in place
 No

 Main security provider
 Self organized
 Number of women friendly spaces
 0

 Most common type of security incident
 None
 Number of child friendly spaces
 0

EDUCATION LIVELIHOOD

None

Location of nearest education facility Off-site Number of families with source of income 30 % children going to school <50% Access to income generating activities Yes

COMMUNICATION

Most common type of GBV incident

Main source for obtaining information Friends, neighbors and family Main topic of information requested Situation in areas of origin

Most reported problem in receiving support





WEGE ARRIVAL CENTRE

Site Profile





Site ID	BO_S239
Site Type	Camp
Site Classification	Spontaneous
Site Open Date	27-May-17
Admin 1	BORNO
Admin 2	GWOZA
Admin 3	PULKA/BOKKO
Latitude	11.231770
Longitude	13.776280

497 2502 Round 18 Households (HH) Individuals 31 August 2017

DEMOGRAPHICS						
Age/Sex	<1 year	1-5 years	6-17 years	18-59 years	>60 years	Total
Male	62	185	421	322	42	1,032
Female	87	240	654	428	61	1,470
Total	149	425	1,075	750	103	2,502
VULNERA	BLE GROUPS					
Pregnant W	/omen			40	1.6%	
Breastfeedi	ing Mothers			160	6.4%	

VULNERABLE GROUPS			
Pregnant Women		40	1.6%
Breastfeeding Mothers		160	6.4%
Persons with Physical Disabilities		0	0.0%
Persons with Mental Disabilities		0	0.0%
Single Female Headed Households		35	1.4%
Single Male Headed Households		7	0.3%
Older Persons		103	4.1%
	Total	345	13.8%

MOBILITY

Place of Origin of Largest IDP Group
Place of Origin of 2nd Largest IDP Group
Area of intended return for Largest IDP Group
Barriers to return home for Largest IDP Group

BORNO GWOZA PULKA/BOKKO
BORNO GWOZA PULKA/BOKKO
Place of origin

Lack of safety

	AGENCY	

Type of SMA	None	Agency Name	NULL
SMA Contact Name	NULL	Phone Number	NULL

J	_	к	٧	ц	٠	ᆮ	J

% families living outside (no shelter)	None	Most needed NFIs	Blankets/Mats
% families living in emergency shelter	>75%	% HHs with mosquito nets	<50%
% families living in makeshift shelter	None	% HHs with access to safe cooking facilities	<25%
% families living indoors (solid walls)	None	% HHs with access to electricity	None

HEALTH

Location of health facilities/services	On-site (<3 km)	Access to health facility/services	Yes
Health facilities/services provider	NGO	Most prevalent health problems	Malaria

Off-site

<25%

WASH

Location of site's main water source	On-site (<10 mn)	Total number functioning toilets	0
Liters of water per person per day	10 - 15 ltr	Separate male/female toilets	No
Main problems with drinking water	None	Separate male/female bathing areas	No

FOOD

Access to food	Yes, on site	Frequency of food distribution	Once a month
Access to market	Yes	Supplementary feeding for pregnant/lactant mothers?	Yes
Most common source for obtaining food	Diatribution	Supplementary feeding for children?	Ves

PROTECTION

EDUCATION		LIVELIHOOD			
Most common type of GBV incident	Domestic violence	Most reported problem in receiving support		None	
Most common type of security incident	None	Number of child friendly spaces	0		
Main security provider	Self organized	Number of women friendly spaces	0		
Security provided on-site	Yes	GBV referral mechanism in place	No		

Number of families with source of income

Access to income generating activities

0

Yes

COMMUNICATION

% children going to school

Main source for obtaining information	Local leader/Community leader	Main topic of information requested	Safety and Security





DAMARA ARRIVAL CENTRE

Site Profile

DTM



Site ID	BO_S240
Site Type	Collective Settlement/Centre
Site Classification	Spontaneous
Site Open Date	18-May-16
Admin 1	BORNO
Admin 2	GWOZA
Admin 3	PULKA/BOKKO
Latitude	11.220470
Longitude	13.787470

170800Round 18Households (HH)Individuals31 August 2017

DEMOGRAPHICS						
Age/Sex	<1 year	1-5 years	6-17 years	18-59 years	>60 years	Total
Male	15	84	123	89	13	324
Female	24	116	221	94	21	476
Total	39	200	344	183	34	800
VULNERABLE GROUPS						

VULNERABLE GROUPS		
Pregnant Women	21	2.6%
Breastfeeding Mothers	50	6.3%
Persons with Physical Disabilities	0	0.0%
Persons with Mental Disabilities	0	0.0%
Single Female Headed Households	20	2.5%
Single Male Headed Households	7	0.9%
Older Persons	34	4.3%
То	tal 132	16.5%

М			

Place of Origin of Largest IDP Group
Place of Origin of 2nd Largest IDP Group
Area of intended return for Largest IDP Group
Barriers to return home for Largest IDP Group

BORNO GWOZA PULKA/BOKKO
BORNO GWOZA PULKA/BOKKO
Place of origin

Lack of safety

	AGENCY	

Type of SMA	None	Agency Name	NULL
SMA Contact Name	NI II I	Phone Number	NHILI

_	-	-	v		_	_
5	ᆮ	ĸ	V١	C	ᆮ	3

% families living indoors (solid walls)	None	% HHs with access to electricity	None
% families living in makeshift shelter	None	% HHs with access to safe cooking facilities	<25%
% families living in emergency shelter	>75%	% HHs with mosquito nets	<25%
% families living outside (no shelter)	<25%	Most needed NFIs	Blankets/Mats

HEALTH

Location of health facilities/services	Off-site (<3 km)	Access to health facility/services	Yes
Health facilities/services provider	INGO	Most prevalent health problems	Malaria

Off-site

None

WASH

Location of site's main water source	Off-site (<10 mn)	Total number functioning toilets	20
Liters of water per person per day	10 - 15 ltr	Separate male/female toilets	No
Main problems with drinking water	None	Separate male/female bathing areas	No

FOOD

Access to food	Yes, on site	Frequency of food distribution	Once a month
Access to market	Yes	Supplementary feeding for pregnant/lactant mothers?	Yes
Most common source for obtaining food	Diatribution	Supplementary feeding for children?	Ves

PROTECTION

EDUCATION		LIVELIHOOD			
Most common type of GBV incident	Domestic violence	Most reported problem in receiving support		None	
Most common type of security incident	None	Number of child friendly spaces	0		
Main security provider	Self organized	Number of women friendly spaces	0		
Security provided on-site	Yes	GBV referral mechanism in place	No		

Number of families with source of income

Access to income generating activities

0

Yes

COMMUNICATION

% children going to school

Main source for obtaining information	Local leader/Community leader	Main topic of information requested	Safety and Security





KOORI CAMP

Site Profile

Distribution





Site ID	BO_S241
Site Type	Camp
Site Classification	Spontaneous
Site Open Date	NULL
Admin 1	BORNO
Admin 2	MAIDUGURI M. C.
Admin 3	MAISANDARI
Latitude	11.799780
Longitude	13.114010

90 543 Round 18
Households (HH) Individuals 31 August 2017

DEMOGRAPHICS						
Age/Sex	<1 year	1-5 years	6-17 years	18-59 years	>60 years	Total
Male	30	52	60	79	10	231
Female	40	76	82	103	11	312
Total	70	128	142	182	21	543

VULNERABLE GROUPS		
Pregnant Women	14	2.6%
Breastfeeding Mothers	80	14.7%
Persons with Physical Disabilities	6	1.1%
Persons with Mental Disabilities	1	0.2%
Single Female Headed Households	33	6.1%
Single Male Headed Households	2	0.4%
Older Persons	21	3.9%
Tota	l 157	28.9%

M			

COMMUNICATION

Main source for obtaining information

Place of Origin of Largest IDP Group
Place of Origin of 2nd Largest IDP Group
Area of intended return for Largest IDP Group
Barriers to return home for Largest IDP Group

BORNO DAMBOA DAMBOA

BORNO KONDUGA DAWA EAST / MALARI / KANGAMARI

Place of origin

Lack of safety

SITE MA	NAGEME	NT AGEN	CY	(SMA)	ı

Type of SMA None Agency Name NULL
SMA Contact Name NULL Phone Number NULL

on toomast name		
SERVICES		
SHELTER		
% families living outside (no shelter)	None	Most needed NFIs Blankets/Mats
% families living in emergency shelter	>75%	% HHs with mosquito nets
% families living in makeshift shelter	<25%	% HHs with access to safe cooking facilities >75%
% families living indoors (solid walls)	None	% HHs with access to electricity None
HEALTH		
Location of health facilities/services	Off-site (<3 km)	Access to health facility/services Yes
Health facilities/services provider	INGO	Most prevalent health problems Malaria
WASH		
Location of site's main water source	Off-site (<10 mn)	Total number functioning toilets 13
Liters of water per person per day	>15 ltr	Separate male/female toilets No
Main problems with drinking water	None	Separate male/female bathing areas No
FOOD		
Access to food	Yes, on site	Frequency of food distribution Once a month
Access to market	Yes	Supplementary feeding for pregnant/lactant mothers? Yes
Most common source for obtaining food	Distribution	Supplementary feeding for children? Yes
PROTECTION		
Security provided on-site	Yes	GBV referral mechanism in place
Main security provider	Self organized	Number of women friendly spaces 0
Most common type of security incident	None	Number of child friendly spaces 0
Most common type of GBV incident	None	Most reported problem in receiving support None
EDUCATION		LIVELIHOOD
Location of nearest education facility	Off-site	Number of families with source of income 50
% children going to school	>75%	Access to income generating activities Yes

Main topic of information requested

Friends, neighbors and family



CAMPO CAMP

Site Profile





Site ID	BO_S242
Site Type	Camp
Site Classification	Spontaneous
Site Open Date	NULL
Admin 1	BORNO
Admin 2	JERE
Admin 3	BALE GALTIMARI
Latitude	11.785050
Longitude	13.149082

35 189 Round 18 Individuals 31 August 2017 Households (HH)

DEMOGRAPHICS						
Age/Sex	<1 year	1-5 years	6-17 years	18-59 years	>60 years	Total
Male	7	22	26	30	3	88
Female	8	23	29	37	4	101
Total	15	45	55	67	7	189

NULL

MULGWAI / KOPCHI

VULNERABLE GROUPS		
Pregnant Women	16	8.5%
Breastfeeding Mothers	21	11.1%
Persons with Physical Disabilities	0	0.0%
Persons with Mental Disabilities	0	0.0%
Single Female Headed Households	11	5.8%
Single Male Headed Households	7	3.7%
Older Persons	7	3.7%
Tota	d 62	32.8%

M			

BORNO KONDUGA Place of Origin of Largest IDP Group BORNO DAMBOA Place of Origin of 2nd Largest IDP Group Place of origin Area of intended return for Largest IDP Group House damaged/destroyed Barriers to return home for Largest IDP Group

					_
CITE I	MANIAC	EMENT	ACENI	CV/CM/	A 1

Type of SMA	None	Agency Name	NULL
SMA Contact Name	NULL	Phone Number	NULL

SMA Contact Name	NULL	Phone Number	Phone Number		NULL	
SERVICES						
SHELTER						
% families living outside (no shelter)	None	Most needed NFIs		Blankets/Mats		
% families living in emergency shelter	<75%	% HHs with mosquito nets			<25%	
% families living in makeshift shelter	<25%	% HHs with access to safe cooking fa	cilities		<25%	
% families living indoors (solid walls)	<25%	% HHs with access to electricity			None	
HEALTH						
Location of health facilities/services	On-site (<3 km)	Access to health facility/services	Yes			
Health facilities/services provider	NGO	Most prevalent health problems	Diarrhea			
WASH						
Location of site's main water source	On-site (<10 mn)	Total number functioning toilets		0		
Liters of water per person per day	10 - 15 ltr	Separate male/female toilets	Separate male/female toilets			
Main problems with drinking water	None	Separate male/female bathing areas		No		
FOOD						
Access to food	Yes, off site	Frequency of food distribution		Irregular		
Access to market	No	Supplementary feeding for pregnant/la	actant mothers?	Yes		
Most common source for obtaining food	Cash	Supplementary feeding for children?		Yes		
PROTECTION						
Security provided on-site	Yes	GBV referral mechanism in place		No		
Main security provider	Military	Number of women friendly spaces		0		
Most common type of security incident	None	Number of child friendly spaces		0		
Most common type of GBV incident	None	Most reported problem in receiving su	Most reported problem in receiving support		None	
EDUCATION		LIVELIHOOD				
Location of nearest education facility	On-site	Number of families with source of inco	Number of families with source of income			
% children going to school	<50%	Access to income generating activities	Access to income generating activities			
COMMUNICATION						
Main source for obtaining information	Friends, neighbors and family	Main topic of information requested	Main topic of information requested Distribution			





ARABIC VILLAGE CAMP

Site Profile





Site ID	BO_S243
Site Type	Camp
Site Classification	Planned
Site Open Date	NULL
Admin 1	BORNO
Admin 2	NGALA
Admin 3	NGALA WARD
Latitude	12.347100
Longitude	14.193720

957 4159 Round 18
Households (HH) Individuals 31 August 2017

DEMOGRAPHICS						
Age/Sex	<1 year	1-5 years	6-17 years	18-59 years	>60 years	Total
Male	74	427	597	683	89	1,870
Female	92	522	731	836	108	2,289
Total	166	949	1,328	1,519	197	4,159

VULNERABLE GROUPS		
Pregnant Women	47	1.1%
Breastfeeding Mothers	215	5.2%
Persons with Physical Disabilities	0	0.0%
Persons with Mental Disabilities	0	0.0%
Single Female Headed Households	98	2.4%
Single Male Headed Households	0	0.0%
Older Persons	197	4.7%
Tota	J 557	13.4%

		IT۱	

Place of Origin of Largest IDP Group
Place of Origin of 2nd Largest IDP Group
Area of intended return for Largest IDP Group
Barriers to return home for Largest IDP Group

BORNO NGALA OLD GAMBORU A

NULL NULL NULL

Place of origin

Lack of safety

		CY (SMA)

Type of SMA	Government	Agency Name	SEMA
SMA Contact Name	SEMA	Phone Number	NULL

SERVICES
SHELTER
0/ 4::: !:.::

% families living outside (no shelter)	None	Most needed NFIs	Blankets/Mats
% families living in emergency shelter	>75%	% HHs with mosquito nets	<25%
% families living in makeshift shelter	None	% HHs with access to safe cooking facilities	<25%
% families living indoors (solid walls)	None	% HHs with access to electricity	None

HEALTH

Location of health facilities/services	Off-site (<3 km)	Access to health facility/services	Yes
Health facilities/services provider	INGO	Most prevalent health problems	Malaria

Off-site

<25%

WASH

Location of site's main water source	Off-site (<10 mn)	Total number functioning toilets	0
Liters of water per person per day	10 - 15 ltr	Separate male/female toilets	No
Main problems with drinking water	None	Separate male/female bathing areas	Yes

FOOD

Access to food	Yes, off site	Frequency of food distribution	Once a month
Access to market	No	Supplementary feeding for pregnant/lactant mothers?	Yes
Most common source for obtaining food	Dietribution	Supplementary feeding for children?	Voc

PROTECTION

EDUCATION		LIVELIHOOD	
Most common type of GBV incident	None	Most reported problem in receiving support	None
Most common type of security incident	None	Number of child friendly spaces	0
Main security provider	Military	Number of women friendly spaces	0
Security provided on-site	Yes	GBV referral mechanism in place	No

Number of families with source of income

Access to income generating activities

0

Yes

% children going to school COMMUNICATION

Main source for obtaining information	Local leader/Community leader	Main topic of information requested	Distribution