# DISPLACEMENT TRACKING MATRIX EMERGENCY TRACKING

FACTSHEET 4# - MOSUL OPERATIONS FROM 17 OCTOBER TO 24 NOVEMBER

crisis-based tool that aims at tracking sudden displacement situation for the indicated date. The displacement or return movements triggered data and information reported on this page are by specific crises. The ET figures reported on related solely to the displacement caused by the this portal are not cumulative of the all persons Mosul operations which started on 17 October affected by the Mosul crisis thus far, rather the 2016.

Salah al-Din

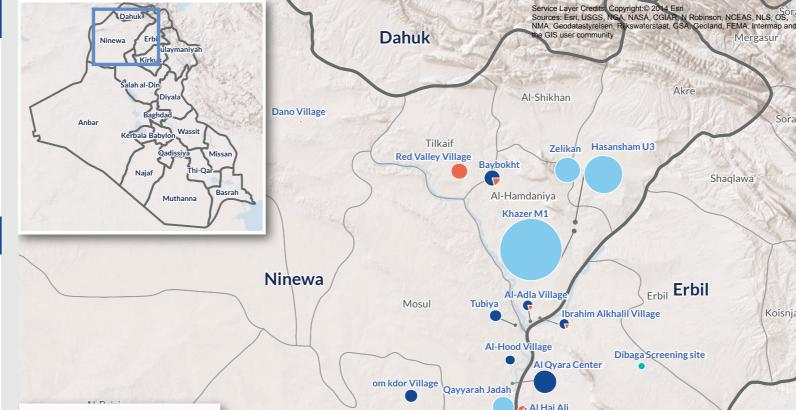
The Emergency Tracking (ET) system is a ET update provides only a snapshot of the current

Shaqlawa

Kirkuk

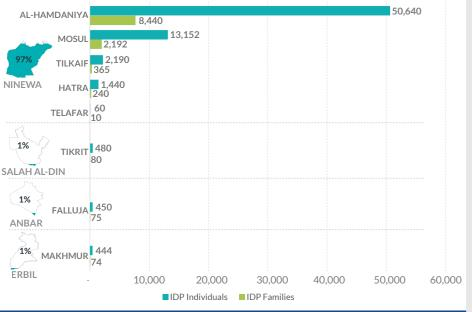


#### **CUMULATIVE FIGURES CUMULATIVE CURRENTLY STILL RETURNED** 17.10 TO 24.11 DISPLACED 11.494 1,186 **IDP FAMILIES** IDP FAMILIES IDP FAMILIES 68,964 7.116 IDP INDIVIDUALS **IDP INDIVIDUALS IDP INDIVIDUALS**

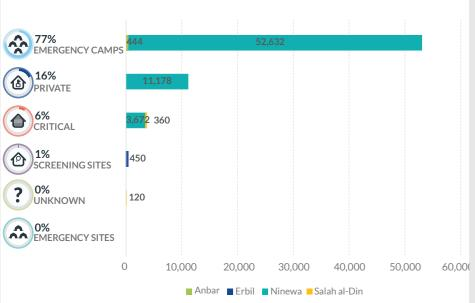


- Military operations started on 17 October. Displacement movements have been recorded since 18 October
- Between 17 and 24 November 2,344 new IDP families (14,064 individuals) have been
- During the same period, return movements have been recorded as well, with 636 IDP families (3,816) returning from Qayara subdistrict (particularly from Qayara Jadah camp, towards Al-Shura and Hamam al-Aleel subdistricts. The total number of returnee families is now 1,186 (7,116 individuals).
- Taking into account both new displacement and return movements, on 24 November 11,494 IDP families (68,694 individuals) are still displaced, that is, 17% more (10,248 individuals) than on 17 November.
- As of 24 November, the governorate hosting the largest number of IDPs displaced as a result of Mosul operations is Ninewa, with 98% or 67,482 individuals.
- The district that recorded the highest increase in IDP population last week is Hamdaniya, with an increase of 29% (11,460 individuals) because of new arrivals to the camps in the area, particularly Khazer M1 camp.
- Approximately 77% of the currently displaced IDPs (53,106 individuals) are hosted in camps, with a high concentration in Ninewa, particularly in Hamdaniya district.
- Between 17 and 24 November, the population in camps grew by 17% (7,776 individuals). All new arrivals (14,064 individuals) have been hosted in camps; however, a large number of individuals hosted in Qayara Jadah camp returned to their locations of origin.

## NUMBER OF IDPS BY MAIN DISTRICT OF DISPLACEMENT



## NUMBER OF IDPS BY SHELTER CATEGORY



### **DISPLACEMENT TIMELINE FROM 17 OCTOBER: DTM ET DAILY UPDATES**

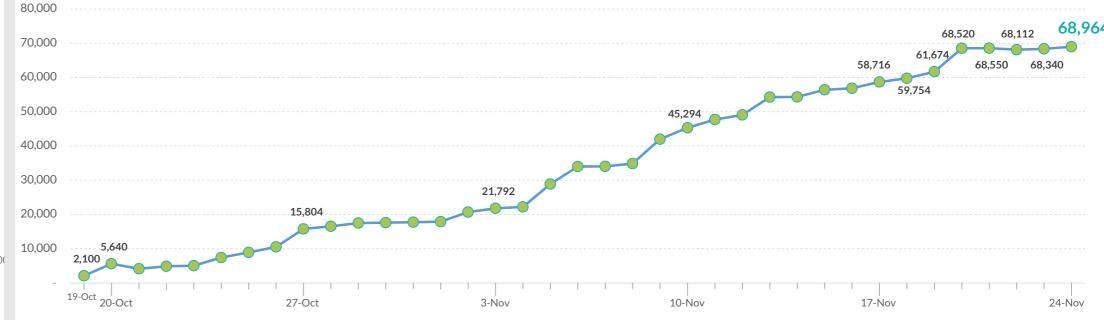
Hatra

IDP locations by shelter category

Critical shelter arrangements

Private settings

Reception center



Makhmur