



Displacement Tracking Matrix (DTM)

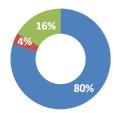
Round 2—February 2016

Cameroon

Displacement Overview



213,512 Individuals **39,902** Households

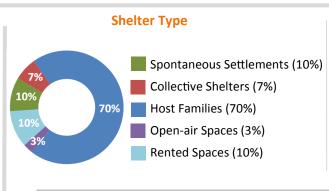


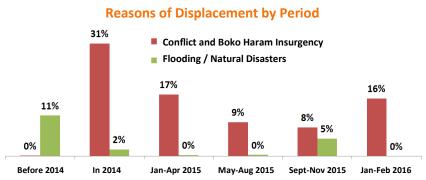
169,970 IDPs (80%)

8,108 Unregistered Refugees (4%)

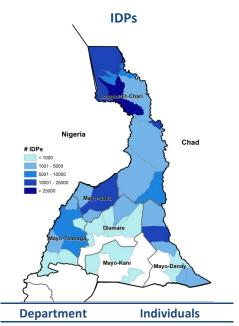
35,434 Returnees (16%)

Demographics 50% Female 50% Male 63% Minors 8.35 Average Household Size Age/Gender Distribution Male Age Female (in % of total by sex) 7% 60+ 7% 28% 18-59 31% 30% 6-17 31%

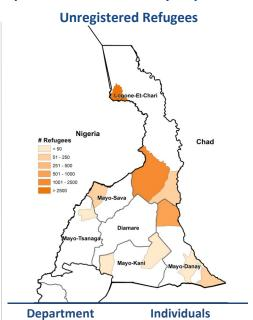




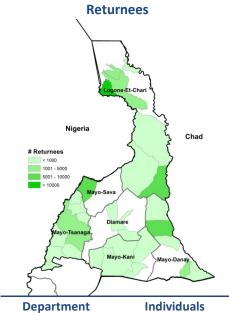
Population Distribution by Department



Department	Individuals
Logone-Et-Chari	102,917
Mayo-Tsanaga	22,426
Mayo-Sava	21,672
Mayo-Danay	19,057
Diamaré	3,655
Mayo-Kani	243
Grand Total	169,970



Department	Individuals	
Logone-Et-Chari	7,030	
Mayo-Danay	844	
Mayo-Sava	172	
Mayo-Tsanaga	50	
Mayo-Kani	12	
Diamaré	-	
Grand Total	8,108	



Department	Individuals	
Logone-Et-Chari	23,436	
Mayo-Danay	8,450	
Mayo-Sava	-	
Mayo-Tsanaga	3,234	
Diamaré	144	
Mayo-Kani	170	
Grand Total	35,434	