





# **BURUNDI**

**Publication: September 2019** 

July 2019



Photo: Visit to an IDP family. Kirundo Province , Bugabira commune  $\ensuremath{\mathbb{O}}$  IOM August 2019.





Schweizerische Eidgenossenschaft Confédération suisse Confederazione Svizzera Conferderaziun svizra

Swiss Agency for Development and Cooperation SDC







24,466

Displaced Households



of displaced households do not have functional latrines

including

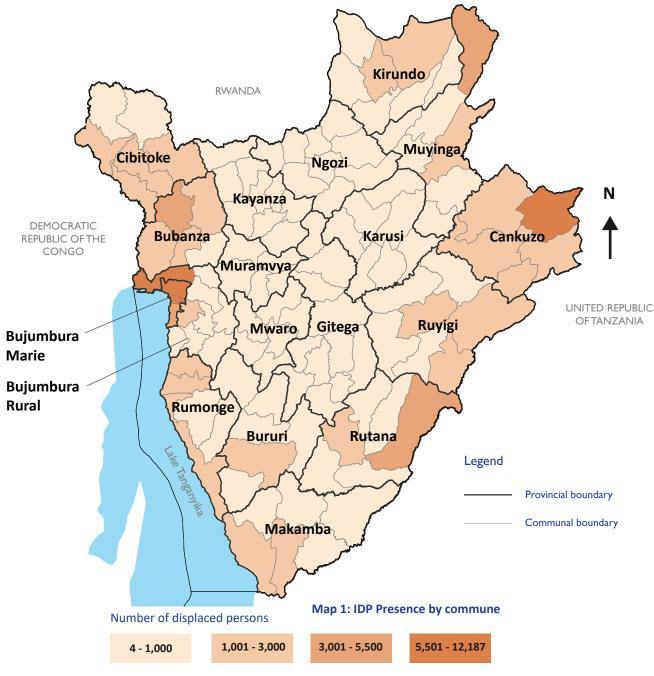
77% displaced due to natural disasters 23% displaced as a result of other reasons



30% of displaced children do not attend school



of displaced households live in host families

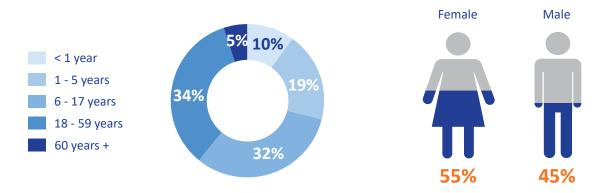


This map is for illustration purposes only. Names and boundaries on this map do not imply the official endorsement or acceptance by IOM Source: IOM, IGEBU

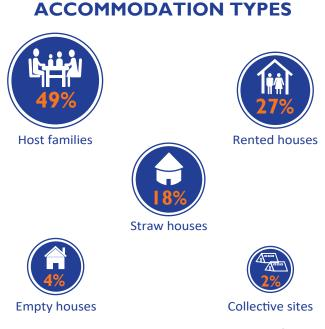
© IOM Burundi - Reference Map (August 2019)



#### **DEMOGRAPHIC OF THE IDP POPULATION**

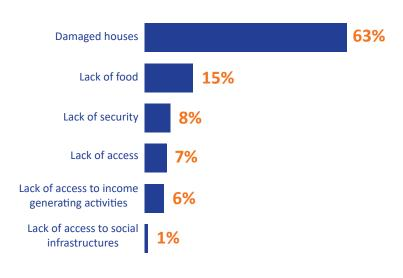


**Graph 1: Demographics of the IDP population** 



**Graph 2: Accommodation types by percentage of IDPs** 

## **REASONS PREVENTING RETURN**



Graph 3: Percentage of displaced households by reason preventing return of IDPs

#### **VULNERABILITIES**



of displaced households are headed by women









of displaced persons are elderly living alone



1%

of displaced minors are unaccompanied



1%

of displaced persons live with disabilities

Graph 4: Percentage distribution of types of vulnerabilities reported by IDPs



## **HUMANITARIAN HIGHLIGHTS**

Province	EDUCATION  % of displaced children not attending school	WASH  % of households with functional latrines	NUTRITION  % of households having one meal per day	HEALTH  % of households lacking means to pay for healthcare	LIVELIHOOD  % of households not having income generating activities	SHELTER & NFI  % of households reporting small hosting capacity as an issue with shelter
Bubanza	39%	46%	61%	96%	69%	48%
Bujumbura Mairie	20%	27%	50%	73%	23%	43%
Bujumbura Rural	21%	65%	16%	80%	48%	58%
Bururi	10%	52%	56%	100%	62%	33%
Cankuzo	34%	80%	43%	100%	16%	36%
Cibitoke	30%	60%	70%	98%	72%	40%
Gitega	36%	75%	4%	82%	76%	29%
Karusi	43%	65%	32%	100%	40%	20%
Kayanza	27%	61%	50%	93%	69%	52%
Kirundo	<b>75</b> %	31%	99%	100%	16%	87%
Makamba	17%	67%	20%	95%	43%	53%
Muramvya	25%	80%	10%	80%	43%	24%
Muyinga	51%	87%	72%	94%	46%	63%
Mwaro	16%	79%	0%	83%	52%	22%
Ngozi	41%	37%	83%	97%	81%	48%
Rumonge	19%	80%	79%	93%	70%	37%
Rutana	19%	70%	19%	92%	62%	35%
Ruyigi	18%	43%	30%	97%	63%	16%

# UN MIGRATION

Kirundo

### **IDP PROFILES**



Photo: A family of vulnerable IDPs Bujumbura Mairie province, Ntahangwa commune © IOM August 2019

#### J. SIBOMANA

Displaced since: April 2018

Age: 30 years old

Displacement reason:



## **Displacement conditions:**

The family of Mr. SIBOMANA lives in a small house built in a piece of property acquired on credit. They find it hard to eat and the children suffer from malnutrition.

Reason for no return: Repetitive drought in the province of

origin.

**Urgent needs:** 





Muyinga

## Y. BIGIRIMANA

**Displaced since:** April 2015

Age: 73 years old

**Displacement reason:** 





## **Displacement conditions:**

Ms. BIGIRIMANA lives alone in a straw house that she is borrowing from a host family which also provides her food. Her left arm is broken.

Reason for no return: She has neither the finacial means nor physicalstrength to build a house.

**Urgent needs:** 







#### A. KAPERA

Displaced since: Februay 2019

Age: 47 years old

**Displacement reason:** 



Torrential rains

All seven family members live in vulnerable conditions in one **Displacement conditions:** 

room and the household has no source of income. The head

of the household is paralyzed and can no longer work.

Reason for no return:

**Urgent needs:** 

Lack of means to build a house.

Shelter





Small capital

Non Food Items







Photo: A family of vulnerable IDPs Makamba province, Mabanda commune © IOM August 2019

#### J. NIRAGIRA

Displaced since: September 2016

Age: 41 years old

Displacement reason:





#### **Displacement conditions:**

Ms. NIRAGIRA lives with her six children in a house lent to her by a benefactor. The family has trouble getting food when they are not able to find work.

Reason for no return: Lack of financial means to build a

Shelter

house.

**Urgent needs:** 



Food



School fees

#### P. KANEZA

Displaced since: April 2017

Age: 28 years old

Displacement reason:



Torrential rains

Displacement conditions: Ms. KANEZA lives with her husband and children in a hut near

their host family. This family faces serious weather protection issues during the rainy season. As her husband lives with a physical disability, she works alone to provide for the family.

Lack of financial means to build a house. Reason for no return:



## Z. NDUWIMANA

**Urgent needs:** 

**Displaced since:** August 2018

Age: 38 years old

**Displacement reason:** 



Drought

Shelter

The seven members of this family live in a makeshift home. **Displacement conditions:** 

Sometimes they do not find work and it is difficult to have one meal a day. The children from this family have dropped out of

school due to lack of school materials.

Ms. NDUWIMANA is hoping to take advantage of the economic opportunities Reason for no return:

offered by this region and integrate his family.

**Urgent needs:** 





Non Food Items School materials



Makamba

**Cibitoke** 



#### **DTM METHODOLOGY**

The IOM Displacement Tracking Matrix is a comprehensive system to analyze and disseminate information to better understand the movements and needs of Internally Displaced Persons (IDPs) in Burundi. Volunteers from the Burundian Red Cross (BRC) consult with key informants to identify displacement trends and needs in their communities. Key informants can be community leaders, local government authorities and religious leaders.

Enumerators complete two types of assessments:

The commune level assessement provides information on displacement trends in all communes in Burundi (119 communes). This assessment provides information on displacement periods, provinces of origin and new displacements phenomena.

The colline level assessment provides information regarding humanitarian needs in the top five displacement areas (collines\*) hosting the highest numbers of displaced persons per commune.\*\* This assessment provides information on demographics, vulnerabilities and sectoral needs.

**The household level assessment** provides information regarding humanitarian needs in 2 newly displaced households in surveyed collines.\*\*\*

Data presented in this report were collected from July 8 to 25, 2019.

\*Collines are the smallest administrative entities in Burundi.

\*\* While colline assessments are conducted in the 5 collines hosting the highest numbers of displaced persons in each commune. 13 communes in the provinces of Bujumbura Rural, Gitega, Karusi, Muyinga, Mwaro and Rumonge have 30 collines that do not host IDPs. Assessments from 565 collines are used in the analysis of this report.

\*\*\* 14 communes in the provinces of Bujumbura Rural, Gitega, Karusi, Muyinga, Mwaro and Rumonge have 30 collines that do not host IDPs and 1 colline in the Ngozi province host only 1 displaced household. Assessments from 1,129 households are used in the analysis of this report.

All DTM Burundi reports and information products are available on https://displacement.iom.int/burundi/



