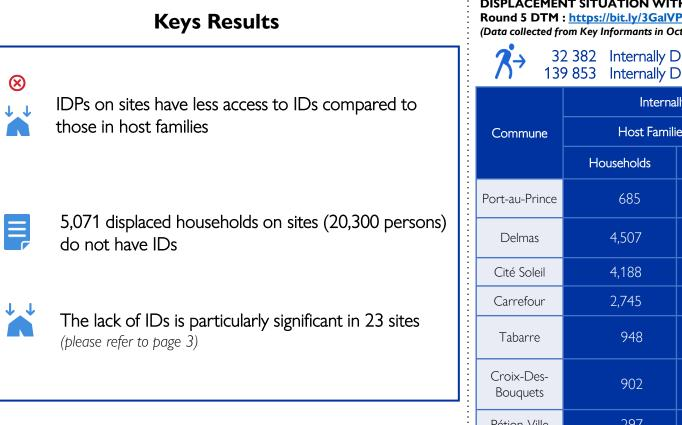




This data analysis on the possession of identity documents results from two complementary approaches:

- 1. Assessment of displacement areas (Key Informant level) : These assessments allow to identify areas (host families and displacement sites) where the possession of identity documents (IDs) is either high or low. This approach informs the prioritization of areas where assistance on IDs' issuance is most needed.
- Household Surveys : These surveys allow to collect granular information on household level. Whereas the first methodology informs prioritization of areas, surveys allow from a 2. representative sample to have the proportion of households possessing or not IDs. This eventually allowing to define the number of potential beneficiaries of assistance of IDs' issuance.



DISPLACEMENT SITUATION WITHIN THE PORT-AU-PRINCE METROPOLITAN AREA Round 5 DTM : https://bit.ly/3GalVPK

(Data collected from Key Informants in October 2023 in more than 350 neighborhoods)

32 382 Internally Displaced Households 139 853 Internally Displaced Persons

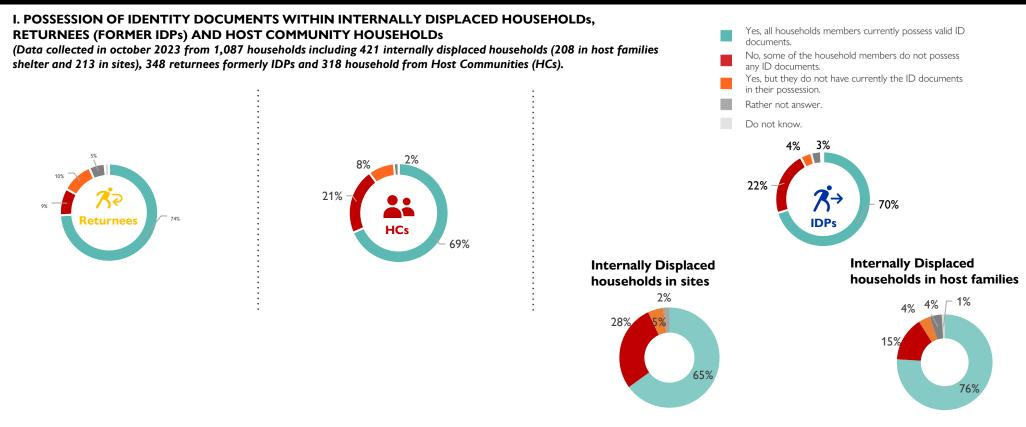
	Internally Displaced Persons					
Commune	Host Families		Sites		Returnees formerly IDPs	
	Households	Persons	Households	Persons	Household s	Persons
Port-au-Prince	685	3,475	11,960	59,809	2,675	17,085
Delmas	4,507	18,550	4,067	13,802	120	750
Cité Soleil	4,188	16,063	1,215	4,137	206	934
Carrefour	2,745	11,708	94	282	0	0
Tabarre	948	3,625	709	2,236	486	1,757
Croix-Des- Bouquets	902	4,396	0	0	510	2,520
Pétion-Ville	297	1,445	65	325	535	2,455
Total	14,272	59,262	18,110	80,591	4,532	25,501





PORT-AU-PRINCE METROPOLITAN AREA





Among Internally Displaced Households interviewed, 22% didn't have IDs. By disaggregating their host locations, results indicate that the availability of IDs is lower in households in sites compared to those living host families : 28% of internally displaced households in sites and 15% in host families do not have identity documents.

Considering that sites in the PAPMA host 18,110 households, these results therefore indicate that **5,071 of them don't have IDs (20,300 persons,** considering that on average, an internally displaced household is composed of 4 persons, according data from these surveys).

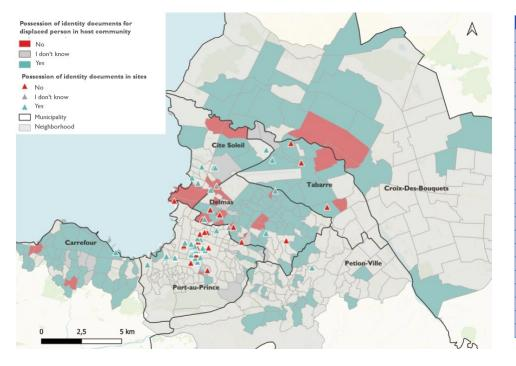






II. List of priority sites

(Data collected from key informants in October 2023 within more than 350 neighborhoods.)



List of sites where a significant proportion of IDPs do not have IDs

Municipality	Neighborhood	Site
Delmas	Delmas 2	Centre Olympic
Delmas	Codada - Delmas 30	Saint Aude
Port-au-Prince	Croix Desprez - Ti-Source	Kay Sorwayar
Delmas	Fragneauville - 75	Nouvelle Eglise de Dieu de la delivrance
Tabarre	Croix-des-Missions	Ecole Mixte Vision Nouvelle
Tabarre	Caradeux	Lycée Jean Marie Vincent
Delmas	Aviation Militaire - Sous Piste	Building 2004
Delmas	Delmas 5	Centre d'accueil de delmas 5
Delmas	Delmas 32	École communautaire de St Michel
Cité Soleil	Wharf Jeremie	Nan Martelly
Tabarre	Croix-des-Missions	Place clercine
Port-au-Prince	Poste Marchand	Centre d'Urgence de la Sante (Lakou Mouzin)
Port-au-Prince	Fort National	Eglise de Dieu Assemblee Chretienne #108
Port-au-Prince	Fort National	Sit sapatann
Port-au-Prince	Bois Verna	École Colebert Lochard
Port-au-Prince	Avenue Christophe	Site Jess Creation
Port-au-Prince	Bas Peu de Chose	Lycée des Jeunes filles
Port-au-Prince	Bas Peu de Chose	Radio Mélodie
Port-au-Prince	Bas Peu de Chose	Ecole National Paraguay
Port-au-Prince	Champ-de-Mars	Rex Theatre
Port-au-Prince	Champ-de-Mars	Site Dei-Vitous
Delmas	Ruelle Jeune	Église international Primitive
Port-au-Prince	Morne-á-Tuf	Site Ecole national Dumerlin

