

BASELINE MOBILITY ASSESSMENT

SUMMARY RESULTS NOVEMBER-DECEMBER 2017 **TAKHAR**



ABOUT DTM

The Displacement Tracking Matrix (DTM) is a system that tracks and monitors displacement and population mobility. It is designed to regularly and systematically capture, process and disseminate information to provide a better understanding of the movements and evolving needs of displaced populations, whether on site or en route. For more information about the DTM, please visit www.displacement.iom.int/afghanistan.

In Afghanistan, DTM employs the Baseline Mobility Assessment tool, designed to track mobility, determine the population sizes and locations of forcibly displaced people, reasons for displacement, places of origin, displacement locations and times of displacement, including basic demographics, as well as vulnerabilities and priority needs. Data is collected at the settlement level, through key informant interviews, focus group discussions, and direct observations.

This provincial report summarises the DTM findings in Takhar. The data has been collected throughout 16 districts and 451 settlements in Takhar. This provincial report is supplementary to its nationwide counterpart, please see: Baseline Mobility Assessment Summary Results (November — December 2017).

DTM enables IOM and its partners to deliver evidencebased, better targeted, mobility-sensitive and sustainable humanitarian assistance, reintegration, community stabilization and development programming.

5 TARGET POPULATIONS

Through the Baseline Mobility Assessments, DTM tracks the locations, population sizes, and cross-sectoral needs of the five core target population categories:

- 1. Returnees from Abroad
- 2. Out-Migrants Internally Displaced Persons (IDPs), subdivided into the following three categories:
- 3. Arrival IDPs
- 4. Returnee IDPs
- Fled IDPs

Data on population sizes for the 5 target population categories is collected by time of displacement, using each of the following time frames: 2012-2015 • 2016 • 2017.

HIGHLIGHTS



6 districts assessed

45 I settlements assessed

in Baharak, Bangi, Chahab, Darqad, Dasht-e-Qala, Eshkamesh, Farkhar, Hazarsumuch, Kalafgan, Khwajabahawuddin, Khwajaghar, Namakab, Rostaq, Talogan, Warsaj and Yangi Qala



key informants interviewed



72,900

returnees from abroad [2012-2017]



IDPs [2012–2017] currently in host communities



159,999

former IDPs [2012–2017] have returned to their homes



87.648

out-migrants fled abroad [2012–2017]



out-migrants fled to Europe (11% of out-migrants)



4.983

returnees and IDPs live in tents or in the open air (3% of total returnees and IDPs)



I in 2

persons in Baharak is an IDP



persons in Khwajaghar is either an IDP or a Returnee



I in 4

persons in Bangi and Darqad is either an IDP or a Returnee



I in 4

persons in Eshkamesh and Bangi has fled their home as an out-migrant









KEY INFORMAN

DTM's field enumerators, District Focal Points (DFPs), collect data at the settlement level, predominantly through focus group discussions with key informants. The average size of focus groups is five key informants per group. In the rare case that DTM's District Focal Points cannot physically reach a community, due to insecurity, conflict, or risk of retaliation by anti-government elements, DFPs meet the focus groups at a safe place outside their communities or conduct the assessments by phone.

Significant highlights regarding the overall composition of Key Informant Focus Groups include the following:



3.095 key informants (KIs) interviewed



district focal points



female key informants (12%)



30 I returnee and IDP key informants (10%)



2,717 male key informants (88%)



712 KIs from host communities (23%)

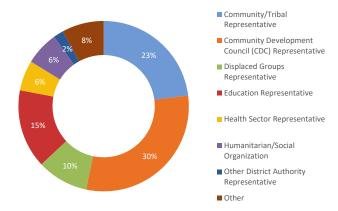


average number of KIs per focus group



997 KIs from local authorities (32%)

Key Informants by Type | Takhar





trends and local needs. Shelter was identified as the highest priority need in this village. Currently, many returnees and IDPs live in damaged houses,

with host families and in insecure rental homes © IOM 2017

☆→ >>> RETURNEES

Returnees are Afghan nationals who have returned to Afghanistan in the assessed location after having spent at least six months abroad. This group includes both documented returnees (Afghans who were registered refugees in host countries and then requested voluntary return with UNHCR and relevant national authorities) and undocumented returnees (Afghans who did not request voluntary return with UNHCR, but rather returned spontaneously from host countries, irrespective of whether or not they were registered refugees with UNHCR and relevant national authorities).

Between the three periods (2012-2015, 2016 & 2017), the number of returnees from abroad to Takhar has been steadily decreasing. The Talogan, Eshkamesh and Khwajaghar districts of Takhar together host 35,074 returnees; 48% of all returnees in Takhar.



72,900 returnees from abroad



21,549 returned from Pakistan (30%)



50,681 undocumented returnees from Pakistan + Iran



46,458 returned from Iran (64%)



17,326 documented returnees from Pakistan + Iran



4,893 returnees from non-neighbouring countries (6%)





☆→ >> IDPs

Arrival IDPs (IDPs) are Afghans who have fled from other settlements in Afghanistan and have arrived and presently reside at the assessed location / host community, as a result of, or in order to avoid, the effects of armed conflict, generalized violence, human rights violations, protection concerns, or natural and human-made disasters.



91,725 IDPs

displaced due to

90%

conflict



72%IDPs relocate within their home province



I 0% displaced by natural disaster



>> OUT-MIGRANTS

Out-Migrants are Afghans who have moved or fled abroad from the assessed location, whatever the cause, reason or duration of expatriation. This category includes refugees, displaced and uprooted people, and economic migrants who have left Afghanistan.



87,648 fled abroad



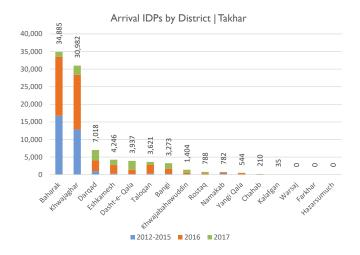
1

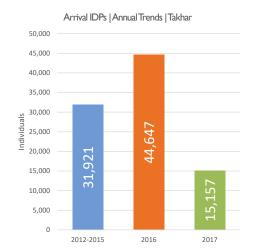
9,948 fled to Europe (11%)

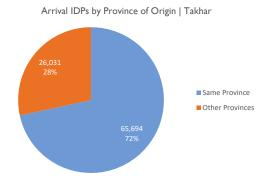


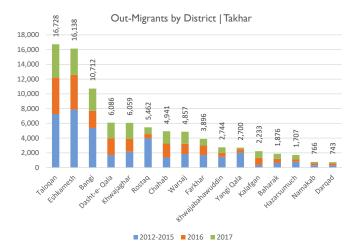
9,175

fled to Pakistan (10%)

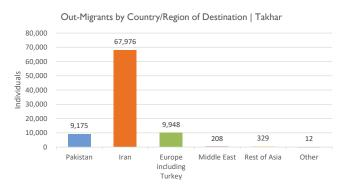












Displaced Individuals in all 5 Target Populations | Summary Overview by District

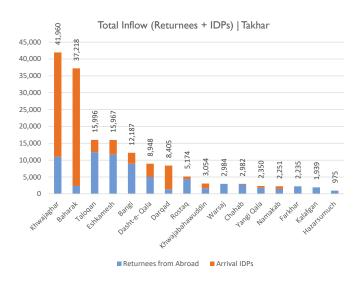
		Total Inflow											
	*Base	(Returnees +	% of		% of	Returnee	% of	Arrival	% of	Fled	% of	Out	% of
District	Population	Arrival IDPs)	Pop.	Returnees	Pop.	IDPs	Pop.	IDPs	Pop.	IDPs	Pop.	Migrants	Pop.
Baharak	29,883	37,218	55%	2,333	3%	573	2%	34,885	52%	959	3%	1,876	6%
Bangi	36,470	12,187	25%	8,914	18%	240	1%	3,273	7%	334	1%	10,712	29%
Chahab	82,044	2,982	4%	2,772	3%	231	0%	210	0%	1,568	2%	4,941	6%
Darqad	27,932	8,405	23%	1,387	4%	39,666	142%	7,018	19%	2,355	8%	743	3%
Dasht-e- Qala	33,176	8,948	21%	5,011	12%	3,432	10%	3,937	9%	504	2%	6,086	18%
Eshkamesh	61,230	15,967	21%	11,721	15%	17,066	28%	4,246	6%	10,221	17%	16,138	26%
Farkhar	48,637	2,235	4%	2,235	4%	0	0%	0	0%	77	0%	3,896	8%
Hazarsumuch	14,270	975	6%	975	6%	0	0%	0	0%	0	0%	1,707	12%
Kalafgan	36,592	1,939	5%	1,904	5%	140	0%	35	0%	2,919	8%	2,233	6%
Khwajabahawuddin	24,150	3,054	11%	1,650	6%	1,503	6%	1,404	5%	600	2%	2,744	11%
Khwajaghar	69,720	41,960	38%	10,978	10%	90,786	130%	30,982	28%	6,799	10%	6,059	9%
Namakab	12,685	2,251	15%	1,469	10%	4,013	32%	782	5%	3,505	28%	766	6%
Rostaq	170,572	5,174	3%	4,386	2%	952	1%	788	0%	0	0%	5,462	3%
Taloqan	235,726	15,996	6%	12,375	5%	723	0%	3,621	1%	475	0%	16,728	7%
Warsaj	39,397	2,984	7%	2,984	7%	0	0%	0	0%	283	1%	4,857	12%
Yangi Qala	46,384	2,350	5%	1,806	4%	674	1%	544	1%	196	0%	2,700	6%
Total	968,868	164,625	15%	72,900	6%	159,999	17%	91,725	8%	30,795	3%	87,648	9%

^{*} Base Population source: OCHA, CSO Population Estimates for 2016 to 2017, 15-AUG-2016

Symbology: > 20% of base population

Total Inflow (Returnees + IDPs) | Summary by District

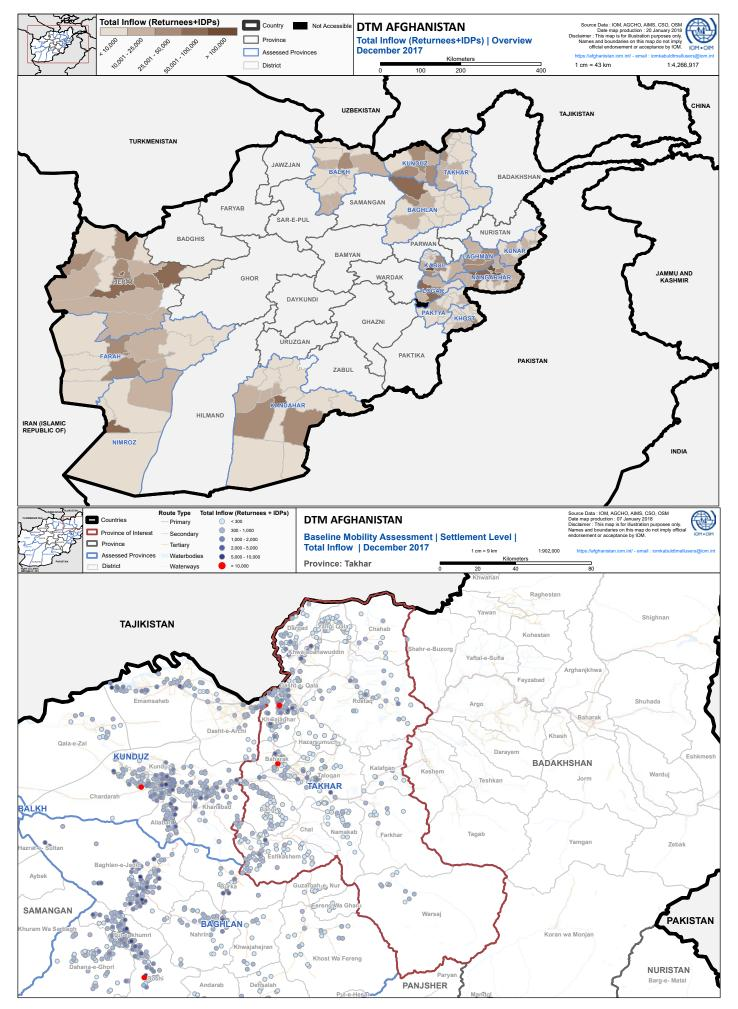
District	Returnees	Arrival IDPs	Total Inflow
Khwajaghar	10,978	30,982	41,960
Baharak	2,333	34,885	37,218
Taloqan	12,375	3,621	15,996
Eshkamesh	11,721	4,246	15,967
Bangi	8,914	3,273	12,187
Dasht-e- Qala	5,011	3,937	8,948
Darqad	1,387	7,018	8,405
Rostaq	4,386	788	5,174
Khwajabahawuddin	1,650	1,404	3,054
Warsaj	2,984	0	2,984
Chahab	2,772	210	2,982
Yangi Qala	1,806	544	2,350
Namakab	1,469	782	2,251
Farkhar	2,235	0	2,235
Kalafgan	1,904	35	1,939
Hazarsumuch	975	0	975
Total	72,900	91,725	164,625



Two settlements of the Takhar province (Marbaz-e-Baharak and Warz Bacha) host 43,385 IDPs and Returnees. This is 60% of the total inflow from the 20 most densely IDP and returnee populated settlements (please see table below) and 26% of the total inflow of all returnees and IDPs in Takhar province. Therefore, just more than a quarter of all IDPs and returnees from the 16 districts and 451 settlements in Takhar are hosted by just two settlements. These communities, due to their high influx of displaced populace, will likely be especially vulnerable to social instability and competition over scarce, already limited resources and job opportunities.

Top 20 settlements hosting the most Returnees + IDPs

Settlement	District	Total Inflow
Markaz-e- Baharak	Baharak	32,332
Warz Bacha	Khwajaghar	11,053
Masjed Juma Khani Hazar Bagh	Khwajaghar	3,030
Lab Koukcha	Khwajaghar	2,675
Post Khor (1)	Taloqan	2,035
Sar Bazar	Eshkamesh	1,968
Now Abad	Dasht-e- Qala	1,939
Kalafghany	Darqad	1,771
Arpali	Darqad	1,614
Taloqan	Taloqan	1,401
Haji Abdul Khalq	Khwajaghar	1,339
Shahr Kohnna Taluqan	Taloqan	1,325
Lala Gozar	Khwajabahawuddin	1,250
Saf Qourugh Taimani	Khwajaghar	1,239
Assli Bad Gozar	Eshkamesh	1,230
Saray Sang	Taloqan	1,191
Qezl Kamar	Khwajaghar	1,126
Jaw Kado Bala	Khwajaghar	1,120
Shahr Kohnna	Dasht-e- Qala	1,060
Hazar Bagh Abdulmutaleb	Khwajaghar	1,060
	Total	71,758



TOP 5 DISTRICTS

Evidence-based prioritization is essential to the delivery of better targeted assistance and basic services. DTM provides partners with lists of priority areas in most need of assistance, based on a variety of sectoral indicators, at Province, District and Settlement levels.

(NOTE: The number of individuals reported below is based on the Total Inflow: IDPs + Returnees)

TOP 5 Districts with the most Returnees and IDPs (Returnees + IDPs)

Rank	District	Individuals
1	Khwajaghar	41,960
2	Baharak	37,218
3	Taloqan	15,996
4	Eshkamesh	15,967
5	Bangi	12,187
	Grand Total	123,328

TOP 5 in need of Shelter (IDPs + Returnees living in Tents or in the Open Air)

Rank	District	Individuals
1	Baharak	3,540
2	Khwajaghar	1,005
3	Darqad	403
4	Yangi Qala	57
5	Dasht-e- Qala	27
	Grand Total	5,032

TOP 5 in need of Water (potable water > 3 km away)

	Grand Total	18,987
	0 1= . 1	40.00=
5	Taloqan	971
4	Chahab	1,309
3	Bangi	1,964
2	Eshkamesh	3,260
1	Khwajaghar	11,483
Rank	District	Individuals

TOP 5 in need of Clinics (nearest clinic > 5 km away)

	Grand Total	37,782
5	Bangi	4,851
4	Dasht-e- Qala	5,194
3	Taloqan	5,754
2	Eshkamesh	10,780
1	Khwajaghar	11,203
Rank	District	Individuals

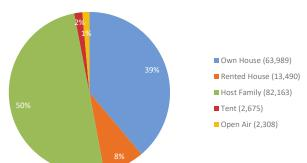
TOP 5 in need of Schools (nearest school > 3 km away)

	Grand Total	16,291
5	Namakab	688
4	Eshkamesh	826
3	Darqad	1,661
2	Taloqan	1,854
1	Khwajaghar	11,262
Rank	District	Individuals

TOP 5 in need of Markets (nearest market > 10 km away)

	Grand Total	34,785
5	Rostaq	3,252
4	Dasht-e- Qala	3,293
3	Taloqan	4,260
2	Eshkamesh	8,200
1	Khwajaghar	15,780
Rank	District	Individuals

Total Inflow (Returnees+IDPs) | Shelter | Takhar



STORIES FROM THE DISPLACED

MOHAMMAD AFSHAR: FROM RETURNEE TO IDP WITHIN AN INSTANT

Before the Taliban takeover of Afghanistan in the mid-1990s, Mohammad Afshar, a 55-year old father of 12 children and husband to two wives, worked as a farmer on his land in Takhar. To escape Taliban rule in 1998, Mohammad and his family moved to Quetta in Pakistan without any proper documentation. "I found a job in a brick factory. My income was decent, and everyone in my family was happy."

But in 2016, after 18 years living in Pakistan, Mohammad and his family were forced to return to Afghanistan to escape the persistent harassment and extortion by authorities. Unfortunately, when he returned to his home in Takhar, his house had been completely destroyed and his land taken over by armed gunmen. Due to his long years in exile, he did not have the necessary support network to reclaim his property. Within an instant, Mohammad and his family were displaced and moved to an abandoned building without doors or windows in another district.

On 15 November 2017, the District Governor paid a visit to Mohammad's village to assess the situation of IDPs. "You are the district governor, but you have no idea what is going on in your district!" shouted Mohammad Afshar, "I have no means to provide for my family, I even sold one of my sons for 5,000 Afghani (\$80 USD) to buy food to feed my family. Another son died, because one of the walls of the house we live in collapsed, due to heavy snow. I lost two more daughters to illness, because I couldn't buy enough blankets to keep them warm in the winter. And when I wanted to sell our youngest daughter a few weeks ago, my wife stopped me, exclaiming, 'I would rather all of us die, than lose another one of my children!" And with these words, Mohammad grabbed the can of fuel that he had brought along, and poured it all over himself. It was only through the quick reaction of bystanders, who took the matches from his hands, that Mohammad Afshar did not manage to follow through with his suicide.



Returnee or IDP? Immediately homeless upon return to Afghanistan, Mohammad Afshar and his family are among the nearly 5,000 Afghan IDPs and Returnees living in tents or in the open air in Takhar.

DTM in Afghanistan is generously supported by:







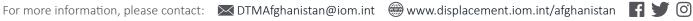












ANNEX I • TOP 200 SETTLEMENTS

RANKED BY TOTAL IN-FLOW [RETURNEES + IDPS]

Rank	District	Settlement	Total In-Flow	Rank	District	Settlement	Total In-Flow
1	Baharak	Markaz-e- Baharak	32,332	53	Kalafgan	Khan Dastmal	595
2	Khwajaghar	Warz Bacha	11,053	54	Dasht-e- Qala	Laiqa	591
3	Khwajaghar	Masjed Juma Khani Hazar Bagh	3,030	55	Khwajaghar	Haji Noorullah	586
4	Khwajaghar	Lab Koukcha	2,675	56	Bangi	Kal Bacha	585
5	Taloqan	Post Khor (1)	2,035	57	Bangi	Tow Gorg	570
6	Eshkamesh	Sar Bazar	1,968	58	Dasht-e- Qala	Arab Kakol	557
7	Dasht-e- Qala	Now Abad	1,939	59	Warsaj	Qawondoz	547
8	Darqad	Kalafghany	1,771	60	Chahab	Chah Ab	539
9	Darqad	Arpali	1,614	61	Namakab	Bagh-i-qazi	535
10	Taloqan	Taloqan	1,401	62	Rostaq	Gorgan	533
11	Khwajaghar	Haji Abdul Khalq	1,339	63	Eshkamesh	Now Abad Kalan	527
12	Taloqan	Shahr Kohnna Taluqan	1,325	64	Kalafgan	Kalafgan	504
13	Khwajabahawuddin	Lala Gozar	1,250	65	Eshkamesh	Aqchair	500
14	Khwajaghar	Saf Qourugh Taimani	1,239	66	Khwajaghar	Junduk Jar	490
15	Eshkamesh	Assli Bad Gozar	1,230	67	Khwajaghar	Kata Khan Bay Spain Dasht	490
16	Taloqan	Saray Sang	1,191	68	Talogan	Zargary	490
17	Khwajaghar	Qezl Kamar	1,126	69	Khwajaghar	Haji Abdul Rasol	484
18	Khwajaghar	Jaw Kado Bala	1,120	70	Dargad	Islam Abad	482
19	Dasht-e- Qala	Shahr Kohnna	1,060	71	Farkhar	Nahr e Ab	480
20	Khwajaghar	Hazar Bagh Abdulmutaleb	1,060	72	Warsaj	Yashko	480
21	Khwajaghar	Haji Khalil	1,019	73	Warsaj	Myanshahr	474
22	Talogan	Mohajir Qeshalq	1,014	74	Bangi	Jallayr Bodeja	470
23	Khwajaghar	Kariz	1,010	75	Bangi	Qoul Baraq Payen	455
24	Bangi	Jallayar Khourd	945	76	Khwajaghar	Mohammad Ali Kokiyash	454
25	Khwajaghar	Spain adasht Haji Juma Khan	932	77		Khwaja Bahwddin	448
26	Khwajaghar	Jaghtahi	931	78	Khwajaghar	Haji Dadah	432
27	Khwajaghar	Haji Abdul Qahar	899	79	Eshkamesh	Elich (2)	417
28	Khwajaghar	Qara Dong Qeshlaq Haji Satar	887	80	Warsaj	Khan Agah	415
29	Talogan	Aq Masjed (1)	880	81	Chahab	Takhnabad	413
30	Dasht-e- Qala	Tajek Qeshlaq	849	82	Dargad	Qoum Gozar Afghania	413
31	Dargad	Bashir Abad	840	83	Talogan	Qazaq Bala	412
32	Dasht-e- Qala	Baghbayan	815	84	Khwajaghar	Aq Masjed	410
33	Rostag	Payen Qala	800	85	Warsaj	Tarusht	407
34	Dargad	Dargad	797	86	Baharak	Toorugh Qeshlaq	404
35	Baharak	Takhta Kouprak	792	87	Taloqan	Ganj Ali	402
36	Khwajaghar	Zard Kamar	781	88	Chahab	Anjir (1)	392
37	Bangi	Jallayar Kalan	752	89	Baharak	Kharoti	388
38	Baharak	Now Abad Arab-ha	739	90	Dasht-e- Qala	Shahr Kohnna Qeshlaq Hangaran	388
39	Bangi	Qun Ghurbay (1)	727	91	Chahab	Warnakhowa Shahr Now	385
40	Khwajaghar	Haji Safar Mohammad	726	92	Baharak	Koterma	383
41	Taloqan	Qol Bars (1)	719	93	Dasht-e- Qala	Hai Khanom	383
42	Talogan	Chin Za'i (2)	711	94	Eshkamesh	Markaz Wolluswaly	380
43	Bangi	Hakhond Zadah	709	95	Bangi	Qoul Baraq Bala	375
44	Khwajaghar	Qala Cha	700	96	Warsaj	Dah Maidan Dahi Mozafar	374
45	Eshkamesh	Now Abad Khourd	671	97	Eshkamesh	Darah Kalan	373
46	Eshkamesh	Haji Mangenyar	666	98	Rostag	Bashkan	370
47	Dasht-e- Qala	Saraq	662	99	Taloqan	Ahangaran Bala	365
48	Khwajaghar	Jalam Khour	660	100	Dargad	Qara Tapa Bala	364
49	Chahab	Kollan	658	101	Khwajaghar	Charagh Sai	364
50	Eshkamesh	Sarbail	656	102	Talogan	Gow Mali	359
51	Eshkamesh	Gul Sai	635	103	Khwajabahawuddin		355
52	Eshkamesh	Khowja Band Kushah	622	104	Khwajaghar	Gozar-i-haji Gul Mohammad	349

Rank 105	District Dasht-e- Qala	Settlement Ragh i zaghan	Total In-Flow 346
	,	Bagh-i-zaghan	
106	Baharak	Ganjal Bagh-e- Gharbe	341
107	Eshkamesh	Darah Pashahi	339
108	Khwajaghar	Ghulam Haidar	334
109	Farkhar	Khafdarah	332
110	Khwajaghar	Masjid Jame Shaher	324
111	Eshkamesh	Panjary ozbekeya	320
112	Eshkamesh	Naqilen Sarbazar	319
113	Taloqan	Baghak	319
114	Taloqan	Eshna hay Qabr Qaze	319
115	Farkhar	Khan Aqah	317
116	Bangi	Beashtantak Bala	315
117	Baharak	Haji Pahlawan	310
118	Namakab	Bag-i-khoja	310
119	Eshkamesh	Asiltarsak Chashma	307
120	Yangi Qala	Zard Kamar	305
121	Eshkamesh	Zerkbana	301
122	Rostag	Qizil Qala	300
123	Khwajaghar	Zoor Boron Payen	294
124	Khwajaghar	Bagh-i-zakhira	294
125	Talogan	Khatayan	293
126	Talogan	Bashir Abad	292
127	Farkhar	Kandal	291
128	Dargad	Tara Ke	280
129	Rostag	Asiab Ha	278
130	Baharak		276
		Khoshi Qeshlaq	
131	Khwajaghar	Haji Abdul Rahim	272
132	Taloqan	Jaar Qeshlaq	271
133	Khwajaghar	Sojaney	270
134	Eshkamesh	Zarmakh	268
135	Eshkamesh	Ailech	266
136	Bangi	Tash Khor	265
137	Bangi	Afghan Ha	264
138	Khwajaghar	Mankchaqour Bala	258
139	Taloqan	Tajik Qeshlaq	258
140	Bangi	Afaqee pain	255
141	Khwajaghar	Madrasa Hazar Bagh	255
142	Kalafgan	Qara Toot	252
143	Taloqan	Nahri Chaman	252
144	Khwajabahawuddin	Aroq Qeshlaq	251
145	Bangi	Kata Qeshlaq (1)	250
146	Eshkamesh	Wolkar	247
147	Bangi	Shainkar Abi	246
148	Yangi Qala	Safi Hai Jangal	243
149	Eshkamesh	Borak	239
150	Talogan	Shah Talugan	239
151	Eshkamesh	Qeshlaq Sai	232
152	Dasht-e- Qala	Saksakol	231
153	Bangi	Afagee	227
154	Dargad	Boshqaq	227
	Eshkamesh	Now Abad	
155			226
156	Bangi	Chali Beashtantak	225
157	Darqad	Alqanaq	224
158	Eshkamesh	Khowja Gulgun	224
159	Taloqan	Hayat Bacha	223
160	Bangi	Saqab	221
161	Bangi	Kado Khour Bland Abah	220
162	Eshkamesh	Eshak Chai Shar Shar	220

Rank	District	Settlement	Total In-Flow
163	Bangi	Borka Khourd	218
164	Yangi Qala	Rahim Abad	217
165	Taloqan	Aziz Khan	216
166	Eshkamesh	Shah Mashraf Qalandar	215
167	Eshkamesh	Wolgar Gorgak	213
168	Rostaq	Mouzoh	212
169	Darqad	Yakhchal Qeshlaq	210
170	Kalafgan	Aq Balaq Bala	210
171	Rostaq	Seya Ab	210
172	Bangi	Mangali	209
173	Khwajabahawuddin	Katak Jar	204
174	Dasht-e- Qala	Gouzar	203
175	Khwajaghar	Qazal Kohcha	203
176	Khwajaghar	Hamwar Sai	201
177	Khwajaghar	Sareeh Mumaai	201
178	Darqad	Qoum Gozar Uzbekia	200
179	Farkhar	Ard-i-eashan	200
180	Khwajaghar	Haji Abdul Khaleq Chakcha Village	200
181	Rostaq	Hazar Sumuch	200
182	Taloqan	Khowja Khalil Payen	197
183	Eshkamesh	Kata Qourough	195
184	Baharak	Shash Tepa	192
185	Farkhar	Mazar Shaikh	192
186	Eshkamesh	Eshak Chai panjary	191
187	Rostaq	Khowja Khairab (1)	191
188	Dasht-e- Qala	Baydin Gak	189
189	Kalafgan	Zardalu-Darrah-i-Bala	189
190	Kalafgan	Gazestan	189
191	Hazarsumuch	Archa	185
192	Bangi	Char Chanar	183
193	Bangi	Qarah Kaltak	183
194	Chahab	Gazana	182
195	Dasht-e- Qala	Dan Qeshlaq	182
196	Hazarsumuch	Gharib Dara	182
197	Taloqan	Bolak	182
198	Taloqan	Chob Bar	182
199	Khwajaghar	Hazar Bagh Eashan Qoul	181
200	Khwajaghar	Barlo Jaw Kado	181