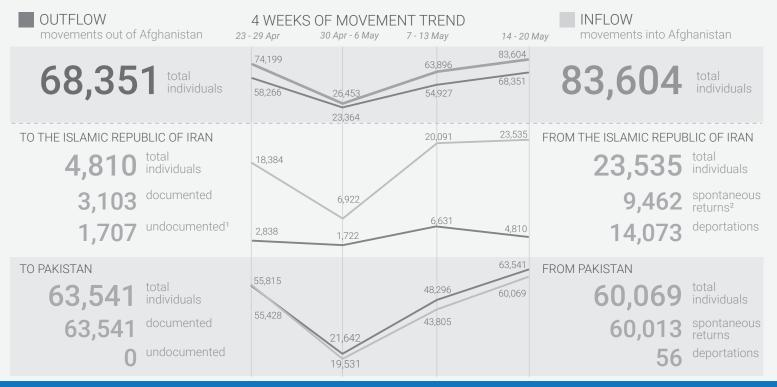


## **MOVEMENTS IN AND OUT OF AFGHANISTAN**

14 May to 20 May 2022

# **MOVEMENT SUMMARY - AFGHANISTAN TO AND FROM NEIGHBORING COUNTRIES**

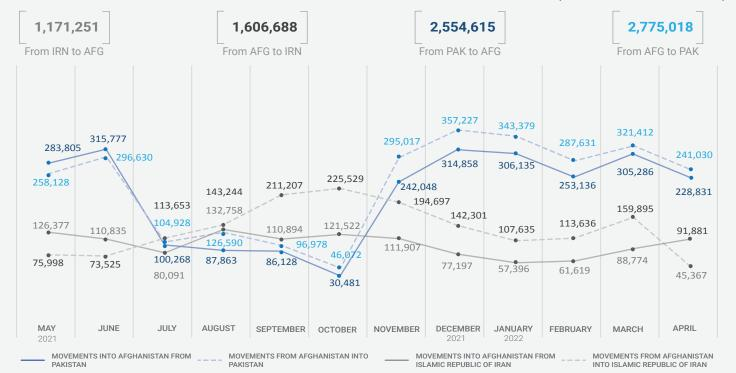
Acknowledging the deep rooted generosity of the people and the governments of Islamic Republic of Iran and Pakistan for hosting millions of Afghan migrants and refugees for over 4 decades, this document captures present mobility and displacement trends between Afghanistan, the Islamic Republic of Iran and Pakistan.



# THIS WEEK'S HIGHLIGHTS

- The reporting week observed a slight increase in inflow movement between the Islamic Republic of Iran and Afghanistan, with 23,535 individuals compared to 20,091 last week. However, the outflows decreased from 6,631 last week to 4,810 during this reporting period.
- Crossings between Afghanistan and Pakistan significantly increased in both inflows and outflows, with an average of 9,077 outflows per day compared to 6,899 in the previous week and an average of 8,581 inflows per day compared to 6,258 in the previous week.

# TRENDS OF MOVEMENT IN AND OUT OF AFGHANISTAN IN THE LAST 1 YEAR (MAY 2021 - APR 2022)









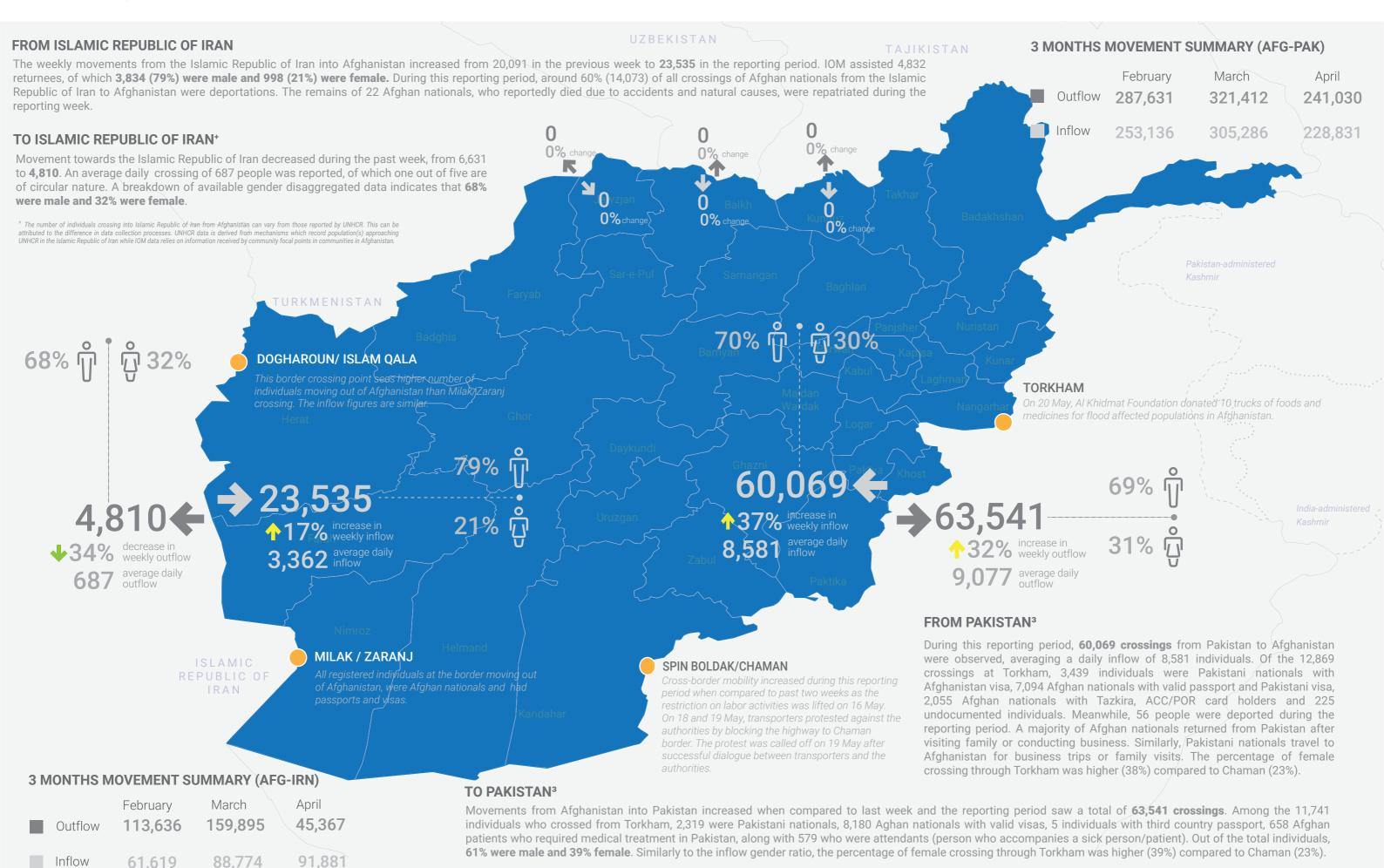






**IOM**UN MIGRATION

14 May to 20 May 2022



The boundaries and names shown and the designations used on this map do not imply official endorsement or acceptance by IOM.

Line of Control: Dotted line represents approximately the Line of Control in Jammu and Kashmir agreed upon by India and Pakistan.

The final status of Jammu and Kashmir has not yet been agreed upon by the parties

<sup>\*</sup>Undocumented individual: An individual: An individual of Afghan origin in Pakistan or Islamic Republic of Iran who does not have valid documents. Valid documentation includes: a valid Proof of Registration (PoR) card issued by the Government of Pakistan, an Afghan Citizen Card (ACC), and either a valid Pakistan visa, an Amayesh card, or a valid Iranian visa to remain/stay in Pakistan or the Islamic Republic of Iran.

<sup>2</sup>Spontaneous returns: Individuals crossing the border to Afghanistan willingly and without being forced or coerced. These individuals can be documented or undocumented.

The number of individuals crossing into and from Pakistan are based on the compilation of numbers coordinated between IOM Afghanistan and IOM Pakistan. The numbers do not reflect nationalities and may include Afghans, Pakistanis and third country nationals



# DISPLACEMENT AND POPULATION MOVEMENT

# BASELINE MOBILITY ASSESSMENT (BMA) AND COMMUNITY-BASED NEEDS ASSESSMENT (CBNA)

The BMA assessment tracks mobility, provides information on population estimates, locations and geographic distribution of displaced, return and migrant populations, reasons for displacement, places of origin and periods of displacement. The CBNA documents vulnerabilities and multisectoral needs. Data is collected at the settlement level, through focus group discussions with community focal points and direct observations. Round 144 of the BMA and CBNA were conducted in November and December 2021.

#### IDP ARRIVALS

**1,327,474** In 2021 5.832.454 2012 - 2021

Arrival IDPs are Afghans who fled their communities of origin and have arrived in the assessed locations within Afghanistan as a result of, or in order to avoid, the effects of armed conflict, generalized violence, human rights violations, protection concerns, or natural and human-made disasters.

## INDIVIDUALS MOVED ABROAD

1,358,770 in 2021 4,519,522 2012 - 2021

Afghans who have moved abroad from the assessed regardless of the reason or duration of the expatriation. This category includes individuals in need of international protection, economic migrants who have left Afghanistan.

## INDIVIDUALS RETURNED FROM ABROAD

**575,818** In 2021 5.149.245 2012 - 2021

Afghans who have returned to the assessed locations after having spent at least six months abroad. This includes both documented undocumented returnees.

# MAIN FINDINGS (As of 31 December 2021)





1,358,770 ln 2021

891,362 66%

Islamic Republic of Iran Pakistan

259,266

19%

165,257 12%

(Highest in Afghanistan)

Europe & Turkey

#### UNEMPLOYMENT



4 out of 5

Afghan nationals over 18 years old are unemployed in the country

## FINANCE AND ASSETS



51%

Of households' disposable income is spent on food purchases



Households are

## SECURITY INCIDENTS (JULY TO DECEMBER 2021 - RANKED)



Armed conflict



IFDs





# INDIVIDUALS RETURNED FROM ABROAD

575,818 ln 2021

304.889 53%

Islamic Republic of Iran

Pakistan

63,360

## HEALTH



19%

of all surveyed communities have a health clinic located within the confines of their



Reported shortage of water

for drinking and agriculture

## BMA Round 14 report : CBNA Round 14 report

The boundaries and names shown and the designations used on this map do not imply official endorsement or acceptance by IOM. Line of Control: Dotted line represents approximately the Line of Control in Jammu and Kashmir agreed upon by India and Pakistan. The final status of Jammu and Kashmir has not yet been agreed upon by the parties

Creation date: 23/May/2022 | Data sources: IOM DTM, DTM BMA/CBNA, IOM CBR, DoRR | Map data: IOM, OCHA, UNHCR | INDEX: RDH10096 | This document was produced with the financial assistance of the Czech Republic, the European Union, the Government of Japan, the Swiss Cooperation Office and the Government of the United Kingdom. The views expressed herein can in no way be taken to reflect the official opinion of the aforementioned donors.











