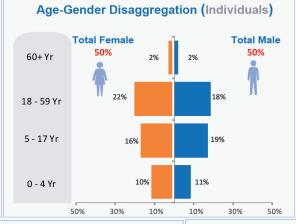
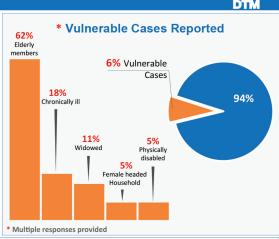
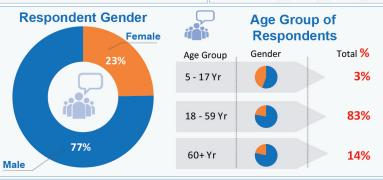
## Flow Monitoring - Spontaneous Returns of Undocumented Afghans from Pakistan 8th - 14th Oct

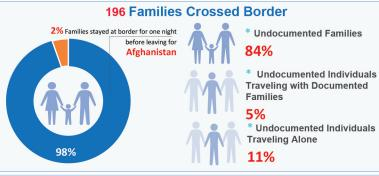


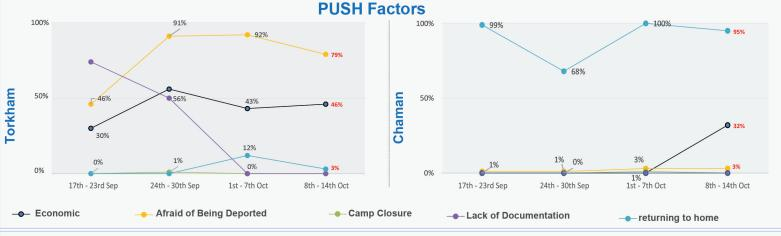


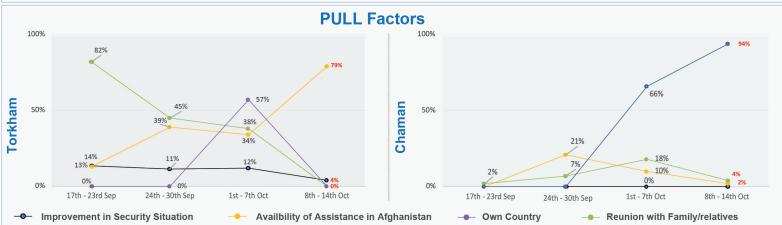


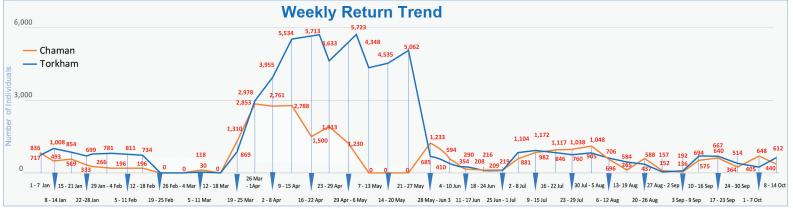












## Flow Monitoring - Spontaneous Returns of Undocumented Afghans from Pakistan 8th - 14th Oct **278** Vehicles crossed the border Average Amount Paid by Vehicle Type **Truck Pickup Rented Car** Torkham Chaman Torkham Chaman Chaman Torkham Chaman Torkham Pick up 61% 33% Min Min Min Min 4,000 PKR 5,500 PKR 1,500 PKR 15,000 PKR 1,500 PKR **500 PKR** 35,000 PKR 3,500 PKR Max 100,000 PKR 100,000 PKR Max Max 100,000 PKR Max 50,000 PKR 50,000 PKR 68,000 PKR 70,000 PKR 40,000 PKR On average 9 individuals On average 8 individuals On average 2 individuals On average 6 individuals used one Pickup used one Truck used one Bus Male Female \* % of Households travelling with assets to Afghanistan Household Items Productive Female 32% **Families Carrying** Livestock Torkham Tranportation or Personal Assets Belonging 100% Male 689 Household Items Female 5% **Families Carrying** or Personal Tranportation Livestock Belonging **100%** 100% Population Movement Trend for Spontaneous Returns of Undocumented Afghans from Pakistan Jawzjan Badakhshan Chitral Baghlan 408 Panish Jammu & Kashmir AFGHANISTA KPK Ghor Mansehra Bamyan 2 Charsadda Mardan Wardal Khybei Davkundi Paktia Islamabad Hangu Kohat Rawalpindi Mirpu Farah FATA Chakwal Uruzgan Gujrat Jehlum Hilmand Marwat Mandi Bahaudin DIKh Bhakkar Lahore Faisalabad 81 Multan PUNJAB SOUTHERN PAKISTAN 513 PAKISTAN 33 BALOCHISTAN SINDH BALOCHISTAN Rahim Yar Khan Legend Number of individuals Return Movements to top 3 Concentration of Returnees Province ☐ International Boundary returning from Provinces Provinces (Individuals) 1 - 100 District Line of Control of Pakistan 101-500 101 - 1,000 500 - 3.000

1,001 - 3,000