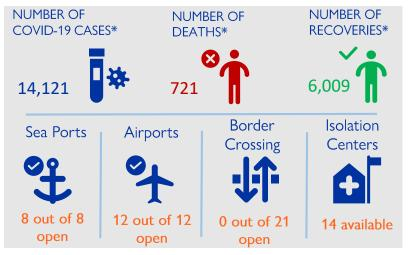




HIGHTLIGHTS



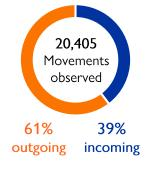
OBSERVED MOVEMENTS – FLOW MONITORING

In April 2021, a total of **20,405** movements were observed at Flow Monitoring Points (FMPs). This represents an increase of **75%** in comparison with April 2020 when **11,645** movements were observed.

Doolow, Bossaso, Lowyacado, Dhobley, Cabudwaaq and Buuhoodle FMPs recorded an increase in movements between these two periods (248%, 102%, 87%, 60%, 50% and 5% respectively). Harirad FMP recorded a decrease in movement (-38%).

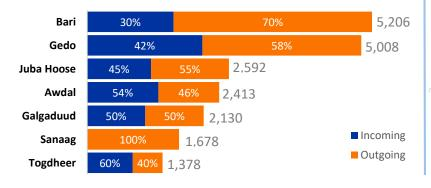
Contrary to April 2020, this month saw a majority of outgoing flows (61%) against incoming flows (39%)*. Doolow, Bossaso and Dhobley FMPs recorded the highest numbers of incoming flows (26%, 20% and 14% of all incoming flows respectively), while Bossaso, Doolow and Dhobley recorded the highest numbers of outgoing flows (43%, 23% and 12% of all outgoing flows respectively).

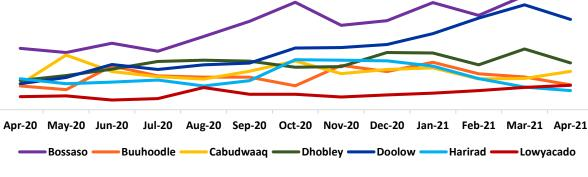




*Information as available on 05/05/2021. Sources: Federal Government of Somalia, UN OCHA and WHO

MOVEMENTS OBSERVED BY TYPE OF FLOW AND REGION





*In March 2021, the FMR survey was modified to capture the distinctions between transiting locations and places of origin, transiting destinations and final destinations thus the incoming/outgoing flows from March 2021 may not be directly comparable with the previous weeks and months.

IOM's DTM Flow Monitoring Activities in Somalia are supported by:



EU-IOM Joint Initiative for

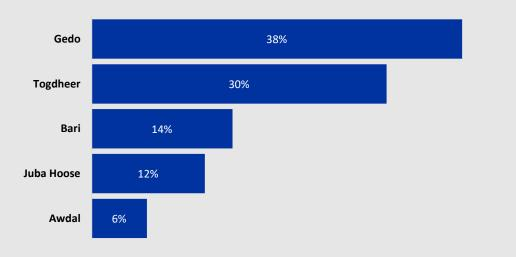
FOR MORE INFORMATION

- iomsomaliadtm@iom.int
- http://www.globaldtm.info/somalia

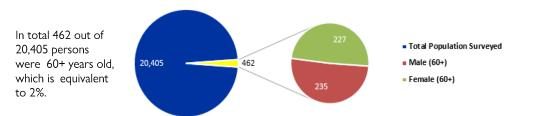




PREVALENCE OF CHRONIC DISEASES PER REGION OF FMP



MIGRANTS AGED 60 OR ABOVE (HIGH RISK POPULATION)



* COVID-19 related data was collected between 1st to 30th April 2021 with revised Flow Monitoring Registry and Survey tools (see methodology section). Chronic diseases being monitored are: diabetes, cardiovascular disease, hypertension, cancer, chronic respiratory disease and immune deficiency.

IOM's DTM Flow Monitoring Activities in Somalia are supported by:

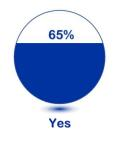
SUMMARY AND OVERVIEW

In April 2021, 1,458 instances of chronic diseases were self-reported. Importantly, a migrant may present more than one chronic disease.

Of the self-reported conditions: chronic respiratory diseases 36%, hypertension 26%, diabetes represented 26%, cardiovascular diseases 6%, immunity deficiency 5% and cancer 1%. Migrants reported the highest levels of chronic diseases in Gedo (38%), Togdheer (30%) and Bari (14%).

65% of the people interviewed were aware of the COVID-19 pandemic. This is quite similar to March 2021 when 64% of the groups were aware about COVID-19. Interviewees who reported not knowing about COVID-19 were offered an awareness session by trained enumerators utilizing posters in Somali, Oromo, Amharic, Arabic and English.

AWARENESS OF COVID-19 ACROSS ALL AGE GROUPS

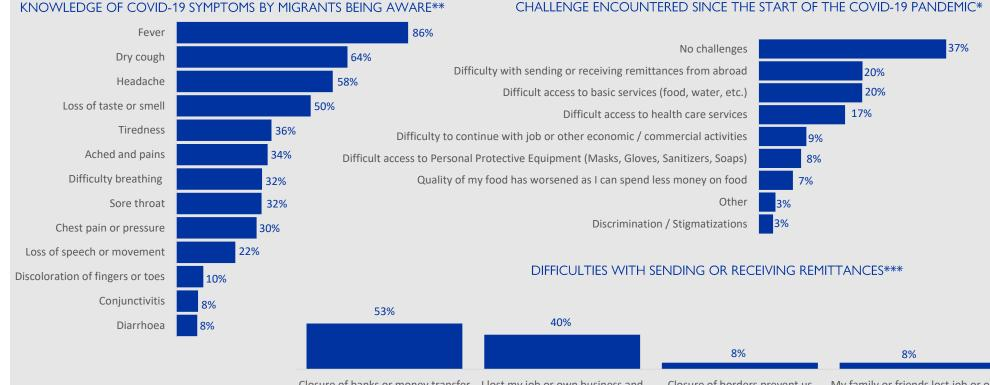


German humanitarian assistance EU-IOMFJoint Initiative for0Migrant Protection0

FOR MORE INFORMATION iomsomaliadtm@iom.int http://www.globaldtm.info/somalia



🔅 COVID-19 MONITORING



Closure of banks or money transfer I lost my job or own business and operators not letting us send money could not send money to my family across borders as I used to do in the past Closure of borders prevent us sending money via friends or couriers My family or friends lost job or own business and could not send money to me as they used to do in the past

* Data from FMS which is based on a sample of 1,922 respondents of the total movements. Data should be interpreted with caution.

** Data from FMS which is based on a sample of 1,659 respondents that declared being aware about the COVID-19 pandemic.

*** Data from FMS, sample of 394 respondents that declared facing difficulties with sending or receiving remittances from abroad.



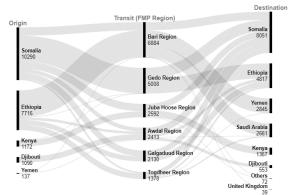
EU-IOM Joint Initiative for Migrant Protection

FOR MORE INFORMATION iomsomaliadtm@iom.int http://www.globaldtm.info/somalia



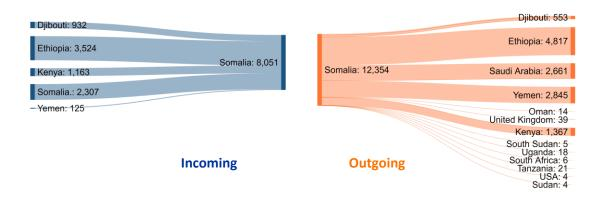
MOVEMENTS TRENDS

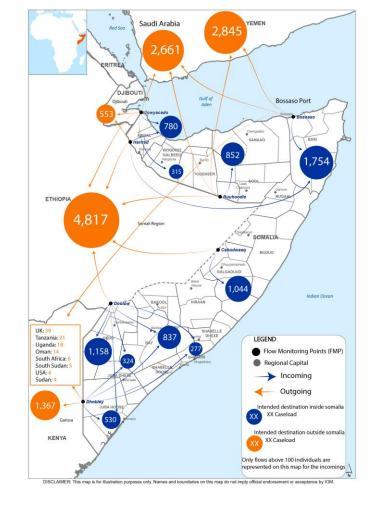
MAIN COUNTRIES OF ORIGIN AND INTENDED DESTINATION



Incoming flows: recorded originated from Ethiopia (2,307 observations or 44%), Kenya (1,163 or 14%), Djibouti (932 or 12%), and Yemen (125 or 2%).

Outgoing flows: for the month of April 2021, a total of 12,354 movements were observed as exiting Somalia. Main countries of intended destination for outgoing flows are Ethiopia (4,817 or 39%), Yemen (2,845 or 23%), Saudi Arabia (2,661 or 22%), Kenya (1,367 or 11%), Djibouti (553 or 4%) and Others (111 or 1%).







FOR MORE INFORMATION

iomsomaliadtm@iom.int

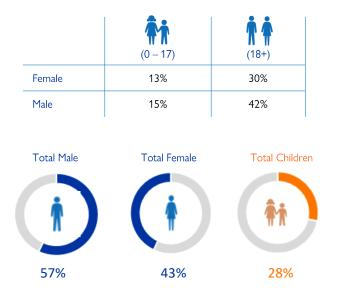
http://www.globaldtm.info/somalia



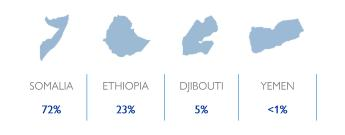
MIGRATION PROFILES, REASONS AND LOGISTICS

AGE AND SEX DISTRIBUTION

JN MIGRATION



DECLARED NATIONALITY OF PERSONS ON THE MOVE



REASONS FOR MOVEMENT




TRANSPORTATION MODES Bus 58% Truck 26% Taxi or Car 12% Animals 2% Boat 1%

1%

Foot

VULNERABILITIES

A total of 2,364 vulnerabilities were reported in April 2021. Vulnerabilities may be overlapping since individuals may have more than one vulnerability. The following percentages are calculated on the total number of observations for this month:





FOR MORE INFORMATION iomsomaliadtm@iom.int http://www.globaldtm.info/somalia

IOM's DTM Flow Monitoring Activities in Somalia are supported by:



METHODOLOGY

The purpose of flow monitoring is to provide regular and updated information of the size and profile of population movements. The information and analysis provided by flow monitoring also aims to contribute to improved understanding of shortcomings and priorities in the provision of assistance along the displacement/migratory routes. Flow monitoring methodology consists of three basic steps:

- High Mobility Area/Location Assessments: aimed at mapping locations of high mobility to establish where to set up Flow Monitoring Points (FMPs) through key informant interviews;
- Flow Monitoring Registry (FMR): aimed at capturing quantitative data about certain characteristics such as the volumes of migrants, their nationalities, sex and age disaggregated information, their origin, their planned destination and key vulnerabilities. This is collected by enumerators at the FMPs. Since March 22, 2020, the tool includes COVID-19 related indicators, such as awareness of COVID-19 and the prevalence of chronic diseases.

LIMITATIONS

Data collected for this exercise (from FMR and FMS) should be understood as indicative observations at FMPs. They represent only part of the total flows passing through Somalia. DTM Somalia has 7 cross border flow monitoring points, which is not exhaustive of all cross-border roads that migrants may use. In addition, although data is collected daily, it is collected only during peak hours. The spatial and temporal coverage of this data collection activity is therefore incomplete. However, it provides information on the situation at assessed points

Flow Monitoring Survey (FMS): aimed at capturing qualitative information about the profiles of migrants, migration drivers and migrants' needs. This is done through interviews with a sample of migrants passing through the FMPs. Since September 1st, 2020, the tool includes COVID-19 related indicators, such as the challenged encountered since the start of the COVID-19 pandemic.

Movement Categories:

- Outgoing/Exiting Migrants: migrants originating from and travelling out of the country where the FMP is located. Nationality is irrelevant.
- **Transiting Migrants**: migrants travelling through the country where the FMP is located, where both departure point, and the intended final destination, are not the country of FMP. Nationality is irrelevant.
- Incoming Migrants: both entering (non-nationals of the country with the FMP) and returning (nationals of the country with the FMP) migrants, where the intended destination is the country containing the FMP.
- Internal Migrants: where both the departure and the destination country are the country with the FMP. This includes circular migration.

and allows to make hypothesis on the overall situation. In addition, having collected flow monitoring data consistently in the past years, historical data offers the possibility to observe trends and make comparisons. Data on vulnerability is based on direct observation and should be understood as mainly indicative. FMS data is based on a sample of the total movements observed and therefore it should be interpreted with caution.



EU-IOM Joint Initiative for Migrant Protection and Beintegration

FOR MORE INFORMATION

 iomsomaliadtm@iom.int

 image: http://www.globaldtm.info/somalia