IOM YEMEN

# **RAPID DISPLACEMENT TRACKING (RDT)**



Published on: 06 April 2021

Total IDP HH

01 Jan to 03 Apr

N/A

499

273

1.087

N/A

N/A

2,250

N/A

N/A

16

24

0

N/A

64

N/A

62

0

240

0

0

4,515

Number of Displaced Households (IDP HHs) per Governorate

IDP HH who left

displaced location within the week 28 Mar to 03 Apr

N/A

0

0

0

N/A

N/A

0

N/A

N/A

0

4

0

N/A

0

N/A

0

0

0

0

0

4

**IDP HH Displaced** 

during the week

28 Mar to 03 Apr

N/A

45

25

77

N/A

N/A

429

N/A

N/A

0

1

0

N/A

6

N/A

9

0

0

0

0

592

Governorate of

Displacement

Hajjah

Al Dhale'e

Al Hudaydah

Taizz

Amanat Al Asimah

lbb

Marib

Amran

Sana'a

Shabwah

Lahj

Aden

Sa'ada

Abyan

Dhamar

Hadramaut

Al Bayda

Al Jawf

Raymah

Al Mahwit

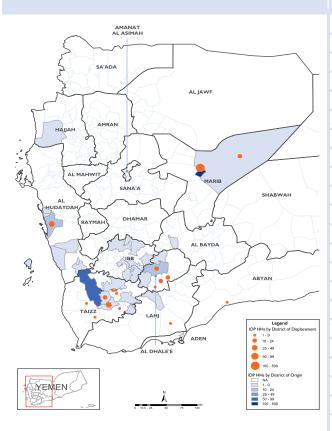
Socotra

Al Maharah

Total

Reporting Period : 28 Mar - 03 Apr 2021

# Displaced Households by District of Displacement and Origin



hose	on	data	collected	during	20 Mar	02 0	2021	

#### **DISPLACEMENT TRACKING**

×R

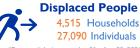
DTM's Rapid Displacement Tracking (RDT) tool collects and reports on numbers of households forced to flee on a daily basis, allowing for regular reporting of new displacements in terms of numbers, geography and needs.

### WEEKLY UPDATE

Between 28 March and 3 April, newly displaced households were recorded in Marib (429 HH), Taizz (77 HH), and Al Dhale'e (45 HH). Most of these displacements were the result of increased fighting in Marib (435 HH), Taizz (77 HH) and Al Hudaydah (37 HH).

## IDP HH WHO LEFT DISPLACED LOCATIONS

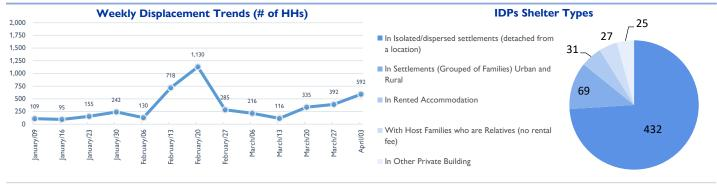
Since the beginning of 2021, DTM also identified other 450 previously displaced households who left the displaced location and moved to either their place of origion or some other displaced location.



\*Reported during Jan 01 - Apr 03, 2021

UPDATE: Additional 116 HHs were displaced between Mar 21 - Mar 27, 2021, and have been added in the total households.





iomyemendtm@iom.int

+967 730 551177