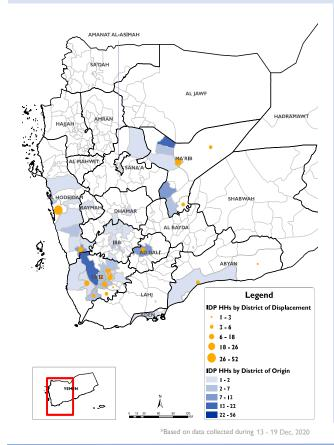
RAPID DISPLACEMENT TRACKING (RDT)



Reporting Period: 13 - 19 Dec 2020

Published on: 20 December 2020

Displaced Households by District of Displacement and Origin



Governorate of Displacement	during the week	IDP HH who left displaced location within the week	Total IDP HH
	13 to 19 Dec	13 to 19 Dec	01 Jan to 19 Dec
Hajjah	N/A	N/A	N/A
Al Dhale'e	15	0	2,861
Al Hudaydah	66	0	3,909
Taizz	74	0	2,783
Amanat Al Asimah	N/A	N/A	N/A
lbb	N/A	N/A	N/A
Marib	35	0	12,800
Amran	N/A	N/A	N/A
Sana'a	N/A	N/A	N/A
Shabwah	0	0	699
Lahj	0	0	898
Aden	0	1	166
Sa'ada	N/A	N/A	N/A
Abyan	5	0	830
Dhamar	N/A	N/A	N/A
Hadramaut	11	0	1,155
Al Bayda	0	0	138
Al Jawf	0	0	1,591
Raymah	N/A	N/A	N/A
Al Mahwit	N/A	N/A	N/A
Socotra	0	0	26
Al Maharah	0	0	580
Total	206	1	28,436

Number of Displaced Households (IDP HHs) per Governorate

DISPLACEMENT TRACKING

DTM's Rapid Displacement Tracking (RDT) tool collects and reports on numbers of households forced to flee on a daily basis, allowing for regular reporting of new displacements in terms of numbers, geography and needs. In the first eleven months of 2020, conflict (82%) and natural disasters (13%) have resulted most of displacements, particularly in Marib, Al Hudaydah, Al Dhale'e, Tiaz, Al Jawf, and Hadramaut governorates. Economic conditions, Health, COVID-19 and other factors caused rest of 5% displacements.

WEEKLY UPDATE

Between 13 and 19 December, newly displaced households were recorded in Taizz (74 HH), Al Hudaydah (66 HH), and Marib (35 HH). Most of these displacements were the result of increased fighting in Al Hudaydah (81 HH), Taizz (49 HH) and Marib (38

IDP HH WHO LEFT DISPLACED LOCATIONS

Since the beginning of 2020, DTM also identified other

previously displaced households who left the displaced location and moved to either their place of origion or some other displaced location.

Displaced People 28,436 Households

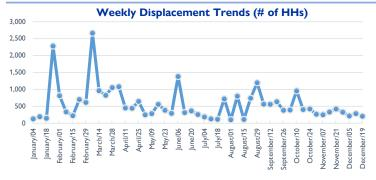
170,616 Individuals *Reported during Jan 01 - Dec 19, 2020

UPDATE: Additional 23 HHs were displaced between Dec 06 - Dec 12, 2020, and have been added in the total households.



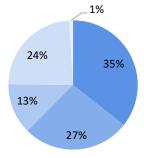
1,767 Households 10.602 Individuals

*Reported during Jan 01 - Dec 19, 2020



IDPs Shelter Types

- In Settlements (Grouped of Families) Urban and Rural
- In Rented Accommodation
- In Isolated/dispersed settlements (detached from
- With Host Families who are Relatives (no rental
- With Host Families who are not Relatives (no



https://dtm.iom.int/yemen