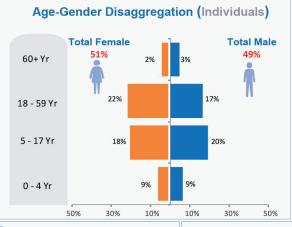
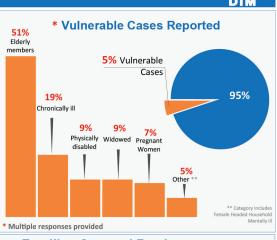
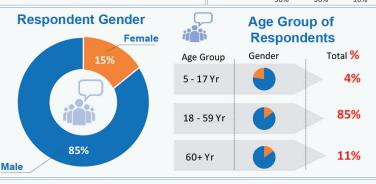
Flow Monitoring - Spontaneous Returns of Undocumented Afghans from Pakistan 16th - 22nd July



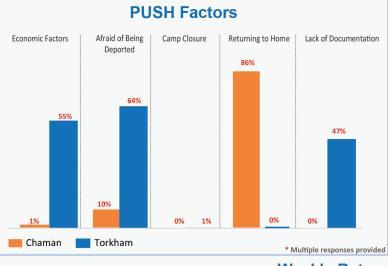


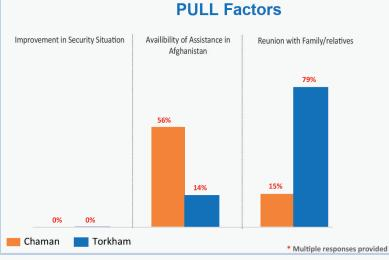




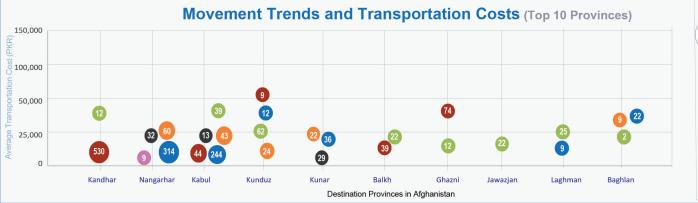








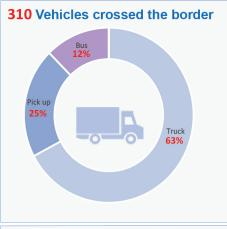


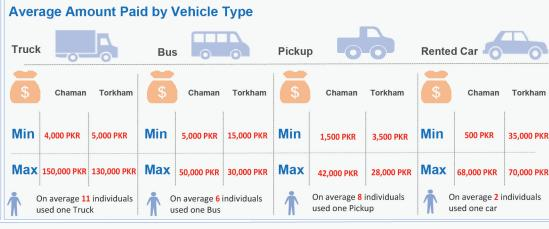


Punjab

Flow Monitoring - Spontaneous Returns of Undocumented Afghans from Pakistan 16th - 22nd July







* % of Households travelling with assets to Afghanistan



Household Items **Torkham** or Personal Belonging

100%

International Boundary

Productive Assets 37%

Productive



Families Carrying Cash

Livestock 5%

Tranportation

Chaman or Personal Belonging 100%

Household Items

Assets 98%

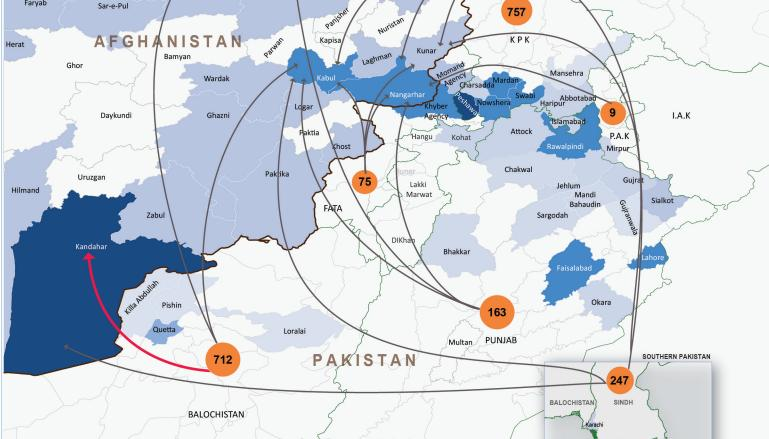


Livestock

3%

Tranportation

Population Movement Trend for Spontaneous Returns of Undocumented Afghans from Pakistan Jawzjan Balkh Badakhshan Takhar Baghlan **GILGIT BALTISTAN** Faryab Sar-e-Pul Panishe 757 KPK Kapisa



Rahim Yar Khan Legend Return Movements to top 3 Concentration of Returnees Number of individuals Province Provinces (Individuals) 1 - 100 returning from Provinces District 1 - 100 of Pakistan 101-500

101 - 1,000

1,001 - 3,000

500 - 3,000