## **DISPLACEMENT TRACKING MATRIX (DTM)** CHAD - LAC REGION

#### Displacement overview



137,136 Individuals
35,725 Households

142 locations assessed on the 202 identified: 109 sites and 32 host communities

#### **Demographics**



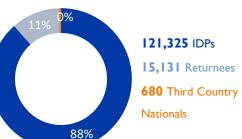


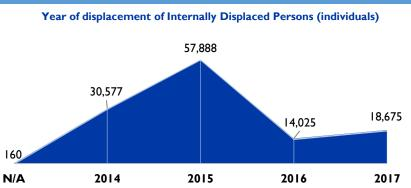


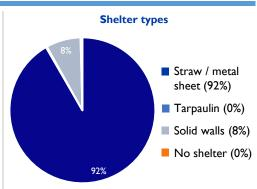


Demographics data was collected at the household level through a demographics calculator, with a sample of 2,475 households

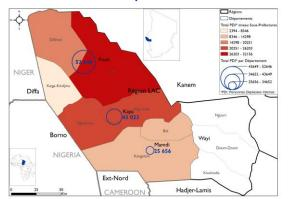
# **Displaced individuals**





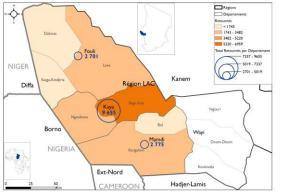


#### **Internal Displaced Persons**



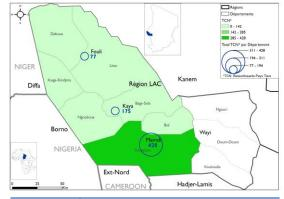
Department	Households	Individuals
Fouli	15,504	52,646
Kaya	11,064	43,023
Mamdi	5,521	25,656
Total	32,089	121,325

### Returnees



Department	Households	Individuals		
Fouli	686	2,701		
Kaya	2,185	9,655		
Mamdi	600	2,775		
Total	3.471	15.131		

#### **Third Country Nationals**



Department	Households	Individuals
Fouli	20	77
Kaya	49	175
Mamdi	96	428
Total	165	680

#### INTERNATIONAL ORGANIZATION FOR MIGRATION (IOM)



