

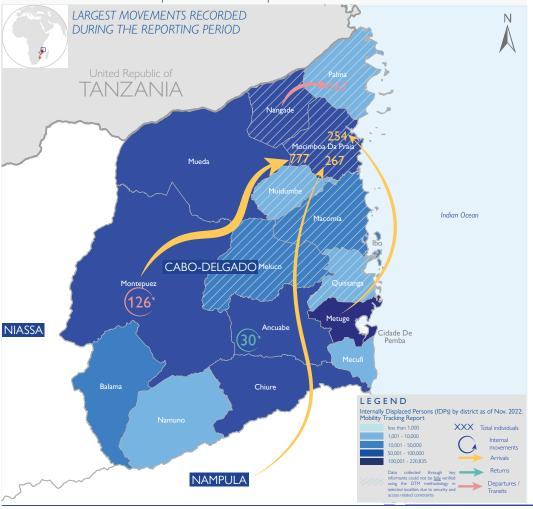
DISPLACEMENT TRACKING MATRIX - Mozambique EMERGENCY TRACKING TOOL (ETT) - Cabo Delgado

WIOMUN MIGRATION

DTM Emergency Tracking Tool (ETT) is deployed to track and provide up-to-date information on sudden displacement and other population movements

ETT Report: No. 207/29 March - 04 April 2023

During the reporting period (29 March to 04 April 2023), a total of 47 movements were recorded - 20 arrivals (1,466 individuals), 22 departures (628 individuals), and 5 returns (39 individuals). The largest arrival movements were recorded in Mocimboa Da Praia (1,298 individuals), and Palma (75 individuals). The largest departure movements were recorded in Nangade (274 individuals), Montepuez (126 individuals) and Metuge (85 individuals). The largest return movement was recorded within Ancuabe (30 individuals). Only 13 of the mobile groups were displaced for the first time, 75 per cent for a second time and 12 per cent were displaced at least three times.



KEY FIGURES

2,133

PEOPLE ON THE MOVE DURING THE REPORTING PERIOD

1,386

INDIVIDUAL ARRIVALS
IN NORTHERN
DISTRICTS
OF RETURN

53%

OF PEOPLE ON THE MOVE REPORTED ARE CHILDREN

88%

OF THE REPORTED
PEOPLE ON THE MOVE
ARE LIVING WITH THE
HOST COMMUNITY

79

ELDERLY WERE REPORTED, REPRESENTING THE LARGEST VULNERABLE GROUP

DEMOGRAPHICS







Women 560 **26**%

432 **20**% 1,141 54%

MAIN DISTRICTS OF ORIGIN

(for arrivals)

MAIN REPORTED NEEDS













DEFINITION OF TERMINOLOGIES

PEOPLE ON THE MOVE: Indicative individual movements triggered by conflict/attacks, fear of attacks, search of food/livelihoods, access to humanitarian assistance, natural disaster, intended returns, relocation or family reunification.

TYPES OF MOVEMENT FLOWS: To capture the dynamic characteristics of migration, the ETT categorizes 4 types of movement flows: arrivals, departures and transits and returns. Each category is dependent on the recorded triggers of movement, duration of movement as well as movement intentions.

· ARRIVALS: Individuals arriving at the point of assessment with intentions to stay more than 1 month in current

location

- TRANSITS: Individuals arriving at the point of assessment, with an intention to spend less than one month at current location.
- **DEPARTURES**: Individuals leaving the point of assessment to another location.
- RETURNS: Individuals returning to their locality of origin from previous place of displacement. Please note, the returnee category, for the purpose of DTM data collection, is restricted to individuals who returned to the Location/Bairro of their habitual residence, or an adjacent area based on a free decision. Mozambique displaced persons having returned to districts of origin without having reached their locality of origin are still displaced and as such not counted in the returnee category.

The depiction and use of boundaries, geographic names, and related data shown on maps and included in this report are not warranted to be error free nor do they imply judgment on the legal status of any territory, endorsement or acceptance of such boundaries by IOM.

Creation date: 05 April 2023 | Source: IOM ETT | Feedback: DTMMozambique@iom.int | Displacement.iom.int/Mozambique | @IOM_Mozambique

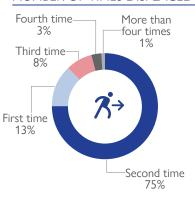




TYPE OF MOVEMENTS

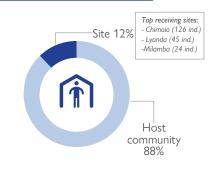


NUMBER OF TIMES DISPLACED

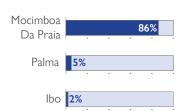


WHERE ARE THEY LIVING

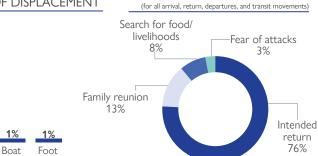
TRIGGERS OF MOVEMENT



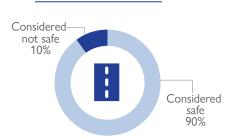
MAIN ARRIVAL DISTRICTS



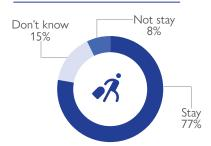
MEANS OF DISPLACEMENT



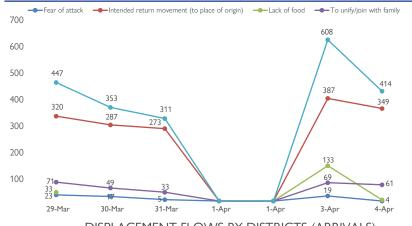
SAFETY OF ROADS



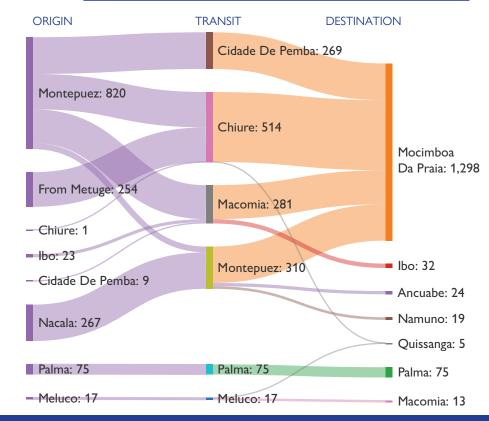
MOVEMENT INTENTIONS



DAILY INDIVIDUALS ON THE MOVE (29th March to 04th April 2023)



DISPLACEMENT FLOWS BY DISTRICTS (ARRIVALS)













Bus













VUI NERABILITIES BY LOCALITY (ARRIVALS)

District/Locality/Site	Total number of Households	Total number of Individuals	Pregnant women	Ederly People (60 years +)	People with disabilty
Mocimboa Da Praia	229	1,298	22	50	27
Mocimboa Da Praia sede	229	1,298	22	50	27
Palma	11	75	3	1	-
Bagala	2	13	1	-	-
Barabarane	5	44	2	1	-
Incularino	4	18	-	-	-
lbo	8	32	-	1	-
Matemo	6	23	-	-	-
Vila do Ibo	2	9	-	1	-
Ancuabe	7	24	-	-	-
Meza	7	24	-	-	-
Namuno	2	19	-	-	-
Cumone A	2	19	-	-	-
Macomia	3	13	-	2	-
Xinavane	3	13	-	2	-
Quissanga	2	5	-	-	-
19 de Outubro	2	5	-	-	-
Grand Total	262	1,466	25	54	27













