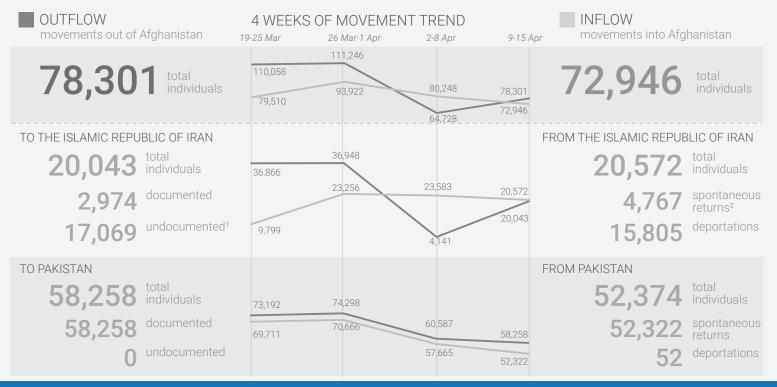


MOVEMENTS IN AND OUT OF AFGHANISTAN

09 April to 15 April 2022

MOVEMENT SUMMARY - AFGHANISTAN TO AND FROM NEIGHBORING COUNTRIES

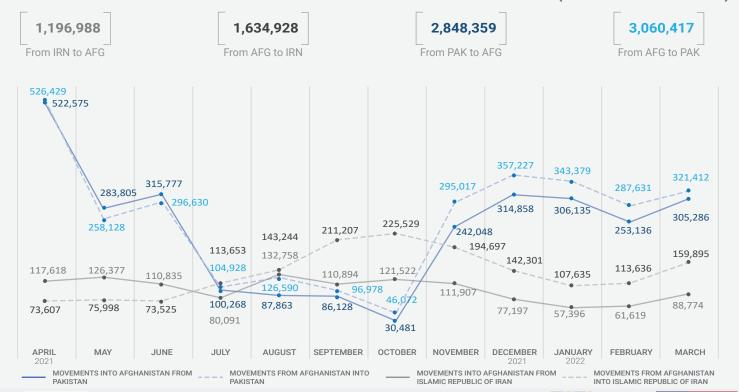
Acknowledging the deep rooted generosity of the people and the governments of Islamic Republic of Iran and Pakistan for hosting millions of Afghan migrants and refugees for over 4 decades, this document captures present mobility and displacement trends between Afghanistan, the Islamic Republic of Iran and Pakistan.



THIS WEEK'S HIGHLIGHTS

- The reporting week witnessed a considerably increased outflow movement between Afghanistan and the Islamic Republic of Iran, with 20,043 individuals leaving Afghanistan compared to 4,141 last week. The inflows reduced from 22,583 last week to 20,572 during this reporting period.
- Crossings between Afghanistan and Pakistan saw a decrease in both outflows and inflows, with an average of 8,323
 outflows per day compared to 8,655 in the previous week and an average of 7,482 inflows per day compared to 8,238 in
 the previous week.

TRENDS OF MOVEMENT IN AND OUT OF AFGHANISTAN IN THE LAST 1 YEAR (APR 2021 - MAR 2022)







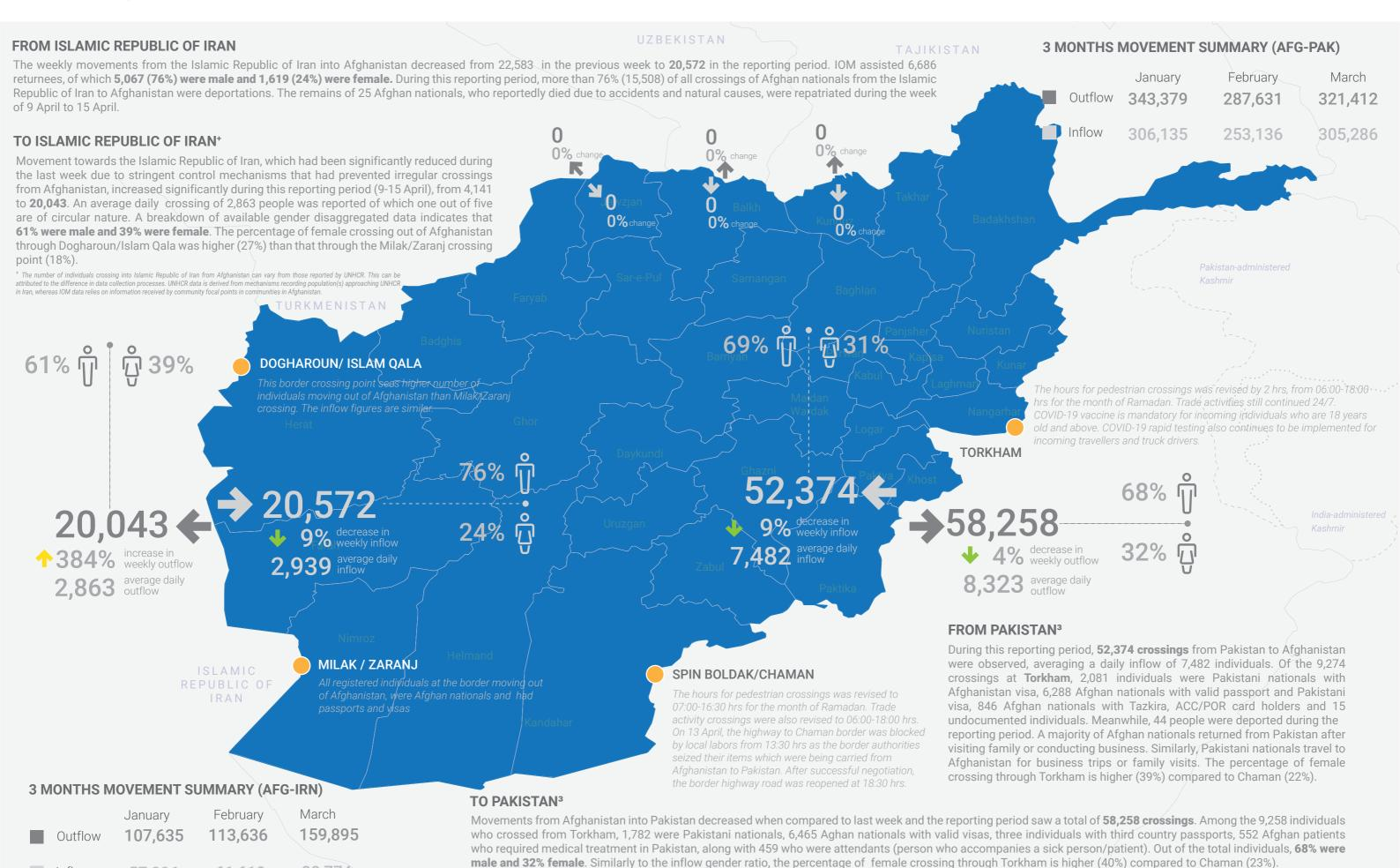








09 April to 15 April 2022



The boundaries and names shown and the designations used on this map do not imply official endorsement or acceptance by IOM.

Line of Control: Dotted line represents approximately the Line of Control in Jammu and Kashmir agreed upon by India and Pakistan.

The final status of Jammu and Kashmir has not yet been agreed upon by the parties

61,619

88,774

57.396

Inflow

^{**}Undocumented individual: An individual of Afghan crigin in Pakistan, an Afghan Citizen Card (ACC), and either a valid Pakistan visa, an Amayesh card, or a valid Iranian visa to remain/stay in Pakistan or the Islamic Republic of Iran.

pontaneous returns: Individuals crossing the border to Afghanistan willingly and without being forced or coerced. These individuals can be documented or undocumented.

The number of individuals crossing into and from Pakistan are based on the compilation of numbers coordinated between IOM Afghanistan and IOM Pakistan. The numbers do not reflect nationalities and may include Afghans, Pakistanis and third country nationals



DISPLACEMENT AND POPULATION MOVEMENT

BASELINE MOBILITY ASSESSMENT (BMA) AND COMMUNITY-BASED NEEDS ASSESSMENT (CBNA)

The BMA assessment tracks mobility, provides information on population estimates, locations and geographic distribution of displaced, return and migrant populations, reasons for displacement, places of origin and periods of displacement. The CBNA documents vulnerabilities and multisectoral needs. Data is collected at the settlement level, through focus group discussions with community focal points and direct observations. **Round 14**⁴ of the BMA and CBNA were conducted in November and December 2021.

IDP ARRIVALS

1,327,474 In 2021 5,832,454 2012 - 2021

Arrival IDPs are Afghans who fled their communities of origin and have arrived in the assessed locations within Afghanistan as a result of, or in order to avoid, the effects of armed conflict, generalized violence, human rights violations, protection concerns, or natural and human-made disasters.

INDIVIDUALS MOVED ABROAD

1,358,770 In 2021 4,519,522 2012 - 2021


Afghans who have moved abroad from the assessed location, regardless of the reason or duration of the expatriation. This category includes individuals in need of international protection, and economic migrants who have left Afghanistan.

INDIVIDUALS RETURNED FROM ABROAD

575,818 In 2021 **5.149,245** 2012 - 2021

Afghans who have returned to the assessed locations after having spent at least six months abroad. This includes both documented and undocumented returnees.

MAIN FINDINGS (As of 31 December 2021)





1,358,770 ln 2021

891,362 66%

66%

Islamic Republic of Iran Pakistan

INDIVIDUALS MOVED ABROAD

259,266 19%

1

165,257 12%

Europe & Turkey

SECURITY INCIDENTS (JULY TO DECEMBER 2021 - RANKED)

Afghan nationals over 18 years old are unemployed in the country



Armed conflict

UNEMPLOYMENT

FINANCE AND ASSETS

51%

4 out of 5



Of households' disposable income

is spent on food purchases

IEDs



Mines/UXOs



Households are

Extortion

INDIVIDUALS RETURNED FROM ABROAD

Pakistan

575,818 ln 2021

304,889 53%

Islamic Republic of Iran

191,81

1

63,360 11%

Europo & Turkov

HEALTH



19%

of all surveyed communities have a health clinic located within the confines of their community

WASH



Reported shortage of water for drinking and agriculture

<u>֓֞֞֞֞</u>֜֓֞֓֓֓֓֓֜֜֜֓֓֓֓֓֓֓֓

(1) 3 (1) 7 (1) 7 (1)

3 out of

lack access to safe latrine facilities

BMA Round 14 report ; CBNA Round 14 report

The boundaries and names shown and the designations used on this map do not imply official endorsement or acceptance by IOM. Line of Control: Dotted line represents approximately the Line of Control in Jammu and Kashmir agreed upon by India and Pakistan. The final status of Jammu and Kashmir has not yet been agreed upon by the parties

Creation date: 29/Mar/2022 | Data sources: IOM DTM, DTM BMA/CBNA, IOM CBR, DoRR | Map data: IOM, OCHA, UNHCR | INDEX: RDH10096 | This document was produced with the financial assistance of the Czech Republic, the European Union, the Government of Japan, the Swiss Cooperation Office and the Government of the United Kingdom. The views expressed herein can in no way be taken to reflect the official opinion of the aforementioned donors.











