

DISPLACEMENT TRACKING MATRIX - Mozambique EMERGENCY TRACKING TOOL (ETT) - Cabo Delgado

DTM Emergency Tracking Tool (ETT) is deployed to track and provide up-to-date information on sudden displacement and other population movements

84%

OF THE REPORTED PEOPLE ON THE MOVE

ARE LIVING WITH THE

HOST COMMUNITY

461

ELDERLY WERE

REPORTED.

REPRESENTING

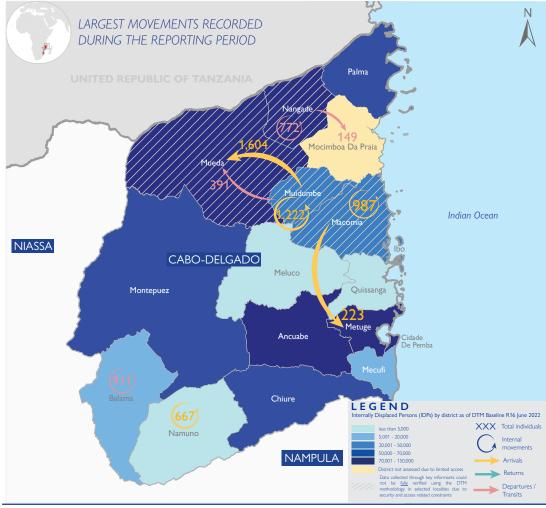
THE LARGEST

VULNERABLE GROUP



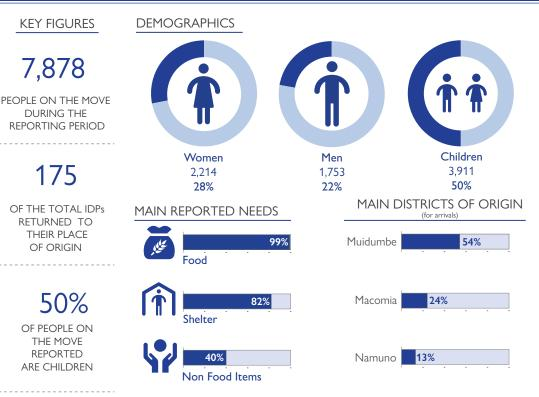
ETT Report: No. 184 / 16 - 22 November 2022

During the reporting period (16 to 22 November 2022), a total of 106 movements were recorded - 68 arrivals (5,332 individuals), 25 departures (2,354 individuals), 1 transit (17 individuals) and 12 returns (175 individuals). The largest arrival movements were recorded in Mueda (1,604 individuals), Muidumbe (1,222 individuals), Macomia (987 individuals), Namuno (657 individuals) and Metuge (377 individuals). The largest departure movements were recorded in Balama (973 individuals), Nangade (859 individuals), and Muidumbe (391 individuals). The largest return movement was observed from Montepuez to Mocimboa da Praia (75 individuals) and within Palma (34 individuals). The only transit movement was observed from Nangade to Mocimboa da Praia (17 individuals). Of the total population, 39 per cent of mobile groups were displaced for the first time, 9 per cent for a second time and 52 per cent were displaced at least three times.



The depiction and use of boundaries, geographic names, and related data shown on maps and included in this report are not warranted to be error free nor do they imply judgment on the legal status of any territory, endorsement or acceptance of such boundaries by IOM.

Creation date: 23 November 2022 | Source: IOM ETT | Feedback: DTMMozambique@iom.int | Displacement.iom.int/Mozambique | @IOM_Mozambique



DEFINITION OF TERMINOLOGIES

PEOPLE ON THE MOVE: Indicative individual movements triggered by conflict/attacks, fear of attacks, search of food/livelihoods, access to humanitarian assistance, natural disaster, intended returns, relocation or family reunification.

TYPES OF MOVEMENT FLOWS: To capture the dynamic characteristics of migration, the ETT categorizes 4 types of movement flows: arrivals, departures and transits and returns. Each category is dependent on the recorded triggers of movement, duration of movement as well as movement intentions.

ARRIVALS: Individuals arriving at the point of assessment with intentions to stay more than 1 month in current

location

• TRANSITS: Individuals arriving at the point of assessment, with an intention to spend less than one month at current location.

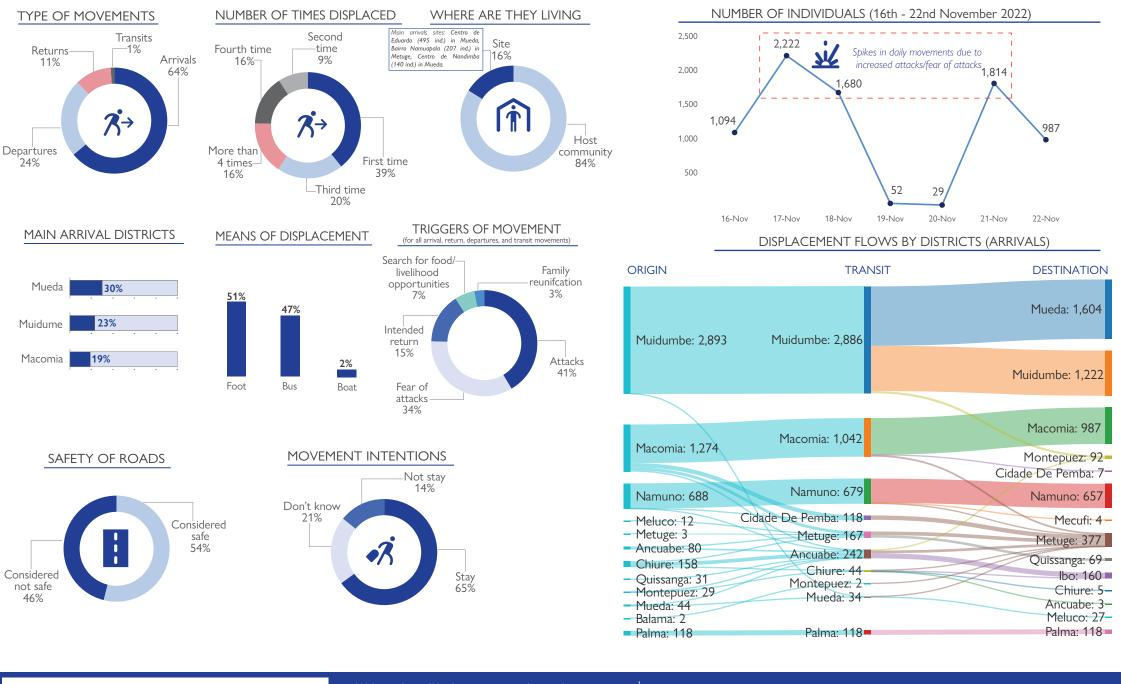
· DEPARTURES: Individuals leaving the point of assessment to another location.

• RETURNS: Individuals returning to their locality of origin from previous place of displacement. Please note, the returnee category, for the purpose of DTM data collection, is restricted to individuals who returned to the Location/-Bairro of their habitual residence, or an adjacent area based on a free decision. Mozambique displaced persons having returned to districts of origin without having reached their locality of origin are still displaced and as such not counted in the returnee category.

When quoting, paraphrasing, or in any other way using the information mentioned in this report, the source needs to be stated appropriately as follows: : "The International Organization for Migration, Displacement Tracking Matrix, November 2022"







SUPPORTED BY: USAC VIEW Coveringent of Feland Rights na hÉirean Coveringent of Feland Development Office Website : https://displacement.iom.int/mozambique Feedback: DTMMozambique@iom.int @IOM_Mozambique When quoting, paraphrasing, or in any other way using the information mentioned in this report, the source needs to be stated appropriately as follows:"The International Organization for Migration, Displacement Tracking Matrix, November 2022"



۲

SUPPORTED BY: USAID

Foreign, Commonwealth Rialtas na hÉireann Government of Irejand

Canada



VULNERABILITIES BY LOCALITY (ARRIVALS)

District/Locality	Number of households	Number of individuals	Number of unaccompanied / separated children	Number of pregnant women	Number of ederly (60 years +)	Number of people with disabilities	Number of people with chronic disease
Mueda	455	1,604	-	30	78	3	-
Centro de Eduardo	229	495	-	7	21	-	-
Centro de Lyanda	8	35	-	1	6	-	-
Centro de Nandimba	45	140	-	5	6	-	-
Idovo	10	68	-	-	5	-	-
Litembo	82	335	-	6	13	-	-
Vila de Mueda	81	531	-	11	27	3	-
Muidumbe	248	1,222	-	13	130	9	2
Chitunda	59	297	-	-	1	-	-
Miteda	177	879	-	13	125	8	1
Muatide	12	46	-	-	4	1	1
Macomia	342	987	-	15	20	9	3
Macomia sede	342	987	-	15	20	9	3
Namuno	164	657	3	58	42	5	-
Milipone	164	657	3	58	42	5	-
Metuge	105	377	-	9	18	1	-
Bairro Namuapala	51	185	-	7	6	1	-
Mieze	54	192	-	2	12	-	-
lbo	43	160	-	1	6	-	2
Matemo	24	80	-	1	1	-	-
Quirimba	3	6	-	-	-	-	-
Vila do Ibo	16	74	-	-	5	-	2
Palma	19	118	-	6	8	-	-
Incularino	19	118	-	6	8	-	-
Montepuez	35	92	-	-	-	-	-
Centro de Namputo	29	60	-	-	-	-	-
Moconi	6	32	-	-	-	-	-
Quissanga	24	69	-	-	7	-	-
19 de Outubro	1	3	-	-	-	-	-
Mussomero	16	57	-	-	6	-	-
Tandanhangue	7	9	-	-	1	-	-
Meluco	8	27	-	-	-	1	-
Meluco sede	8	27	-	-	-	1	-
Cidade De Pemba	1	7	-	-	-	-	-
Paquitequete	1	7	-	-	-	-	-
Chiure	1	5	-	-	-	1	-
Vila de Chiúre	1	5	-	-	-	1	-
Mecufi	1	4	-	1	-	-	-
Sambene	1	4	-	1	-	-	-
Ancuabe	3	3	-	-	2	-	-
Ancuabe sede	3	3	-	-	2	-	-
Grand Total	1,449	5,332	3	133	311	29	7

Website : https://displacement.iom.int/mozambique Feedback: DTMMozambique@iom.int @IOM_Mozambique When quoting, paraphrasing, or in any other way using the information mentioned in this report, the source needs to be stated appropriately as follows: "The International Organization for Migration, Displacement Tracking Matrix, November 2022"

