

DISPLACEMENT TRACKING MATRIX - Mozambique EMERGENCY TRACKING TOOL (ETT)

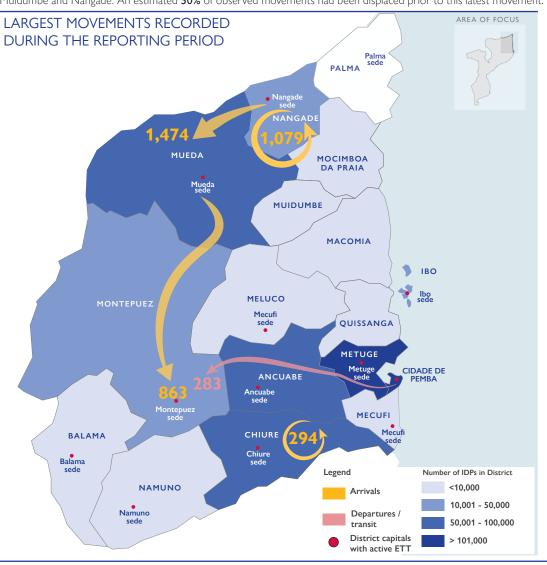


49%

DTM Emergency Tracking Tool (ETT) is deployed to track and provide up-to-date information on sudden displacement and other population movements

ETT Report: No. 113/04 - 10 August 2021

During the reporting period (04 to 10 August 2021), a total of 145 movements were recorded - 128 arrivals (5,484 individuals), 14 departures (736 individuals), and 3 transits (102 individuals). The largest arrivals were recorded in Mueda (1,878 individuals), Nangade (1,079 individuals), Montepuez (1,067 individuals), Cidade de Pemba (628 individuals), Ibo (265 individuals), Metuge (184 individuals), and Chiure (120 individuals). Records note 802 individual movements originating from Palma district. Half of the population (50%) were displaced for the first time following attacks in Muidumbe and Nangade. An estimated 50% of observed movements had been displaced prior to this latest movement.



KEY FIGURES

6,322

PEOPLE ON THE MOVE **DURING THE** REPORTING PERIOD

14%

OF THE IDP MOVEMENTS

ORIGINATED FROM **PALMA**

49%

ARE CHILDREN

MAIN REPORTED NEEDS







58%

OF THE REPORTED IDPs ARE LIVING WITH THE HOST COMMUNITY

244 FI DFRI Y WFRE REPORTED. REPRESENTING THE LARGEST **VULNERABLE GROUP**

Women

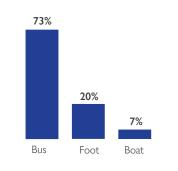
29%







MEANS OF DISPLACEMENT




DEMOGRAPHICS



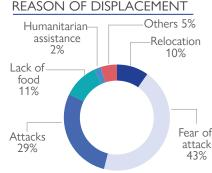
MAIN DISTRICTS OF ORIGIN







REASON OF DISPLACEMENT







Montepuez: 1,067

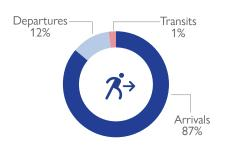
Namuno: 45

Meluco: 31

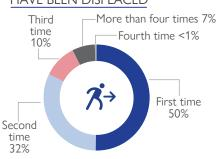
Metuge: 184

Ancuabe: 67


TYPE OF MOVEMENTS



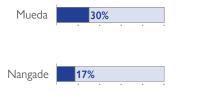
NUMBER OF TIMES IDPs HAVE BEEN DISPLACED



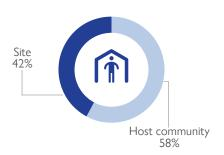
DISPLACEMENT FLOWS BY DISTRICTS (ARRIVALS)



MAIN ARRIVAL DISTRICTS







Mtwara (Tanzânia): 204

From Mocimboa Da Praia: 181

From Chiure: 9

-From Quissanga: 1

-From Meluco: 13

-From Macomia (Chai): 13



Cidade De Pemba: 409

Montepuez: 256





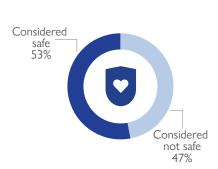


Don't know

26%

SAFETY OF ROADS

Montepuez















Stay 66%





ABOUT THE EMERGENCY TRACKING TOOL (ETT)

Due to the volume and fluidity of population movements in Cabo Delgado, IOM's Displacement Tracking Matrix (DTM) rolled out its Emergency Tracking Tool (ETT) methodology in key areas presenting rapid and important movements of populations, in order to ensure the tracking of population on the move and to identify areas of displacement and settlements, and support the identification of critical needs. Mapping displacement trends on a weekly basis complements the information obtained through other activities of the DTM data collection in the country.

The objective of the Emergency Tracking Tool (ETT) is to collect information on large and sudden population movements. Findings from the Emergency Tracking tool aim to provide support to the Government and the humanitarian community by disseminating data on IDPs for effective humanitarian response planning amongst affected populations.

Emergency tracking teams and enumerators are deployed to Ancuabe, Namuno, Balama, Chiure, Ibo, Mueda, Nangade, Montepuez, Meluco, Mecufi, and Cidade de Pemba districts to collect data on displacement movements on a daily basis. Due to recent attacks, the DTM team has temporarily stopped assessments in Macomia, Muidumbe, Palma and Mocimboa da Praia districts.

VULNERABILITIES BY LOCALITY (ARRIVALS)

| District | Total Individuals | Unaccompanied/Separated Children | Pregnant Women | Ederly | Person with disability |
|-----------------|-------------------|-------------------------------------|----------------|--------|------------------------|
| Ancuabe | 67 | 1 | 1 | 3 | 1 |
| Namcapa | 1 | 1 | - | - | - |
| Natove | 11 | - | - | - | - |
| Ntele | 55 | - | 1 | 3 | 1 |
| Balama | 87 | - | 1 | 1 | 1 |
| Ingonane | 26 | - | - | - | - |
| Marimba A | 11 | - | - | - | - |
| Marimba B | 26 | - | - | 1 | - |
| Ntanta | 22 | - | 1 | - | 1 |
| Ntete | 2 | - | - | - | - |
| Chiure | 120 | - | - | - | - |
| Estação | 11 | - | - | - | - |
| Meriha | 25 | - | - | - | - |
| Micone | 26 | - | - | - | - |
| Muajaja | 8 | - | - | - | - |
| Nahele | 7 | - | - | - | - |
| Namiuta | 43 | - | - | - | - |
| Cidade De Pemba | 628 | - | 1 | 14 | • |
| Alto Gingone | 40 | - | - | 3 | - |
| Cariacó | 189 | - | 1 | 1 | - |
| Ingonane | 55 | - | - | 3 | - |
| Josina Machel | 17 | - | - | 2 | - |
| Mahate | 19 | - | - | 2 | - |
| Maringanha | 177 | - | - | 2 | - |
| Metula | 36 | - | - | - | - |
| Muxara | 9 | - | - | - | - |
| Natite | 86 | - | - | 1 | - |
| Ibo | 265 | 8 | 9 | 13 | 6 |
| Igreja | 12 | - | - | - | - |
| Palussansa | 166 | 8 | 9 | 13 | 6 |
| Quirambo | 71 | - | - | - | - |
| Sucutulo | 16 | - | - | - | - |
| Mecufi | 33 | - | - | 1 | - |
| Maueia | 33 | - | - | 1 | - |
| Meluco | 31 | - | - | 1 | - |

| District | Total Individuals | Children | Pregnant Women | Ederly | Person with disability |
|-------------------|-------------------|----------|----------------|--------|------------------------|
| Minapo | 31 | - | - | 1 | - |
| Metuge | 184 | 2 | 1 | 6 | 4 |
| 1 de Maio | 14 | - | - | - | - |
| 10 Congresso | 52 | - | - | 6 | 3 |
| Bandar | 26 | - | - | - | - |
| Manono | 12 | - | - | - | - |
| Murtua | 1 | 1 | - | - | - |
| Namuapala | 17 | 1 | - | - | 1 |
| Nangua | 18 | - | - | - | - |
| Napai | 28 | - | - | - | - |
| Ngalane | 11 | - | 1 | - | - |
| Ngura | 5 | - | - | - | - |
| Montepuez | 1,067 | 4 | 5 | 43 | 1 |
| Bairro de Upajo | 263 | 1 | - | 9 | - |
| Centro de Massaci | 588 | 3 | 5 | 25 | 1 |
| Centro de Namoma | 216 | - | - | 9 | - |
| Mueda | 1,878 | 7 | 35 | 88 | 3 |
| Eduardo | 224 | 4 | 6 | 13 | - |
| Lilondo | 129 | - | - | 10 | - |
| Namatil | 130 | - | 3 | 6 | - |
| Natsenge | 91 | - | 2 | 8 | - |
| Negomano | 204 | 2 | 3 | 13 | 3 |
| Ntandedi | 698 | 1 | 17 | 25 | - |
| Rovuma | 402 | - | 4 | 13 | - |
| Namuno | 45 | - | - | - | - |
| Cumone A | 24 | - | - | - | - |
| Cumone B | 8 | - | - | - | - |
| Napito | 7 | - | - | - | - |
| Vitória | 6 | - | - | - | - |
| Nangade | 1,079 | 3 | 5 | 31 | 6 |
| Chitunda | 494 | 1 | 3 | 16 | 5 |
| Holota | 60 | 2 | - | 3 | - |
| Ndenganamade | 67 | - | - | - | - |
| Ntanga | 458 | - | 2 | 12 | 1 |
| Grand Total | 5,484 | 25 | 58 | 201 | 22 |

Unaccompanied/Separated December 1997





