

# DISPLACEMENT TRACKING MATRIX - Mozambique EMERGENCY TRACKING TOOL (ETT)

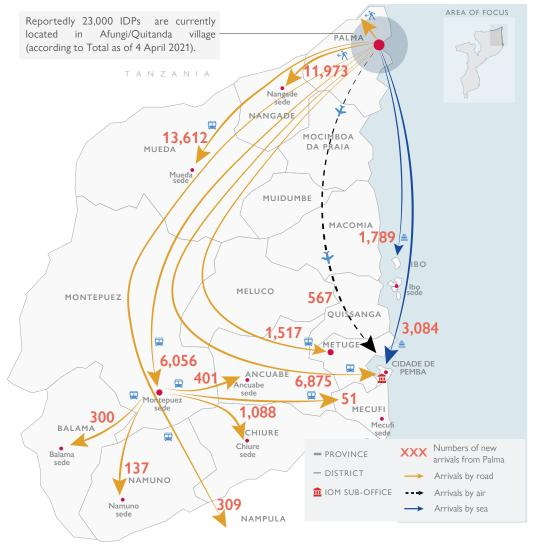


DTM Emergency Tracking Tool (ETT) is deployed to track and provide up-to-date information on sudden displacement and other population movements

ETT Report: No. 79/ 27 March - 12 May 2021 17:00h

Following the recent attacks in Palma Sede, DTM teams in Nangade, Mueda, Montepuez, Mecufi, Ibo and Pemba districts continue to register significant rise in IDP arrivals since 27 March. On the 12th of May 2021, an estimated number of 1,011 IDPs were registered in the receiving districts bringing the total number of IDPs to **47,759** people who have been displaced from Palma. IDPs continue to arrive in Nangade on foot and by bus from Nangade to Mueda, Montepuez, and Pemba.

For live update, click here



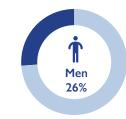
## KEY FIGURES

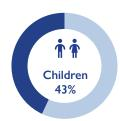
47,759

PEOPLE ON THE MOVE DURING THE REPORTING PERIOD

# Women 31%

**DEMOGRAPHICS** 





**PALMA CRISIS** 

43%

OF THE IDPs REPORTED ARE CHILDREN

588

UNACCOMPANIED/ SEPARATED CHILDREN

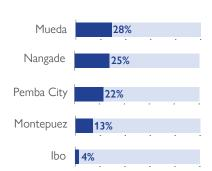








### MAIN ARRIVAL DISTRICTS



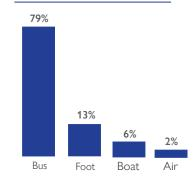
81%

OF THE REPORTED IDPs ARE LIVING WITHIN HOST COMMUNITIES

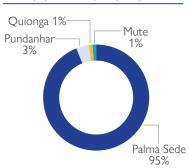
1,581
ELDERLY WERE

REPORTED,
REPRESENTING
THE LARGEST
VULNERABLE GROUP

## MEANS OF DISPLACEMENT



#### LOCALITY OF ORIGIN







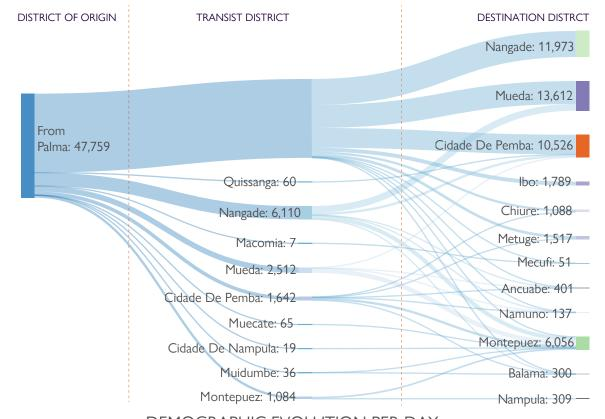
## ABOUT THE EMERGENCY TRACKING TOOL

The objective of the Emergency Tracking Tool (ETT) is to collect information on large and sudden population movements, and to provide support to the Government and th humanitarian community by disseminating data on IDPs for ensuring effective humanitarian response to the affected population. Emergency tracking teams and enumerators are deployed to Cidade de Pemba, Mueda, Meluco, Nangade, Montepuez, Ancuabe, Namuno, Balama, Chiure, Ibo, Metuge and Mecufi districts to collect data on displacement movements on a daily basis.

#### VULNERABILITY BY POSTO OF ARRIVAL

District	Posto	Unaccompanied/ Separated Children	Pregnant Women	Ederly	Person w/ disability
Ancuabe	Ancuabe	0	1	5	1
Ancuabe	Mesa	1	1	1	0
Ancuabe	Metoro	0	0	0	0
Balama	Balama	14	17	8	3
Chiure	Chiure	18	29	51	9
Cidade De Pemba	Cidade De Pemba	44	72	317	15
Ibo	Ibo	52	24	108	7
Mecufi	Mecufi	0	0	0	0
Mecufi	Murrebue	0	1	0	0
Metuge	Metuge	17	13	28	17
Montepuez	Mapupulo	21	20	99	6
Montepuez	Montepuez	62	53	296	26
Montepuez	Namanhumbir	1	0	0	0
Mueda	Mueda	36	212	250	28
Mueda	Negomano	8	14	13	0
Nampula	Cidade De Nampula	0	0	0	0
Namuno	Namuno	0	3	0	3
Nangade	Nangade	314	242	405	90
Grand Total		588	702	1581	205

# DISPLACEMENT FLOWS BY DISTRICTS (ARRIVALS)



# DEMOGRAPHIC EVOLUTION PER DAY

