

OROMIA REGION - KEY FINDINGS

LOCATION AND CAUSE OF DISPLACEMENT:

777,665 displaced individuals comprising 126,920 households in 418 displacement sites were identified in Oromia region*. These figures represent an increase of 5,423 in the total individuals (+0.70%) an increase of 1,938 households(+1.55%) and 49 sites (+13.28%) since round 8 (November/December 2017). No new sites were identified in 2018. 84.69% sites opened in 2017. Conflict was the primary cause of displacement for an estimated 84% of the displaced population.

DEMOGRAPHICS: 51% of displaced individuals were female and 49% were male. 57% were younger than 18 years old. 5% were over 60 years old.

SHELTER: 40 sites reported that over 25% of households were living in shelters that were below standard.

WASH: Only 16 sites meet SPHERE standards of access to over 15 liters of water per person per day. 238 (57%) displacement sites reported having no toilets.

FOOD, NUTRITION AND LIVELIHOODS: 44 (11%) sites, representing 133,181 individuals, reported no access to food. 79% of sites reported that IDPs did not have access to income generating activities.

HEALTH: Pneumonia was the primary health concern in this round of data collection with 138 sites reporting this.

EDUCATION: In 47% of sites 50% or less of the children on site are attending school. Formal primary school education is available at 317 sites. Alternative basic education (ABE) is available at 16 sites.

COMMUNICATION: 42% of sites reported that site management were IDPs primary source of information followed by local leader at 27% of sites. Figure 1 illustrates trends in stock totals of displacement in the region over time compared to recent displacement. Figure 2 shows IDP numbers dissagregated by cause over time.

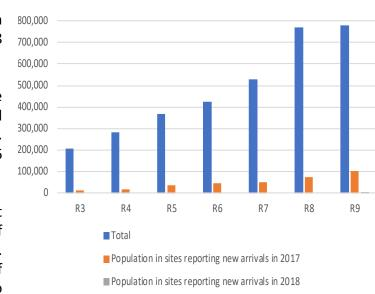


Figure 1: Trends in stock totals of displacement and new displacements from 2017 and 2018

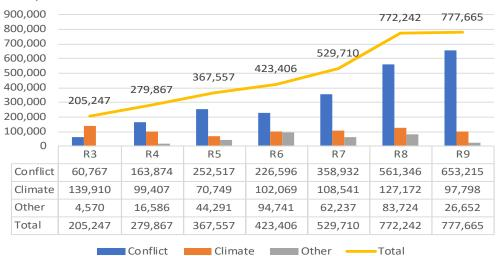


Figure 2: IDPs by cause of displacement by round

DISPLACEMENT TRACKING MATRIX (DTM) OROMIA REGION ETHIOPIA

ROUND 9: JANUARY - FEBRUARY

MOBILITY TRENDS AND CAUSE OF DISPLACEMENT

At 16 of the 416 sites new IDP arrivals were recorded in 202018. At 211 sites, new arrivals arrivals were recorded in 2017.

None of the sites identified opened in 2018 but 84.69% opened between January and December 2017. 15.31% of sites opened before 2017.

Figure 3 shows the number of IDPs displaced by zone and cause of displacement. Figure 4 shows the distribution of IDPs by driver of displacement and time of displacement.

72.32% of IDPs in Oromia region are internally displaced within the region. Of the IDPs displaced within Oromia region, 63.34% were displaced within their zone of origin.

31% (239303) IDPs had reportedly been previously displaced. IDPs from 34 (8%) sites were leaving the site. Of these, IDPs from 33 sites were going to the nearest village and IDPs from 0 sites intended to return to their place of origin.

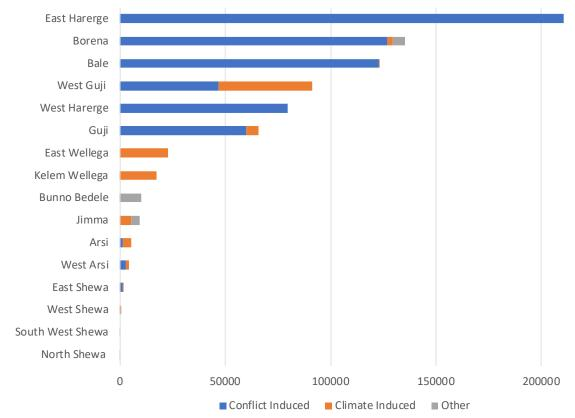


Figure 3: IDPs displaced by zone and cause of displacement

	Conf	lict	Clima	ate	Other		
Site start date	Total affected	% total population in sites reporitng new arrivals 2017-2018	Total affected	% total population in sites reporitng new arrivals 2017- 2018	Total affected	% total population in sites reporitng new arrivals 2017-2018	
Before 2017	87,828	8%	88,493	7%	7,400	2%	
Drunig 2017	565,384	15%	9,305	15%	19,252	12%	

Figure 4: Distribution of IDPs by cause of displacement and time of displacement



DURABLE SOLUTIONS, VOULNERABILITIES AND DEMOGRAPHICS

At 55.26% of sites IDPs foresaw a resolution to their displacement, while IDPs at 43.78% of sites did not. At the remaining sites key informants either did not know (0.96%), or were not asked the question in a previous round.

At 27.99% of sites IDPs prefer reintegration as a durable solution to their displacement while 55.26% prefer relocation and 16.27% site prefer return. At 0.48% this information is unknow.

Figure 5 shows the percentage of sites reporting various obstacles to returns, while figure 6 shows support IDPs need to return or reintegrate.

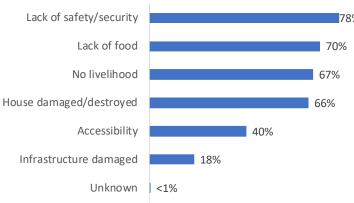


Figure 5: % Sites reporting obstacles to return

The demographic breakdown is shown in figure 7. Individuals with specific vulnerabilities were also reported at displacement sites and are represented in figure 8.

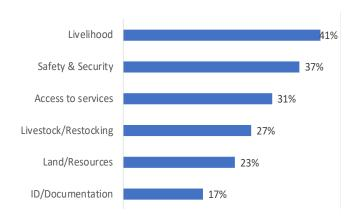


Figure 6: % Sites by support needed to return or reintegrate

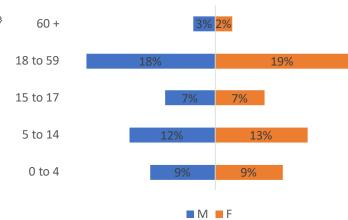


Figure 7: Demographic breakdown

Special Voulnerabilities	# Individuals
Pregnant girls # under 18	254
Pregnant Women # over 18	13,356
Breastfeeding Mothers #	24,050
Persons w/ Disabilities # under 18	684
Persons w/ Disabilities # over 18	1,152
Persons w/ Chronic Diseases/Serious Medical Conditions	645
Members of religious minorities #	772
Members of ethnic minorities #	98
Elderly Persons without care givers	10,222
Unaccompanied Children	238
Separated Children	652
Orphaned Children	336
Single-female headed Households	11,240
Single-male headed Households	2,665
Child headed Households	61
Elderly headed Households	7,191

Figure 4: Voulnerable populations



INCREASE DECREASE

NEW

UNCOVERED/CLOSED

NO CHANGE

7000	Monada	Displacement Bassan		Round 9		0/ shange in actions to d # of IIIIs		Round 8	
Zone	Woreda	Displacement Reason	HHs	Individuals	Sites	% change in estimated # of HHs	HHs	Individuals	Sites
Arsi	Amigna	Conflict	42	121	1	+31.25%	32	116	1
Arsi	Bele Gesgar	Conflict	31	93	1	+6.90%	29	72	1
Arsi	Degeluna Tijo	Conflict	39	105	1	+14.71%	34	99	1
Arsi	Degeluna Tijo	Other	-	-	-	UNCOVERED/CLOSED	1,203	6,015	8
Arsi	Gololcha Arsi	Climate Induced	617	3,085	6	-21.60%	787	3,935	6
Arsi	Gololcha Arsi	Conflict	30	99	1	NO CHANGE	-	-	-
Arsi	Hitosa	Conflict	25	65	1	+4.17%	24	58	1
Arsi	Jeju	Conflict	28	72	1	+7.69%	26	57	1
Arsi	Merti	Conflict	20	81	1	NO CHANGE	-	-	-
Arsi	Munessa	Other	180	900	2	-71.70%	636	3,180	3
Arsi	Robe	Conflict	127	308	3	+4.10%	122	301	3
Arsi	Seru	Climate Induced	-	-	-	UNCOVERED/CLOSED	64	320	1
Arsi	Shirka	Conflict	80	398	1	-61.54%	208	396	1
Arsi	Sude	Conflict	27	70	1	-12.90%	31	75	1
Arsi	Tena	Conflict	26	65	1	+23.81%	21	67	1
Arsi Total			1,272	5,462	21	-60.46%	3,217	14,691	29
Bale	Berbere	Climate Induced	42	103	1	+10.53%	38	83	1
Bale	Dawe Kachen	Conflict	962 7,085		5	+314.66%	232	1,826	1
Bale	Dawe Serar	Conflict	2,274 15,453		4	+34.96%	1,685	11,285	2



7000	Monada	Displacement Bassan		Round 9		0/ about 5 in action at all # of 1111a		Round 8	
Zone	Woreda	Displacement Reason	HHs	Individuals	Sites	% change in estimated # of HHs	HHs	Individuals	Sites
Bale	Delo Mena	Conflict	-	-	-	UNCOVERED/CLOSED	728	7,073	1
Bale	Gura Damole	Conflict	1,397	7,671	2	+148.58%	562	2,992	1
Bale	Lege Hida	Conflict	3,844	26,329	2	NO CHANGE	3,844	26,335	4
Bale	Meda Welabu	Conflict	3,610	29,953	5	+5.99%	3,406	27,262	3
Bale	Mena	Conflict	969	7,556	1	NEW	-	-	-
Bale	Rayitu	Conflict	2,631	13,829	4	NO CHANGE	2,631	14,229	4
Bale	Seweyna	Conflict	2,587	15,113	5	+45.99%	1,772	9,599	3
Bale Total			18,316	123,092	29	+22.94%	14,898	100,684	20
Borena	Arero	Conflict	1,842	14,432	5	+15.92%	1,589	11,679	5
Borena	Dhaas	Climate Induced	362	2,426	1	-6.46%	387	3,135	1
Borena	Dhaas	Conflict	2,249	16,668	3	NO CHANGE	2,249	17,363	3
Borena	Guchi	Conflict	4,512	34,446	6	-2.00%	4,604	36,375	3
Borena	Guchi	Other	-	-	-	UNCOVERED/CLOSED	1,141	9,980	5
Borena	Moyale	Conflict	3,121	23,234	4	+106.42%	1,512	9,828	4
Borena	Moyale	Other	693	5,995	2	-70.64%	2,360	19,218	3
Borena	Wachile	Climate Induced	-	-	-	UNCOVERED/CLOSED	630	6,203	2
Borena	Wachile	Conflict	4,520	38,108	8	-11.48%	5,106	39,915	7
Borena	Wachile	Other	-	-	-	UNCOVERED/CLOSED	3,101	25,492	6
Borena Total			17,299	135,309	29	-23.72%	22,679	179,188	39
Bunno Bedele	Chwaka	Conflict	51	255	1	NEW	-	-	-



7	VA/a u a da	District Description		Round 9		0/ shares in setiments d # sf 1111s		Round 8	
Zone	Woreda	Displacement Reason	HHs	Individuals	Sites	% change in estimated # of HHs	HHs	Individuals	Sites
Bunno Bedele	Dedesa	Other	628	2,614	2	-8.19%	684	3,668	2
Bunno Bedele	Mako	Other	984	7,284	3	NO CHANGE	984	6,354	3
Bunno Bedele Total			1,663	10,153	6	-0.30%	1,668	10,022	5
East Harerge	Babile	Conflict	1,830	9,150	16	+59.41%	1,148	5,734	13
East Harerge	Bedeno	Conflict	396	1,391	5	+35.62%	292	1,458	7
East Harerge	Chinaksen	Conflict	4,456	23,883	33	+14.52%	3,891	17,272	25
East Harerge	Deder	Conflict	3,758	18,790	29	+9.85%	3,421	17,117	27
East Harerge	Fedis	Conflict	3,316	16,579	10	+2.41%	3,238	10,598	9
East Harerge	Garo Muti	Conflict	380	1,900	4	+43.94%	264	997	3
East Harerge	Girawa	Conflict	354	1,715	4	+101.14%	176	883	5
East Harerge	Golo Oda	Conflict	34	171	1	NEW	-	-	-
East Harerge	Goro Gutu	Conflict	1,053	5,265	11	+72.62%	610	3,049	9
East Harerge	Gursum	Conflict	2,110	10,545	30	+30.01%	1,623	5,524	20
East Harerge	Harar Town	Conflict	906	4,530	1	-13.55%	1,048	4,531	1
East Harerge	Haro Maya	Conflict	226	1,130	5	+28.41%	176	662	3
East Harerge	Jarso	Conflict	1,354	8,100	2	-64.32%	3,795	18,975	2
East Harerge	Kersa	Conflict	619	3,095	1	+128.41%	271	841	2
East Harerge	Kombolcha	Conflict	32	160	1	-23.81%	42	118	1
East Harerge	Kumbi	Conflict	10,382	51,911	5	-30.67%	14,974 74,8		5
East Harerge	Kurfa Chele	Conflict	85	207	1	+304.76%	21	104	1



Zone	Woreda	Displacement Reason		Round 9		% change in estimated # of UUc		Round 8	
Zone	vvoreda	Displacement Reason	HHs	Individuals	Sites	% change in estimated # of HHs	HHs	Individuals	Sites
East Harerge	Malka Balo	Conflict	736	3,680	7	+1500.00%	46	290	1
East Harerge	Meta	Conflict	1,196	5,980	3	+88.64%	634	2,379	2
East Harerge	Meyu Muluke	Conflict	6,907	34,535	2	NO CHANGE	6,907	34,535	2
East Harerge	Midega Tola	Conflict	1,574	7,871	10	+17.38%	1,341	9,230	6
East Harerge Total			41,704	210,588	181	-5.04%	43,918	209,165	144
East Shewa	Adama	Climate Induced	-	-	-	UNCOVERED/CLOSED	76	380	1
East Shewa	Adama	Conflict	296	1,161	2	-53.24%	633	3,165	2
East Shewa	Fentale	Climate Induced	119	585	1	-60.07%	298	1,490	4
East Shewa Total			415	1,746	3	-58.79%	1,007	5,035	7
East Wellega	Diga	Climate Induced	929	4,317	2	-49.89%	1,854	10,568	2
East Wellega	Sasiga	Climate Induced	4,319	18,616	8	NO CHANGE	4,319	23,362	3
East Wellega Total			5,248	22,933	10	-14.98%	6,173	33,930	5
Guji	Aga Wayu	Other	400	3,431	6	NO CHANGE	400	3,431	6
Guji	Girja (Harenfema)	Other	80	412	1	NO CHANGE	80	560	1
Guji	Goro Dola	Conflict	44	167	1	+46.67%	30	206	1
Guji	Gumi-Eldelo	Conflict	4,630	34,559	11	+5.47%	4,390	37,989	11
Guji	Liben	Conflict	2,772	22,885	8	-3.75%	2,880	25,135	8
Guji	Negele City Administration	Conflict	250	1,950	1	+25.00%	200	1,820	1
Guji	Odo Shakiso	Conflict	74	480	1	NEW	-	-	-
Guji	Saba Boru	Other	240	2,060	3	+9.09%	220	1,870	3



7	Moveda	Disulation and Bassan		Round 9		0/ shares in actions to d # of IIIIs		Round 8	
Zone	Woreda	Displacement Reason	HHs	Individuals	Sites	% change in estimated # of HHs	HHs	Individuals	Sites
Guji Total			8,490	65,944	32	+3.54%	8,200	71,011	31
Jimma	Botor Tollay	Climate Induced	1,167	5,143	6	NO CHANGE	1,167	5,143	6
Jimma	Kersa	Other	689	3,956	7	NO CHANGE	689	3,956	7
Jimma	Seka Chekorsa	Climate Induced	21	83	1	+5.00%	20	76	1
Jimma	Shebe Sambo	Climate Induced	25	234	1	+4.17%	24	162	1
Jimma Total			1,902	9,416	15	+0.11%	1,900	9,337	15
Kelem Wellega	Anfilo	Climate Induced	2,447	17,325	3	NO CHANGE	2,447	15,842	3
Kelem Wellega	Dale Sadi	Conflict	21	27	1	NEW	-	-	-
Kelem Wellega Total			2,468	17,352	4	+0.86%	2,447	15,842	3
North Shewa (R4)	Kuyu	Conflict	33	52	1	+32.00%	25	125	1
North Shewa (R4) Total			33	52	1	+32.00%	25	125	1
South West Shewa	Ilu	Climate Induced	_	-	-	UNCOVERED/CLOSED	21	105	1
South West Shewa	Waliso	Conflict	32	109	1	+10.34%	29	145	1
South West Shewa	Wenchi	Conflict	37	77	1	+15.63%	32	160	1
South West Shewa Total			69	186	2	-15.85%	82	410	3
West Arsi	Adaba	Climate Induced	34	170	1	-5.56%	36	180	1
West Arsi	Adaba	Conflict	91	248	1	+35.82%	67	335	1
West Arsi	Dodola	Conflict	46	220	1	+27.78%	36	180	1
West Arsi	Gedeb Asasa	Conflict	109	545	2	+6.86%	102	508	2
West Arsi	Kofele	Conflict	68	340	1	+47.83%	46	230	1



7000	Morada	Displacement Bassan		Round 9		0/ change in orthwated # of IIIIc		Round 8	
Zone	Woreda	Displacement Reason	HHs	Individuals	Sites	% change in estimated # of HHs	HHs	Individuals	Sites
West Arsi	Kore	Conflict	33	103	1	+10.00%	30	150	1
West Arsi	Shalla	Climate Induced	241	1,200	6	+26.84%	190	920	6
West Arsi	Shalla	Conflict	26	54	1	NEW	-	-	-
West Arsi	Shashemene Town	Conflict	57	285	1	NEW	-	-	-
West Arsi	Shashemene Zuria	Conflict	48	240	1	+41.18%	34	180	1
West Arsi	Siraro	Conflict	176	880	2	-0.56%	177	885	2
West Arsi Total			929	4,285	18	+29.39%	718	3,568	16
West Guji	Abaya	Climate Induced	1,017	7,857	2	+1.50%	1,002	7,664	2
West Guji	Dugeda Dawa	Climate Induced	56	490	1	+9.80%	51	548	1
West Guji	Galana	Climate Induced	2,680	22,158	4	-24.89%	3,568	28,587	3
West Guji	Galana	Conflict	3,778	31,746	7	+213.01%	1,207	9,789	3
West Guji	Melka Soda	Climate Induced	2,026	13,891	5	+8.46%	1,868	18,469	5
West Guji	Suro Barguda	Conflict	1,440	15,080	7	+80.00%	800	6,406	6
West Guji Total			10,997	91,222	26	+29.44%	8,496	71,463	20
West Harerge	Bordode	Conflict	2,815	14,075	11	+14.76%	2,453	12,265	10
West Harerge	Chiro Zuria	Conflict	726	3,630	1	-22.27%	934	4,670	1
West Harerge	Daro Lebu	Conflict	1,475	7,378	7	+1052.34%	128	641	1
West Harerge	Doba	Conflict	668	3,342	2	-16.19%	797	3,985	3
West Harerge	Habro	Conflict	70	350	1	NEW	-	-	-
West Harerge	Hawi Gudina	Conflict	4,626	23,130	3	NEW	-	-	-



7000	M/avada	Displacement Bassan		Round 9		0/ shange in actions to d # of IIIIs		Round 8	
Zone	Woreda	Displacement Reason	HHs	Individuals	Sites	% change in estimated # of HHs	HHs	Individuals	Sites
West Harerge	Mesela	Conflict	646	3,230	1	-9.01%	710	3,550	1
West Harerge	Mieso	Conflict	4,286	21,430	10	+15.00%	3,727	18,635	10
West Harerge	Tulo	Conflict	594	2,940	1	-14.04%	691	3,455	1
West Harerge Total			15,906	79,505	37	+68.50%	9,440	47,201	27
West Shewa	Ambo Zuria	Conflict	66	113	1	+73.68%	38	190	1
West Shewa	Dendi	Conflict	39	64	1	+44.44%	27	135	1
West Shewa	Jeldu	Climate Induced	23	115	1	NEW	-	-	-
West Shewa	Jeldu	Conflict	81	128	1	+65.31%	49	245	2
West Shewa Total			209	420	4	+83.33%	114	570	4
Climate Induced Su	m		16,125	97,798	50	-14.44%	18,847	127,172	51
Conflict Sum			106,901	653,215	342	+12.96%	94,637	561,346	271
Other Sum			3,894	26,652	26	-66.13%	11,498	83,724	47
Grand Total		126,920	777,665	418	+1.55%	124,982	772,242	369	

Inaccessible Sites in Somali Region Round 9

Zone	Woreda	Site Name	Site ID	нн	Individuals	Driver	Round of last assessment
Guji	Aga Wayu	Bore Ubeti	OR295	100	890	Other	8
Guji	Aga Wayu	Chekat Kojoha	OR296	100	895	Other	8
Guji	Aga Wayu	Badesa Ulaulo	OR297	100	815	Other	8
West Harerge	Bordode	Gumbi	OR330	198	990	Conflict	8
Guji	Liben	Andereka	OR344	500	4550	Conflict	8
Guji	Liben	Jebaba	OR349	680	5542	Conflict	8
Guji	Liben	Keyno	OR351	580	4930	Conflict	8
West Guji	Suro Barguda	Agansa	OR377	60	504	Conflict	8
East Harerge	Chinaksen	Gola Wachu	OR439	200	1000	Conflict	6



Zone	Woreda	Site Name	Site ID	нн	Individuals	Driver	Round of last assessment
West Harerge	Bordode	Torban	OR453	265	1325	Conflict	8
Guji	Aga Wayu	Buri Karo	OR459	30	260	Other	8
Guji	Aga Wayu	Dawa	OR462	30	241	Other	8
Guji	Aga Wayu	Wacu Dima	OR465	40	330	Other	8
West Arsi	Shalla	Sade Guge	OR486	20	100	Flash Flood	8
Borena	Guchi	Anna Darimu	OR529	1357	9329	Conflict	8
East Harerge	Chinaksen	Walensu	OR640	65	343	Conflict	8



ABOUT DTM

DTM GLOBAL

The Displacement Tracking Matrix (DTM) is a system to track and monitor displacement and population mobility. It is designed to regularly and systematically capture, process and disseminate information to provide a better understanding of the movements and evolving needs of displaced populations, whether on site or en route. More information is available at www.globaldtm.info.

DTM IN ETHIOPIA

In Ethiopia, data is collected at zone, woreda and site level. Since September 2016, nine rounds of assessments have been completed. The DTM programme is implemented in close collaboration with the National Disaster Risk Management Commission, regional, zonal and woreda counterparts and DTMs implementing partner, the Danish Refugee Council (DRC).

METHODOLOGY

IOM's DTM team composed of enumerators from IOM and DRC were deployed across the country to collect the data. The process involved the following steps:

Zone level: Interviews with key informants from

the Disaster Prevention and Preparedness Office tool based on the age range and sex of the household (DPPO), community representatives, and the education and health offices collect Information the site. including (among others) estimated caseload of displaced population, identification of woredas within the zone that host displaced populations, reason for displacement, time of arrival of IDPs and location of origin.

Woreda level: Information is collected from key woreda informants and includes (among others) estimated length of stay, number of displaced households and individuals at woreda level, displaced population by type of temporary settlements and approximate locations of identifiable displacement sites. The information is used to plan site assessments.

Site assessments: In-depth IDP site assessments capture detailed information through key informant interviews, direct observation and focus group discussions with male, female, elderly, children and IDP representatives. Data on available services by sector, accessibility constraints, exact type, location and name of the site, place of origin of IDPs, estimated size and type of the site and most common type of shelter are captured. Age and gender disaggregation for the site is extrapolated using a demographic calculator

members of 20 randomly selected households from

For more information:

Mr. Dessalegn Gurmessa National Program Officer-IM/DTM – IOM Ethiopia gdessalegn@iom.int

Ms. Nikki Herwanger **DTM Information** Management Officer - IOM Ethiopia nherwanger@iom.int





Swiss Agency for Development and Cooperation SDC



ANNEX I : INTERN	IAL DISPLACEMENTS IN	OROMIA REG	GION AS OF FEB	RUARY 2018								
Zone	Woreda	Sex			Age Groups			Total	HHs	Site Open Date	Cause	Duration
20116	Worcaa	Jex	Infants (0-4 y)	Children (5-14 y)	Youth (15-17 y)	Adults (18-59 y)	Elderly (60 +y)	Total	11113	Site Open Date	cause	Duration
Arsi	Amigna	Male	8	16				66	42	18-Sep-17	Conflict	During 2017
Arsi	Amigna	Female	6	20		_		55				
Arsi	Bele Gesgar	Male	10	9				56	31	20-Sep-17	Conflict	During 2017
Arsi	Bele Gesgar	Female	8	10	3			37				
Arsi	Degeluna Tijo	Male	13	9		35		57	39	19-Sep-17	Conflict	During 2017
Arsi	Degeluna Tijo	Female	14	2	2			48				
Arsi	Gololcha Arsi	Male	322	424	242		70	1,535	617	01-May-16	Flash Flood	Before 2017
Arsi	Gololcha Arsi	Female	351	455	202		50	1,550		,		
Arsi	Gololcha Arsi	Male	4	11	7			49	30	18-Sep-17	Conflict	During 2017
Arsi	Gololcha Arsi	Female	8	19	4	_		50		<u>'</u>		
Arsi	Hitosa	Male	6	9	2			42	25	21-Sep-17	Conflict	During 2017
Arsi	Hitosa	Female	6	3	-	14		23		<u>'</u>		
Arsi	Jeju	Male	7	1	-	37		46	28	19-Sep-17	Conflict	During 2017
Arsi	Jeju	Female	9	5		12		26				
Arsi	Merti	Male	5	17		28		50	20	13-Sep-17	Conflict	During 2017
Arsi	Merti	Female	6	12		13		31				
Arsi	Munessa	Male	86	124	60		37	494	180	01-Dec-16	Other	Before 2017
Arsi	Munessa	Female	56	94	44		35	406				
Arsi	Robe	Male	24	30	4			161	127	19-Sep-17	Conflict	During 2017
Arsi	Robe	Female	33	42	7		-	147				
Arsi	Shirka	Male	54	20	3		-	267	80	17-Sep-17	Conflict	During 2017
Arsi	Shirka	Female	32	11	6			131		<u>'</u>		
Arsi	Sude	Male	7	7	2			42	27	19-Sep-17	Conflict	During 2017
Arsi	Sude	Female	5	10		13		28				
Arsi	Tena	Male	5	4	-	26		36	26	19-Sep-17	Conflict	During 2017
Arsi	Tena	Female	5	10	1	13		29		'		
Arsi Total			1,090	1,374	603	2,198	197	5,462	1,272			
Bale	Berbere	Male	10	6	8	-		59	42	24-Aug-17	Drought	During 2017
Bale	Berbere	Female	8	8	12			44				
Bale	Dawe Kachen	Male	91	110	164			913	232	12-Sep-17	Conflict	During 2017
Bale	Dawe Kachen	Female	110	91	109		73	913				
Bale	Dawe Kachen	Male	64	112	143		80	750	215	16-Dec-17	Conflict	During 2017
Bale	Dawe Kachen	Female	64	128	191		80	846				
Bale	Dawe Kachen	Male	156	117	136		98	897	248	21-Dec-17	Conflict	During 2017
Bale	Dawe Kachen	Female	156	175	195			1,052				+
Bale	Dawe Kachen	Male	30	66	52			370	130	25-Dec-17	Conflict	During 2017
Bale	Dawe Kachen	Female	44	44	66			368				+
Bale	Dawe Kachen	Male	59	88	10		29	440	137	27-Dec-17	Conflict	During 2017
Bale	Dawe Kachen	Female	78	107	49		39	536				+
Bale	Dawe Serar	Male	540	648	972		432	5,400	1,588	01-Jan-16	Conflict	Before 2017
Bale	Dawe Serar	Female	648	540	648			5,400				-
Bale	Dawe Serar	Male	119	119	95		47	641	198	17-Oct-17	Conflict	During 2017
Bale	Dawe Serar	Female	48	119	107			547				+
Bale	Dawe Serar	Male	213	160	186			1,224	327	25-Nov-17	Conflict	During 2017
Bale	Dawe Serar	Female	213	239				1,436				+
Bale	Dawe Serar	Male	32	56				378	161	16-Dec-17	Conflict	During 2017
Bale	Dawe Serar	Female	32	65				427				+
Bale	Gura Damole	Male	299	299	239			1,615	562	07-Sep-17	Conflict	During 2017
Bale	Gura Damole	Female	120	299				1,377		·		+ -
Bale	Gura Damole	Male	655	608				2,479	835	16-Sep-17	p-17 Conflict	During 2017
Bale	Gura Damole	Female	515	515				2,200		· .		
Bale	Lege Hida	Male	387	332	387	1,106	221	2,433	821	21-Mar-17	Conflict	During 2017

	NAL DISPLACEMENTS IN				Age Groups							
Zone	Woreda	Sex	Infants (0-4 y)	Children (5-14 y)	Youth (15-17 y)	Adults (18-59 v)	Elderly (60 +y)	Total	HHs	Site Open Date	Cause	Duration
Bale	Lege Hida	Female	443	553	553	1,272	277	3,098				
Bale	Lege Hida	Male	1,248	1,040	1,456	5,615	1,040	10,399				
Bale	Lege Hida	Female	1,248	1,040	1,248	5,823	1,040	10,399	3,023	01-Nov-17	Conflict	During 2017
Bale	Meda Welabu	Male	392	687	883	2,159	491	4,612	4 200	00 1 . 47	C - d'-i	D :: 2017
Bale	Meda Welabu	Female	392	785	1,177	2,355	491	5,200	1,206	08-Jun-17	Conflict	During 2017
Bale	Meda Welabu	Male	383	320	447	1,726	320	3,196	700	10.0-+ 17	Cfi:-+	D
Bale	Meda Welabu	Female	383	320	383	1,790	320	3,196	799	18-Oct-17	Conflict	During 2017
Bale	Meda Welabu	Male	466	292	466	1,340	233	2,797	729	22 Oct 17	Conflict	During 2017
Bale	Meda Welabu	Female	525	583	466	1,340	117	3,031	729	23-Oct-17	Conflict	During 2017
Bale	Meda Welabu	Male	135	161	242	700	108	1,346	304	22-Dec-17	Conflict	During 2017
Bale	Meda Welabu	Female	161	135	161	780	108	1,345	304	22-Det-17	Commict	During 2017
Bale	Meda Welabu	Male	523	523	418	1,151	209	2,824	572	39 Doc 17	Conflict	During 2017
Bale	Meda Welabu	Female	209	523	471	941	262	2,406	3/2	28-Dec-17	Commict	During 2017
Bale	Mena	Male	982	680	680	1,058	302	3,702	969	28-Oct-16	Conflict	Before 2017
Bale	Mena	Female	1,058	831	680	1,058	227	3,854	909	28-001-16	Commict	Belore 2017
Bale	Rayitu	Male	248	559	435	1,614	248	3,104	1,042	11-Mar-16	Conflict	Before 2017
Bale	Rayitu	Female	373	373	559	1,677	124	3,106	1,042	11-iviai-10	Commet	Belore 2017
Bale	Rayitu	Male	261	261	209	575	105	1,411	633	02-Apr-17	Conflict	During 2017
Bale	Rayitu	Female	105	261	235	470	131	1,202	033	02-Apr-17	Commet	During 2017
Bale	Rayitu	Male	138	310	241	896	138	1,723	696	09-Apr-17	Conflict	During 2017
Bale	Rayitu	Female	207	207	310	930	69	1,723	030	03 Apr 17	Commet	During 2017
Bale	Rayitu	Male	94	140	16	405	47	702	260	06-Sep-17	Conflict	During 2017
Bale	Rayitu	Female	125	172	78	421	62	858		00 Зер 17	Commet	During 2017
Bale	Seweyna	Male	222	253	159	729	158	1,521	545	08-Oct-17	Conflict	During 2017
Bale	Seweyna	Female	253	349	159	761	127	1,649	5.5	00 000 17		5411118 2027
Bale	Seweyna	Male	132	198	330	792	182	1,634	688	13-Oct-17	Conflict	During 2017
Bale	Seweyna	Female	132	297	198	859	182	1,668				
Bale	Seweyna	Male	219	281	188	719	125	1,532	539	15-Oct-17	Conflict	During 2017
Bale	Seweyna	Female	219	213	188	719	156	1,495				
Bale	Seweyna	Male	120	144	239	550	72	1,125	326	18-Oct-17	Conflict	During 2017
Bale	Seweyna	Female	167	167	144	646	144	1,268				
Bale	Seweyna	Male	322	322	257	709	129	1,739	489	18-Nov-17	Conflict	During 2017
Bale	Seweyna	Female	129	322	290	580	161	1,482				
Bale Total			16,705	18,353	19,188	58,373	10,473	123,092	18,316			1
Borena	Arero	Male	530	884	498	1,100	223	3,235	821	06-Sep-17	Conflict	During 2017
Borena	Arero	Female	660	551	540	921	41	2,713				
Borena	Arero	Male	109	229	109	294	98	839	218	21-Sep-17	Conflict	During 2017
Borena	Arero	Female	87	196	153	262	33	731				
Borena	Arero	Male	388	596	544	829	233	2,590	518	03-Oct-17	Conflict	During 2017
Borena	Arero	Female	414	803	544	647	78	2,486				
Borena	Arero	Male	86	257	242	385	71	1,041	285	04-Oct-17	Conflict	During 2017
Borena	Arero	Female	43	156	256	328	14	797				
Borena	Dhaas	Male	326	145	54	217	217	959	362	01-Mar-17	Drought	During 2017
	Dhaas Dhaas	Female	489	362	127	362	127	1,467				
		Male	743	523 853	138 248	1,073	523	3,000	1,100	06-Sep-17	Conflict	During 2017
Borena		Eomala	1 275			1,485	330	4,291				
Borena Borena	Dhaas	Female	1,375			1.630	160	1160				
Borena Borena Borena	Dhaas Dhaas	Male	466	802	802	1,630	466	4,166	1,035	06-Nov-17	Conflict	During 2017
Borena Borena Borena Borena	Dhaas Dhaas Dhaas	Male Female	466 440	802 1,139	802 725	1,553	181	4,038	1,035	06-Nov-17	Conflict	During 2017
Borena Borena Borena Borena Borena Borena	Dhaas Dhaas Dhaas Dhaas	Male Female Male	466 440 108	802 1,139 158	802 725 122	1,553 216	181 58	4,038 662	1,035 114	06-Nov-17 29-Nov-17	Conflict Conflict	During 2017 During 2017
Borena Borena Borena Borena	Dhaas Dhaas Dhaas	Male Female	466 440	802 1,139	802 725	1,553	181 58	4,038				

ANNEX I : INTER	NAL DISPLACEMENTS IN	OROMIA REC	GION AS OF FEBI	RUARY 2018								
Zone	Woreda	Sex			Age Groups			Total	HHs	Site Open Date	Cause	Duration
20110	- Poreda	JEA	Infants (0-4 y)	Children (5-14 y)	Youth (15-17 y)	Adults (18-59 y)	Elderly (60 +y)	rotui	5	Site Open Bute	Caase	Burution
Borena	Guchi	Male	3,371	3,448	1,193	3,753	495	12,260	3,286	08-Sep-17	Conflict	During 2017
Borena	Guchi	Female	2,695	3,917	1,449	3,360	591	12,012	-,			
Borena	Guchi	Male	172	158	45		38	623	150	26-Dec-17	Conflict	During 2017
Borena	Guchi	Female	172	120	75		30	547				
Borena	Guchi	Male	502	770	435	1,172	101	2,980	670	29-Dec-17	Conflict	During 2017
Borena	Guchi	Female	469	670	369	1,039	168	2,715				
Borena	Moyale	Male	92	126	126		59	512	168	25-Nov-16	Other	Before 2017
Borena	Moyale	Female	134	218	193	151	34	730				
Borena	Moyale	Male	341	683	236		263	2,311	525	05-Jan-17	Other	During 2017
Borena	Moyale	Female	499	499	394	866	184	2,442				
Borena	Moyale	Male	2,432	2,346	2,141	3,352	753	11,024	3,121	07-Sep-17	Conflict	During 2017
Borena	Moyale	Female	2,957	2,392	2,787	3,410	664	12,210				
Borena	Wachile	Male	398	490	428	765	122	2,203	612	20-Jan-17	Conflict	During 2017
Borena	Wachile	Female	612	459	367	826	184	2,448				
Borena	Wachile	Male	483	483	544	695	91	2,296	604	14-Feb-17	Conflict	During 2017
Borena	Wachile	Female	634	664	272		91	2,114				
Borena	Wachile	Male	523	492	338	1,138	154	2,645	615	07-Sep-17	Conflict	During 2017
Borena	Wachile	Female	523	646	677	830	215	2,891				
Borena	Wachile	Male	499	905	374	811	312	2,901	624	22-Sep-17	Conflict	During 2017
Borena	Wachile	Female	468	998	250	780	62	2,558				
Borena	Wachile	Male	779	1,246	779	1,703	323	4,830	1,065	08-Dec-17	Conflict	During 2017
Borena	Wachile	Female	918	1,229	657	1,106	213	4,123				
Borena	Wachile	Male	280 175	437 473	280	455	157	1,609	350	09-Dec-17	Conflict	During 2017
Borena	Wachile Wachile	Female Male	423	423	140 325	402 845	1,130	1,190				
Borena	Wachile	Female	748	845	780	618	1,130	3,146 3,154	650	10-Dec-17	Conflict	During 2017
Borena Total	wacinie	remale	28,332	33,618	21,390	42,482	9,487	135,309	17,299			
Bunno Bedele	Chwaka	Male	31	31	21,390		5,467	126	17,233			
Bunno Bedele	Chwaka	Female	38	28	2			129	51	02-Sep-17	Conflict	During 2017
Bunno Bedele	Dedesa	Male	188	313	104	355	21	981				
Bunno Bedele	Dedesa	Female	250	292	125	397	42	1,106	495	04-May-17	Other	During 2017
Bunno Bedele	Dedesa	Male	47	74	26		5	242				
Bunno Bedele	Dedesa	Female	58	79	32	105	11	285	133	27-Jul-17	Other	During 2017
Bunno Bedele	Mako	Male	507	1,009	223	806	68	2,613				
Bunno Bedele	Mako	Female	653	838	172	538	103	2,304	613	10-Apr-17	Other	During 2017
Bunno Bedele	Mako	Male	260	473	71	332	24	1,160				
Bunno Bedele	Mako	Female	260	521	118		24	1,207	371	30-Apr-17	Other	During 2017
Bunno Bedele Total	,	1.0.1.0.0	2,292	3,658	878	3,027	298	10,153	1,663			
East Harerge	Babile	Male	315	340	49	412	49	1,165	-	100.15	0 6: .	2
East Harerge	Babile	Female	340	291	24	461	24	1,140	461	10-Oct-15	Conflict	Before 2017
East Harerge	Babile	Male	929	644	111	1,420	11	3,115			- 6.	
East Harerge	Babile	Female	1,052	885	102	1,513	4	3,556	1,334	15-Sep-17	Conflict	During 2017
East Harerge	Babile	Male	22	17	2	41	-	82		466 47	0 6: .	5 · 0047
East Harerge	Babile	Female	32	17	2	41	-	92	35	16-Sep-17	Conflict	During 2017
East Harerge	Bedeno	Male	9	73	104	134	4	324	400	42.5 47	C (1) - 1	D :: 2017
East Harerge	Bedeno	Female	7	67	107	138	3	322	192	12-Sep-17	Conflict	During 2017
East Harerge	Bedeno	Male	6	103	121	170	4	404	204	12 50- 17	Corfi:-+	Durin = 2017
East Harerge	Bedeno	Female	4	87	107	141	2	341	204	13-Sep-17	Conflict	During 2017
East Harerge	Chinaksen	Male	130	122	24	138	49	463	200	10 Mor 17	Conflict	During 2017
East Harerge	Chinaksen	Female	138	187	33		24	537	200	10-Mar-17	Conflict	During 2017
East Harerge	Chinaksen	Male	1,071	977	769	7,651	442	10,910	4 104	12 Cc - 17	Conflict	Durin = 2017
East Harerge	Chinaksen	Female	1,128	1,083	787		381	11,630	4,191	12-Sep-17	Conflict	During 2017
	the state of the s							-				

The	UN	Migration	Agency

March See March Observed March Observed March Observed Obse	ANNEX I : INTERN	NAL DISPLACEMENTS IN OF	ROMIA REG	ON AS OF FEB	RUARY 2018								
Institutency	Zone	Woreda	Sex			Age Groups			Total	HHs	Site Onen Date	Cause	Duration
East Harrege Oeler Make 199 133 172 229 446 661 88 15-59-17 Comitic Duning 2017 East Harrege Deeler Female 199 121 146 178 130 177 179 189 15-59-17 Comitic Duning 2017 East Harrege Deeler Female 199 121 1484 1280 1280 129 121 1484 1280 1280 129 121 1484 1280 1280 129 121 1484 1280 1280 129 121 1484 1280 1280 129 121 1484 1280 1280 129 121 1484 1280 1280 129 121 1484 1280 1280 1280 1280 129 121 1484 1280 1280 1280 129 121 1484 1280 1280 1280 1280 1280 1280 1280 1280	Lone	- Troicua	Jek	Infants (0-4 y)	Children (5-14 y)	Youth (15-17 y)	Adults (18-59 y)	Elderly (60 +y)	rotar	111.5	Site Open Bute	cause	Burution
Self-timering Challestern Femile 150 1	East Harerge	Chinaksen	Male					2		65	19-Sen-17	Conflict	During 2017
Beth Interinge Depler Female 136 124 146 279 277 268 15-99-17 Comitic Uniting 2017 Sent Interinge Depler Male 1,217 1,444 1,576 3,140 8,241 3,70 1,270 1	East Harerge	Chinaksen	Female	4	45		66	4			13 3cp 17	Commet	During 2017
Set Harring	East Harerge	Deder	Male	158	133	72	259	42	664	288	16-Sen-17	Conflict	During 2017
Seat-Harroge Deder Servale 2,044 1,645 1,546 35.6 37.6 302 8,394 3.00 39-59-27 Conflict During 2D/T Seat-Harroge Feds Renale 1,962 1,690 220 2,299 - 6,299 2,686 65-69-27 Conflict During 2D/T Seat-Harroge Feds Renale 1,962 1,690 220 2,299 - 6,299 2,690 2,690 2,791	East Harerge	Deder	Female	196	124	146	278	32	776		10 000 17		24111.6 2017
Set Hereign Gener Fernale 2,044 1,545 1,545 3,75 300 8,734 2,586 1,65 1,75 0,000 0	East Harerge	Deder	Male	1,812	1,484	1,576	3,140	404	8,416	3 470	18-Sen-17	Conflict	During 2017
Bast Harrerge Fedis Membe 1.962 1.650 2.10 2.093 . 6.395 2.086 15-56p-1 Conflict During 2D/I fast Harrerge Fedis Membe 476 377 103 3 G66 4 1.666 70 17-56p-1 Conflict During 2D/I fast Harrerge Fedis Fernale 560 575 81 749 . 1.965 70 30 35-5p-1 Conflict During 2D/I fast Harrerge Garo Multi Male 13 17 10 77 3 70 30 35-5p-1 Conflict During 2D/I fast Harrerge Garo Multi Pernale 16 22 12 12 11 . 80 10 355 146 14-5p-1 Conflict During 2D/I fast Harrerge Garo Multi Pernale 36 172 10 10 9 9 8 8 377 14 14-5p-1 Conflict During 2D/I fast Harrerge Garo Multi Pernale 36 172 10 9 9 8 8 377 10 10 10 10 10 10 10	East Harerge		Female						-		10 000 17		24111.6 2017
Sest larregge Feds Feds Female 1,900 1,300 2,100 2,590 1 6,595 1 6,595 1 1,000 2	East Harerge	Fedis	Male	1,945	1,454	395	2,528	211	6,533	2.586	16-Sen-17	Conflict	During 2017
Each Harrange Fedis Female S60 S75 81 749 1,965 78 1/56p) Central Country (2017) Each Harrange Garo Mutil Female 16 21 112 31 1 00 30 33-8p-17 Conflict During 2017 Each Harrange Garo Mutil Female 36 127 102 99 8 372 16 14-5p-17 Conflict During 2017 Each Harrange Garo Mutil Female 36 127 102 99 8 372 16 14-5p-17 Conflict During 2017 Each Harrange Garo Mutil Female 36 127 102 99 8 372 16 18-5p-17 Conflict During 2017 Each Harrange Garo Mutil Female 40 57 38 50 4 180 30 33-6p-17 Conflict During 2017 Each Harrange Garo Mutil Female 40 57 38 50 4 180 30 33-6p-17 Conflict During 2017 Each Harrange Garo Mutil Female 56 64 98 103 9 330 33-6p-17 Conflict During 2017 Each Harrange Girowa Make 38 18 7 7 33 15 151 60 11-5p-17 Conflict During 2017 Each Harrange Girowa Female 17 18 6 103 7 170 60 11-5p-17 Conflict During 2017 Each Harrange Girowa Female 17 18 18 18 18 18 18 18	East Harerge	Fedis	Female	1,962	1,630	210	2,593	-	6,395		10 0cp 17		24111.6 2017
Sist Harringe Feds Female S60 S75 81 749 . 1,955 	East Harerge	Fedis	Male	476	377		666	64	1,686	730	17-Sen-17	Conflict	During 2017
East Harerge Garo Multi	East Harerge	Fedis	Female	560	575	81	749	-	1,965		1, 000 1,		24111.6 2017
East Harrage Garo Multi Mule 70 55 97 86 10 358 37 14 14-5ep-17 Conflict During 2017 Cast Harrage Garo Multi Mule 70 55 97 86 10 358 372 14 14-5ep-17 Conflict During 2017 Cast Harrage Garo Multi Mule 25 46 46 49 48 6 181 74 15-5ep-17 Conflict During 2017 Cast Harrage Garo Multi Mule 25 46 46 49 48 6 181 74 15-5ep-17 Conflict During 2017 Cast Harrage Garo Multi Mule 15 18 18 19 11 1	East Harerge	Garo Muti	Male					3		30	13-Sen-17	Conflict	During 2017
Each Harverge Garw Mutt Male 29 48 48 66 181 74 15-Sep-17 Conflict During 2017 Each Harverge Garw Mutt Female 40 57 38 50 4 118 74 15-Sep-17 Conflict During 2017 Each Harverge Garw Mutt Female 56 66 90 99 11 320 130 23-Sep-17 Conflict During 2017 Each Harverge Garw Mutt Female 56 66 98 103 9 330 130 23-Sep-17 Conflict During 2017 Each Harverge Giraw Male 18 18 8 7 93 15 151 60 11-Sep-17 Conflict During 2017 Each Harverge Giraw Male 14 12 13 92 9 149 60 11-Sep-17 Conflict During 2017 Each Harverge Giraw Male 14 12 13 92 9 149 60 11-Sep-17 Conflict During 2017 Each Harverge Giraw Male 14 12 13 99 122 153 66 12-Sep-17 Conflict During 2017 Each Harverge Giraw Male 23 21 39 119 27 299 112 113 48-Sep-17 Conflict During 2017 Each Harverge Giraw Male 23 21 39 118 27 299 118 14-Sep-17 Conflict During 2017 Each Harverge Giraw Male 23 21 39 118 27 299 118 14-Sep-17 Conflict During 2017 Each Harverge Giraw Male 35 47 27 115 51 4 288 118 18-Sep-17 Conflict During 2017 Each Harverge Giraw Male 41 11 3 44 7 7 5 5 4 288 118 18-Sep-17 Conflict During 2017 Each Harverge Golo Oda Male 41 11 3 44 7 7 7 5 5 4 4 5 5 4 4 5 4 4	East Harerge	Garo Muti	Female					-	80		10 000 17		24111.18 2017
East Hardrege Gard Mult Female 36 177 102 39 8 372	East Harerge	Garo Muti	Male	70	95	97	86	10	358	146	14-Sen-17	Conflict	During 2017
East Harerge Garo Mott Female 40 57 38 50 4 180 A 155-pp.17 Conflict During 2017 East Harerge Garo Mott Male 54 66 90 99 11 320 130 23 5ep.17 Conflict During 2017 East Harerge Garo Mott Pemale 56 64 98 103 9 330 130 23 5ep.17 Conflict During 2017 East Harerge Girwa Male 18 18 18 7 93 115 151 60 11-Sep.17 Conflict During 2017 East Harerge Girwa Male 17 16 6 6 103 7 149 64 12-Sep.17 Conflict During 2017 East Harerge Girwa Male 14 21 13 22 19 112 153 64 12-Sep.17 Conflict During 2017 East Harerge Girwa Male 23 21 39 189 27 299 11 14-Sep.17 Conflict During 2017 East Harerge Girwa Male 23 21 39 189 27 299 11 14-Sep.17 Conflict During 2017 East Harerge Girwa Male 35 47 27 165 114 288 115 18-Sep.17 Conflict During 2017 East Harerge Girwa Male 35 47 27 165 114 288 115 18-Sep.17 Conflict During 2017 East Harerge Girwa Male 35 47 27 165 114 288 115 18-Sep.17 Conflict During 2017 East Harerge Girwa Male 33 19 - 47 19 30 115 18-Sep.17 Conflict During 2017 East Harerge Golo dods Male 14 11 13 44 4 17 19 30 115 18-Sep.17 Conflict During 2017 East Harerge Golo dods Pemale 33 19 - 47 19 9 34 16-Sep.17 Conflict During 2017 East Harerge Golo dods Pemale 33 19 - 47 7 19 9 34 16-Sep.17 Conflict During 2017 East Harerge Golo dods Male 167 504 449 971 77 2,250 1,033 15-Sep.17 Conflict During 2017 East Harerge Golo dods Pemale 653 519 486 972 75 2,705 1,033 15-Sep.17 Conflict During 2017 East Harerge Gursum Male 103 19 46 19 409 11 77 2,250 1,033 15-Sep.17 Conflict During 2017 East Harerge Gursum Male 104 19 30 23 188 4 4 453 1,000 1	East Harerge	Garo Muti	Female	36	127	102	99	8	372	1-10	14 3cp 17	Commet	During 2017
East Harerge Garo Mult Name	East Harerge	Garo Muti	Male	29	49	49	48	6	181	74	15-Sen-17	Conflict	During 2017
East Harerge Garo Multi Female 5-6 6-8 9-8 103 9 330 130 25-96-17 Conflict During 2017 East Harerge Girawa Male 14 12 13 19 15 15 15 10 10 11-56-17 Conflict During 2017 East Harerge Girawa Male 14 12 13 19 19 140 15 15 15 15 10 10 10 1	East Harerge	Garo Muti	Female	40	57	38	50	4	189	, ,	13 3cp 17	Commet	During 2017
East Harerge Garo Mudi Female 56 64 98 103 9 330 15 15 15 6 11-Sep-17 Conflict During 2017 East Harerge Girawa Male 14 12 13 32 9 149 12 153 16 12-Sep-17 Conflict During 2017 East Harerge Girawa Male 14 21 13 32 9 149 12 153 15 15 6 12-Sep-17 Conflict During 2017 East Harerge Girawa Male 14 21 13 18 27 29 12 153 14 15 15 16 15 15 16 15 15	East Harerge	Garo Muti	Male			90	99	11	320	130	23-Sen-17	Conflict	During 2017
East Harerge Girava Male	East Harerge	Garo Muti	Female	56	64	98	103	9	330	130	25 3cp 17	Commet	During 2017
East Harerge Girwa Female 17 16 6 103 7 149	East Harerge	Girawa	Male	18	18	7	93	15	151	60	11-Sen-17	Conflict	During 2017
East Harerge Girawa Female 17 12 21 91 12 133 64 12-Sep-17 Conflict During 2017 East Harerge Girawa Female 23 23 23 37 97 32 224 12 14-Sep-17 Conflict During 2017 East Harerge Girawa Nale 33 47 27 165 14 288 18 18 18 18 18 18 1	East Harerge	Girawa	Female	17	16	6	103	7	149		11 3cp 17	Commet	During 2017
East Harerge Girawa Male 23 21 39 189 27 299 12 24-5ep-17 Conflict During 2017 East Harerge Girawa Male 23 224 27 295 27	East Harerge	Girawa	Male	14	21	13	92	9	149	64	12-Sen-17	Conflict	During 2017
East Harerge Girawa Female 29 29 37 97 32 224 112 14-9ep.17 Conflict During 2017 East Harerge Girawa Male 35 47 27 165 14 288 18 18-5ep.17 Conflict During 2017 East Harerge Golo Oda Male 14 11 3 44 - 72 77 - 99 34 16-5ep.17 Conflict During 2017 East Harerge Golo Oda Male 617 504 449 991 79 2,560 1,063 15-5ep.17 Conflict During 2017 East Harerge Goro Gutu Male 617 504 449 991 79 2,560 1,063 15-5ep.17 Conflict During 2017 East Harerge Goro Gutu Male 100 98 16 186 9 409 173 11-5ep.17 Conflict During 2017 East Harerge Gursum Male 100 98 16 186 9 40	East Harerge	Girawa	Female	17	12	21	91	12	153		12 Scp 17	Commet	During 2017
East Harerge Girawa Female 29 29 37 97 32 224	East Harerge	Girawa	Male	23	21	39	189	27	299	112	14 Con 17	Conflict	During 2017
East Harerge Girawa Female 39 58 28 160 17 302 118 18-Sep-17 Conflict During 2017 East Harerge Golo Oda Male 14 11 3 44 - 77 79 34 16-Sep-17 Conflict During 2017 East Harerge Goro Gutu Male 617 504 449 911 79 2.560 East Harerge Goro Gutu Female 653 519 486 972 75 2.705 East Harerge Gursum Male 100 98 16 186 99 409 173 11-Sep-17 Conflict East Harerge Gursum Female 145 93 23 188 4 453 East Harerge Gursum Male 280 191 133 521 92 1,217 East Harerge Gursum Female 315 325 153 546 63 1,402 East Harerge Gursum Male 188 89 33 253 42 255 East Harerge Gursum Male 26 23 6 49 3 107 East Harerge Gursum Male 26 23 6 49 3 107 East Harerge Gursum Male 26 23 6 49 3 107 East Harerge Gursum Male 26 23 6 49 3 107 East Harerge Gursum Male 26 23 6 49 3 107 East Harerge Gursum Male 26 23 6 49 3 107 East Harerge Gursum Male 26 23 6 49 3 107 East Harerge Gursum Male 26 23 6 49 3 107 East Harerge Gursum Male 26 27 3 6 49 3 107 East Harerge Gursum Male 26 27 3 6 49 3 107 East Harerge Gursum Male 26 27 3 6 49 3 107 East Harerge Gursum Male 26 27 3 6 49 3 107 East Harerge Gursum Male 26 27 3 6 49 3 107 East Harerge Gursum Male 26 27 3 6 49 3 107 East Harerge Gursum Male 26 27 3 6 49 3 107 East Harerge Gursum Male 26 27 3 6 49 3 107 East Harerge Gursum Male 27 3 48 438 22 1,062 East Harerge Gursum Female 30 10 253 48 438 22 1,062 East Harerge Gursum Female 36 31 3 5 49 2 122 46 East Harerge Gursum Male 57 57 57 57 East Harerge Gursum Male 59 51 17 118 20 265 East Harerge	East Harerge	Girawa	Female	29	29	37	97	32	224	112	14-3ep-17	Commet	During 2017
East Harerge Girawa Female 39 38 28 160 17 302	East Harerge	Girawa	Male	35	47	27	165	14	288	110	18-San-17	Conflict	During 2017
East Harerge Goro Gutu Male G17 S04 449 911 79 2,560 1,053 15-Sep-17 Conflict During 2017 East Harerge Goro Gutu Female G53 S19 486 972 75 2,705 3 15-Sep-17 Conflict During 2017 East Harerge Gursum Male 100 98 16 186 9 409	East Harerge	Girawa	Female	39	58	28	160	17	302	110	10-3ер-17	Commet	During 2017
East Harerge Goro Gutu Male 617 504 449 911 79 2,550 1,053 15-Sep-17 Conflict During 2017 East Harerge Goro Gutu Female 653 519 486 972 75 2,705 1,053 15-Sep-17 Conflict During 2017 East Harerge Gursum Male 100 98 16 186 9 409 409 173 11-Sep-17 Conflict During 2017 East Harerge Gursum Female 145 93 23 188 44 453 173 11-Sep-17 Conflict During 2017 East Harerge Gursum Male 280 191 133 521 92 1,217 524 12-Sep-17 Conflict During 2017 East Harerge Gursum Male 158 89 33 253 442 575 23 13-Sep-17 Conflict During 2017 East Harerge Gursum Male 158 89 33 253 42 575 23 13-Sep-17 Conflict During 2017 East Harerge Gursum Male 158 89 33 276 23 660 253 6	East Harerge	Golo Oda	Male	14	11	3	44	-	72	2/	16-San-17	Conflict	During 2017
East Harerge Goro Gutu Female 653 519 486 972 75 2,705 1,053 15-sep-17 Conflict During 2017 East Harerge Gursum Male 100 98 16 186 9 409 173 11-sep-17 Conflict During 2017 East Harerge Gursum Male 280 191 133 521 92 1,217 524 12-sep-17 Conflict During 2017 East Harerge Gursum Male 158 89 33 253 42 575 253 13-sep-17 Conflict During 2017 East Harerge Gursum Male 158 89 33 253 42 575 253 13-sep-17 Conflict During 2017 East Harerge Gursum Male 158 89 33 276 23 690 253 13-sep-17 Conflict During 2017 East Harerge Gursum Male 266 23 6 49 3 107 4 5	East Harerge	Golo Oda	Female	33	19	-	47	-	99	34	10-3ер-17	Commet	During 2017
East Harerge Gor Gutu Female 653 519 486 972 75 2,705	East Harerge	Goro Gutu	Male	617	504	449	911	79	2,560	1 053	15-Sen-17	Conflict	During 2017
East Harerge Gursum Male 280 191 133 521 92 1,217 524 12-Sep-17 Conflict During 2017 East Harerge Gursum Male 280 191 133 521 92 1,217 524 12-Sep-17 Conflict During 2017 East Harerge Gursum Male 1158 89 33 253 42 575 253 13-Sep-17 Conflict During 2017 East Harerge Gursum Female 184 174 33 276 23 690 253 13-Sep-17 Conflict During 2017 East Harerge Gursum Female 184 174 33 276 23 690 253 13-Sep-17 Conflict During 2017 East Harerge Gursum Female 26 23 6 49 3 107 4 15-Sep-17 Conflict During 2017 East Harerge Gursum Male 26 23 6 49 3 107 4 15-Sep-17 Conflict During 2017 East Harerge Gursum Male 264 210 47 428 42 991 410 16-Sep-17 Conflict During 2017 East Harerge Gursum Male 52 36 14 98 18 218 94 17-Sep-17 Conflict During 2017 East Harerge Gursum Male 52 36 14 98 18 218 94 17-Sep-17 Conflict During 2017 East Harerge Gursum Male 52 36 14 98 18 218 94 17-Sep-17 Conflict During 2017 East Harerge Gursum Male 52 36 14 98 18 218 94 17-Sep-17 Conflict During 2017 East Harerge Gursum Male 52 36 14 98 18 218 94 17-Sep-17 Conflict During 2017 East Harerge Gursum Male 52 36 14 98 18 212 46 18-Sep-17 Conflict During 2017 East Harerge Gursum Male 59 51 17 118 20 265 120 19-Sep-17 Conflict During 2017 East Harerge Gursum Male 59 51 17 118 20 265 120 19-Sep-17 Conflict During 2017 East Harerge Gursum Male 136 127 29 235 26 553 22 20-Sep-17 Conflict During 2017 East Harerge Gursum Male 136 127 29 235 26 553 22 20-Sep-17 Conflict During 2017 East Harerge Gursum Male 31 21 17 66 17 152 69 21-Sep-17 Conflict During 2017 East Harerge Gursum Male 31 21 17 66 17 152 69 21-Sep-17 Conflict During 2017 East Harerge Gursum Male 31 21 17 66 17 152 69 21-Sep-17 Conflict During 2017 East Harerge Gursum Male 31 21 17 66 17 152 69 21-Sep-17 Conflict During 2017 East Harerge Gursum Male 31 21 17 66 17 152 69 21-Sep-17 Conflict During 2017 East Harerge Gursum Male 31 21 17 66 17 152 69 21-Sep-17 Conflict During 2017 East Harerge Gursum Male 50 34 28 100 34 252 112 23-Sep-17 Conflict During 2017	East Harerge	Goro Gutu	Female	653	519	486	972	75	2,705	1,033	15-3ер-17	Commet	During 2017
East Harerge Gursum Male 280 191 133 521 92 1,217 524 12-Sep-17 Conflict During 2017 East Harerge Gursum Male 280 191 133 521 92 1,217 524 12-Sep-17 Conflict During 2017 East Harerge Gursum Male 158 89 33 253 42 575 23 13-Sep-17 Conflict During 2017 East Harerge Gursum Male 26 23 6 49 3 107 47 15-Sep-17 Conflict During 2017 East Harerge Gursum Male 26 23 6 49 3 107 47 15-Sep-17 Conflict During 2017 East Harerge Gursum Male 26 23 6 49 3 107 47 15-Sep-17 Conflict During 2017 East Harerge Gursum Male 264 210 47 428 42 991 16 Sep-17 Conflict During 2017 East Harerge Gursum Male 264 210 47 428 438 22 1,062 16 Sep-17 Conflict During 2017 East Harerge Gursum Male 25 36 14 98 18 218 94 17-Sep-17 Conflict During 2017 East Harerge Gursum Male 52 36 14 98 18 218 94 17-Sep-17 Conflict During 2017 East Harerge Gursum Female 68 48 19 99 16 250 94 17-Sep-17 Conflict During 2017 East Harerge Gursum Female 68 48 19 99 16 250 94 17-Sep-17 Conflict During 2017 East Harerge Gursum Female 68 48 19 99 16 250 94 17-Sep-17 Conflict During 2017 East Harerge Gursum Female 68 48 19 99 16 250 94 17-Sep-17 Conflict During 2017 East Harerge Gursum Female 96 76 22 122 122 122 122 122 123 123 124 125 125 125 125 125 125 125 125 125 125	East Harerge	Gursum	Male	100	98	16	186	9	409	172	11-San-17	Conflict	During 2017
East Harerge Gursum Female 315 325 153 546 63 1,402 54 12-Sep-17 Conflict During 2017 East Harerge Gursum Male 158 89 33 253 42 575 23 13-Sep-17 Conflict During 2017 East Harerge Gursum Female 184 174 33 276 23 690 3 107 47 15-Sep-17 Conflict During 2017 East Harerge Gursum Male 26 23 6 49 3 107 47 15-Sep-17 Conflict During 2017 East Harerge Gursum Female 30 35 35 3 3 52 3 128 47 15-Sep-17 Conflict During 2017 East Harerge Gursum Male 264 210 47 428 42 991 410 16-Sep-17 Conflict During 2017 East Harerge Gursum Female 301 253 48 483 22 1,062 40 16-Sep-17 Conflict During 2017 East Harerge Gursum Male 52 36 14 98 18 218 21 16-Sep-17 Conflict During 2017 East Harerge Gursum Female 68 48 19 99 16 250 94 17-Sep-17 Conflict During 2017 East Harerge Gursum Male 28 25 7 45 4 109 46 18-Sep-17 Conflict During 2017 East Harerge Gursum Male 59 51 17 118 20 265 120 46 18-Sep-17 Conflict During 2017 East Harerge Gursum Male 59 51 17 118 20 265 120 46 18-Sep-17 Conflict During 2017 East Harerge Gursum Male 59 51 17 118 20 265 120 19-Sep-17 Conflict During 2017 East Harerge Gursum Male 59 51 17 118 20 265 120 19-Sep-17 Conflict During 2017 East Harerge Gursum Male 136 127 29 235 26 553 222 20-Sep-17 Conflict During 2017 East Harerge Gursum Male 136 127 29 235 26 553 222 20-Sep-17 Conflict During 2017 East Harerge Gursum Male 131 21 17 66 17 152 69 21-Sep-17 Conflict During 2017 East Harerge Gursum Male 31 21 17 66 17 152 69 21-Sep-17 Conflict During 2017 East Harerge Gursum Female 38 41 35 66 14 194 69 21-Sep-17 Conflict During 2017 East Harerge Gursum Female 38 41 35 66 14 194 69 21-Sep-17 Conflict During 2017 East Harerge Gursum Female 38 41 35 66 14 194 69 21-Sep-17 Conflict During 2017 East Harerge Gursum Female 38 41 35 66 14 194 69 21-Sep-17 Conflict During 2017 East Harerge Gursum Male 31 21 17 66 17 152 69 21-Sep-17 Conflict During 2017 East Harerge Gursum Male 31 21 17 66 17 152 69 21-Sep-17 Conflict During 2017 East Harerge Gursum Male 31 21 17 66 17 152 69 21-Sep-17 Conflict During 2017 East Harerge Gursum Male 38 41	East Harerge	Gursum	Female	145	93	23	188	4	453	1/3	11-3ep-17	Commet	During 2017
East Harerge Gursum Male 158 89 33 253 42 575 253 13-Sep-17 Conflict During 2017 East Harerge Gursum Male 158 89 33 256 23 690 5 13-Sep-17 Conflict During 2017 East Harerge Gursum Female 154 174 33 276 23 690 5 13-Sep-17 Conflict During 2017 East Harerge Gursum Female 35 35 35 3 52 3 128 175-Sep-17 Conflict During 2017 East Harerge Gursum Female 264 210 47 428 42 991 410 16-Sep-17 Conflict During 2017 East Harerge Gursum Male 264 210 47 428 42 991 410 16-Sep-17 Conflict During 2017 East Harerge Gursum Male 52 36 14 98 18 218 94 17-Sep-17 Conflict During 2017 East Harerge Gursum Male 52 36 14 98 18 218 94 17-Sep-17 Conflict During 2017 East Harerge Gursum Female 68 48 19 99 16 250 94 17-Sep-17 Conflict During 2017 East Harerge Gursum Male 28 25 7 45 4 109 46 18-Sep-17 Conflict During 2017 East Harerge Gursum Male 59 51 17 118 20 265 120 19-Sep-17 Conflict During 2017 East Harerge Gursum Male 59 51 17 118 20 265 120 19-Sep-17 Conflict During 2017 East Harerge Gursum Male 136 127 29 235 26 533 222 20-Sep-17 Conflict During 2017 East Harerge Gursum Male 31 21 17 66 17 152 69 21-Sep-17 Conflict During 2017 East Harerge Gursum Male 31 21 17 66 17 152 69 21-Sep-17 Conflict During 2017 East Harerge Gursum Female 38 41 35 666 14 194 69 21-Sep-17 Conflict During 2017 East Harerge Gursum Male 31 21 17 66 17 152 69 21-Sep-17 Conflict During 2017 East Harerge Gursum Male 31 21 17 66 17 152 69 21-Sep-17 Conflict During 2017 East Harerge Gursum Female 38 41 35 666 14 194 69 21-Sep-17 Conflict During 2017 East Harerge Gursum Female 38 41 35 666 14 194 69 21-Sep-17 Conflict During 2017 East Harerge Gursum Female 38 41 35 666 14 194 69 21-Sep-17 Conflict During 2017	East Harerge	Gursum	Male	280	191	133	521	92	1,217	524	12-San-17	Conflict	During 2017
East Harerge Gursum Male 26 23 6 49 3 107 25 15-Sep-17 Conflict During 2017 East Harerge Gursum Male 26 23 6 49 3 107 25 3 15-Sep-17 Conflict During 2017 East Harerge Gursum Female 35 35 35 3 52 3 128 47 15-Sep-17 Conflict During 2017 East Harerge Gursum Male 264 210 47 428 42 2991 410 16-Sep-17 Conflict During 2017 East Harerge Gursum Male 52 36 14 98 18 218 21 1,062 41 16-Sep-17 Conflict During 2017 East Harerge Gursum Male 52 36 14 98 18 218 218 218 218 218 218 218 218 218	East Harerge	Gursum	Female	315	325	153	546	63	1,402	324	12-3ep-17	Commet	During 2017
East Harerge Gursum Female 184 174 33 276 23 690	East Harerge	Gursum	Male	158	89	33	253	42	575	252	12-San-17	Conflict	During 2017
East Harerge Gursum Female 35 35 35 3 52 3 128 4/ 15-Sep-17 Conflict During 2017 East Harerge Gursum Male 264 210 47 428 42 991 East Harerge Gursum Female 301 253 48 438 22 1,062 East Harerge Gursum Male 52 36 14 98 18 218 East Harerge Gursum Female 68 48 19 99 16 250 East Harerge Gursum Male 28 25 7 45 4 109 East Harerge Gursum Female 35 31 5 49 2 122 East Harerge Gursum Male 28 25 7 45 4 109 East Harerge Gursum Female 35 31 5 49 2 122 East Harerge Gursum Male 59 51 17 118 20 265 East Harerge Gursum Female 96 76 22 123 17 334 East Harerge Gursum Male 136 127 29 235 26 553 East Harerge Gursum Male 31 121 17 66 17 152 69 21-Sep-17 Conflict During 2017 East Harerge Gursum Male 31 21 17 66 17 152 East Harerge Gursum Female 38 41 35 66 14 194 East Harerge Gursum Female 38 41 35 66 14 194 East Harerge Gursum Female 38 41 35 66 14 194 East Harerge Gursum Female 38 41 35 66 14 194 East Harerge Gursum Male 50 34 28 106 34 252 East Harerge Gursum Male 50 During 2017 East Harerge Gursum Female 38 41 35 66 14 194 East Harerge Gursum Male 50 34 28 106 34 252 East Harerge Gursum Male 50 During 2017 East Harerge Gursum Female 38 41 35 66 14 194 East Harerge Gursum Male 50 34 28 106 34 252 East Harerge Gursum Male 50 During 2017 East Harerge Gursum Female 38 41 35 66 14 194 East Harerge Gursum Male 50 34 28 106 34 252 East Harerge Gursum Male 50 During 2017 East Harerge Gursum Male 50 34 28 106 34 252 East Harerge Gursum Male 50 During 2017 East Harerge Gursum Male 50 34 28 106 34 252 East Harerge Gursum Male 50 During 2017 East Harerge Gursum Male 50 34 28 106 34 252 East Harerge Gursum Male 50 During 2017 East Harerge Gursum Male 50 During 2017 East Harerge Gursum Male 50 During 2017 East Harerge Gursum Male 50 Male 50 Male 50 During 2017 East Harerge Gursum Male 50 Male 50 During 2017 East Harerge Gursum Male 50 Male 50 During 2017 East Harerge Gursum Male 50 Male 50 During 2017 East Harerge Gursum Male 50 During 2017	East Harerge	Gursum	Female	184	174	33	276	23	690	233	13 3cp 17	Commet	During 2017
East Harerge Gursum Female 35 35 3 52 3 128	East Harerge	Gursum	Male	26	23	6	49	3	107	17	15-Sen-17	Conflict	During 2017
East Harerge Gursum Female 301 253 48 438 22 1,062 410 16-Sep-17 Conflict During 2017 East Harerge Gursum Male 52 36 14 98 18 218 94 17-Sep-17 Conflict During 2017 East Harerge Gursum Female 68 48 19 99 16 250 94 17-Sep-17 Conflict During 2017 East Harerge Gursum Male 28 25 7 45 4 109 46 18-Sep-17 Conflict During 2017 East Harerge Gursum Female 35 31 5 49 2 122 46 18-Sep-17 Conflict During 2017 East Harerge Gursum Male 59 51 17 118 20 265 120 19-Sep-17 Conflict During 2017 East Harerge Gursum Female 96 76 22 123 17 334 10 19-Sep-17 Conflict During 2017 East Harerge Gursum Male 136 127 29 235 26 553 22 20-Sep-17 Conflict During 2017 East Harerge Gursum Female 178 114 16 244 7 559 21 56 553 22 20-Sep-17 Conflict During 2017 East Harerge Gursum Male 31 21 17 66 17 152 69 21-Sep-17 Conflict During 2017 East Harerge Gursum Female 38 41 35 66 14 194 69 21-Sep-17 Conflict During 2017 East Harerge Gursum Female 38 41 35 66 14 194 69 21-Sep-17 Conflict During 2017 East Harerge Gursum Female 38 41 35 66 14 194 69 21-Sep-17 Conflict During 2017	East Harerge	Gursum	Female	35	35	3	52	3	128	47	15-3ер-17	Commet	During 2017
East Harerge Gursum Female 301 253 48 438 22 1,062	East Harerge	Gursum	Male	264	210	47	428	42	991	410	16-San-17	Conflict	During 2017
East Harerge Gursum Female 68 48 19 99 16 250 94 17-Sep-17 Conflict During 2017 East Harerge Gursum Male 28 25 7 45 4 109 46 18-Sep-17 Conflict During 2017 East Harerge Gursum Female 35 31 5 49 2 122 East Harerge Gursum Male 59 51 17 118 20 265 East Harerge Gursum Female 96 76 22 123 17 334 East Harerge Gursum Male 136 127 29 235 26 553 East Harerge Gursum Female 178 114 16 244 7 559 East Harerge Gursum Male 31 21 17 66 17 152 69 21-Sep-17 Conflict During 2017 East Harerge Gursum Male 31 21 17 66 14 194 East Harerge Gursum Female 38 41 35 66 14 194 East Harerge Gursum Male 50 34 28 106 34 252 112 22-Sep-17 Conflict During 2017	East Harerge	Gursum	Female	301	253	48	438	22	1,062	410	10-3ер-17	Commet	During 2017
East Harerge Gursum Female 68 48 19 99 16 250	East Harerge	Gursum	Male	52	36	14	98	18	218	0.4	17-Sep 17	Conflict	During 2017
East Harerge Gursum Female 35 31 5 49 2 122 46 18-Sep-17 Conflict During 2017 East Harerge Gursum Male 59 51 17 118 20 265 East Harerge Gursum Female 96 76 22 123 17 334 East Harerge Gursum Male 136 127 29 235 26 553 East Harerge Gursum Female 178 114 16 244 7 559 East Harerge Gursum Male 31 21 17 66 17 152 East Harerge Gursum Female 38 41 35 66 14 194 East Harerge Gursum Male 50 34 28 106 34 252 112 22-Sep-17 Conflict During 2017	East Harerge	Gursum	Female	68	48	19	99	16	250	94	17-3eh-17	Commict	During 2017
East Harerge Gursum Male 35 31 5 49 2 122 East Harerge Gursum Male 59 51 17 118 20 265 East Harerge Gursum Female 96 76 22 123 17 334 East Harerge Gursum Male 136 127 29 235 26 553 East Harerge Gursum Female 178 114 16 244 7 559 East Harerge Gursum Male 31 21 17 66 17 152 East Harerge Gursum Female 38 41 35 66 14 194 East Harerge Gursum Male 50 34 28 106 34 252 East Harerge Gursum Male 50 34 28 106 34 252 East Harerge Gursum Male 50 During 2017	East Harerge	Gursum	Male	28	25	7	45	4	109	46	10 Can 17	Conflict	During 2017
East Harerge Gursum Female 96 76 22 123 17 334 120 19-Sep-1/Lonflict During 2017 East Harerge Gursum Male 136 127 29 235 26 553 222 20-Sep-17 Conflict During 2017 East Harerge Gursum Female 178 114 16 244 7 559 222 20-Sep-17 Conflict During 2017 East Harerge Gursum Male 31 21 17 66 17 152 69 21-Sep-17 Conflict During 2017 East Harerge Gursum Female 38 41 35 66 14 194 69 21-Sep-17 Conflict During 2017 East Harerge Gursum Male 50 34 28 106 34 252 112 22-Sep-17 Conflict During 2017	East Harerge	Gursum	Female	35	31	5	49	2	122	40	10-26h-11	Commict	During 2017
East Harerge Gursum Female 96 76 22 123 17 334	East Harerge	Gursum	Male	59	51	17	118	20	265	120	10-Sep 17	Conflict	During 2017
East Harerge Gursum Female 178 114 16 244 7 559 222 20-5ep-17 Conflict During 2017 East Harerge Gursum Male 31 21 17 66 17 152 69 21-Sep-17 Conflict During 2017 East Harerge Gursum Female 38 41 35 66 14 194 69 21-Sep-17 Conflict During 2017 East Harerge Gursum Male 50 34 28 106 34 252 112 22-Sep-17 Conflict During 2017	East Harerge	Gursum	Female	96	76	22	123	17	334	120	13-3eh-17	Connict	During 2017
East Harerge Gursum Female 178 114 16 244 7 559 222 20-5ep-17 Conflict During 2017 East Harerge Gursum Male 31 21 17 66 17 152 69 21-Sep-17 Conflict During 2017 East Harerge Gursum Female 38 41 35 66 14 194 69 21-Sep-17 Conflict During 2017 East Harerge Gursum Male 50 34 28 106 34 252 112 22-Sep-17 Conflict During 2017	East Harerge	Gursum	Male	136		29	235	26	553	222	20 Con 17	Conflict	During 2017
East Harerge Gursum Female 38 41 35 66 14 194 69 21-sep-17 Conflict During 2017 East Harerge Gursum Male 50 34 28 106 34 252 112 22-Sep-17 Conflict During 2017		Gursum	Female	178	114		244			222	20-sep-17	Conflict	During 2017
East Harerge Gursum Female 38 41 35 66 14 194 69 21-sep-17 Conflict During 2017 East Harerge Gursum Male 50 34 28 106 34 252 112 22-Sep-17 Conflict During 2017	East Harerge	Gursum	Male	31	21	17	66	17	152	60	21 Can 17	Conflict	During 2017
117 77-Sen-17 Conflict During 2017	East Harerge	Gursum	Female	38	41	35	66	14	194	69	21-2eh-1/	Connict	During 2017
117 77-Sep-17 Conflict Dilling 7017	East Harerge	Gursum	Male	50	34	28	106	34	252	112	22 Cc= 47	Coaffiat	Duris = 2017
Last rial cigo Out sulfi Felliale 30 30 30 30 101 33 302	East Harerge	Gursum	Female	56	56	50	101	39	302	112	22-2eb-17	Conflict	During 2017

					ie ON Migration Ag	Geney						
ANNEX I : INTER	RNAL DISPLACEMENTS IN	I OROMIA REC	SION AS OF FEBI	RUARY 2018								
Zone	Woreda	Sex			Age Groups			Total	HHs	Site Open Date	Cause	Duration
			Infants (0-4 y)	Children (5-14 y)	Youth (15-17 y)	Adults (18-59 y)	Elderly (60 +y)					
East Harerge	Gursum	Male	31	11	6		-	96	40	24-Sep-17	Conflict	During 2017
East Harerge	Gursum	Female	34	23	3	45	-	105				
East Harerge	Harar Town	Male	341	427	489	881	82	2,220	906	14-Sep-17	Conflict	During 2017
East Harerge	Harar Town	Female	387	502	617	795	9	2,310				
East Harerge	Haro Maya	Male	24	38	67	53	11	193	79	14-Sep-17	Conflict	During 2017
East Harerge	Haro Maya	Female	32	45	51	62	12	202				
East Harerge	Haro Maya	Male	44	45	66	67	13	235	96	16-Sep-17	Conflict	During 2017
East Harerge	Haro Maya	Female	40	59	55	83	8	245				
East Harerge	Haro Maya	Male	11	18	39	48	9	125	51	18-Sep-17	Conflict	During 2017
East Harerge	Haro Maya	Female	13	21	44	47	5	130				
East Harerge	Jarso	Male	150	90	30	375	22	667	227	12-Sep-17	Conflict	During 2017
East Harerge	Jarso	Female	102	97	32	312	40	583		12 3cp 17		5 di g 2027
East Harerge	Jarso	Male	500	675	670	1,350	166	3,361	1,127	14-Sep-17	Conflict	During 2017
East Harerge	Jarso	Female	612	676	681	1,350	170	3,489	1,127	14 3cp 17	Commet	During 2017
East Harerge	Kersa	Male	411	273	219	612	7	1,522	619	15-Sep-17	Conflict	During 2017
East Harerge	Kersa	Female	425	284	229	626	9	1,573	013	15 3cp 17	Connict	During 2017
East Harerge	Kombolcha	Male	2	12	16	39	-	69	32	12-Sep-17	Conflict	During 2017
East Harerge	Kombolcha	Female	5	9	18	59	-	91	J2	12-3ep-17	Commict	During 2017
East Harerge	Kumbi	Male	1,311	1,066	164	1,721	410	4,672	2,213	03-Mar-15	Conflict	Before 2017
East Harerge	Kumbi	Female	1,803	2,213	410	1,721	246	6,393	2,213	03-IVIAI-13	Connict	Before 2017
East Harerge	Kumbi	Male	5,890	4,768	1,536	7,148	1,236	20,578	8,169	15-Mar-15	Conflict	Before 2017
East Harerge	Kumbi	Female	5,648	6,587	855	6,628	550	20,268	8,109	13-iviai-13	Connict	Before 2017
East Harerge	Kurfa Chele	Male	8	5	14	49	24	100	0.5	12 Can 17	C= fl: -+	D
East Harerge	Kurfa Chele	Female	7	6	13	69	12	107	85	12-Sep-17	Conflict	During 2017
East Harerge	Malka Balo	Male	195	149	132	264	24	764	200	1C Con 17	C= fl: -+	D
East Harerge	Malka Balo	Female	203	150	136	273	14	776	308	16-Sep-17	Conflict	During 2017
East Harerge	Malka Balo	Male	163	274	310	265	37	1,049	420	10 Can 17	C= fl: -+	D
East Harerge	Malka Balo	Female	156	255	353	300	27	1,091	428	18-Sep-17	Conflict	During 2017
East Harerge	Meta	Male	89	107	170	297	52	715	202	14 Can 17	C= fl: -+	D
East Harerge	Meta	Female	106	138	142	313	46	745	292	14-Sep-17	Conflict	During 2017
East Harerge	Meta	Male	213	282	167	440	25	1,127		46.0.4-	0 5: .	
East Harerge	Meta	Female	218	286	174	445	20	1,143	454	16-Oct-17	Conflict	During 2017
East Harerge	Meta	Male	212	278	171	425	32	1,118		455 45	0 0	
East Harerge	Meta	Female	216	284	167	429	36	1,132	450	15-Dec-17	Conflict	During 2017
East Harerge	Meyu Muluke	Male	280	575	250	1,099	385	2,589	4.450	42.547	C - (II) - I	5 2017
East Harerge	Meyu Muluke	Female	350	690	295	1,376	450	3,161	1,150	12-Sep-17	Conflict	During 2017
East Harerge	Meyu Muluke	Male	1,143	1,402	640	9,868	863	13,916			0 8: .	
East Harerge	Meyu Muluke	Female	1,144	1,460	647	10,706	912	14,869	5,757	17-Sep-17	Conflict	During 2017
East Harerge	Midega Tola	Male	119	127	34	170	42	492	400	45.5 00	0 8: .	2 (2017
East Harerge	Midega Tola	Female	144	102	25	170	17	458	190	15-Dec-09	Conflict	Before 2017
East Harerge	Midega Tola	Male	534	392	107	713	107	1,853				—
East Harerge	Midega Tola	Female	570	641	143	713	71	2,138	798	08-Aug-16	Conflict	Before 2017
East Harerge	Midega Tola	Male	175	146	29	205	22	577		:-		
East Harerge	Midega Tola	Female	170	159	25	231	13	598	235	14-Sep-17	Conflict	During 2017
East Harerge	Midega Tola	Male	83	67	14	124	21	309		45.0 :-		
East Harerge	Midega Tola	Female	97	90	14	131	14	346	131	15-Sep-17	Conflict	During 2017
East Harerge	Midega Tola	Male	87	69	13	114	5	288		400 :-		
East Harerge	Midega Tola	Female	87	75	11	126	3	302	118	16-Sep-17	Conflict	During 2017
East Harerge	Midega Tola	Male	22	18	5		2	74				1 .
East Harerge	Midega Tola	Female	23	27	2			86	32	17-Sep-17	Conflict	During 2017
East Harerge	Midega Tola	Male	51	35	12	62		160				
East Harerge	Midega Tola	Female	54	54	12			190	70	19-Sep-17	Conflict	During 2017
rast naterge	iviluega roia	remale	54	54	12	/0	-	190				

The	UN	Migration	Agency
-----	----	-----------	--------

ANNEX I : INTER	NAL DISPLACEMENTS IN	OROMIA REC	GION AS OF FEB	RUARY 2018								
Zone	Woreda	Sex			Age Groups			Total	HHs	Site Open Date	Cause	Duration
			Infants (0-4 y)	Children (5-14 y)	Youth (15-17 y)	Adults (18-59 y)	Elderly (60 +y)					
East Harerge Total			43,539	42,610	19,480	95,765	9,194	210,588	41,704			
East Shewa	Adama	Male	93	93	93	170	8	457	170	19-Sep-17	Conflict	During 201
East Shewa	Adama	Female	69	85	69	170	-	393		25 00p 17	001111100	54
East Shewa	Adama	Male	37	31	40	28	15	151	126	24-Sep-17	Conflict	During 2017
East Shewa	Adama	Female	34	34	34	34	24	160	120	24 3cp 17	Commet	During 201
East Shewa	Fentale	Male	71	66	71	107	5	320	119	06-May-14	Seasonal Flood	Before 201
East Shewa	Fentale	Female	48	66	48	103	-	265		00	00000110111000	50.0.0 202
East Shewa Total			352	375	355	612	52	1,746	415			
East Wellega	Diga	Male	354	265	118	339	44	1,120	455	17-Jan-10	Drought	Before 201
East Wellega	Diga	Female	177	265	88	339	59	928		17 3011 10	Drought	Delore 201
East Wellega	Diga	Male	286	437	84	336	-	1,143	474	17-Oct-10	Drought	Before 201
East Wellega	Diga	Female	353	336	101	336	-	1,126		17 Oct 10	Drought	Before 201
East Wellega	Sasiga	Male	232	649	93	394	46	1,414	391	11-Mar-95	Drought	Before 201
East Wellega	Sasiga	Female	232	302	-	371	-	905	391	11-IVIAI-33	Drought	Before 201
East Wellega	Sasiga	Male	90	129	65	323	26	633	220	10 Jan 01	Drought	Before 201
East Wellega	Sasiga	Female	142	220	26	271	13	672	230	10-Jan-01	Drought	Deloie 201
East Wellega	Sasiga	Male	90	129	65	323	26	633	938	12-Oct-02	Drought	Before 201
East Wellega	Sasiga	Female	142	220	26	271	13	672	936	12-001-02	Drought	Before 201
East Wellega	Sasiga	Male	519	950	346	691	86	2,592	883	13-Mar-03	Drought	Defere 201
East Wellega	Sasiga	Female	302	519	216	648	43	1,728	003	13-IVId1-U3	Drought	Before 2017
East Wellega	Sasiga	Male	234	332	156	352	20	1,094	380	29-Mar-03	Drought	Poforo 201
East Wellega	Sasiga	Female	195	176	117	352	20	860	380	29-IVIAI-03	Drought	Before 201
East Wellega	Sasiga	Male	187	231	72	303	14	807	226	44 1 40	D I.I	D - f 204
East Wellega	Sasiga	Female	115	260	29	216	14	634	236	11-Jan-10	Drought	Before 2017
East Wellega	Sasiga	Male	211	358	63	358	21	1,011	255	22.5.1.40	D	D - f 204
East Wellega	Sasiga	Female	295	316	42	400	21	1,074	355	22-Feb-10	Drought	Before 2017
East Wellega	Sasiga	Male	539	346	192	693	77	1,847	000	20 0 1 42	D	D . f 204
East Wellega	Sasiga	Female	539	539	77	693	192	2,040	906	30-Oct-13	Drought	Before 201
East Wellega Total			5,234	6,979	1,976	8,009	735	22,933	5,248			
Guji	Aga Wayu	Male	100	120	90		40	470	-			
Guji	Aga Wayu	Female	80	160	80	80	20	420	100	05-Dec-16	Other	Before 201
Guji	Aga Wayu	Male	85	80	80	90	80	415				
Guji	Aga Wayu	Female	85	95	80	75	65	400	100	10-Sep-17	Other	During 201
Guji	Aga Wayu	Male	32	34	44	32	26	168				
Guji	Aga Wayu	Female	36	36	32	38	20	162	40	12-Sep-17	Other	During 201
Guji	Aga Wayu	Male	134	200	124	160	79	697				
Guji	Aga Wayu	Female	125	202	144	162	66	699	160	15-Sep-17	Other	During 201
Guji	Girja (Harenfema)	Male	32	48	64	64	8	216				
Guji	Girja (Harenfema)	Female	24	48	72	40	12	196	80	10-Nov-16	Other	Before 201
Guji	Goro Dola	Male	9	18	31	22	7	87				
Guji	Goro Dola	Female	9	22	22	18	9	80	44	01-Nov-17	Conflict	During 201
Guji	Gumi-Eldelo	Male	240	320	340	360	200	1,460				
Guji	Gumi-Eldelo	Female	240	360	400	320	180	1,500	400	10-Nov-16	Conflict	Before 201
Guji	Gumi-Eldelo	Male	520	715	228		163	2,114				
Guji	Gumi-Eldelo	Female	845	1,105	325			3,023	650	10-Jan-17	Conflict	During 201
Guji	Gumi-Eldelo	Male	450	154	150		75	1,229				
Guji	Gumi-Eldelo	Female	625	825	300		75	2,275	500	15-Jan-17	Conflict	During 201
Guji	Gumi-Eldelo	Male	315	473	428		135	1,666				
									450	05-Feb-17	Conflict	During 201
Guji	Gumi-Eldelo	Female	293	810	248		45	1,824				
Guji	Gumi-Eldelo	Male	396	652	744		396	2,976	760	10-Apr-17	Conflict	During 201
Guji	Gumi-Eldelo	Female	424	684	700		228	2,600		42.6 17	6. 6	D : 25:
Guji	Gumi-Eldelo	Male	450	630	510	510	120	2,220	600	12-Sep-17	Conflict	During 201

ANNEX I : INTER	NAL DISPLACEMENTS IN C	DROMIA REC	GION AS OF FEB	RUARY 2018								
Zone	Woreda	Sex			Age Groups			Total	HHs	Site Open Date	Cause	Duration
20110	Woreda	Jex	Infants (0-4 y)	Children (5-14 y)	Youth (15-17 y)	Adults (18-59 y)	Elderly (60 +y)	Total	5	Site Open Bute	caase	Buration
Guji	Gumi-Eldelo	Female	480	960	540		120	2,640				
Guji	Gumi-Eldelo	Male	150	270	120		50	740	200	15-Sep-17	Conflict	During 2017
Guji	Gumi-Eldelo	Female	210	320	120		50	890				
Guji	Gumi-Eldelo	Male	300	420	660		300	2,130	600	15-Oct-17	Conflict	During 2017
Guji	Gumi-Eldelo	Female	240	480	540		180	1,860				
Guji	Gumi-Eldelo	Male	257	351	445		282	1,805	470	15-Nov-17	Conflict	During 2017
Guji	Gumi-Eldelo	Female	260	354	448		166	1,607				-
Guji	Liben	Male	1,260	1,938	998		572	5,844	1,260	13-Jan-17	Conflict	During 2017
Guji	Liben	Female	848	1,570	824		378	4,628				
Guji	Liben	Male	338	495	315		90	1,598	450	11-Apr-17	Conflict	During 2017
Guji	Liben	Female	338	608	270		52 52	1,757				
Guji	Liben	Male	234	416	273			1,157	260	13-Apr-17	Conflict	During 2017
Guji	Liben	Female	208	546	195		13	1,222				
Guji Guji	Liben Liben	Male Female	613 417	588 980	653 453		214 111	2,667 2,488	570	15-Sep-17	Conflict	During 2017
Guji	Liben	Male	108	90	135		90	504				
Guji	Liben	Female	99	126	135		54	522	180	25-Oct-17	Conflict	During 2017
Guji	Liben	Male	62	91	57		10	259				
Guji	Liben	Female	49	109	29		- 10	239	52	28-Oct-17	Conflict	During 2017
Guji	Negele City Administration	Male	150	225	225		150	1,000				
Guji	Negele City Administration	Female	150	250	275		100	950	250	05-Oct-17	Conflict	During 2017
Guji	Odo Shakiso	Male	44	52	81		15	251				
Guji	Odo Shakiso	Female	37	74	59		22	229	74	15-Dec-17	Conflict	During 2017
Guji	Saba Boru	Male	105	225	135		30	608				
Guji	Saba Boru	Female	105	330	75		30	690	150	15-Jul-17	Other	During 2017
Guji	Saba Boru	Male	32	58	44		6	174		10.0 17	0.1	5 . 2017
Guji	Saba Boru	Female	30	60	22		6	156	40	10-Sep-17	Other	During 2017
Guji	Saba Boru	Male	45	68	33		10	194	50	45.6 47	Out.	D 2017
Guji	Saba Boru	Female	43	95	40	50	10	238	50	15-Sep-17	Other	During 2017
Guji Total			12,761	19,940	13,435	14,547	5,261	65,944	8,490			
Jimma	Botor Tollay	Male	243	448	165	467	59	1,382	672	01-May-06	Drought	Before 2017
Jimma	Botor Tollay	Female	332	480	192	529	54	1,587	072	O1-IVIAY-00	Drought	Belore 2017
Jimma	Botor Tollay	Male	72	165	51	154	10	452	209	02-May-06	Drought	Before 2017
Jimma	Botor Tollay	Female	124	175	72		31	577	203	OZ IVIAY OO	Drought	Delore 2017
Jimma	Botor Tollay	Male	103	163	60		20	527	286	03-May-06	Drought	Before 2017
Jimma	Botor Tollay	Female	117	200	92		23	618		,		
Jimma	Kersa	Male	15	17	5		1	63	23	26-Mar-99	Other	Before 2017
Jimma	Kersa	Female	12	20	9	-	1	68				
Jimma	Kersa	Male	28	50	13		6	151	49	03-Feb-00	Other	Before 2017
Jimma	Kersa	Female	32	54	19		3	165				
Jimma 	Kersa	Male	55	97	36		12	297	102	19-Feb-00	Other	Before 2017
Jimma	Kersa	Female	61	97	30		7	311				-
Jimma	Kersa	Male	96	123	53		17	429	154	28-Feb-00	Other	Before 2017
Jimma	Kersa	Female	96	132	53		9	448				
Jimma	Kersa	Male	50	113	25		13	302	103	31-Mar-00	Other	Before 2017
Jimma	Kersa	Female	51	113	38		6	328				
Jimma	Kersa	Male	68	127	43		17	391	158	22-Apr-00	Other	Before 2017
Jimma	Kersa	Female	93	136	51		17	459				
Jimma	Kersa Kersa	Male Female	49 65	76 76	33		11 16	256 288	100	05-May-00	Other	Before 2017
Jimma Jimma	Seka Chekorsa	Male	7			19	10	36				
	Seka Chekorsa	Female	9		7		1	47	21	18-Aug-16	Landslide	Before 2017
Jimma	Jeka Cilekuisa	remale	9	11		19	1	4/				

ANNEX I : INTERN	IAL DISPLACEMENTS IN	I OROMIA R <u>ec</u>	GION AS OF FEB	RUARY 2018								
Zone	Woreda	Sex			Age Groups			Total	HHs	Site Open Date	Cause	Duration
Zone	vvoieua	Sex	Infants (0-4 y)	Children (5-14 y)	Youth (15-17 y)	Adults (18-59 y)	Elderly (60 +y)	Total	ппъ	Site Open Date	Cause	Duration
Jimma	Shebe Sambo	Male	21	38			2	113	25	27-Jul-16	Landslide	Before 201
Jimma	Shebe Sambo	Female	30	31		42	2	121				
Jimma Total			1,829	2,951	1,108	3,189	339	9,416	1,902			I
Kelem Wellega	Anfilo	Male	1,661	1,983		1,288	382	6,359	1,714	08-May-14	Drought	Before 201
Kelem Wellega	Anfilo	Female	1,563	1,799	663	1,693	121	5,839		,		
Kelem Wellega	Anfilo	Male	667	820		769	102	2,871	733	20-May-14	Drought	Before 201
Kelem Wellega	Anfilo	Female	667	615	205	769	-	2,256		·		
Kelem Wellega	Dale Sadi	Male	3	-	-	18	-	21	21	30-Sep-17	Conflict	During 201
Kelem Wellega	Dale Sadi	Female	-	1	-	5	-	6		·		
Kelem Wellega Total			4,561	5,218	2,426	4,542	605	17,352	2,468			
North Shewa (R4)	Kuyu	Male	6	5			2	24	33	27-Sep-17	Conflict	During 201
North Shewa (R4)	Kuyu	Female	6	6		6	4	28		·		
North Shewa (R4) Total	al		12	11	12	11	6	52	33			
South West Shewa	Waliso	Male	12	11		11	5	52	32	17-Sep-17	Conflict	During 201
South West Shewa	Waliso	Female	11	13		11	9	57				
South West Shewa	Wenchi	Male	9	7			3	37	37	09-Sep-17	Conflict	During 201
South West Shewa	Wenchi	Female	8	8		7	5	40		·		
South West Shewa To	tal		40	39	50	35	22	186	69			
West Arsi	Adaba	Male	19	25			5	86	34	16-Aug-17	Flash Flood	During 201
West Arsi	Adaba	Female	20	26	11	24	3	84		20 / 100 27		
West Arsi	Adaba	Male	24	22		91	-	147	91	21-Sep-17	Conflict	During 201
West Arsi	Adaba	Female	28	15	2	56	-	101		21 3cp 17	Commet	During 201
West Arsi	Dodola	Male	15	28	16	47	-	106	46	12-Sep-17	Conflict	During 201
West Arsi	Dodola	Female	17	29	15	53	-	114		12 Scp 17	Commet	During 201
West Arsi	Gedeb Asasa	Male	17	34	18	42	10	121	53	03-Jul-16	Conflict	Before 201
West Arsi	Gedeb Asasa	Female	21	36	19	56	12	144		03-301-10	Commet	Deloie 201
West Arsi	Gedeb Asasa	Male	27	38	20	56	1	142	56	17-Sep-17	Conflict	During 201
West Arsi	Gedeb Asasa	Female	26	40	19	53	-	138	30	17-3ep-17	Commet	During 201
West Arsi	Kofele	Male	17	62	23	50	10	162	68	18-Sep-17	Conflict	During 201
West Arsi	Kofele	Female	19	68	23	48	20	178	06	10-3ep-17	Commet	During 201
West Arsi	Kore	Male	5	15	3	36	-	59	33	22 Can 17	Conflict	During 201
West Arsi	Kore	Female	6	7	5	26	-	44	33	22-Sep-17	Connict	During 201
West Arsi	Shalla	Male	31	36	15	45	10	137	57	02 Aug 16	Concens Flood	Doforo 201
West Arsi	Shalla	Female	28	45	21	41	13	148	57	03-Aug-16	Seasonal Flood	Before 201
West Arsi	Shalla	Male	25	33	13	31	18	120	47	15 1417	Canada I Fland	D
West Arsi	Shalla	Female	24	36	15	29	11	115	47	15-May-17	Seasonal Flood	During 201
West Arsi	Shalla	Male	26	31	14	40	17	128		02 1 17	Canada I Fland	Di.a = 201
West Arsi	Shalla	Female	24	32	17	38	21	132	52	03-Jul-17	Seasonal Flood	During 201
West Arsi	Shalla	Male	28	39	22	50	24	163	C.F.	00 1 147	Electrical	D
West Arsi	Shalla	Female	28	38		51	19	157	65	09-Jul-17	Flash Flood	During 201
West Arsi	Shalla	Male	8	8			6	50		25.145		
West Arsi	Shalla	Female	6	12		18	5	50	20	25-Jul-17	Flash Flood	During 201
West Arsi	Shalla	Male	6	4		20	-	33				
West Arsi	Shalla	Female	4	6		-	-	21	26	22-Nov-17	Conflict	During 201
West Arsi	Shashemene Town	Male	27	38			1	142				
West Arsi	Shashemene Town	Female	26	40			-	143	57	18-Sep-17	Conflict	During 201
West Arsi	Shashemene Zuria	Male	17	44			19	120				
West Arsi	Shashemene Zuria	Female	15	53			10	120	48	09-Nov-17	Conflict	During 201
West Arsi	Siraro	Male	88	122			22	447				_
West Arsi	Siraro	Female	80	90			22	433	176	15-Mar-16	Conflict	Before 201
West Arsi Total	J u1 0	remaie	752	1,152	537	1,565	279	4,285	929			
West Guji	Abaya	Male	606	1,135			76	2,801	757		Drought	Before 201

ANNEX I : INTER	NAL DISPLACEMENTS IN (DROMIA REG	GION AS OF FEB	RUARY 2018								
Zone	Woreda	Sex			Age Groups			Total	HHs	Site Open Date	Cause	Duration
Lone	Woredu	Jek	Infants (0-4 y)	Children (5-14 y)	Youth (15-17 y)	Adults (18-59 y)	Elderly (60 +y)	rotui	5	Site Open Bute	Cause	Burution
West Guji	Abaya	Female	530	1,173	189	1,060	76	3,028				
West Guji	Abaya	Male	195	325	91	312	26	949	260	21-Jan-17	Drought	During 2017
West Guji	Abaya	Female	156	390	117	364	52	1,079		22 3011 27		5418 2027
West Guji	Dugeda Dawa	Male	50	90	25	70	8	243	56	22-Dec-17	Drought	During 2017
West Guji	Dugeda Dawa	Female	31	98	22	90	6	247				
West Guji	Galana	Male	487	1,235	260	910	65	2,957	650	13-Sep-16	Drought	Before 2017
West Guji	Galana	Female	358	1,170	325	1,040	65	2,958				
West Guji	Galana	Male	748	1,203	845	1,268	32	4,096	1,300	11-Nov-16	Drought	Before 2017
West Guji	Galana	Female	617	1,658	877	1,137	195	4,484				
West Guji	Galana	Male	288	1,104	432	864	144	2,832	480	07-Dec-16	Drought	Before 2017
West Guji	Galana	Female	432	1,200	408	768	48	2,856				
West Guji	Galana	Male	1,127	2,042	441	1,720	135	5,465	1,346	06-Jun-17	Conflict	During 2017
West Guji	Galana	Female	606	2,042	723	1,703	105	5,179				
West Guji	Galana	Male	1,360	2,640	760	2,120	120	7,000	1,600	14-Jun-17	Conflict	During 2017
West Guji	Galana	Female	1,080	3,120	520	2,240	240	7,200				
West Guji	Galana	Male	175	250	100	287	13	825	250	17-Jul-17	Drought	During 2017
West Guji	Galana	Female	263	375	162	325	25	1,150				
West Guji	Galana	Male	272	688	112	432	32	1,536	320	24-Jul-17	Conflict	During 2017
West Guji	Galana	Female	160	640	304	560	64	1,728				
West Guji	Galana	Male	372	692	128	638	39	1,869	512	28-Aug-17	Conflict	During 2017
West Guji	Galana	Female	308	707	127	602	25	1,769		ŭ		
West Guji	Melka Soda	Male	145	274	48	338	16	821	322	23-Oct-16	Drought	Before 2017
West Guji	Melka Soda	Female	113	483	145	419	64	1,224				
West Guji	Melka Soda	Male	185	451	123	492	20	1,271	410	03-Nov-16	Drought	Before 2017
West Guji	Melka Soda	Female	246	595	184	492	61	1,578				
West Guji	Melka Soda	Male	339	731	235	626	26	1,957	522	05-Nov-16	Drought	Before 2017
West Guji	Melka Soda	Female	235	627	131	626	78	1,697				
West Guji	Melka Soda	Male	330	510	150	720	60	1,770	600	15-Nov-16	Drought	Before 2017
West Guji	Melka Soda	Female	450	750	330	810	150	2,490				
West Guji	Melka Soda	Male	77	181	26	198	9	491	172	22-Apr-17	Drought	During 2017
West Guji	Melka Soda	Female	34	198	77	249	34	592				
West Guji	Suro Barguda	Male	48	99	18	78	-	243	60	11-Mar-17	Conflict	During 2017
West Guji	Suro Barguda	Female	33	108	30	84	6	261				
West Guji	Suro Barguda	Male	162	388	112	350	38	1,050	250	24-Jul-17	Conflict	During 2017
West Guji	Suro Barguda	Female	162	400	162	363	25	1,112				
West Guji	Suro Barguda	Male	501	959	262	676	44	2,442	436	13-Sep-17	Conflict	During 2017
West Guji	Suro Barguda	Female	283	785	283	959	65	2,375				
West Guji	Suro Barguda	Male	311	589	165	488	26	1,579	340	18-Sep-17	Conflict	During 2017
West Guji	Suro Barguda	Female	188 137	677 382	321 151	652 223	71	1,909				
West Guji	Suro Barguda	Male			72	259	14 7	907 619	144	13-Oct-17	Conflict	During 2017
West Guji	Suro Barguda	Female	43	238								
West Guji	Suro Barguda	Male	210 126	514 472	168 210	368 420	21 74	1,281	210	19-Dec-17	Conflict	During 2017
West Guji West Guji Total	Suro Barguda	Female						1,302	10.007			
· · · · · · · · · · · · · · · · · · ·	Pordodo	Malo	14,579	34,388 104	10,522	29,233	2,500	91,222 568	10,997			
West Harerge West Harerge	Bordode Bordode	Male Female	162	150	139	219		682	250	27-Feb-17	Conflict	During 2017
	Bordode	Male	191	176	117	264	15					
West Harerge	Bordode		162	176	176	279	29	763 837	320	09-Mar-17	Conflict	During 2017
West Harerge		Female Male	267	325	201	438						
West Harerge	Bordode Bordode	Female	257	325	201	438	81	1,287 1,343	526	14-Mar-17	Conflict	During 2017
West Harerge	Bordode	Male	86	149	168	61	21	485				
West Harerge	Bordode	Female	82			89		505	198	24-Mar-17	Conflict	During 2017
West Harerge	Bordode	remale	82	151	1/2	89	11	505				

ANNEX I : INTER	NAL DISPLACEMENTS IN C	DROMIA REC	GION AS OF FEB	RUARY 2018								
Zone	Woreda	Sex	Infants (0.4 v)	Children (F 14 v)	Age Groups	Adulto (19 FO)	Elderly (60 +y)	Total	HHs	Site Open Date	Cause	Duration
Wost Harorgo	Bordode	Male	Infants (0-4 y) 128	Children (5-14 y)	Youth (15-17 y) 129	Adults (18-59 y) 231	26	681				4
West Harerge West Harerge	Bordode	Female	116	180	129	231	13	669	270	26-Mar-17	Conflict	During 2017
West Harerge	Bordode	Male	240	234	317	425	41	1,257				
West Harerge	Bordode	Female	272	257	282	415	72	1,298	511	27-Mar-17	Conflict	During 2017
West Harerge	Bordode	Male	96	189	217	121	26	649				
West Harerge	Bordode	Female	112	203	208	136	17	676	265	28-Mar-17	Conflict	During 2017
West Harerge	Bordode	Male	120	147	55	166	18	506				
West Harerge	Bordode	Female	101	157	92	166	28	544	210	01-Sep-17	Conflict	During 2017
West Harerge	Bordode	Male	130	143	104	221	39	637				
West Harerge	Bordode	Female	143	155	117	234	39	688	265	16-Sep-17	Conflict	During 2017
West Harerge	Chiro Zuria	Male	271	233	386	692	42	1,624				
West Harerge	Chiro Zuria	Female	424	462	348	692	80	2,006	726	09-Sep-17	Conflict	During 2017
West Harerge	Daro Lebu	Male	182	143	156	208	13	702				
West Harerge	Daro Lebu	Female	130	117	104	234	13	598	260	16-Sep-17	Conflict	During 2017
West Harerge	Daro Lebu	Male	73	86	120	126	7	412				
West Harerge	Daro Lebu	Female	86	133	120	126	13	478	178	12-Nov-17	Conflict	During 2017
West Harerge	Daro Lebu	Male	182	192	173	282	54	883				
West Harerge	Daro Lebu	Female	183	253	186	279	57	958	367	13-Nov-17	Conflict	During 2017
West Harerge	Daro Lebu	Male	160	125	214	339	36	874			- 60	
West Harerge	Daro Lebu	Female	214	160	196	303	53	926	360	16-Nov-17	Conflict	During 2017
West Harerge	Daro Lebu	Male	155	211	141	240	25	772	240		o (ii	
West Harerge	Daro Lebu	Female	169	183	127	254	42	775	310	17-Nov-17	Conflict	During 2017
West Harerge	Doba	Male	129	116	129	192	26	592			- 6.	
West Harerge	Doba	Female	103	154	154	231	26	668	252	15-Sep-17	Conflict	During 2017
West Harerge	Doba	Male	189	237	189	378	24	1,017		466 47	o (ii	
West Harerge	Doba	Female	142	212	237	426	48	1,065	416	16-Sep-17	Conflict	During 2017
West Harerge	Habro	Male	37	30	34	67	4	172	70	44.01. 47	C (I) - 1	D ::
West Harerge	Habro	Female	41	37	26	63	11	178	70	14-Nov-17	Conflict	During 2017
West Harerge	Hawi Gudina	Male	2,240	3,183	1,981	3,630	528	11,562	4.636	02 D 17	Cfi:-+	D
West Harerge	Hawi Gudina	Female	1,582	3,578	2,188	3,623	597	11,568	4,626	03-Dec-17	Conflict	During 2017
West Harerge	Mesela	Male	367	330	258	548	40	1,543	CAC	15 Can 17	Cfi:-+	D
West Harerge	Mesela	Female	330	294	294	693	76	1,687	646	15-Sep-17	Conflict	During 2017
West Harerge	Mieso	Male	130	163	195	292	16	796	328	04-Mar-17	Conflict	During 2017
West Harerge	Mieso	Female	146	146	227	276	49	844	320	04-IVId1-17	Commict	During 2017
West Harerge	Mieso	Male	64	76	71	114	12	337	135	05-Mar-17	Conflict	During 2017
West Harerge	Mieso	Female	58	77	70	120	13	338	133	03-IVIAI-17	Commet	During 2017
West Harerge	Mieso	Male	327	300	300	490	27	1,444	594	07-Mar-17	Conflict	During 2017
West Harerge	Mieso	Female	354	354	218	518	82	1,526	334	07 IVIGI 17	Commet	During 2017
West Harerge	Mieso	Male	356	331	254	432	25	1,398	544	21-Mar-17	Conflict	During 2017
West Harerge	Mieso	Female	280	254	254	483	51	1,322	J++	21 14101 17	Commet	During 2017
West Harerge	Mieso	Male	119	131	143	203	12	608	255	24-Mar-17	Conflict	During 2017
West Harerge	Mieso	Female	107	155	167	215	23	667	233	ZT IVIGI-1/	Confinct	During 2017
West Harerge	Mieso	Male	241	321	293	506	26	1,387	560	26-Mar-17	Conflict	During 2017
West Harerge	Mieso	Female	321	293	240	506	53	1,413		20 14101 17	Commet	Dainig 2017
West Harerge	Mieso	Male	79	58	87	137	14	375	150	11-Sep-17	Conflict	During 2017
West Harerge	Mieso	Female	65	86	72		22	375	130	11 3cp 1,	Commet	2017
West Harerge	Mieso	Male	338	276	276		61	1,534	620	15-Sep-17	Conflict	During 2017
West Harerge	Mieso	Female	338	368	246		62	1,566	020	15 5cp 1,	23.111100	2 2017
West Harerge	Mieso	Male	421	385	350	596	36	1,788	750	18-Sep-17	Conflict	During 2017
West Harerge	Mieso	Female	385	491	385	631	70	1,962				
West Harerge	Mieso	Male	186	202	139	295	30	852	350	26-Sep-17	Conflict	During 2017
West Harerge	Mieso	Female	186	186	186	295	45	898				

ANNEX I: INTERNAL DISPLACEMENTS IN OROMIA REGION AS OF FEBRUARY 2018 Age Groups Site Open Date Woreda Infants (0-4 y) Children (5-14 y) Youth (15-17 y) Adults (18-59 y) Elderly (60 +y) 1,290 West Harerge Tulo Male 210 330 300 420 30 594 09-Sep-17 Conflict During 2017 West Harerge Tulo Female 330 420 300 540 60 1,650 **West Harerge Total** 15,222 19,254 15,495 26,331 3,203 79,505 15,906 West Shewa Ambo Zuria Male 13 10 14 10 5 52 66 12-Sep-17 Conflict During 2017 9 61 West Shewa Ambo Zuria Female 13 13 13 13 West Shewa Dendi Male 8 6 8 3 31 6 39 24-Sep-17 Conflict During 2017 7 West Shewa Dendi 8 7 6 5 33 Female West Shewa Jeldu Male 14 13 16 13 5 61 18-Sep-17 81 Conflict During 2017 West Shewa Jeldu Female 13 15 15 14 10 67 West Shewa 12 15 6 56 Jeldu Male 13 10 23 24-Oct-17 Landslide During 2017 West Shewa Jeldu Female 13 13 13 11 9 59

<u>Disclaimer</u>: Age and gender disaggregation for the site is extrapolated using a demographic calculator tool based on the age range and sex of the household members of 20 randomly selected households from the site.

90

190.010

Displacement Tracking Matrix (DTM) conducted in collaboration with Danish Refugee Council (DRC)

101

107,556



94

147,394

West Shewa Total

Grand Total





83

290.002

52

42,703

420

777,665

209

126.920

DTM made possible thanks to the European Civil Protection and Humanitarian Aid Operations (ECHO), the Ethiopian Humanitarian Fund (EHF), the Office of United States Foreign Disaster Assistance (OFDA) and the Swiss agency for Development and Cooperation (SDC).

The opinions expressed in this report are those of the authors and do not necessarily reflect the views of the Office of United States Foreign Disaster Assistance.